

## **Gaming Platform Version 1.0**

Historic Version 12-Jun-2003

Open Mobile Alliance OMA-GamingPlatform-V1\_0-20030612-H

This document is considered confidential and may not be disclosed in any manner to any non-member of the Open Mobile Alliance<sup>™</sup>, unless there has been prior explicit Board approval.

This document is a work in process and is not an approved Open Mobile Alliance<sup>™</sup> specification. This document is subject to revision or removal without notice. No part of this document may be used to claim conformance or interoperability with the Open Mobile Alliance specifications.

© 2002, Open Mobile Alliance Ltd. All Rights Reserved. Terms and conditions of use are available from the Open Mobile Alliance<sup>™</sup> Web site (<u>http://www.openmobilealliance.org/copyright.html</u>).

© 2002, Open Mobile Alliance Ltd. All rights reserved.

Terms and conditions of use are available from the Open Mobile Alliance<sup>™</sup> Web site at <u>http://www.openmobilealliance.org/copyright.html</u>.

You may use this document or any part of the document for internal or educational purposes only, provided you do not modify, edit or take out of context the information in this document in any manner. You may not use this document in any other manner without the prior written permission of the Open Mobile Alliance<sup>TM</sup>. The Open Mobile Alliance authorises you to copy this document, provided that you retain all copyright and other proprietary notices contained in the original materials on any copies of the materials and that you comply strictly with these terms. This copyright permission does not constitute an endorsement of the products or services offered by you.

The Open Mobile Alliance<sup>TM</sup> assumes no responsibility for errors or omissions in this document. In no event shall the Open Mobile Alliance be liable for any special, indirect or consequential damages or any damages whatsoever arising out of or in connection with the use of this information.

This document is not a Open Mobile Alliance<sup>™</sup> specification, is not endorsed by the Open Mobile Alliance and is informative only. This document is subject to revision or removal without notice. No part of this document may be used to claim conformance or interoperability with the Open Mobile Alliance specifications.

Open Mobile Alliance<sup>TM</sup> members have agreed to use reasonable endeavors to disclose in a timely manner to the Open Mobile Alliance the existence of all intellectual property rights (IPR's) essential to the present document. However, the members do not have an obligation to conduct IPR searches. The information received by the members is publicly available to members and non-members of the Open Mobile Alliance and may be found on the "OMA IPR Declarations" list at <u>http://www.openmobilealliance.org/ipr.html</u>. Essential IPR is available for license on the basis set out in the schedule to the Open Mobile Alliance Application Form.

No representations or warranties (whether express or implied) are made by the Open Mobile Alliance<sup>TM</sup> or any Open Mobile Alliance member or its affiliates regarding any of the IPR's represented on this "OMA IPR Declarations" list, including, but not limited to the accuracy, completeness, validity or relevance of the information or whether or not such rights are essential or non-essential.

This document is available online in PDF format at http://www.openmobilealliance.org/.

Known problems associated with this document are published at http://www.openmobilealliance.org/.

Comments regarding this document can be submitted to the Open Mobile Alliance<sup>™</sup> in the manner published at <u>http://www.openmobilealliance.org/documents.html</u>

Document History		
OMA-GamingPlatform-V1_0-20030612-C, Candidate Version	12-Jun-2003	Current

# Contents

1.	SCO	OPE		5
2.	RE	FERENCE	ES	6
2	.1	NORMATI	IVE REFERENCES	6
2	2		TIVE REFERENCES	
3.	TEI	RMINOLO	OGY AND CONVENTIONS	7
-	.1		[IONS	
	.2 .3		ONS	
3 4.			ATIONS	
5.			NAGEMENT	
5	5.1 5.1.		rion faces	
5	5.1. 5.2		Iaces	
	5.2.	1 Even		19
5	5.3	ACTION I	LISTENERS LIST	21
6.	CO		/ITY	
-	.1		FION	
-	5.2 5.3		۲ ACKAGE	
0	6.3.		ile originated messages	
	6.3.		ile terminated messages	
	6.3.		package	
	6.3.		sfer package	
7.	ME	TERING .		
<i>'</i> •				
7	.1	DESCRIPT	FION	29
7 7	.1 .2	Descript Traffic	fion Based Events	29 29
7 7 7	7.1 7.2 7.3	DESCRIPT TRAFFIC GAME SPI	fion Based Events ecific Events	29 29 29
7 7 7 8.	7.1 7.2 7.3 SCO	DESCRIPT TRAFFIC GAME SP ORE AND	FIONBASED EVENTS BASED EVENTS ECIFIC EVENTS COMPETITION MANAGEMENT	29 29 29 31
7 7 7 8.	7.1 7.2 7.3	DESCRIPT TRAFFIC GAME SP ORE AND DESCRIPT	fion Based Events ecific Events	29 29 29 31 31
7 7 7 8. 8	2.1 7.2 8.1 8.1. 8.1.	DESCRIPT TRAFFIC GAME SP ORE AND DESCRIPT 1 Scort 2 Com	FIONBASED EVENTS ECIFIC EVENTS COMPETITION MANAGEMENT FION ing petitions	
7 7 7 8. 8	<b>5.1</b> <b>5.1</b> <b>8.1</b> <b>8.1</b> <b>8.1</b> <b>5.2</b>	DESCRIPT TRAFFIC GAME SP ORE AND DESCRIPT 1 Scott 2 Com CONTENT	FIONBASED EVENTS ECIFIC EVENTS COMPETITION MANAGEMENT FION petitions	
7 7 7 8. 8	<b>5.1</b> <b>5.1</b> <b>8.1</b> <b>8.1</b> <b>8.1</b> <b>8.2</b> <b>8.2</b>	DESCRIPT TRAFFIC GAME SP ORE AND DESCRIPT 1 Scort 2 Com CONTENT 1 Score	FIONBASED EVENTS ECIFIC EVENTS COMPETITION MANAGEMENT FION petitions	
7 7 7 8. 8	<b>5.1</b> <b>5.1</b> <b>8.1</b> <b>8.1</b> <b>8.1</b> <b>5.2</b>	DESCRIPT TRAFFIC GAME SP ORE AND DESCRIPT 1 Score CONTENT 1 Score 2 Mult	FIONBASED EVENTS ECIFIC EVENTS COMPETITION MANAGEMENT FION petitions	29 29 29 31 31 31 32 32 32 32 32
7 7 7 8. 8	<b>5.1</b> <b>5.2</b> <b>5.1</b> 8.1. 8.1. <b>5.2</b> 8.2. 8.2.	DESCRIPT TRAFFIC GAME SP ORE AND DESCRIPT 1 Score CONTENT 1 Score 2 Mult 3 Reco	FIONBASED EVENTS ECIFIC EVENTS COMPETITION MANAGEMENT FION petitions ses	29 29 29 31 31 31 32 32 32 32 32 32
7 7 7 8. 8	<b>5.1</b> <b>5.2</b> <b>5.1</b> <b>8.1</b> . <b>8.1</b> . <b>8.1</b> . <b>8.2</b> . <b>8.2</b> . <b>8.2</b> . <b>8.2</b> . <b>8.2</b> . <b>8.2</b> .	DESCRIPT TRAFFIC GAME SP ORE AND DESCRIPT 1 Scort 2 Com CONTENT 1 Scort 2 Mult 3 Reco 4 Retri	FIONBASED EVENTS ECIFIC EVENTS COMPETITION MANAGEMENT FION ing petitions es iple Score Tables ording Scores	<b>29</b> <b>29</b> <b>31</b> <b>31</b> <b>31</b> <b>32</b> <b>32</b> <b>32</b> <b>32</b> <b>32</b> <b>32</b> <b>32</b> <b>32</b> <b>32</b> <b>32</b> <b>32</b> <b>32</b> <b>32</b> <b>33</b>
7 7 8. 8 8 9. 9	7.1 7.2 7.3 8.1 8.1. 8.2. 8.2. 8.2. 8.2. 8.2. 8.2.	DESCRIPT TRAFFIC GAME SP ORE AND DESCRIPT 1 Score 2 Com CONTENT 1 Score 2 Mult 3 Reco 4 Retri MERS DESCRIPT	FIONBASED EVENTS ECIFIC EVENTS COMPETITION MANAGEMENT FION petitions ses	29 29 29 31 31 31 32 32 32 32 32 32 33 33 33 34 34
7 7 7 8. 8 8 8 8 9. 9 9	7.1 7.2 7.3 8.1 8.1. 8.1. 8.2. 8.2. 8.2. 8.2. 8.2.	DESCRIPT TRAFFIC GAME SP ORE AND DESCRIPT 1 Scort 2 Com CONTENT 1 Scort 2 Mult 3 Reco 4 Retri MERS DESCRIPT PROGRAM	FIONBASED EVENTS ECIFIC EVENTS COMPETITION MANAGEMENT FION petitions ses	29 29 29 31 31 31 32 32 32 32 32 33 33 33 34 34 34
7 7 7 8. 8 8 8 9. 9 9 9 9	<pre>/.1 /.2 /.3 SC( 3.1 8.1. 8.1. 8.1. 8.2. 8.2. 8.2. 8.2. 7IIN 0.1 .2 .3</pre>	DESCRIPT TRAFFIC GAME SP ORE AND DESCRIPT 1 Score 2 Com CONTENT 1 Score 2 Mult 3 Reco 4 Retri MERS DESCRIPT PROGRAM DECLARA	FIONBASED EVENTS ECIFIC EVENTS COMPETITION MANAGEMENT FION	29 29 29 31 31 32 32 32 32 32 32 32 33 33 34 34 34 34 35
7 7 7 8. 8 8 9. 9 9 9 9 9 9 10.	7.1 7.2 7.3 8.1. 8.1. 8.1. 8.2. 8.2. 8.2. 8.2. 8.2.	DESCRIPT TRAFFIC GAME SP ORE AND DESCRIPT 1 Score 2 Com CONTENT 1 Score 2 Mult 3 Reco 4 Retri MERS DESCRIPT PROGRAM DECLARA COGGING	FIONBASED EVENTS ECIFIC EVENTS	29 29 29 31 31 31 32 32 32 32 32 32 33 33 34 34 34 34 35 36
7 7 7 8. 8 8 9. 9 9 9 9 9 9 10.	7.1 7.2 7.3 8.1. 8.1. 8.1. 8.2. 8.2. 8.2. 8.2. 8.2.	DESCRIPT TRAFFIC GAME SP ORE AND DESCRIPT 1 Score 2 Com CONTENT 1 Score 2 Mult 3 Reco 4 Retri MERS DESCRIPT PROGRAM DECLARA OGGING DESCRIPT	FION BASED EVENTS ECIFIC EVENTS COMPETITION MANAGEMENT FION ing petitions res iple Score Tables rding Scores eving Past Scores FION fION fION fION fION fION	29         29         29         31         31         32         33         34         35         36
7 7 7 8. 8 8 9. 9 9 9 9 9 9 10.	7.1 7.2 7.3 SCO 8.1 8.1. 8.2. 8.2. 8.2. 8.2. 8.2. 8.2. 710 9.1 9.3 L 0.1 10.1	DESCRIPT TRAFFIC GAME SP ORE AND DESCRIPT 1 Score 2 Com CONTENT 1 Score 2 Mult 3 Reco 4 Retri MERS DESCRIPT PROGRAM DECLARA OGGING DESCRIPT 1.1 Logg	FIONBASED EVENTS ECIFIC EVENTS	29         29         29         31         31         32         33         34         34         35         36         36          36          36          36          36          36          36          36          36
7 7 7 8. 8 8 9. 9 9 9 9 9 9 10. 1 10.	7.1 7.2 7.3 8.1. 8.1. 8.1. 8.2. 8.2. 8.2. 8.2. 711 9.1 9.3 L 0.1 10.1 PENI	DESCRIPT TRAFFIC GAME SP ORE AND DESCRIPT 1 Score 2 Com CONTENT 1 Score 2 Mult 3 Reco 4 Retri MERS DESCRIPT PROGRAM DECLARA OGGING DESCRIPT 1.1 Logg DIX A.	FIONBASED EVENTS ECIFIC EVENTS COMPETITION MANAGEMENT  COMPETITION MANAGEMENT  FION es	29         29         29         31         31         32         33         34         35         36         36         36         37
7 7 7 8. 8 8 9. 9 9 9 9 9 9 9 10. 1 4P	7.1 7.2 7.3 SCO 8.1 8.1. 8.2. 8.2. 8.2. 8.2. 710 9.1 9.3 10.1 10.1 9.1 10.1 9.1	DESCRIPT TRAFFIC GAME SP ORE AND DESCRIPT 1 Scott 2 Com CONTENT 1 Scott 2 Mult 3 Reco 4 Retri MERS DESCRIPT PROGRAM DECLARA OGGING DESCRIPT 1.1 Logg DIX A. DIX B.	FIONBASED EVENTS. ECIFIC EVENTS. COMPETITION MANAGEMENT	29         29         29         31         31         32         33         34         35         36         36         36         36         37         38           38          31          32          33          34          35<
7 7 7 8. 8 8 9. 9 9 9 9 9 10. 1 4P 4P	7.1 7.2 7.3 SCO 8.1 8.1. 8.2. 8.2. 8.2. 8.2. 8.2. 7.1 9.3 10.1 9.4 9.1 10.1 9.1 9.2 9.3 10.1 9.4 9.4 9.5 9.6 9.7 9.7 9.8 9.8 9.1 9.9 9.1 9.1 9.1 9.1 9.1 9.1 9.2 9.3 9.4 9.4 9.5 9.6 9.6 9.7 9.7 9.7 9.7 9.8 9.8 9.9 9.1 9.1 9.1 9.1 9.1 9.1 9.1 9.1 9.2 9.2 9.3 9.4 <p< td=""><td>DESCRIPT TRAFFIC GAME SP ORE AND DESCRIPT 1 Scort 2 Com CONTENT 1 Scort 2 Mult 3 Reco 4 Retri MERS DESCRIPT PROGRAM DECLARA OGGING DESCRIPT 1.1 Logg DIX A. DIX B. DIX C.</td><td>FIONBASED EVENTS ECIFIC EVENTS COMPETITION MANAGEMENT  COMPETITION MANAGEMENT  FION es</td><td>29         29         29         31         31         32         33         34         34         35         36         37         38         42</td></p<>	DESCRIPT TRAFFIC GAME SP ORE AND DESCRIPT 1 Scort 2 Com CONTENT 1 Scort 2 Mult 3 Reco 4 Retri MERS DESCRIPT PROGRAM DECLARA OGGING DESCRIPT 1.1 Logg DIX A. DIX B. DIX C.	FIONBASED EVENTS ECIFIC EVENTS COMPETITION MANAGEMENT  COMPETITION MANAGEMENT  FION es	29         29         29         31         31         32         33         34         34         35         36         37         38         42

## 1. Scope

The potential scope of a gaming platform is enormous. A pragmatic standpoint has, therefore, been taken, where initial efforts have been concentrated in those areas that are deemed to reap most benefit for the game developer. Specifically, in the first release of the API, the following areas are addressed:

- Session management: provides the identifiers that bind the user interactions into single concept of a game, provides access to the other APIs and provides the interface through which the lifecycle of game entities can be managed. *Rationale: the core framework upon which all other API access is built.*
- Connectivity: provides the communication layers, protecting the developer from the lowlevel implementation details of the transport mechanism. *Rationale: network access is widely reported to cause significant rework on the part of the game developer.*
- Metering: provides a standard API through which the game can inform the gamingplatform of game specific billable events. *Rationale: relates fundamentally to how the game is paid for and so of high importance.*
- Scores and Competition Management: provides the mechanisms by which the game can report and retrieve scores from the gaming platform, so allowing competitions to be run in a unified manner. *Rationale: the basis upon which online communities can be built in the mobile gaming*

*Rationale: the basis upon which online communities can be built in the mobile gaming arena.* 

- Logging: provides a standard reporting mechanism by which a game informs the gaming platform of its status. This insulates against specific formatting requirements and through the implementation of variable logging levels, assists in the troubleshooting process. *Rationale: by standardizing logging troubleshooting is simplified and thus operational costs reduced.*
- Timers: provides the mechanism by which a game schedules and delays activities. *Rationale: provides unified access to time based event triggers for the game developer.*

Underlying the design of the APIs discussed in this document lays an event-based mechanism. The Session API defines the core of the event model. Although not necessary, a familiarity of event based programming will significantly help in the interpretation of this document.

The framework of APIs offers no guarantees on the re-entrancy of the event handlers. Specific game platform vendors may offer tools and reentrance conditions on top of the APIs, but this is an implementation issue, and out of the scope of this specification.

# 2. References

## 2.1 Normative References

[CREQ]	"Specification of WAP Conformance Requirements". Open Mobile Alliance™. WAP-221-CREQ. <u>URL:http//www.wapforum.org/</u> <to an="" be="" by="" oma="" ref="" replaced="" when<br="">available&gt;</to>
[RFC2119]	"Key words for use in RFCs to Indicate Requirement Levels". S. Bradner. March 1997. <u>URL:http://www.ietf.org/rfc/rfc2119.txt</u>
[RFC2234]	"Augmented BNF for Syntax Specifications: ABNF". D. Crocker, Ed., P. Overell. November 1997. <u>URL:http://www.ietf.org/rfc/rfc2234.txt</u>
[OMAGPJD10]	OMA-GamingPlatform-JavaDocs-V1_0-20030525-D

## 2.2 Informative References

No references.

# 3. Terminology and Conventions

## 3.1 Conventions

The key words "MUST", "MUST NOT", "REQUIRED", "SHALL", "SHALL NOT", "SHOULD", "SHOULD NOT", "RECOMMENDED", "MAY", and "OPTIONAL" in this document are to be interpreted as described in [RFC2119].

All sections and appendixes, except "Scope" and "Introduction", are normative, unless they are explicitly indicated to be informative.

## 3.2 Definitions

Actor Represents the persistent data for the ActorSession.				
ActorEvent	Event generated by a user.			
ActorSession	Representation of a User in an ApplicationInstance. One user can have many Actors.			
Administration	The task of modifying the behaviour of the product after it has been released and is in operation. The actor is usually other than System Integrator or Developer e.g. Administrator or Customer using administration tools.			
Agent	A computer guided user of the service.			
Application Context	The application context API provides the application developer with information regarding the invocation, e.g. the current player, the incoming message, the triggered event, the incoming HTTP request etc.			
Application pull	Service type where an application gets data by requesting it from a mobile terminal.			
Application push	Service type where an application sends data to a mobile terminal.			
Application server / Corplatform	e Server-side software platform that provides network connectivity and general support for various applications. The application server may handle e.g. user sessions and load balancing. More specific platforms (e.g. a game platform) can be constructed on top of the application server software.			
ApplicationEvent	Event generated by an application.			
ApplicationInstance	An object representing an instance of an application. It can have any number of Actors.			
Asynchronous	Not synchronized; that is, not occurring at predetermined or regular intervals. The term asynchronous is usually used to describe communications in which data can be transmitted intermittently rather than in a steady stream. This term relates to electronic communication, where participants send messages to others for reading at another time.			
Avatar	User 'character'. A game can use avatar information when creating the player. Avatar can contain e.g. scores, skins and results.			
Billing	To aggregate and process charging events in order to effect settlement through a financial transaction.			

Binary portability	Binary portability makes it possible to move an executable copy of a program from one machine to another without any modification. Using an execution environment like Java, the virtual machine provides binary portability across platforms.		
Browser client	A terminal that contains software that allows a user to view or "browse" text-based or multimedia information on the Internet.		
Competition	An event where Users compete against each other or try to reach a set objective. Competitions may last for a defined period of time. Usually some sort of prizes are awarded for the competitors based on their Scores.		
Configuration	he task of modifying the behaviour of the product as a separate task from programming. onfigurations are done as part of the development cycle, integration and administration. The ehaviour of the product is a very wide-ranging term covering: user interface, logic, storage of ata, performance, session management, logging etc.		
Content development	The part of the Development work that produces the Service's content, for example question banks or game worlds. Content development includes localisation of the content.		
Contest	<ul> <li>Contest is a structural description of an entertainment concept involving one or more games</li> <li>Contests have a time frame when they are active i.e. playable, when game lists are accessed via contests, only active games are shown</li> <li>Contests may have rules that control who can participate or win, when game lists are accessed via contests, only accessible games are shown to a particular player</li> <li>Contests may consist of phases that are contests</li> <li>Contests involve an award that may be a qualification for the next phase</li> <li>Regarding reference, description and management contests are similar to games</li> </ul>		
Customer	The organization providing the product for the End-Users. Customisation is done according to the Customer requirements. For products offering mobile services, the Customer is often a teleoperator or a portal owner.		
Customisation	The task of modifying the behaviour and appearance of the product due to specific customer needs. This is usually achieved by Configuring the product.		
Customised product	A product generated and configured according to Customer's wishes.		
Data administration	The part of Administration, which is related to administrating the data entities the product uses. E.g.: updating content files and templates, game configuration, user database and the set of playable games.		
Declarative Events	Application events that can be declared (scheduled) to occur in a reoccurring fashion.		
Delivery report	A message notifying the sender whether the recipient has received a previously sent message.		
Design portability	Design portability is the ability to create applications, which only rely on the knowledge of objects interfaces. As an example, Object Management Group's (OMG) CORBA architecture defines language independent IDL interfaces that facilitate design portability.		
Development	The task of producing all necessary components of a product. The tasks include e.g. programming, initial Configuration, content development and user interface development. Development precedes Integration. Development work should support Integration and Administration for example by configurability.		
Dynamic configuration	Dynamic configuration is the part of Configuration work that can be done to software that is running without stopping the software or the on-going sessions. This feature helps the configuration of a released product. Examples of Dynamic configuration: tuning the product		

	performance, adding new features or correcting bugs.				
End-user	The real human user using the service, i.e. playing a game.				
Event	An action or occurrence detected by a program. Events can be user actions, such as clicking a mouse button or pressing a key, or system occurrences, such as running out of memory. Most modern applications, particularly those that run in Macintosh and Windows environments, are said to be event-driven, because they are designed to respond to events.				
Event-based programming	A method of programming in which blocks of code are run as users do things or as events occu while a program is running.				
Executable Client	The executable client has local processing and storage capacity, e.g. J2ME clients. Executable clients facilitate applications that can be used also when the terminal is not connected to the network or out of coverage.				
Game category	Similar kinds of Game Concepts form a Game category, e.g. trivia games, adventure games and board games. The games that belong to the same category have many similarities. Therefore the same design work and implemented components can often be utilised. There is no clear division of games to game categories and some categories overlap. One game may belong to many categories.				
Game concept	Similar kinds of games form a Game concept. E.g. all customised and localised versions of Monopoly are part of Monopoly game concept. Often the different versions are implemented by Configuring one base implementation.				
Game Execution Environment (GEE)	The Game Execution Environment is an execution environment for game applications using an OMA compliant gaming platform.				
HTTP Connector	The HTTP Connector hides the intricacies of the HTTP protocol. The connector creates objects that encapsulate the HTTP request information.				
Integration	The task of making a product ready for Production. This includes integrating the work done in software, user interface and content development. There is often also need for Configuration of the product according to customer and locale needs.				
Interoperability	Interoperability refers to the capability for applications running on different computers to exchange information and operate cooperatively using this information. In other words, the ability to share data and services.				
Localisation	The task of modifying the behaviour and appearance of the product due to the culture and language of its end-users. This is usually achieved by Configuring the product.				
Localised product	A product generated and configured according to locale requirements.				
Maintenance	The task of making bug corrections and fine-tunings to a product that is in production.				
Master ApplicationInstance	An object representing the deployed, static parts of the application (game).				
Message API	Contains interfaces to handle message-based connections like SMS, EMS, MMS and e-mail.				
Message client	A terminal that contains software that allows a user to send and receive messages.				

Message Connector	The Message Connector hides the intricacies of different messaging protocol, e.g. SMS (via CIMD2, UCP, SMPP etc), EMS, MMS, Nokia Smart Messaging, WAP Push etc. The Message Connector creates objects that encapsulate incoming message information.
OMA Binary Portable	Gaming platforms implementing the OMA defined game execution environment and services enabling portability of games. Binary port-ability requires selection of CPU and operating system, virtual machine or other binary execution environment, e.g. Win32, Java 2 Platform, Microsoft .NET CLR.
OMA Design Portable	Gaming platforms implementing the OMA defined services using native game execution environment. Games running on this platform only utilize standard OMA defined services and interfaces.
OMA Interoperable	Gaming platforms implementing native game execution environment providing OMA defined external interfaces that enable interoperability of different OMA compliant platforms.OMA Interoperable gaming platforms do not have to implement all the standard services and interfaces. Games developed forOMA Interoperable gaming platform are not portable.OMA Binary and Design portable platforms are also interoperable.
Mobile phone	A term often used interchangeably with cellular phone or wireless phone. Initially, a mobile phone referred to a phone attached to a vehicle, the vehicle's battery and had an external antenna. Mobile phones were distinguished from transport-able, portable, cordless and personal phones.
Mobile Phone	A term often used interchangeably with cellular phone or wireless phone. Initially, a mobile phone referred to a phone attached to a vehicle, the vehicle's battery and had an external antenna. Mobile phones were distinguished from transportable, portable, cordless and personal phones. See also Transportable Phones.
Operating environment	All the external software and hardware that are not part of the software itself, but may affect the software's behaviour. The server software's environment may include e.g. data connections, hardware, operating system, network services, database and monitoring software.
Operator logo	A small icon displayed on the screen of the mobile phone. The logo includes an identifier and thus can be assigned to a specific network operator. The logo will be displayed as long as the mobile phone is booked into the network of the corresponding operator.
Portability	Portability refers to the capability for software to run on any platform without modification. Portability means the ability of a game to run on any OMA compliant gaming platform.
Portal	A service that offers a broad array of resources and services, such as e-mail, forums, search engines, entertainment, and on-line shopping malls.
Post-paid	Calling plan where user gets a monthly bill.
Pre-paid	Calling plan where user must pay before he/she can make calls.
Programmatic Events	Events that can be added (scheduled) programmatically via the event API.
Protocol	An agreed-upon format for transmitting data between two devices.
Re-entrant	The attribute of a program or routine that allows the same copy of the program or routine to be used concurrently by two or more tasks.
Request/reply paradigm	A common pattern of communication used by application programs, where a client sends a request message to a server, the server responds with a reply message, and the client blocks waiting for this response.

Score	A single comparable integer value representing how well a user has done in the game.		
Score Table	A list of Scores of Users organized by pre-defined criteria.		
Session	A series of interactions encompassing the Actor's lifetime within the specific Application Instance.		
Software development	The part of Development work that produces the software of the product. This includes generation of new software components, i.e. programming, as well as selecting existing software components and versions to be used by the new software.		
Source code portability	Source code portability requires a program to be recompiled when moving from one machine to another.		
Subscriber Identity Module	Designed to be inserted into a mobile telephone, a SIM or "smart" card contains all subscriber- related data, such as phone numbers, service details, and memory for storing messages. With a SIM card, calls can be made from any valid mobile phone because the subscriber datanot the telephone's internal serial numberis used to make the call.		
Synchronous	Occurring at regular intervals. The opposite of synchronous is asynchronous. This term relates to electronic communication, where participants communicate with each other at the same time.		
System administration	The part of Administration, which is related to administrating the Operating environment in which the product is used, e.g. the operating system and network services.		
Terminal/Access device	The device, e.g. a handset or a computer, which is used to communicate with the Server. Terminal manages the connection and communication between the End-user and the server. Terminal includes User agent software. Terminal is usually used to accomplish also other tasks than using games, e.g. to make phone calls or to use client side applications.		
Tournament	An event where Users compete against each other within a common game.		
Transaction	An atomic unit of work that modifies data. A transaction encloses one or more program statements, all of which either complete or roll back.		
User	An object representing the actual end-user (that can be billed).		
User agent	The software located at the Terminal that manages the communication between the End-user and the server. In browser enabled Terminals User agent is the browser. User agent is general- purpose software that is meant to allow the usage of all service types.		
	User agent: - Manages the user interface and presents the game information to the End-user, e.g. texts, links, questions, game pieces and sounds - Interprets the End-user commands, e.g. pressing a button - Handles the communication with the server, i.e. send user commands and interprets the data sent by the server.		
	User agent type and version affect how the server should format the data sent to the End-user.		
User interface development	The part of Development work that produces things needed by the Service to generate the user interface, e.g. an HTML page. This includes e.g. template development.		

User pull	Service type where a mobile terminal requests data from an application.			
User push	Service type where a mobile terminal sends data to an application.			
View	View defines what information is shown of the Game session and how it is formatted. Usually only part of the state information is included at a time. The view may be selected by the game or by the user of the game.			
Wireless	Without wires. Communication without any physical connections between the sender and the receiver. Using the radio frequency spectrum (airways) and hardware, software and technologies to transmit information.			
Wireless terminal	Any mobile terminal, mobile station, personal station, or personal terminal using non-fixed access to the network			

# 3.3 Abbreviations

API	API, or Application Programming Interface, is the interface by which an application program accesses operating system, platforms or other system services. An API provides a level of abstraction between the requesting application and the provider of the service, ensuring portability of the code. API main task is the translation of parameter lists from the calling format to the service provider format, while supporting the interpretation of call-by-value and call-by-reference arguments in one or both directions.
EDGE	Enhanced Data rates for GSM Evolution.
EMS	Enhanced Messaging Service.
GEE	Game Execution Environment
GPRS	General Packet Radio Services.
GSM	Global System for Mobile Communication.
MMS	The Multimedia Message Service (MMS) is a standard which will offer users the ability to send and receive messages consisting of text, sounds and video.
МО	Mobile originated.
MT	Mobile terminated.
PDC	Personal Digital Cellular
SMS	The Short Messaging Service (SMS) - originally part of the GSM system, it refers to any text messaging service available on digital mobile phones.

TDMA	Time Division Multiple Access.
UMTS	Universal Mobile Telecommunications System.
WAP	The Wireless Application Protocol (WAP) is an open, global specification that empowers mobile users with wireless devices to easily access and interact with information and services instantly. WAP is used with handheld digital wireless devices such as mobile phones, pagers, two-way radios, smartphones and communicators from low-end to high-end.
WCDMA	Wideband Code-Division Multiple Access
WLAN	Wireless Local Area Network.
XHTML	Extensible Hypertext Markup Language.

## 4. Introduction

This document specifies the requirements for an OMA gaming platform.

The primary audience of this document are developers of mobile gaming platforms. However, game developers will also find this document useful in determining the scope of functionality for an OMA gaming platform that is addressed by this release.

This specification address the issues of portability and interoperability in the mobile games space. This specification will allow game developers to produce and deploy mobile games that can be more easily ported between multiple gaming platforms and wireless networks, and played over different mobile devices.

This document is intended for readers familiar with the Java programming language.

In order to achieve compliance with this specification, the gaming platform supporting each of the APIs listed within this document is mandatory.

# 5. Session Management

### 5.1 Description

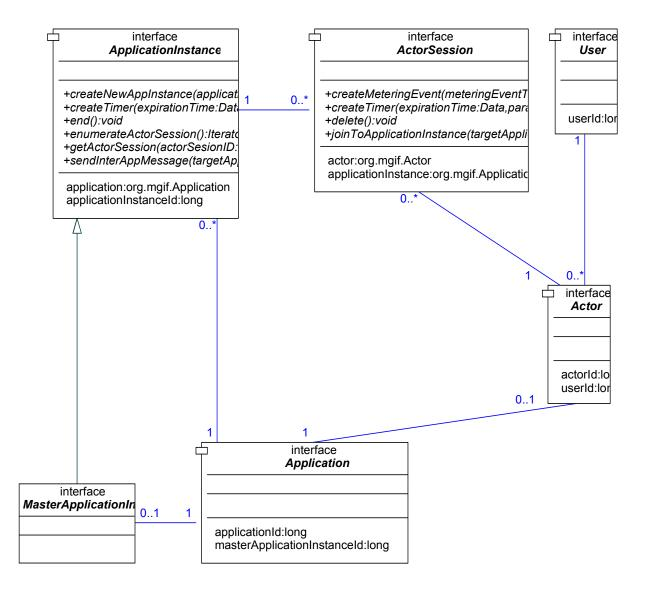
The Session Management APIs describe a framework and high level structure for the applications executing within this gaming platform. This framework controls the application's lifecycle. It also facilitates managing the Actors, meaning the End-User representation within the specific Application, and provides the Application Developer with access to all other interfaces and APIs necessary to create the application. These include, the Connectivity, Logging, Scoring, etc.

APIs are event based. Each event handling is a separate transaction. There are numerous types of events: user input events, timer events, etc. The full list of possible events is found below. To connect between the game logic and the gaming platform event handling mechanism the game logic source classes **must** implement one or more of supplied event listener interfaces. Those game logic classes should be registered in the gaming platform by the deployment process.

Game board lifecycle in the gaming platform is based on session entities. A session is defined as a series of interactions encompassing the Actor's lifetime within the specific Application Instance. ActorSession represents the single player role in a game board. In the real world, games may contain several players, and one single person can play several roles in different games or events in a single game board (person plays chess with himself), therefore the relation between ActorSession and User (which represents a user) is many to one. The relation between ActorSession and ApplicationInstance (which represents a single game board) may similarly be many to one. The Application session entity is used to represent a single type of game, registered in the gaming platform, and defines shared functionality between all ApplicationInstances of the same kind. Actor is shared functionality between all ActorSessions of same User in the same Application. More information about functionally provided in each session interface is provided in the detailed documentation in JavaDoc Appendix A.

The gaming platform **must** maintain persistent relations among all session objects for all existing game boards. Session objects and the relations among them may be changed automatically by a gaming platform as a result of some event, e.g. user input can create new ActorSession, or as a result of game logic execution, e.g. as result of ActorSession.delete() call.

When an event arrives at the system, the transaction opens and a transaction context is created. Among other things context contains the target of the handling event. There are two kinds of event, the first targets ApplicationInstance session entity, while the second targets ActorSession session entity. The gaming platform **must** create the correct context for every arriving event.



#### Figure 1. Relations between main session entities

### 5.1.1 Interfaces

#### 5.1.1.1 Actor

Actor represents shared information between all ActorSessions in same Application. It contains only an ActorID that is used to access this shared information. This state is created when a user starts to use Application for first time, and exists forever.

#### 5.1.1.2 ActorSession

An ActorSession object represents a specific user in the context of a particular ApplicationInstance. Each user can be present in multiple applications at the same time,

and thus be associated with several ActorSession objects. There is a one-to-many relationship between the Actor and ActorSession.

An ActorSession is created by the gaming platform and joined to the appropriate ApplicationInstance. ActorSession interface contains ActorSessionID which combined with ApplicationInstanceID and ApplicationID can be used to access ActorSession persistent state.

The corresponding ActorSession object in the game handles inputs received from a specific user.

An ActorSession is the actual representation of a user session in a game.

#### 5.1.1.3 Application

An Application is the installed code or logic of a game. The Application is used for creating specific running instances: game boards. Application defines shared information for all ApplicationInstances. It also contains ApplicationID that is used to manage this information.

#### 5.1.1.4 ApplicationInstance

The ApplicationInstance is the actual game played. It is the running instance of the Application object. For a game to be created there must be a new ApplicationInstance created to manage the actual game and the ActorSessions in it. In this way, multiple instances of an application can be run simultaneously, each controlling a different game and its users. A specific Tic-Tac-Toe board is an example of an ApplicationInstance.

Every ApplicationInstance contains an ApplicationInstanceID which may be used to access the persistent information.

ApplicationInstance is target for Application events and implements listeners for those events.

An ActorSession is the actual representation of a user session in a game.

#### 5.1.1.5 ApplicationInstance - ActorSession Relations

Optional for this version of the OMA gaming platform:

An ApplicationInstance may manage several actors simultaneously.

A user may be represented simultaneously in several ApplicationInstances. A user may simultaneously play in all those game boards.

Note: The decision as to whether a user may play simultaneously in several instances of the same game is a commercial production decision of the operator. The application cannot make any assumptions to that effect.

#### 5.1.1.6 MasterApplicationInstance

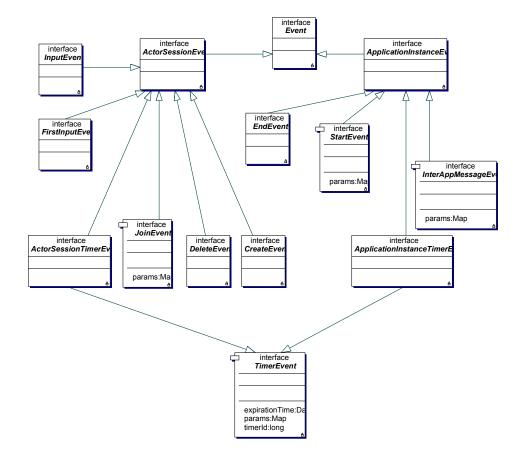
MasterApplicationInstance defines one special application instance, which is used to manage events and information shared for regular application instances. This instance is the target for special management events, e.g. declarative timers.

#### 5.1.1.7 User

Users are subscribers who have cellular accounts and may access the gaming platform. The term "user" represents a specific person connecting to the system via a cellular phone or another communication device. The user is an object that exists independently of any game. The user places requests to the system to play a particular game. Normally a user is identified with a SIM (Subscriber Identity Module) or User Name and Password. Each user has an internal unique UserID on the gaming platform.

When the user is connected to an Application, an instance of the ActorSession class is created, by the gaming platform, for the user, and joined to that Application in the form of an ActorSession object. It is possible for multiple ActorSession objects to exist simultaneously for a particular user when each ActorSession object is attached to an ApplicationInstance but controlled by the same user.

### 5.2 Events List



### 5.2.1 Events

#### 5.2.1.1 Actor Session

Base interface for all events that have actor as a target

#### 5.2.1.2 Actor Session Timer

Indicates timer event for Actor object

#### 5.2.1.3 Application Instance

Base interface for all events that have application instance object as target.

#### 5.2.1.4 Application Instance Timer

Indicates timer event for Application Instance object

#### 5.2.1.5 Create

Indicates start of lifecycle of Actor Session object.

#### 5.2.1.6 Delete

indicates end of lifecycle of Actor Session object.

#### 5.2.1.7 Delivery

Base interface for delivery reports.

#### 5.2.1.8 ActorSessionDelivery

Event created as a result of delivery report to ActorSession object.

#### 5.2.1.9 ApplicationInstanceDelivery

Event created as a result of delivery report to ApplicationInstance object.

#### 5.2.1.10 End

Indicates end of lifecycle of Application Instance object.

#### 5.2.1.11 Event

Base interface for all possible events

#### 5.2.1.12 Input

Base class for all input events.

#### 5.2.1.13 AsynclnputEvent

Event created as a result of input to ActorSession object

#### 5.2.1.14 SyncInputEvent

Event created as a result of request/response input to ActorSession object

#### 5.2.1.15 Inter App Message

Indictes message sent to Application Instance object by some other Application Instance object.

#### 5.2.1.16 Join

Indicates request for join of user from some Actor Session object to another freshly created Actor Session object. This event immediately follows CreateEvent.

#### 5.2.1.17 Start

#### 5.2.1.18 Timer

Base class for al timer events.

### 5.3 Action Listeners List

#### 5.3.1.1 OnActorSessionDelivery

This interface declares that implementing ActorSession class is ready to listen for incoming delivery reports.

#### 5.3.1.2 OnActorSessionJoin

This interface declares that implementing ActorSession class is ready to listen for JoinEvent from some other ApplicationInstance and implements a hook to deal with transferred event.

#### 5.3.1.3 OnActorSessionTimer

This interface declares that implementing ActorSession class is ready to listen for TimerEvents implements a hook to deal with transferred event. To create TimerEvent use ActorSession.createTimer() call.

#### 5.3.1.4 OnApplicationInstanceDelivery

This interface declares that implementing ApplicationInstance class is ready to listen for incoming delivery reports.

#### 5.3.1.5 OnApplicationInstanceTimer

This interface declares that implementing ApplicationInstance class is ready to listen for TimerEvents implements a hook to deal with transferred event. To create TimerEvent use ApplicationInstance.createTimer() call.

#### 5.3.1.6 OnAsyncInput

This interface declares that implementing ActorSession class is ready to listen for asynchronous input event and implements a hook to deal with transferred event.

#### 5.3.1.7 OnCreate

This interface declares that implementing ActorSession class is ready to listen for CreateEvent and implements a hook to deal with transferred event. This event is automatically created when ActorSession created, and this is first event that should be handled by ActorSession.

#### 5.3.1.8 OnDelete

This interface declares that implementing ActorSession class is ready to listen for CreateEvent and implements a hook to deal with transferred event. This event is automatically created when ActorSession created, and this is first event that should be handled by ActorSession.

#### 5.3.1.9 OnEnd

This interface declares that implementing ApplicationInstance class is ready to listen for EndEvent and implements a hook to deal with transferred event. This event is automatically created when ApplicationInstance deleted, and this is last event that should be handled by ApplicationInstance.

#### 5.3.1.10 OnFirstAsyncInput

This interface declares that implementing ActorSession class is ready to listen for first asynchronous input event and implements a hook to deal with transferred event.

#### 5.3.1.11 OnFirstSyncInput

This interface declares that implementing ActorSession class is ready to listen for first synchronous input event and implements a hook to deal with transferred event.

#### 5.3.1.12 OnInterAppMessage

This interface declares that implementing ApplicationInstance class is ready to listen for InterAppMessageEvent and implements a hook to deal with transferred event.

#### 5.3.1.13 OnStart

This interface declares that implementing ApplicationInstance class is ready to listen for StartEvent and implements a hook to deal with transferred event. This event is automatically created when ApplicationInstance created, and this is first event that should be handled by ApplicationInstance.

#### 5.3.1.14 OnSyncInput

This interface declares that implementing ActorSession class is ready to listen for synchronous input event and implements a hook to deal with transferred event.

# 6. Connectivity

### 6.1 Description

The purpose of the connectivity APIs is to enable communication between the application and the clients. The connectivity APIs specify how the requests from clients are exposed to the applications, and how applications generate responses to the clients.

The communication models required by different application types can be categorized into four modes:

- client pull
- client push
- application pull
- application push

This version of the connectivity APIs only addresses messaging and browser clients. Subsequent versions will include executable clients.

### 6.2 Content

This section illustrates the components that collectively comprise the Connectivity APIs. This API comprises of three parts:

- synchronous communication
- asynchronous communication
- transfer, dealing with functionality common to each of the above types of communications

The Session APIs provide listener hooks for both synchronous and asynchronous communication. An application serving requests from both communication types can simply provide implementation for the both onSynchInput() and onAsynchInput() methods. The protocol used by the client determines which method the gaming platform calls whenever a new request is received from a client. The routing of requests to the correct application instance is implementation specific.

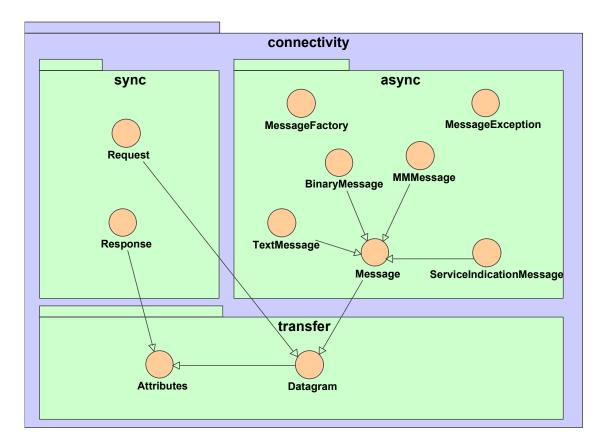
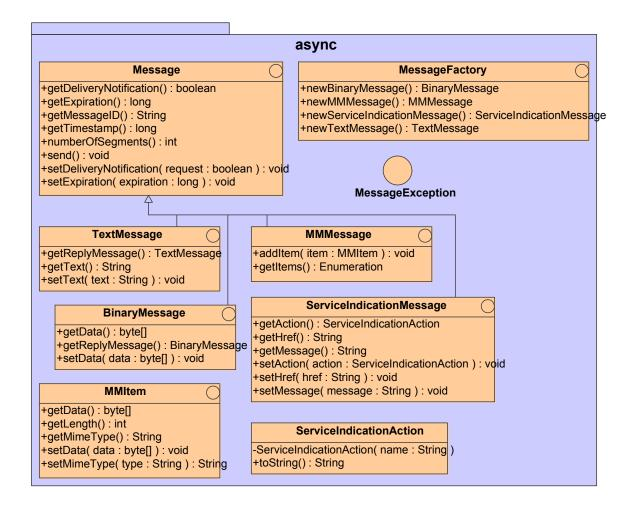


Figure 2. Connectivity package

## 6.3 Async Package

The async package manages the asynchronous communication.



#### Figure 3. Async package

The asynchronous communication uses messages. The base interface for all messages is org.mgif.connectivity.async.Message. The interface provides basic common methods for handling messages.

### 6.3.1 Mobile originated messages

Incoming messages are delivered to the application via the OnFirstAsyncInput and OnAsyncInput listeners.

### 6.3.2 Mobile terminated messages

Message interfaces contain a getReplyMessage() method that provides an easy way to generate a response to an MO message. The MessageFactory is used for pushing an MT message to a user. The MessageFactory is obtained from the ActorSession.

#### Sample code snippet in Java (receiving and responding to an asynchronous client request):

```
import org.mgif.connectivity.async.*;
...
public void onAsyncInput(AsyncInputEvent event)
{
   TextMessage textMessage = (TextMessage) event.getMessage();
   if (textMessage.getText().equals("Hello GAMERS!"))
   {
     TextMessage replyMessage
        = textMessage.getReplyMessage();
        replyMessage.setText("Hello!");
        replyMessage.send();
    }
}
```

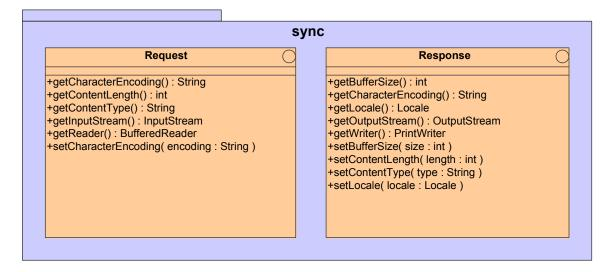
The basic message interface is inherited to produce service specific message types.

- org.mgif.connectivity.async.TextMessage is an interface for handling messages containing only textual data.
- org.mgif.connectivity.async.BinaryMessage is an interface for handling messages containing binary data, e.g. operator logos.
- org.mgif.connectivity.async.ServiceIndicationMessage is an interface for handling WAP push.
- org.mgif.connectivity.async.MMMessage is an interface for handling Multimedia messages

For details please refer to the Javadoc of the corresponding interfaces.

### 6.3.3 Sync package

The sync package handles the synchronous communication.



#### Figure 4. Sync package

Synchronous communication uses the request/reply paradigm. This is realized by using the org.mgif.connectivity.sync.Request and

org.mgif.connectivity.sync.Response interfaces. Both interfaces contain methods for getting and setting attributes, as well as other methods for dealing with the actual content of the request or response.

#### Sample code snippet in Java (receiving and responding to an synchronous client request):

```
import org.mgif.connectivity.sync.*;
...
public void onSyncInput(SyncInputEvent event)
{
    Request request = event.getRequest();
    if (request.getContentType().equals("text/html"))
    {
        Response response = event.getResponse();
        response.getWriter().println("<html>");
        response.getWriter().println("<html>");
        response.getWriter().println("<html>");
        response.getWriter().println("</html>");
        response.getWriter().println("</html>");
    }
}
```

### 6.3.4 Transfer package

The transfer package contains the interfaces extended by both the async and sync packages.

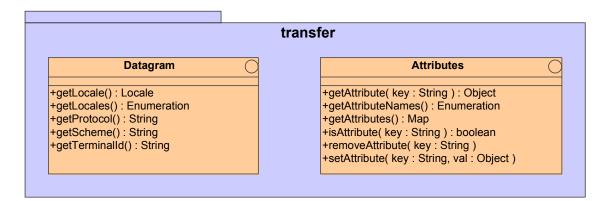


Figure 5. Transfer package

# 7. Metering

## 7.1 Description

A gaming platform **may** produce metering events for potential use in different billing scenarios. Some metering events are traffic related, e.g. game session duration, MT SMS message, and some are application specific, e.g. moving to the next level in a game.

A gaming platform may use metering events for post-paid, pre-paid and subscription scenarios.

The scope of these APIs is to address the generation of game specific metering events.

## 7.2 Traffic Based Events

A gaming platform **may** implement advanced, flexible metering services. A gaming platform **may** provide metering of:

- Session duration
- Data transfer
- MT and MO message
- Subscription/Pre-Paid Billing authorization

The application developer is not responsible for adding code for metering of traffic related events. Such metering is handled transparently by the gaming platform.

## 7.3 Game Specific Events

The Metering APIs are used to programmatically commit metering events. Each metering event is created using a metering event type ID. All metering event types **must** be configured prior to use. Processes or tools for configuration are undefined. A gaming platform vendor may choose the mechanism for configuring these events. Each metering event type **must** have an integer ID. Metering events are created in the scope of an ActorSession.

#### Sample code snippet in Java (metering event creation):

```
import org.mgif.*;
import org.mgif.metering.*;
...
// Create a metering event for moving to the next level
// (ID=17)
// An event type with ID=17 must have been configured
```

MeteringEvent event = ActorSession.createMeteringEvent(17);
event.raise();

# 8. Score and Competition Management

### 8.1 Description

These APIs provide the mechanisms for recording and retrieving scores. This allows various forms of competition to be provided by either the gaming platform or the individual game application.

### 8.1.1 Scoring

The gaming platform **must** support the following scoring models for applications. An application **must** state the scoring model it will use for each of the scores it records, and **must** reliably record these scores for each player for each session following the stated model.

Each model may be further configured according to scoring information, e.g. May more than one score be stored for a particular user? Or are scores "better" when higher or lower?

#### 8.1.1.1 No Scoring

No scores are recorded and no score table information is available. No further configuration required. This is often used in games in which there is no simple score available. Such games need to implement their own internal competition mechanisms as they will not be able to assume support from the gaming platform.

#### 8.1.1.2 Simple Numeric Scores

The game service records a simple numeric score for each user. This model **must** be configured according to scoring information:

- Is "better" higher or lower?
- The number of scores that may be recorded per user.
- The total number of scores that are to be recorded.

The game application **must** record a score at least once for each player in each game session.

#### 8.1.1.3 Cumulative Numeric Scores

The user builds up a score over a number of sessions. This scoring model **must** be configured according to scoring information:

- Is "better" higher or lower?
- The total number of scores that are to be recorded.

In this case the game application first retrieves the user's current score, alters it based on the outcome of the session and then records the updated score.

#### 8.1.1.4 Rank

This scoring model is provided to support services that maintain their own score table internally by some mechanism not supported within this specification. The game service simply calls

setScore with the players new rank as the value – all lower ranked positions are moved down to make room. This scoring model **must** be configured according to scoring information:

• The total number of scores that are to be recorded.

#### 8.1.1.5 Combined

An application can specify any number of score tables, each using one of the model described above.

#### 8.1.2 Competitions

Competition management is normally a feature of the game server and not the individual game, consequently there is no specific API provided to support competitions. For a games service to be useable for competitions it **must** record a score for every user in every game session. Such scores **must** always be reliably comparable.

For every such games service the game platform **may** provide facilities for competitions running over various time periods with the winner selected in a variety of ways – in part depending on the nature of the scoring used in the game service in question.

If a game service wishes to implement a service specific competition system it may do so using a combination of the Score Management API and Scheduling API. This is discouraged as it is likely to duplicate platform functionality.

### 8.2 Content

#### 8.2.1 Scores

All scores returned from the various interfaces defined below return objects implementing the org.mgif.score.Score interface. This is a simple bean style interface allowing access to the score value, the rank it represents from where the score was retrieved, if applicable, when the score was achieved and who achieved it.

Score values are always represented by the int type. If a game requires fractional scores it should scale these to produce an integer representation with an appropriate number of significant digits.

#### 8.2.2 Multiple Score Tables

An application can specify any number of score tables within reason. These are referred to via a table number. All of the APIs in this chapter are provided in two forms. The first form does not specify a table number and operates on the first or only table. The second form allows the table number to be specified.

#### 8.2.3 Recording Scores

All score recording is done via an object implementing the org.mgif.score.ScoreManager interface that can be retrieved from the ActorSession.

The setScore method allows a score value to be set for the session. Normally it is assumed the score was achieved at the time the setScore () method was called. Optionally the time/date it was achieved may be provided explicitly.

The getScore() method retrieves the last score set for this session, or from a previous session if the cumulative model is in use.

### 8.2.4 Retrieving Past Scores

All score retrieval is done via an object implementing the org.mgif.score.ScoreTableManager interface which can be retrieved from the ApplicationInstance.

The simplest method is getScoreAt() which retrieves a single score from a particular rank. This will return null if no score is available at that rank.

The other methods all return an array of Score objects that may vary in size between 0 and the requested number of scores if the scores requested are available or are not in the table in question.

The top scores in the table can be retrieved by using the getTopScores() method.

The scores around a particular rank, or the rank of the highest score of some specific Actor, may be retrieved by using the getScoresAround() method.

# 9. Timers

## 9.1 Description

Applications that need to delay or schedule activities for a later time should use the timer service provided by the gaming platform. The Timer service provides scheduling and notification of timers. Agaming platform **may** provide additional unspecified services, e.g. load balancing and persistence of timers.

Timers can be created either programmatically, i.e. by calling a method on an interface, or declaratively, i.e. via some implementation specific mechanism for configuring timers.

## 9.2 Programmatic Timers

There are two types of programmatic timers, ActorSession timers and ApplicationInstance timers.

ActorSession timers are created and notified in the scope of an ActorSession. The createTimer() method on the ActorSession interface is used for creating these timers. When such a timer expires the method onActorSessionTimer() on the OnActorSessionTimer interface is invoked.

ApplicationInstance timers are created and notified in the scope of an ApplicationInstance. The createTimer() method on the ApplicationInstance interface is used for creating these timers. When such a timer expires the method onApplicationInstanceTimer() on the OnApplicationInstanceTimer interface is invoked.

#### Sample code snippet in Java (create timer)

```
import org.mgif.*;
...
// Create a timer in ActorSession scope
Hashtable params = new Hashtable();
params.put("myParam", "myValue");
myActorSession.createTimer(new Date((new Date()).getTime() +
60*60*1000), params);
```

• • •

#### Sample code snippet in Java (timer notification)

import org.mgif.\*; import org.mgif.listener\*; public class MyTask implements OnActorSessionTimer {

```
public void onActorSessionTimer(ActorSessionTimer event) {
    // This method is called when the timer expires
    Map params = event.getParams();
  }
}
```

### 9.3 Declarative Timers

Declarative timers are created via an implementation specific mechanism, e.g. a configuration file or administration tool. When such a timer expires the method onApplicationInstanceTimer() on the OnApplicationInstanceTimer interface is invoked. All declarative timers are notified for the MasterApplicationInstance entity.

# 10.Logging

## 10.1 Description

A gaming platform **may** provide logging of events of all client requests and MT SMS messages, timer events, etc. For debugging, troubleshooting, monitoring and other purposes it can be important for the application developer to be able to write information to an application log. The logging APIs of the gaming platform specification is designed for these purposes.

### 10.1.1 Logger Interface

The Logger interface from logging APIs, can be used to add information to the log. The ActorSession and ApplicationInstance interfaces can be used to retrieve a Logger.

#### Sample code snippet in Java

```
import org.mgif.util.logging.*;
...
Logger logger = myActorSession.getLogger();
logger.fine("Moving to the next level.");
// Move to the next level
...
if (successful) {
   Log.info("The move to the next level was successful.");
} else {
   Log.warning("The move to the next level was
        unsuccessful.");
```

## Appendix A. JavaDocs

The related JavaDocs [OMAGPJD10] for this Gaming Platform Specification are freely available in the OMA-GamingPlatform-JavaDocs-V1\_0-20030525-D zipfile, which can be found at <a href="http://www.openmobilealliance.org/documents.asp">http://www.openmobilealliance.org/documents.asp</a>.

### Appendix B. Sample Code

package org.mgif.examples.RPS;

import org.mgif.listener.OnFirstAsyncInput; import org.mgif.listener.OnAsyncInput; import org.mgif.listener.OnActorSessionTimer; import org.mgif.listener.OnDelete; import org.mgif.event.AsyncInputEvent; import org.mgif.event.DeleteEvent; import org.mgif.event.ActorSessionTimerEvent; import org.mgif.actorSession; import org.mgif.util.logging.Logger; import org.mgif.score.Score; import org.mgif.connectivity.async.MessageFactory; import org.mgif.connectivity.async.TextMessage; import org.mgif.connectivity.async.Message;

import java.util.Map; import java.util.Date; import java.util.HashMap;

/\*\*

\* A very simple Rock-Paper-Scissors text message game written to this API \* The game automatically ends after 24 hours. \*/ public class RockPaperScissors implements OnFirstAsyncInput, OnAsyncInput, OnActorSessionTimer, OnDelete { /\*\* \* Number of milliseconds on 24 hours! \*/ private static final int ONE DAY = 1000\*60\*60\*24; /\*\* \* The three possible values to play! \*/ private static final int ROCK = 0; private static final int PAPER = 1; private static final int SCISSORS = 2; /\*\* \* Handle a first input in a session. \*/ public void onFirstAsyncInput(AsyncInputEvent event) { Message mo = event.getMessage(); ActorSession actorSession = event.getActorSession(); Logger logger = actorSession.getLogger(); // Create an MT message to send back out. TextMessage mt; if (mo instanceof TextMessage) { logger.info("RPS: Session started for "+mo.getOriginator()+" by a text message."); mt = ((TextMessage)mo).getReplyMessage(); } else {

```
logger.info("RPS: Session started for "+mo.getOriginator()+" by a non-text message.");
     mt = actorSession.getMessageFactory().newTextMessage();
  }
  // Fill in the MT and send it.
  mt.setText("Welcome to rock paper scissors - take your pick of r,p, or s");
  mt.send();
  // Create the timer which will end the game.
  Date oneDayInTheFuture = new Date((new Date()).getTime() + ONE_DAY);
  Map args = new HashMap();
  actorSession.createTimer(oneDayInTheFuture, args);
}
* Handle all subsequent inputs in a session.
*/
public void onAsyncInput(AsyncInputEvent event)
ł
  Message message = event.getMessage();
  ActorSession actorSession = event.getActorSession();
  if (message instanceof TextMessage) {
     TextMessage mo = (TextMessage)message;
     // Try to act on the content of the MO.
     Result result = null;
     if (mo.getText().equalsIgnoreCase("r")) {
       result = takeTurn(ROCK);
     } else if (mo.getText().equalsIgnoreCase("p")) {
       result = takeTurn(PAPER);
     } else if (mo.getText().equalsIgnoreCase("s")) {
       result = takeTurn(SCISSORS);
     }
     TextMessage mt = mo.getReplyMessage();
     if (result!=null) {
       // We have a result so send out an appropriate MT.
       if (result.isUserWin()) {
          // If the user won then update their score.
          ScoreManager scoreManager = actorSession.getScoreManager();
          Score currentScore = scoreManager.getScore();
          scoreManager.setScore(currentScore.getValue()+1);
       }
       mt.setText(result.getDescription());
     } else {
       // We didn't understand the MO so send an error as out MT.
       mt.setText("I don't understand. Please choose one of r, p or s!");
     }
     mt.send();
  } else {
```

// If the MO wasn't a text message push out an error.

```
TextMessage mt = actorSession.getMessageFactory().newTextMessage();
     mt.setText("Rock-Paper-Scissors can only respond to plain text messages - sorry!");
     mt.send():
  }
}
/**
 * Handle timer events.
*/
public void onActorSessionTimer(ActorSessionTimerEvent event)
{
  ActorSession actorSession = event.getActorSession();
  MessageFactory messageFactory = actorSession.getMessageFactory();
  // Let the user know the time has run out!
  TextMessage mt = messageFactory.newTextMessage();
  mt.setText("Your game time has run out!");
  mt.send();
  // Close the session.
  actorSession.delete();
}
/**
* Handle session end.
 */
public void onDelete(DeleteEvent event)
{
  ActorSession actorSession = event.getActorSession();
  ScoreManager scoreManager = actorSession.getScoreManager();
  MessageFactory messageFactory = actorSession.getMessageFactory();
  Logger logger = actorSession.getLogger();
  // Send the user a summary of the session.
  TextMessage mt = messageFactory.newTextMessage();
  mt.setText("Your final score was "+scoreManager.getScore());
  mt.send();
  logger.info("RPS: Session finished for "+mt.getDestination());
3
/**
 * Table of results against user and cpu choices.
*/
private static Result results[] = {
  new Result(false, "Rock draws with rock."),
  new Result(false, "Paper wraps rock - you lose."),
  new Result(true, "Rock blunts scissors - you win!"),
  new Result(true, "Paper wraps rock - you win!"),
  new Result(false, "Paper draws with paper."),
  new Result(false, "Scissors cut paper - you lose."),
  new Result(false, "Rock blunts scissors - you lose."),
  new Result(true, "Scissors cut paper - you win!"),
  new Result(false, "Scissors draws with scissors.")
};
```

/\*\*

```
* The actual game "logic" - table driven.
 */
private Result takeTurn(int userChoice)
{
  int cpuChoice = (int)(Math.random()*3);
  boolean userWin = false;
  String description = null;
  Result result = results[userChoice*3+cpuChoice];
  return result;
}
/**
* Simple bean representing the result of a round.
*/
private static class Result
{
  private boolean userWin;
  private String description;
  public Result(boolean userWin, String description)
  ł
     this.userWin = userWin;
     this.description = description;
  }
  public boolean isUserWin()
     return userWin;
  }
  public String getDescription()
     return description;
  }
}
```

}

## Appendix C. Static Conformance Requirements (Normative)

The notation used in this appendix is specified in [CREQ].

Item	Function	Reference	Status	Requirement
OMA-GamingPlatform- V1_0-20030525-D			М	
OMA-GamingPlatform- V1_0-20030525-D -			0	

# Appendix D. Change History

## (Informative)

Type of Change	Date	Section	Description
Class 0	25 May 2003		The initial version of this document.
Candidate Version:	12 Jun 2003	n/a	Status changed to Candidate
OMA-GamingPlatform-V1_0			TP-2003-0267R01-ERELD-Games-Services-V1_0
Historic Version:	17 Jun 2008	n/a	Status changed to Historic by TP
OMA-GamingPlatform-V1_0			TP# OMA-TP-2008-0194R01-
			INP_GS_Gaming_Services_V1.0_to_be_made_Historic