

# **OMA PoC Control Plane**

Candidate Version 2.0 – 11 Dec 2007

## **Open Mobile Alliance** OMA-TS-PoC\_ControlPlane-V2\_0-20071211-C

Use of this document is subject to all of the terms and conditions of the Use Agreement located at <u>http://www.openmobilealliance.org/UseAgreement.html</u>.

Unless this document is clearly designated as an approved specification, this document is a work in process, is not an approved Open Mobile Alliance<sup>TM</sup> specification, and is subject to revision or removal without notice.

You may use this document or any part of the document for internal or educational purposes only, provided you do not modify, edit or take out of context the information in this document in any manner. Information contained in this document may be used, at your sole risk, for any purposes. You may not use this document in any other manner without the prior written permission of the Open Mobile Alliance. The Open Mobile Alliance authorizes you to copy this document, provided that you retain all copyright and other proprietary notices contained in the original materials on any copies of the materials and that you comply strictly with these terms. This copyright permission does not constitute an endorsement of the products or services. The Open Mobile Alliance assumes no responsibility for errors or omissions in this document.

Each Open Mobile Alliance member has agreed to use reasonable endeavors to inform the Open Mobile Alliance in a timely manner of Essential IPR as it becomes aware that the Essential IPR is related to the prepared or published specification. However, the members do not have an obligation to conduct IPR searches. The declared Essential IPR is publicly available to members and non-members of the Open Mobile Alliance and may be found on the "OMA IPR Declarations" list at <a href="http://www.openmobilealliance.org/ipr.html">http://www.openmobilealliance.org/ipr.html</a>. The Open Mobile Alliance has not conducted an independent IPR review of this document and the information contained herein, and makes no representations or warranties regarding third party IPR, including without limitation patents, copyrights or trade secret rights. This document may contain inventions for which you must obtain licenses from third parties before making, using or selling the inventions. Defined terms above are set forth in the schedule to the Open Mobile Alliance Application Form.

NO REPRESENTATIONS OR WARRANTIES (WHETHER EXPRESS OR IMPLIED) ARE MADE BY THE OPEN MOBILE ALLIANCE OR ANY OPEN MOBILE ALLIANCE MEMBER OR ITS AFFILIATES REGARDING ANY OF THE IPR'S REPRESENTED ON THE "OMA IPR DECLARATIONS" LIST, INCLUDING, BUT NOT LIMITED TO THE ACCURACY, COMPLETENESS, VALIDITY OR RELEVANCE OF THE INFORMATION OR WHETHER OR NOT SUCH RIGHTS ARE ESSENTIAL OR NON-ESSENTIAL.

THE OPEN MOBILE ALLIANCE IS NOT LIABLE FOR AND HEREBY DISCLAIMS ANY DIRECT, INDIRECT, PUNITIVE, SPECIAL, INCIDENTAL, CONSEQUENTIAL, OR EXEMPLARY DAMAGES ARISING OUT OF OR IN CONNECTION WITH THE USE OF DOCUMENTS AND THE INFORMATION CONTAINED IN THE DOCUMENTS.

© 2007 Open Mobile Alliance Ltd. All Rights Reserved. Used with the permission of the Open Mobile Alliance Ltd. under the terms set forth above.

# Contents

1.	S	SCOPE	12
2.	R	REFERENCES	13
-	2.1		
-	2.2		
3.		FERMINOLOGY AND CONVENTIONS	
	.1 3.1	CONVENTIONS	
-	5.1 3.2		
	3.3		
4.		INTRODUCTION	
5.		COMMON PROCEDURES	
4	5.1	General	28
-	5.2		
4	5.3	SIGNALING COMPRESSION	28
4	5.4		
4	5.5		
4	5.6		
	-	5.6.1 General	
		5.6.2 Warning texts	
		5.6.3 Warning text code numbers	
	5.7 5.8		
•		5.8.1 General	
		5.8.2 The 'Official Government Use' QoE Profile	
		5.8.3 Priority and pre-emption	
4	5.9		
4	5.10	0 POC SPEECH	35
5	5.11		
	5.12		
6.	Р	PROCEDURES AT THE POC CLIENT	37
(	5.1	POC CLIENT ORIGINATING PROCEDURES	37
	6	5.1a Backward compatibility	37
	6	5.1.1 PoC service registration	
		6.1.1.1 PoC service registration and re-registration	
	6	6.1.1.2 PoC service de-registration	
		5.1.2 PoC Service Settings procedure	
	0	6.1.3.1 General	
		6.1.3.1a SDP offer generation	
		6.1.3.2 Using Pre-established Session	43
		6.1.3.2.1 PoC Client initiates a Pre-established Session	
		6.1.3.2.2 PoC Client initiates an Ad-hoc PoC Group Session and 1-1 PoC Session	
		<ul> <li>6.1.3.2.3 PoC Client initiates a Pre-arranged PoC Group Session or joins a Chat PoC Group Session</li> <li>6.1.3.2.3.1. Dispatch PoC Session initiation as PoC Dispatcher</li> </ul>	
		6.1.3.2.4 PoC Client releases a Pre-established Session	
		6.1.3.3 Establishment of an On-demand Session	48
		6.1.3.3.1 PoC Client initiates an Ad-hoc PoC Group Session and 1-1 PoC Session	
		6.1.3.3.2 PoC Client initiates a Pre-arranged PoC Group Session or joins a Chat PoC Group Session	50
	6	6.1.3.3.2.1. Dispatch PoC Session initiation as PoC Dispatcher	
	0	6.1.4.1 General	
		6.1.4.2 PoC Client placing media on hold	
		6.1.4.3 PoC Client placing media off hold	52
		6.1.4.4 User Plane adaptation	
		6.1.4.5 SIP Session refresh	53

6.1.4.6	Adding and disconnecting from Media Stream	
6.1.4.7	Enabling and disabling the Discrete Media Transfer Progress Report and the Final Report	
6.1.4.8	PoC Client modifies the Pre-established Session	
6.1.5	PoC Client rejoining a PoC Session	
6.1.5.1	On-demand Session establishment	
6.1.5.2	Pre-established Session	
6.1.6	PoC Client leaving a PoC Session	
6.1.6.1	Leaving a PoC Session - On-demand Session case	
6.1.6.2	Leaving a PoC Session – Pre-established Session case	
6.1.7	PoC Client adding PoC User(s) to a PoC Session	
6.1.8	PoC Client sending an Instant Personal Alert	
6.1.9	PoC Client sending a Group Advertisement	
6.1.10	PoC Client subscription to the conference state event package	
6.1.11	PoC Client canceling a PoC Session	
6.1.11.1		
6.1.12	Simultaneous PoC Session control procedures	
6.1.12.1		
6.1.12.2	0 0	
6.1.13	PoC Client expels Participant(s) from a PoC Session	
6.1.14	PoC Dispatcher transferring the PoC Dispatcher role	
6.1.15	PoC Client sending a Discrete Media as a SIP MESSAGE	66
6.1.16	PoC Client releases a PoC Session	67
6.1.16.1	Releasing a PoC Session – On-demand Session case	
6.1.16.2	0	
6.1.17	PoC Client sending an FDCFO Proceed SIP MESSAGE	68
6.2 POC	CLIENT TERMINATION PROCEDURES	69
6.2.1	PoC Client invited to a PoC Session	69
6.2.1.1	General	69
6.2.1.10	SDP answer generation	
6.2.1.2	Auto-answer case	
6.2.1.3	Manual-answer case	
6.2.2	PoC Client receiving a PoC Session modification request	
6.2.2.1	General	
6.2.2.2	PoC Client receiving a request for User plane adaptation	
6.2.2.3	PoC Client receiving a request to add and disconnect Media Streams	
6.2.3	PoC Client receiving a PoC Session release request	
6.2.3.1	PoC Session release request – On-demand Session case	
6.2.3.2	PoC Session release request – Pre-established Session case	
6.2.4	PoC Client receiving an Instant Personal Alert	
6.2.5	PoC Client receiving a Group Advertisement.	
6.2.6	PoC Client receiving a PoC Session SIP CANCEL request	
6.2.6.1	PoC Session SIP CANCEL request - On-demand Session case	
6.2.7	Simultaneous PoC Session control procedures	
6.2.8	PoC Client receiving Discrete Media as a SIP MESSAGE	
6.2.9	PoC Client receiving an FDCFO Proceed SIP MESSAGE	
6.2.10	PoC Client receiving capability query	80
7. PROCE	DURES AT THE POC SERVER	82
	ERMINATION OF POC SERVER ROLE	
7.1.1	Reception of an initial SIP INVITE request.	
7.1.1	Reception of a SIP REFER request	
	Reception of a SIP MESSAGE request	
7.1.3		
7.1.4	Reception of a SIP SUBSCRIBE request	
7.1.5	Reception of a SIP OPTIONS request	
	TROLLING POC FUNCTION PROCEDURES	
7.2.1	Request terminating at the Controlling PoC Function	
7.2.1.1	General	
7.2.1	e	
7.2.1		
7.2.1.2	Ad-hoc PoC Group and 1-1 PoC Session setup request	

7.2.1.3 Pre-arranged PoC Group Session setup request	
7.2.1.3.1 General	
7.2.1.3.2 Dispatch PoC Session setup request from PoC Dispatcher	
7.2.1.3.3 Dispatch PoC Session setup request from PoC Fleet Member	
7.2.1.4 Rejoining PoC Session request	
7.2.1.5 Joining Chat PoC Group Session request	
7.2.1.6 PoC Session joining policy	
7.2.1.7 PoC Session modification	
7.2.1.8 Adding Participants to PoC Session request	
7.2.1.9 Leaving PoC Session request	
7.2.1.9.1 SIP BYE request received in a PoC Session	
7.2.1.9.2 SIP REFER BYE request received when using a Pre-established Session	
<ul> <li>7.2.1.9.3 SIP BYE request received within a Pre-established Session</li> <li>7.2.1.9.4 SIP REFER BYE request received when using an On-demand Session</li> </ul>	
7.2.1.9.4       SIP REFER BYE request received when using an On-demand Session         7.2.1.10       Cancel of PoC Session setup request	
7.2.1.10 Cancel of FoC session setup request	
7.2.1.11.1 Subscribing to Participant information	
7.2.1.11.2 Generating a SIP NOTIFY request	
7.2.1.11.2 Generating a Sh North Trequest	
7.2.1.12 Group Advertisement request	
7.2.1.12 Group Advertisement request	
7.2.1.14 PoC Session initiation policy	
7.2.1.14.1 Pre-arranged PoC Group Session initiation policy	
7.2.1.14.2 Dispatch PoC Session initiation policy for PoC Dispatcher	
7.2.1.14.3 Dispatch PoC Session initiation policy for PoC Fleet Member	
7.2.1.15 PoC Session adding policy	
7.2.1.16 PoC Session release policy	
7.2.1.17 Generating a SIP NOTIFY request to the SIP REFER request	
7.2.1.18 PoC Session Participant information policy	
7.2.1.19 PoC Session role transfer policy	
7.2.1.20 Group Advertisement policy	
7.2.1.21 Policy for allowing Media Streams in a PoC Session	
7.2.1.22 Removing Media Streams from a PoC Session policy	
7.2.1.23 Discrete Media request	
7.2.1.24 PoC Dispatcher role transfer request	
7.2.1.25 FDCFO Proceed request	
7.2.1.26 Querying for capabilities	
7.2.1.27 PoC Session expulsion policy	
7.2.2 Request initiated by the Controlling PoC Function	
7.2.2a Backward compatibility	
7.2.2.1 General	
7.2.2.1a SDP offer generation	
7.2.2.2 PoC Session invitation requests	
7.2.2.3 Cancel of PoC Session invitation requests	
7.2.2.4 Removal of Participant from PoC Session	
7.2.2.5 PoC Session modification	
7.2.2.6 Group Advertisement request	
7.2.2.7 Discrete Media request	
7.2.2.8 FDCFO Proceed request 7.3 PARTICIPATING POC FUNCTION PROCEDURES	
7.3.1 Requests initiated by the served PoC User	
7.3.1a Backward compatibility	
7.3.1.1 General	
7.3.1.1a SDP offer generation in case of On-demand session	
<ul><li>7.3.1.1b SDP offer generation in case of Pre-established Session</li><li>7.3.1.1c SDP answer generation</li></ul>	
$\mathcal{O}$	
<ul> <li>7.3.1.2 Pre-established Session</li></ul>	
7.3.1.4 PoC Session establishment or rejoin using On-demand Session	
7.3.1.5 PoC Session establishment or rejoin using On-demana Session	
7.3.1.6 PoC Session modifications	
7.3.1.7 SIP SUBSCRIBE request	
7.3.1.8 SIP REFER request received	

7.3.1.9 SIP CANCEL request	
7.3.1.10 SIP BYE request from PoC Client	
7.3.1.10.1 SIP BYE request from PoC Client – On-demand Session case	
7.3.1.10.2 SIP REFER BYE request from PoC Client – Pre-established Session case	
7.3.1.10.3 Pre-established Session release request from PoC Client	
7.3.1.11 Group Advertisement request 7.3.1.12 Simultaneous PoC Session control procedures	
7.3.1.12       Simultaneous PoC Session control procedures         7.3.1.12.1       General	
7.3.1.12.2 PoC Session priority request	
7.3.1.12.3 PoC Session locking request	
7.3.1.13 SIP Session timer expiry	
7.3.1.14 PoC Service Setting procedure	
7.3.1.15 PoC Session release from User Plane	
7.3.1.16 Discrete Media request	
7.3.1.17 FDCFO Proceed request	
7.3.1.18 Querying for capabilities	
7.3.2 Requests terminated by the served PoC User	
7.3.2a Backward compatibility	
7.3.2.1 General	
7.3.2.1a SDP offer generation	
<ul> <li>7.3.2.1b SDP answer generation in case of On-demand session</li> <li>7.3.2.1c SDP answer generation in case of Pre-established Session</li> </ul>	
7.3.2.2 PoC Session invitation request	
7.3.2.2a Automatic-answer	
7.3.2.2b Manual-answer	
7.3.2.2.1 Automatic-answer using On-demand Session	
7.3.2.2.2 Automatic-answer using Pre-established Session	
7.3.2.2.3 Manual-answer using On-demand Session	
7.3.2.2.4 Manual-answer using Pre-established Session	
7.3.2.2.5 Forward invitation to a PoC Box	
7.3.2.2.5.1. Determination of routing to a PoC Box upon an incoming invitation	
7.3.2.2.5.2. Determination of routing to a NW PoC Box upon failure to receive a valid SIP 2xx response	
7.3.2.2.5.4. Forward invitations to a UE PoC Box	
7.3.2.3 PoC Session modifications	
7.3.2.4 SIP NOTIFY request	
7.3.2.5 SIP CANCEL request	
7.3.2.6 SIP BYE request	
7.3.2.6.1 SIP BYE request from the Controlling PoC Function – On-demand Session case	
7.3.2.6.2 SIP BYE request from the Controlling PoC Function – Pre-established Session case	
7.3.2.6.3 Leaving a PoC Session when using Pre-established Session	
7.3.2.7 Group Advertisement request	
7.3.2.8       Discrete Media request         7.3.2.9       FDCFO Proceed request	
7.3.2.9 FDCFO Proceed request 7.3.2.10 PoC Server Releases a PoC Session	
7.3.2.11 Querying for capabilities	
7.3.3 Requests initiated by the PoC Server performing the Participating PoC Function	
7.3.3.1 Subscribing to Participant Information	
7.4 HANDLING OF REQUESTS UNRELATED TO POC SESSIONS	
7.4.1 Instant Personal Alert	
7.4.1.1 Instant Personal Alert procedure at Originating PoC Server	
7.4.1.2 Instant Personal Alert procedure at terminating PoC Server	
7.5 ERROR HANDLING	
7.5.1 Conference-factory URI does not exist	
7.5.2 Conference URI does not exist	
8. POC BOX	
8.1 COMMON POC BOX PROCEDURES	
8.1 COMMON FOC BOX PROCEDURES	
8.1.1 General 8.1.2 PoC Box SDP answer generation	
8.1.2       Foc Box SDF answer generation.         8.1.3       PoC Box receiving a request for User plane adaptation.	
8.1.4 PoC Box receiving a request to add and disconnect Media Streams	200

	W POC Box specific procedures	
8.2.1	NW PoC Box invited to PoC Session	
8.2.2	NW PoC Box PoC Session release request	
8.2.3	NW PoC Box leaving a PoC Session - On-demand Session case	
8.2.4	NW PoC Box receiving capability query	
8.2.5	NW PoC Box receiving a request for User plane adaptation	
8.2.6	NW PoC Box receiving a request to add and disconnect Media Streams	
8.2.7	NW PoC Box receiving a Discrete Media in a SIP MESSAGE request	
8.3 U	E POC Box specific procedures	
8.3.1	UE PoC Box invited to a PoC Session	
8.3.2	UE PoC Box PoC Session release request	
8.3.3	UE PoC Box Leaving a PoC Session - On-demand Session case	
8.3.4	UE PoC Box receiving capability query	
8.3.5	UE PoC Box receiving a request for User plane adaptation	
8.3.6	UE PoC Box receiving a request to add and disconnect Media Streams	
8.3.7	UE PoC Box receiving a Discrete Media in a SIP MESSAGE request	
APPENDI		
	ENERAL HIGH LEVEL EXTERNAL DEPENDENCIES (GEN)	
A.1.1	PoC Client	
A.1.2	PoC Server	
A.2 P	OC SERVICE REGISTRATION (REG)	
A.2.1	PoC Client	
A.2.2		
A.3 P	OC SESSION INITIATION, JOINING, RELEASE (SJR)	210
A.3.1	PoC Client	210
A.3.2	PoC Server	215
A.4 P	OC SESSION-RELATED FEATURES (SRF)	
A.4.1	PoC Client	
A.4.2	PoC Server	
A.5 S	ESSION-UNRELATED FEATURES (SUF)	
A.5.1	PoC Client	
A.5.2	PoC Server	
A.6 P	oC Box (PBO)	
A.6.1	UE PoC Box (client functionality)	
A.6.2	NW PoC Box (server functionality)	
A.6.3	PoC Server	
	OC DISPATCHER (DIS)	
A.7.1	PoC Client	
A.7.2		
	UALITY OF EXPERIENCE (QOE)	
A.8.1	PoC Client	
A.8.2	PoC Server	
	ULL-DUPLEX FOLLOW ON CALL (FDC)	
A.9.1	PoC Client	
A.9.2	PoC Server	
A.10	MULTIPLE POC GROUPS (MPG)	
A.10.1		
A.10.1 A.10.2		
	REQUEST WITH MEDIA CONTENT (RMC)	
A.11		
A.11.1		
A.11.2		
A.12	OPERATOR SPECIFIED WARNING MESSAGE (OWM)	
A.12.1		
A.12.2		
A.13	POC MEDIA TRAFFIC OPTIMISATION (TOP)	
A.13.1		
A.13.2	PoC Server	

A.14	SIMULTANEOUS POC SESSIONS (SPS)	
A.14.1		
A.14.2		
A.15	INVITED PARTIES IDENTITY INFORMATION (IPI)	
A.15.1		
A.15.2		
A.16	QUERYING FOR CAPABILITIES (CFC)	246
A.16.1	PoC Client	
A.16.2	UE PoC Box (client functionality)	
A.16.3	NW PoC Box (server functionality)	
A.16.4	PoC Server	
APPENDIX	K B. THE PARAMETERS TO BE PROVISIONED FOR POC SERVICE (NORMATIVE)	
B.1 O	MA POC DEVICE MANAGEMENT GENERAL	
	MAPOC APPLICATION CHARACTERISTICS FILE	
	MA POC DEVICE MANAGEMENT MANAGEMENT OBJECT (MO) FILE	
B.3.1	OMA PoC Management Object tree	
B.3.2	Management Object parameters.	
APPENDIX		
	DC SPECIFIC PRESENCE INFORMATION ELEMENTS OVERVIEW	
C.1.1	Availability for PoC Session Service	
C.1.2	Availability for PoC Alert Service	
C.1.3	Willingness for PoC Session Service	
C.1.4	Willingness for PoC Alerts Service	
C.1.5	PoC Session Participation	
C.1.6	Automatic Answer Mode	
C.2 P	DC SERVER PROCEDURES	
C.2.1	Acting as a Presence Source	
C.2.1		
C.2.2	Acting as watcher	
	DC CLIENT	
	OC SPECIFIC PRESENCE VALUES	
APPENDIX	X D. INITIAL FILTER CRITERIA (INFORMATIVE)	
D.1 G	ENERAL	
D.2 O	RIGINATING FILTER CRITERIA	
<b>D.3 T</b>	ERMINATING FILTER CRITERIA	
D.3.1	Terminating Filter Criteria for PoC Address when a PoC Client is registered	
D.3.2	Terminating Filter Criteria for PoC Address when no PoC Client is registered	
D.3.3	Terminating Filter Criteria for PoC Group Identity or PoC Session Identity	
APPENDIX	K E. DOCUMENTATION OF SIP, SDP AND XML EXTENSIONS (INFORMATIVE)	
E.1 P	oC content types	
E.1.1	Group Advertisement	
E.1.2	Participant information indications	
E.1.2		
E.1.2		
E.1.3	FDCFO Proceed document	
E.1.3		
E.1.3	8.2 Example of a FDCFO Proceed XML document	
E.1.3	5	
	DC FEATURE TAGS	
E.2.1	Talk Burst	
E.2.2	Group Advertisement	
E.2.3	Discrete Media	
E.2.4	PoC Dispatcher	

E.2.5	FDCFO Proceed	
E.2.6	PoC Interworking Service	
E.3 S	DP EXTENSIONS	
E.3.1	Media Burst Control Protocol MIME registration	
E.3.		
E.3.2	QoE Profile	
E.4 G	ENERAL	
E.4.1	Release version in User-agent and Server headers	
E.5 U	RI PARAMETERS	
E.5.1	Session Type uri-parameter	
E.5.2	Dispatch Type uri-parameter	
E.5.3	Back to back UA uri-parameter	
E.5.4	URI Usage Type uri-parameter	
E.6 X	ML SCHEMA EXTENSIONS	
E.6.1	Extensions to PoC-Settings	
E.6.	6	
<i>E.6.</i>		
E.6.	1.3 Validation Constraints	
E.6.		
<i>E.6.</i>	1.5 XML example of PoC2.0 Service Settings	
APPENDI	X F. EXAMPLES OF SIGNALLING FLOWS (INFORMATIVE)	
	IP REGISTRATION AND PUBLICATION OF POC SERVICE SETTINGS EVENT	
	OC CLIENT INITIATES A PRE-ESTABLISHED SESSION	
	RE-ESTABLISHED SESSION	
F.3.1	Originating flow – Confirmed Indication	
F.3.1 F.3.2	Terminating flow	
F.3.2 F.3.3		
	Originating flow - Unconfirmed Indication	
F.3.4	Terminating flow – Unconfirmed Indication	
	D-HOC AND 1-1 POC SESSION ESTABLISHMENT ON-DEMAND SESSION	
F.4.1	Originating flow – Unconfirmed Indication	
F.4.2	Originating flow – Confirmed Indication with manual answer	
	D-HOC AND 1-1 POC SESSION ESTABLISHMENT ON-DEMAND SESSION	
F.5.1	Terminating flow – Manual Answer	
F.5.2	Terminating flow – Automatic Answer	
	EJOIN A PRE-ARRANGED POC GROUP SESSION	
F.6.1	Using on-demand signaling	
	DINING A CHAT POC GROUP SESSION	
F.7.1	Using on-demand signaling	
	ANCELING A POC SESSION INITIALIZATION	
F.8.1	Originating flow	
F.8.2	Terminating flow	
	EAVING/DISCONNECTING FROM A POC SESSION	
F.9.1	Originating flow – On-demand Session case	
F.9.2	Originating flow – Pre-established Session case	
F.9.3	Terminating flow – On-demand Session Case	
F.9.4	Terminating flow – Pre-established Session Case	
F.10	SIMULTANEOUS POC SESSIONS LOCKING AND PRIORITY SETTING	
<b>F.11</b>	PLACING MEDIA ON OR OFF HOLD	
F.12	SESSION MODIFICATIONS	
F.13	INSTANT PERSONAL ALERT	
F.13.1	Originating flow	
F.13.2	Terminating flow	
<b>F.14</b>	EVENT SUBSCRIPTIONS	
F.14.1	PoC Client subscribing to Participant Information	
F.14.2	Participating PoC Function subscribing to Participant Information	
F.15	GROUP ADVERTISEMENT	
F.15.1	Originating flow	

F.15.2	Terminating flow	479
F.16	DISPATCH POC SESSION ESTABLISHMENT	
F.16.1	Originating flow – Invite the whole group – unconfirmed case	
F.16.2	Terminating flow – Manual Answer Override procedure	
<b>F.17</b>	FULL DUPLEX CALL FOLLOW-ON PROCEED	515
F.17.1	Originating flow	515
F.17.2	Terminating flow	519
<b>F.18</b>	BACKWARD COMPATIBILITY	
F.18.1	Backward compatibility towards Controlling PoC Function	
F.18.2	Backward compatibility towards terminating Participating PoC Function	530
APPENDIX	G. CHANGE HISTORY (INFORMATIVE)	539
G.1 AF	PROVED VERSION HISTORY	
G.2 DF	AFT/CANDIDATE VERSION 2.0 HISTORY	539

# **Figures**

Figure 1: The OMA PoC Management Object2	50
Figure 2: The OMA PoC Management Object – QoE Profiles information2	51
Figure 3: PoC Client A SIP registers with the SIP/IP Core A and PoC Client A publishes PoC Service Settings2	89
Figure 4: PoC Client A initiates a Pre-established Session2	95
Figure 5: PoC Client A invites another user to a Pre-established Session by sending a SIP REFER request to PoC Server A confirmed case	01
Figure 6: PoC Client A invites another PoC User to a Pre-established Session by sending a SIP REFER request to Po Server A unconfirmed case	
Figure 7: PoC Session invitation with automatic answer – Pre-established Session case	15
Figure 8: Ad-hoc PoC Session establishment on the originating side using on-demand signaling, unconfirmed case.32	21
Figure 9: Ad-hoc PoC Session establishment on the originating side using on-demand signaling, confirmed case manual answer	33
Figure 10: PoC Session invitation with manual answer	46
Figure 11: PoC Session invitation with automatic answer	67
Figure 12: Rejoin a Pre-arranged PoC Group Session3	88
Figure 13: Joining a Chat PoC Group Session	98
Figure 14: Cancelling a PoC Session establishment, originating flow4	07
Figure 15: Cancelling a PoC Session establishment, terminating flow4	10
Figure 16: Leaving a PoC Session establishment, originating flow – On-demand Session case4	12
Figure 17: Leaving a PoC Session establishment, originating flow – Pre-established Session case4	15
Figure 18: Disconnecting a PoC Participant from a PoC Session, terminating flow – On-demand Session case4	19
Figure 19: Disconnecting a PoC Participant from a PoC Session, terminating flow – Pre-established Session case4	21
Figure 20: PoC Client A modifies the Simultaneous PoC Session parameters4	23
Figure 21: Placing media on or off hold4	25

Figure 22: PoC Session modifications	27
Figure 23: PoC Client A sends an Instant Personal Alert to PoC Client B42	29
Figure 24: PoC Client B receives an Instant Personal Alert from PoC Client A43	31
Figure 25: A PoC Client subscribes to Participant Information43	35
Figure 26: A PoC Server performing the Participating PoC Function subscribes to Participant Information45	55
Figure 27: PoC Client A sends a Group Advertisement to a PoC Group47	/0
Figure 28: PoC Client B receives a Group Advertisement from PoC Client A	30
Figure 29: Dispatch PoC Session establishment with the whole Dispatch PoC Group on the originating side using on- demand signalling, unconfirmed case	
Figure 30: Dispatch PoC Session establishment on the terminating side with manual answer override50	13
Figure 31: PoC Client A sends the Full Duplex Call Follow-on Proceed request51	6
Figure 32: PoC Client B receives the Full Duplex Call Follow-on Proceed request	20
Figure 33: Backward compatibility with the PoC Server performing the Controlling PoC Function compliant only to the PoC version 1.0 specification	
Figure 34: Backward compatibility with the PoC Server performing the terminating Participating PoC Function compliant only to the PoC version 1.0 specification53	31

# **Tables**

Table 1: PoC specific warning texts	32
Table 2: PoC specific Presence states	258
Table 3: Definition of changes of presence attributes depending on PoC procedure	

# 1. Scope

This document defines the Control Plane signaling procedures of the PoC Client, the PoC Box and the PoC Server for Push to talk over Cellular (PoC) service. Example detailed signaling flows for the reference points POC-1, POC-2, POC-9, POC-11 and IP-1 are also included in this specification.

This Control Plane specification is based on the procedures specified in [OMA-PoC-SD].

# 2. References

### 2.1 Normative References

[3GPP TS 24.229]	3GPP TS 24.229: "IP multimedia call control protocol based on Session Initiation Protocol (SIP) and Session Description Protocol (SDP); Stage 3, (Release 7), URL: <u>http://www.3gpp.org/ftp/Specs/latest/Rel-7/24_series/</u>
[3GPP2 X.S0013.4]	3GPP2 X.S0013.4: "All-IP Core Network Multimedia Domain: IP Multimedia Call Control Protocol Based on SIP and SDP Stage 3", URL: <u>http://www.3gpp2.com/Public_html/specs/X.S0013-004-0_v1.0_022604.pdf</u>
[DMSTDOBJ]	"OMA Device Management Standardized Objects", Version 1.2, Open Mobile Alliance™, OMA-TS-DM_StdObj-V1_2 URL: <u>http://www.openmobilealliance.org/</u>
[DMTND]	"OMA Device Management Tree and Description", Version 1.2, Open Mobile Alliance™, OMA-TS-DM_TND-V1_2 URL: <u>http://www.openmobilealliance.org/</u>
[draft-answermode]	draft-ietf-sip-answermode-04 (June 2007): "Requesting Answering Modes for the Session Initiation Protocol (SIP)", expires December 2007, URL: <u>http://www.ietf.org/internet-drafts/draft-ietf-sip-answermode-04.txt</u>
	NOTE: The referenced IETF draft is a work in progress.
[draft-ietf-sip-acr- code]	draft-ietf-sip-acr-code-05 (July 2007): "Rejecting Anonymous Requests in the Session Initiation Protocol (SIP)", expires January 2008, URL: <u>http://www.ietf.org/internet-drafts/draft-ietf-sip-acr-code-05.txt</u>
	NOTE: The referenced IETF draft is a work in progress.
[draft-multiple-refer]	draft-ietf-sip-multiple-refer-01 (January 2007): "Refering to Multiple Resources in the Session Initiation Protocol (SIP)", expires July 2007, URL: <u>http://www.ietf.org/internet-drafts/draft-ietf-sip-multiple-refer-01.txt</u>
	NOTE: The referenced IETF draft is a work in progress.
[draft-poc-p-headers]	draft-allen-sipping-poc-p-answer-state-header-05 (March 2007): "The P-Answer-State Header Extension to the Session Initiation Protocol for the Open Mobile Alliance Push-to-talk over Cellular", expires September 2007, URL: <u>http://www.ietf.org/internet-drafts/draft-allen-sipping-poc-p-answer-state-header-05.txt</u>
	NOTE: The referenced IETF draft is a work in progress.
[draft-URI-list]	draft-ietf-sip-uri-list-conferencing-01 (January 2007): "Conference Establishment Using Request-Contained Lists in the Session Initiation Protocol (SIP)", expires July, 2007, URL: <u>http://www.ietf.org/internet-drafts/draft-ietf-sip-uri-list-conferencing-01.txt</u>
	NOTE: The referenced IETF draft is a work in progress.

[draft-URI-list- capacity]	draft-ietf-sipping-capacity-attribute-04 (March 2007): "Extensible Markup Language (XML) Format Extension for Representing Capacity Attributes in Resource Lists", expires September, 2007,
	URL: http://www.ietf.org/internet-drafts/draft-ietf-sipping-capacity-attribute-04.txt
	NOTE: The referenced IETF draft is a work in progress.
[draft-URI-list- handling]	draft-hautakorpi-sipping-uri-list-handling-refused-02 (May 2007): "The Session Initiation Protocol (SIP) P-Refused-URI-List Private-Header (P-Header)", expires November, 2007, URL: <u>http://www.ietf.org/internet-drafts/draft-hautakorpi-sipping-uri-list-handling-refused-02.txt</u>
	NOTE: The referenced IETF draft is a work in progress.
[draft-uri-list- message]	draft-ietf-sip-uri-list-message-01 (January 2007): "Multiple-Recipient MESSAGE Requests in the Session Initiation Protocol (SIP)", expires July, 2007, URL: <u>http://www.ietf.org/internet-drafts/draft-ietf-sip-uri-list-message-01.txt</u>
	NOTE: The referenced IETF draft is a work in progress.
[OMA Client Provisioning]	OMA Client Provisioning, Version 1.1, Open Mobile Alliance <sup>™</sup> , OMA-ERP- ClientProvisioning-V1_1, URL: <u>http://www.openmobilealliance.org/</u>
[OMA DM]	"OMA Device Management Protocol", Version 1.2, Open Mobile Alliance™, OMA-TS-DM_Protocol-V1_2, URL: <u>http://www.openmobilealliance.org/</u>
[OMA IM TS]	"Instant Messaging using SIMPLE", Version 1.0, Open Mobile Alliance™, OMA-TS-SIMPLE_IM-V1_0, URL: <u>http://www.openmobilealliance.org/</u>
[OMA_IM_TS_ Endorsement]	"OMA PoC Endorsement of OMA IM TS", Version 2.0, Open Mobile Alliance™, OMA-TS-PoC_Endorsement_OMA_IM_TS-V2_0, URL: <u>http://www.openmobilealliance.org/</u>
[OMA_SCR_Rules]	"SCR Rules and Procedures", V1.0, Open Mobile Alliance <sup>™</sup> , OMA-ORG-SCR_Rules_and_Procedures-V1_0, URL: <u>http://www.openmobilealliance.org/</u>
[OMA-DM-3GPPPS- CONNMO]	"Standardized Connectivity Management Objects; 3GPP Packet Switched Bearer Parameters", Version 1.0, Open Mobile Alliance <sup>™</sup> , OMA-TS-DM_ConnMO_3GPPPS-V1_0, URL: <u>http://www.openmobilealliance.org/</u>
[OMA-POC-1-CP]	"OMA PoC Control Plane", Version 1.0, Open Mobile Alliance <sup>™</sup> , OMA-TS-PoC_ControlPlane-V1_0_1, URL: <u>http://www.openmobilealliance.org/</u>
[OMA-POC-1-UP]	"PoC User Plane", Version 1.0, Open Mobile Alliance™, OMA-TS-PoC_UserPlane-V1_0_1, URL: <u>http://www.openmobilealliance.org/</u>
[OMA-PoC-AC]	"OMA Push to talk over Cellular (PoC) Application Characteristics File", Version 2.0, Open Mobile Alliance <sup>™</sup> , OMA-SUP-AC_ap0001_POC-V2_0, URL: <u>http://www.openmobilealliance.org/</u>
[OMA-PoC- Document-Mgmt]	"OMA PoC Document Management", Version 2.0, Open Mobile Alliance™, OMA-TS-PoC_Document_Management-V2_0, URL: <u>http://www.openmobilealliance.org/</u>
[OMA-POC-FDCFO]	"PoC - Full Duplex Call Follow On Proceed postd Element", Version 2.0, Open Mobile

	Alliance™, OMA-SUP-XSD_poc_FDCFO-V2_0, URL: <u>http://www.openmobilealliance.org/</u>
[OMA-POC- PARTICIPANTINFO IND]	"PoC - Participant Information Indications", Version 2.0, Open Mobile Alliance™, OMA-SUP-XSD_poc_participant-info-ind, URL: <u>http://www.openmobilealliance.org/</u>
[OMA-POC-POC2.0- SETTINGS]	"PoC - PoCv2.0 Service Settings", Version 2.0, Open Mobile Alliance™, OMA-SUP-XSD_poc_poc2_0Settings-V2_0, URL: <u>http://www.openmobilealliance.org/</u>
[OMA-PoC-SD]	"OMA PoC System Description", Version 2.0, Open Mobile Alliance™, OMA-TS-PoC_System_Description-V2_0, URL: <u>http://www.openmobilealliance.org/</u>
[OMA-PoC-UP]	"OMA PoC User Plane", Version 2.0, Open Mobile Alliance™, OMA-TS-PoC_UserPlane-V2_0, URL: <u>http://www.openmobilealliance.org/</u>
[OMA-Pres-Spec]	"Presence SIMPLE Specification ",Version 1.0, Open Mobile Alliance™, OMA-TS-Presence_SIMPLE-V1_0, URL: <u>http://www.openmobilealliance.org/</u>
[RFC2046]	IETF RFC 2046 (November 1996): "Multipurpose Internet Mail Extensions (MIME) Part Two: Media Types", URL: <u>http://www.ietf.org/rfc/rfc2046.txt</u>
[RFC2119]	IETF RFC 2119 (March 1997): "Key words for use in RFCs to Indicate Requirement Levels", S. Bradner, March 1997, URL: <u>http://www.ietf.org/rfc/rfc2119.txt</u>
[RFC2396]	IETF RFC 2396 (August 19998): "Uniform Resource Identifiers (URI): Generic Syntax" URL: <u>http://www.ietf.org/rfc/rfc2396.txt</u>
[RFC3108]	IETF RFC 3108 (May 2001): "Conventions For the Use of The Session Description Protocol (SDP) for ATM Bearer Connections", URL: <u>http://www.ietf.org/rfc/rfc3108.txt</u>
[RFC3261]	IETF RFC 3261 (June 2002): "SIP: Session Initiation Protocol", URL: <u>http://www.ietf.org/rfc/rfc3261.txt</u>
[RFC3262]	IETF RFC 3262 (June 2002): "Reliability of Provisional Responses in the Session Initiation Protocol (SIP)", URL: <u>http://www.ietf.org/rfc/rfc3262.txt</u>
[RFC3264]	IETF RFC 3264 (June 2002): "An Offer/Answer Model with the Session Description Protocol (SDP)", URL: <u>http://www.ietf.org/rfc/rfc3264.txt</u>
[RFC3265]	IETF RFC 3265 (June 2002): "Session Initiation Protocol (SIP)-Specific Event Notification", URL: <u>http://www.ietf.org/rfc/rfc3265.txt</u>
[RFC3311]	IETF RFC 3311 (September 2002) "The Session Initiation Protocol (SIP) UPDATE Method", URL: <u>http://www.ietf.org/rfc/rfc3111.txt</u>
[RFC3312]	IETF RFC 3312 (October 2002): "Integration of Resource Management and Session Initiation Protocol (SIP)", URL: <u>http://www.ietf.org/rfc/rfc3312.txt</u>
[RFC3320]	IETF RFC 3320 (January 2003): "Signaling Compression (SigComp)", URL: <u>http://www.ietf.org/rfc/rfc3320.txt</u>
[RFC3321]	IETF RFC 3321 (January 2003): "Signaling Compression (SigComp) - Extended Operations", URL: <u>http://www.ietf.org/rfc/rfc3321.txt</u>

[RFC3323]	IETF RFC 3323 (November 2002): "A Privacy Mechanism for the Session Initiation Protocol (SIP)", URL: <u>http://www.ietf.org/rfc/rfc3323.txt</u>
[RFC3325]	IETF RFC 3325 (November 2002): "Private Extensions to the Session Initiation Protocol (SIP) for Asserted Identity within Trusted Networks", URL: <u>http://www.ietf.org/rfc/rfc3325.txt</u>
[RFC3420]	IETF RFC 3420 (November 2002): "Internet Media Type message/sipfrag", URL: <u>http://www.ietf.org/rfc/rfc3420.txt</u>
[RFC3428]	IETF RFC 3428 (December 2002): "Session Initiation Protocol (SIP) Extension for Instant Messaging", URL: <u>http://www.ietf.org/rfc/rfc3428.txt</u>
[RFC3485]	IETF RFC 3485 (February 2003): "The Session Initiation Protocol (SIP) and Session Description Protocol (SDP) Static Dictionary for Signaling Compression (SigComp)", URL: <u>http://www.ietf.org/rfc/rfc3485.txt</u>
[RFC3486]	IETF RFC 3486 (February 2003): "Compressing the Session Initiation Protocol (SIP)", URL: <u>http://www.ietf.org/rfc/rfc3486.txt</u>
[RFC3489]	IETF RFC 3489 (March 2003): "STUN - Simple Traversal of User Datagram Protocol (UDP) Through Network Address Translators (NATs)", URL: <u>http://www.ietf.org/rfc/rfc3489.txt</u>
[RFC3515]	IETF RFC 3515 (April 2003): "The Session Initiation Protocol (SIP) REFER Method", URL: <u>http://www.ietf.org/rfc/rfc3515.txt</u>
[RFC3550]	IETF RFC 3550 (July 2003): "RTP: A Transport Protocol for Real-Time Applications. URL: <u>http://www.ietf.org/rfc/rfc3550.txt</u>
[RFC3605]	IETF RFC 3605 (October 2003): "Real Time Control Protocol (RTCP) attribute in Session Description Protocol (SDP)", URL: <u>http://www.ietf.org/rfc/rfc3605.txt</u>
[RFC3840]	IETF RFC 3840 (August 2004): "Indicating User Agent Capabilities in the Session Initiation Protocol (SIP)", URL: <u>http://www.ietf.org/rfc/rfc3840.txt</u>
[RFC3841]	IETF RFC 3841 (August 2004): "Caller Preferences for the Session Initiation Protocol (SIP)", URL: <u>http://www.ietf.org/rfc/rfc3841.txt</u>
[RFC3892]	IETF RFC 3892 (September 2004): "The Session Initiation Protocol (SIP) Referred-By Mechanism", URL: <u>http://www.ietf.org/rfc/rfc3892.txt</u>
[RFC3903]	IETF RFC 3903 (October 2004): "Session Initiation Protocol (SIP) Extension for Event State Publication", URL: <u>http://www.ietf.org/rfc/rfc3903.txt</u>
[RFC4028]	IETF RFC 4028 (April 2005): "Session Timers in the Session Initiation Protocol (SIP)", URL: <u>http://www.ietf.org/rfc/rfc4028.txt</u>
[RFC4145]	IETF RFC 4145 (September 2005): "TCP-Based Media Transport in the Session Description Protocol (SDP)". URL: http://www.ietf.org/rfc/rfc4145.txt
[RFC4234]	IETF RFC 4234(October 2005): "Augmented BNF for Syntax Specifications: ABNF", URL: <u>http://www.ietf.org/rfc/rfc2234.txt</u>
[RFC4244]	IETF RFC 4244 (November 2005): "An Extension to the Session Initiation Protocol (SIP) for Request History Information", URL: <u>http://www.ietf.org/rfc/rfc4244.txt</u>

[RFC4354]	IETF RFC 4354 (January 2006): "A Session Initiation Protocol (SIP) Event Package and Data Format for Various Settings in Support for the Push-to-talk Over Cellular (PoC) Service", URL: <u>http://www.ietf.org/rfc/rfc4354.txt</u>
[RFC4412]	IETF RFC 4412 (February 2006): "Communications Resource Priority for the Session Initiation Protocol (SIP)", URL: <u>http://www.ietf.org/rfc/rfc4412.txt</u>
[RFC4458]	IETF RFC 4458 (April 2006): "Session Initiation Protocol (SIP) URIs for Applications such as Voicemail and Interactive Voice Response (IVR)", URL: <u>http://www.ietf.org/rfc/rfc4458.txt</u>
[RFC4488]	IETF RFC 4488 (May 2006): "Suppression of Session Initiation Protocol (SIP) REFER Method Implicit Subscription", URL: <u>http://www.ietf.org/rfc/rfc4488.txt</u>
[RFC4538]	IETF RFC 4538 (June 2006): "Request Authorization through Dialog Identification in the Session Initiation Protocol (SIP)", URL: <u>http://www.ietf.org/rfc/rfc4538.txt</u>
[RFC4566]	IETF RFC 4566 (July 2006): "SDP: Session Description Protocol", URL: <u>http://www.ietf.org/rfc/rfc4566.txt</u>
[RFC4574]	IETF RFC 4574 (August 2006), "The Session Description Protocol (SDP) Label Attribute", URL: <u>http://www.ietf.org/rfc/rfc4574.txt</u>
[RFC4575]	IETF RFC 4575 (August 2006): "A Session Initiation Protocol (SIP) Event Package for Conference State", URL: <u>http://www.ietf.org/rfc/rfc4575.txt</u>
[RFC4583]	RFC4583, (November 2006) "Session Description Protocol (SDP) Format for Binary Floor Control Protocol (BFCP) Streams", expires June, 2006, URL: <u>http://www.ietf.org/rfc/rfc4583.txt</u>
[sip-outbound]	draft-ietf-sip-outbound-10 (July 2007): "Managing Client Initiated Connections in the Session Initiation Protocol (SIP)", expires January, 2008, URL: <u>http://www.ietf.org/internet-drafts/draft-ietf-sip-outbound-10.txt</u>
	NOTE: The referenced IETF draft is a work in progress.
[XDM-Core]	"XML Document Management (XDM) Specification", Version 2.0, Open Mobile Alliance™, OMA-TS-XDM_Core-V2_0, URL: <u>http://www.openmobilealliance.org/</u>
[XDM-Pres-EXT]	"Presence SIMPLE Data Specification", Version 1.0, Open Mobile Alliance™, OMA-DDS- Presence_Data_Ext-V1_0, URL: <u>http://www.openmobilealliance.org/</u>
[XDM-Shared- Groups]	"Shared Group XDM Specification", Version 1.0, Open Mobile Alliance™, OMA-TS-XDM_Shared_Group-V1_0, URL: <u>http://www.openmobilealliance.org/</u>
[XSD_XDM2_EXT]	"XDM2 - Extensions", Version 1.0, Open Mobile Alliance™, OMA-SUP-XSD_xdm_extensions-V1_0, URL: <u>http://www.openmobilealliance.org/</u>

#### 2.2 Informative References

[3GPP TS 23.218] 3GPP TS 23.218: "IP Multimedia (IM) session handling; IM call model; Stage 2", (Release 5) URL: <u>http://www.3gpp.org/ftp/Specs/latest/Rel-5/23\_series/</u>

[3GPP TS 29.228]	3GPP TS 29.228: "IP Multimedia (IM) Subsystem Cx and Dx interfaces; Signalling flows and message contents", (Release 6) URL: <u>http://www.3gpp.org/ftp/Specs/latest/Rel-6/29_series/</u>
[OMA-PoC-AD]	"OMA Push to talk over Cellular (PoC) – Architecture", Version 2.0, Open Mobile Alliance <sup>™</sup> , OMA-AD-PoC-V2_0, URL: <u>http://www.openmobilealliance.org/</u>
[Provisioning Content]	"Provisioning Content", Version 1.1, Open Mobile Alliance™, OMA-WAP-TS-ProvCont-V1_1 URL: <u>http://www.openmobilealliance.org/</u>

# 3. Terminology and Conventions

### 3.1 Conventions

The key words "MUST", "MUST NOT", "REQUIRED", "SHALL", "SHALL NOT", "SHOULD", "SHOULD NOT", "RECOMMENDED", "MAY", and "OPTIONAL" in this document are to be interpreted as specified in [RFC2119].

All subclauses and appendixes, except clause 1 "Scope" and clause 4 "Introduction", are normative, unless they are explicitly indicated to be informative.

### 3.2 Definitions

1-1 PoC Session	A feature enabling a PoC User to establish a PoC Session with another PoC User
1-many-1 PoC Group Session	A PoC Session established by a PoC User to a Pre-arranged PoC Group, in which one Participant is a Distinguished Participant and other Participants are Ordinary Participants.
Access Control	PoC User specified rules that define the interactions with other PoC Users, e.g. rules restricting other PoC Users that may try to establish PoC Sessions to the PoC User.
Active PoC Dispatcher	PoC User currently taking the role of PoC Dispatcher for all the Dispatch PoC Sessions of a Dispatch PoC Group. The Active PoC Dispatcher can change along time between PoC Users that are allowed the role of PoC Dispatcher for the Dispatch PoC Group (e.g. through role transfer mechanisms)
Active PoC Session	A PoC Session that carries both RTP and MBCP/TBCP based packets to the PoC User. If the PoC User has multiple PoC Sessions, at most only one can be active at any given time.
Ad-hoc PoC Group Session	A PoC Group Session established by a PoC User to PoC Users listed on the invitation. The list includes PoC Users or PoC Groups or both.
Anonymous PoC Address	A PoC Address identifies a PoC User who has requested privacy. The Anonymous PoC Address is of the form that the hostname of URI is "anonymous.invalid" and 'user' is of the form "anonymous-n". Anonymous PoC Addresses are scoped within a given PoC Session.
Answer Mode	A PoC Client mode of operation for the terminating PoC Session invitation handling.
Answer Mode Indication	A PoC Service Setting indicating the current Answer Mode of the PoC Client.
Application Server	In 3GPP/3GPP2 IMS, a functional entity that implements the service logic for SIP sessions. When the SIP/IP Core used for the PoC service is according to 3GPP/3GPP2 IMS, the PoC Server implements the Application Server functionality.
Audio	General communication of sound with the execption of PoC Speech.
Authenticated Originator's PoC Address	The Authenticated Originator's PoC Address is the PoC Address of the PoC User at the originating or terminating PoC Client that has been validated by the SIP/IP Core or the PoC Group Identity used by the PoC Server performing the Controlling PoC Function when inviting PoC Users to a PoC Group Session.
Automatic Answer Mode	Answer Mode where the PoC Client accepts a PoC Session establishment request without manual intervention from the PoC User. The Media is immediately played when received.
Chat PoC Group	A persistent PoC Group in which a PoC User individually joins to have a PoC Session with other joined PoC Users, i.e., the establishment of a PoC Session to a Chat PoC Group does not result in other PoC Users being invited.
	NOTE: A Chat PoC Group is a persistent PoC Group where the <invite-members> element is set to "false" as specified in the [OMA-PoC-Document-Mgmt] "<i>PoC Group</i>".</invite-members>
Chat PoC Group Identity	PoC Group Identity of a Chat PoC Group.
Chat PoC Group Session	A PoC Session established to a Chat PoC Group.
Conference-factory-URI	A Conference-Factory-URI for PoC service is a provisioned SIP URI that identifies the PoC service in the Home PoC Network.

Confirmed Indication	A signalling message returned by the PoC Server to confirm that the PoC Server, all other network elements intermediary to the PoC Server and a terminating PoC Client are able and willing to receive Media.
Control Plane	The specification of the signalling between PoC Client and PoC Server, between PoC Box and PoC Server and between PoC Servers for the Push to talk over Cellular (PoC) service.
Controlling PoC Function	A function implemented in a PoC Server, providing centralized PoC Session handling, which includes Media distribution, Talk Burst Control, Media Burst Control, policy enforcement for participation in the PoC Group Sessions, and the Participant information.
Discrete Media	Media that itself does not contain an element of time (e.g. images, text).
Discrete Media Transfer Final Report	A report sent to the sending PoC Client to indicate final status of the Discrete Media transfer to the receiving PoC Clients.
Discrete Media Transfer Progress Report	A report sent to the sending PoC Client to indicate progress of the Discrete Media transfer to the receiving PoC Clients.
Dispatch PoC Group	A Pre-arranged PoC Group in which one member is assigned the role of PoC Dispatcher and the other member(s) are assigned the role of PoC Fleet Members.
Dispatch PoC Session	The PoC Session of a Dispatch PoC Group, or a subset of the Dispatch PoC Group, in which the 1-many- 1 communication method is used.
Distinguished Participant	A Participant in a 1-many-1 Session that sends Media to all Ordinary Participants, and that receives Media from any Ordinary Participant.
	NOTE: The <is-key-participant> is set to "true" as specified in [OMA-PoC-Document-Mgmt] to indicate who is the Distinguished Participant.</is-key-participant>
Exploder URI	An Exploder URI is an address of a SIP URI-list service. A URI-list service is a specialized application service that receives a SIP request with a list of URIs and generates a similar SIP request to each of the URIs on the list. The SIP URI-list service includes a copy of the body of the original SIP request in the generated SIP requests.
Filter Criteria	Filter Criteria is routing logic used in the 3GPP/3GPP2 IMS SIP/IP Core to route SIP requests to the correct Application Server.
Full Duplex Call Follow- on Proceed	A feature which allows PoC Session Participant to request the other PoC Session Participants to set up another independent full duplex voice call (either a circuit switched voice call or voice-over-IP call, subject to Service Provider Policy and configuration). The full duplex voice call set up is out of the scope of this specification.
Group	A predefined set of Users together with its policies and attributes. A Group is identified by a SIP URI.
<b>Group Advertisement</b>	A feature that provides the capability to inform other PoC Users of the existence of a PoC Group.
Group List	A list of members in a Pre-arranged PoC Group or restricted Chat PoC Group. Each member is identified by a SIP URI or a TEL URI.
Home PoC Network	A network comprising a Home PoC Server and SIP/IP Core operated by the PoC User's PoC service provider. The Home PoC Network is the same as the Home Network defined in 3GPP/3GPP2 IMS specifications.
Home PoC Server	The PoC Server of the PoC Service Provider that provides PoC service to the PoC User.
Implicit Media Burst Request	A Media Burst request that is inferred from the receipt of a SIP INVITE request or a SIP REFER request.
Included Media Content	Media content included in an invitation to a PoC Session or in a Group Advertisement.
Incoming Instant Personal Alert Barring	A PoC Service Setting for the PoC Client that indicates the PoC User's desire for the PoC service to block all incoming Instant Personal Alerts.
Incoming PoC Session Barring	A PoC Service Setting for the PoC Client that indicates the PoC User's desire for the PoC service to block all incoming PoC Session requests.
Instant Personal Alert	A feature in which a PoC User sends a SIP based instant message to a PoC User requesting a 1-1 PoC Session.

Invited Parties Identity Information Mode	A PoC Service Setting for the PoC Server that indicates that the PoC Client is able and PoC User is willing to receive invited parties identity information.
<b>Invited PoC Client</b>	A PoC Client that is invited to a PoC Session.
<b>Invited PoC User</b>	The PoC User who has been invited to a PoC Session.
<b>Inviting PoC Client</b>	A PoC Client that invites other PoC User(s) to a PoC Session.
<b>Inviting PoC User</b>	The PoC User who invites other PoC User(s) to a PoC Session.
Limited Segment Media Buffer	A PoC Client buffer that contains a small initial segment of the total buffered Media that can be transmitted to the PoC Server before the called PoC Client answers in order to minimise the delay due to the Media transmit delay latency.
Local QoE Profile	QoE Profile that a PoC Client locally applies for a given PoC Session. The Local QoE Profile is intended to be equal to the QoE Profile assigned for the PoC Session but it may differ based on restrictions associated to the subscription of the local PoC User (e.g. 'Basic' PoC Users participate with 'Basic' QoE Profile in PoC Sessions with 'Professional' QoE Profile).
Manual Answer Mode	A mode of operation in which the PoC Client requires the PoC User to manually accept the PoC Session invitation before the PoC Session is established.
Media	Forms of information that are exchanged between Participants. Media may come in different forms, which are referred to as Media Types.
Media Burst	Flow of Media from a PoC Client that has the permission to send Media to the receiving PoC Client(s).
Media Burst Control	Media Burst Control is a control mechanism that arbitrates requests from the PoC Clients, for the right to send Media and Multimedia.
Media Burst Control Protocol	Media Burst Control Protocol (MBCP) is a protocol for performing Media Burst Control, and is defined in [OMA-PoC-UP].
Media Burst Control Schemes	Way of using Media Burst Control according to predefined rules and procedures.
Media Parameters	Media Parameters are SIP/SDP based information exchanged between the PoC Server and the PoC Client, between the PoC Server and the PoC Box and between PoC Servers that specify the characteristics of the Media for a PoC Session being established or that already exists.
Media Stream	An instance of the transmission of a Media Type, which is used as the basic unit to distinguish each Media flow. Multiple Media Streams can be combined to transmit multimedia.
Media Time Compression	A PoC Client operation on Media data to be transmitted, which compresses the Media in time such that the compressed Media data will be played out in a shorter time duration than the original uncompressed Media data.
Media Type	<ul> <li>Media Types share a characteristic of human perception. Media Types are either realtime or non-realtime, like:</li> <li>PoC Speech</li> <li>Audio (e.g. music)</li> </ul>
	<ul> <li>Video</li> <li>Discrete Media (e.g. still image, formatted and non-formatted text, file)</li> </ul>
Media-floor Control	The mechanism to control separate Media streams.
Media-floor Control Entity	A Media Control resource shared by Participants in a PoC Session. The Media-floor Control Entity is controlled by a state machine to ensure that only one Participant can access the Media resource at the same time. One Media-floor Control Entity can handle one or more Media Streams according to negotiation.
Multimedia	Multimedia is the simultaneous existence of multiple Media Types like
	• audiovisual
	• video plus subtitles Multimedia from a single source that involves real-time Media Types are assumed to be synchronized.
	with mouth a single source that involves real-time wiethan 1 ypes are assumed to be synchronized.

Nick Name	A user-friendly display name that might be associated to a PoC User or a PoC Group. The Nick Name can either be provided as a "display-name" in a SIP header or in the <display-name> child element of the <entry> element for the PoC User or for the PoC Group as specified in [OMA-PoC-Document-Mgmt] or generated by PoC Server performing the Controlling PoC Function if unique Nick Names are supported and PoC User requested privacy.</entry></display-name>
NW PoC Box	A PoC functional entity in the PoC Network where PoC Session Data and PoC Session Control Data can be stored.
<b>On-demand Session</b>	A PoC Session set-up mechanism in which all Media Parameters are negotiated at PoC Session establishment.
Ordinary Participant	A Participant in a 1-many-1 PoC Group Session that is only able to send and receive Media to and from the Distinguished Participant.
Originating PoC Service Point Trigger	An Originating PoC Service Point Trigger is a filter criterion for a dialog initiating SIP request from a (PoC) SIP User Agent. For a definition and addition information on "Service Point Triggers" when the SIP/IP core is 3GPP/3GPP2 IMS, see [3GPP TS 29.228] or [3GPP2 X.S0013.005] for more information.
P2T User	A P2T User is a user of the P2T service provided by an External P2T Network.
Participant	A Participant is a PoC User in a PoC Session.
Participating PoC Function	A function implemented in a PoC Server, which provides PoC Session handling, which includes policy enforcement for incoming PoC Sessions and relays Talk Burst Control and Media Burst Control messages between the PoC Client and the PoC Server performing the Controlling PoC Function. The Participating PoC Function may also relay RTP Media between the PoC Client and the PoC Server performing the Controlling PoC Function.
PoC Address	An adreess identifying a PoC User. The PoC Address can be used by one PoC User to request communication with other PoC Users. If SIP/IP Core is the 3GPP/3GPP2 IMS the PoC Address is a public user identity.
PoC Box	A PoC functional entity where PoC Session Data and PoC Session Control Data can be stored. It can be a NW PoC Box or a UE PoC Box.
PoC Client	A functional entity that resides on the User Equipment that supports the PoC service.
PoC Dispatcher	The Participant in a Dispatch PoC Session that sends Media to all PoC Fleet Members and that receives Media from any PoC Fleet Member.
	NOTE: The PoC Dispatcher is an enhancement to the PoC 1 Distinguished Participant.
PoC Fleet Member	A Participant in a Dispatch PoC Session that is only able to send Media to the PoC Dispatcher, and that likewise is only able to receive Media from the PoC Dispatcher.
	NOTE: PoC Fleet Member is the same as Ordinary Participant in PoC 1.
PoC Group	A Group supporting the PoC service. PoC User uses PoC Groups e.g. to establish PoC Group Sessions.
PoC Group Identity	A SIP URI identifying a Pre-arranged PoC Group or Chat PoC Group. A PoC Group Identity is used by the PoC Client e.g. to establish PoC Group Sessions to the Pre-arranged PoC Groups and Chat PoC Groups.
PoC Group Name	Indicates the name of the PoC Group that can be presented to the PoC User.
PoC Group Session	A Pre-arranged PoC Group Session, Ad-hoc PoC Group Session or Chat PoC Group Session.
PoC Interworking Agent	Abstract entity implemented in the PoC Interworking Function, acting as a PoC Client on behalf of a PoC Remote Access User or a P2T User.
PoC Interworking Function	Part of the PoC Interworking Service, it provides conversion between PoC Network based SIP signaling, Talk Burst Control and Media Burst Control Protocol, and Media packet transport, and External P2T Network based session signaling, floor control, and Media transport protocol.
PoC Interworking Service	A means to extend the PoC User experience beyond the OMA defined PoC service and PoC Network boundaries, accomplished by interworking with other networks and systems, while not PoC compliant, being able to provide a reasonably comparable capability, involving simplex Media based conferencing.

PoC Media Traffic	A mechanism for reducing PoC Media traffic via the PoC-4 reference point.
Optimisation	
PoC Network	Network comprising a SIP/IP Core and PoC Server(s), which provide PoC capabilities to the associated PoC capable User Equipments which are compliant with OMA PoC Service Enabler specifications.
PoC Remote Access User	A user of the PoC service accessing the service potentially via a non IMS enabled SIP/IP based network, not necessarily using a PoC Client (e.g. a PoC User, with a valid subscription, accessing PoC services via a PSTN terminal).
PoC Server	A network element, which implements the 3GPP/3GPP2 IMS application level network functionality for the PoC service. A PoC Server can perform the role of the Controlling PoC Function or Participating PoC Function, or both at the same time.
PoC Service Provider	A PoC Service Provider provides PoC Service – on its own or in conjunction with other Value Added Services – to his PoC Subscribers.
PoC Service Setting	A set of parameters indicating the capability of the PoC Client and the willingness of the PoC User to support related PoC Client and PoC Server functionalities, e.g. Answer Mode Indication, Incoming PoC Session Barring, Incoming Instant Personal Alert Barring and Simultaneous PoC Sessions Support.
PoC Session	A PoC Session is a SIP Session established by the procedures of this specification. This specification supports the following types of PoC Sessions: 1-1 PoC Session, Ad-hoc PoC Group Session, Pre- arranged PoC Group Session, or Chat PoC Group Session.
PoC Session Control Data	Information about PoC Session Data e.g. time and date, PoC Session initiator.
PoC Session Data	Media Bursts and Media Burst Control information exchanged during a PoC Session e.g. Video frames, an image or Talk Burst.
PoC Session Identity	SIP URI, which identifies the PoC Session and which can be used for routing initial SIP requests. It is received by the PoC Client during the PoC Session establishment in the Contact header and/or in the MBCP Connect message in case of using Pre-established Session.
PoC Session Precedence	A level of priority determined based on the Service Provider Policy and the QoE Profile associated with the PoC Session. It controls how the PoC Session is treated under competing situations with other PoC Sessions and may result in a preferred treatment for those PoC Sessions with a higher PoC Session Precedence. The definition of different levels to be applied for this feature is a decision that belongs to the PoC Service Provider.
	NOTE: A level of priority can be determined for each of four existing QoE Profiles. When 'Official Government Use' QoE Profile is used, five sub-levels of priority are determined for this QoE Profile, according to rules in [RFC4412] and WPS namespace.
PoC Speech	Communication of speech as defined by PoC version 1.0.
PoC Subscriber	Is one whose service subscription includes the PoC service. A PoC Subscriber can be the same person as a PoC User.
	NOTE: In [PoC RD V1.0] the term "PoC Subscriber" is sometimes used to mean the same as term "PoC User" in [OMA PoC AD], [OMA PoC CP] and [OMA PoC UP].
PoC User	A User of the PoC service. A PoC User can be the same person as a PoC Subscriber. A PoC User uses the PoC features through the User Equipment.
Pre-arranged PoC Group	A persistent PoC Group. The establishment of a PoC Session to a Pre-arranged PoC Group results in the members being invited.
	NOTE: A Pre-arranged PoC Group is a persistent PoC Group, where the <invite-members> element is set to "true" as specified in the [OMA-PoC-Document-Mgmt] "<i>PoC Group</i>".</invite-members>
Pre-arranged PoC Group Session	A PoC Session established by a PoC User to a Pre-arranged PoC Group.

Pre-established Session	The Pre-established Session is a SIP Session established between the PoC Client and the Home PoC Server containing at least one Media Stream bound to a Media-floor Control Entity. The PoC Client establishes the Pre-established Session prior to making requests for PoC Sessions to other PoC Users. To establish a PoC Session based on a SIP request from the PoC User, the PoC Server conferences other PoC Servers/Users to the Pre-established Session so as to create an end-to-end connection.
Primary PoC Session	A PoC Session that the PoC User selects in preference to other PoC Sessions. When the PoC User has Simultaneous PoC Sessions, the Primary PoC Session has a priority over Secondary PoC Sessions.
QoE Profile	Set of parameters that establish, from a high level point of view, the end PoC User experience in a given PoC Session. The QoE Profile is part of the PoC User's subscription and can also be specified for PoC Groups. Each QoE Profile is associated with certain rules for underlying resource usage and potential prioritization procedures.
Referenced Media Content	Reference(s) to media content to be included in an invitation to a PoC Session or in a Group Advertisement.
Request with Media Content	An invitation to a PoC Session or a Group Advertisement that includes embedded media e.g. Included Media Content, Referenced Media Content or Text Content
<b>Restricted Group</b>	A Group that can be joined only by a PoC User that is a member of the Group. A Restricted Group has a Group List.
<b>RTP Media</b>	The media carried in an RTP payload.
<b>RTP Session</b>	Considered as an association that allows exchange of RTP Media streams and RTCP messages among a set of PoC functional entities.
Secondary PoC Session	A PoC Session for which the PoC User receives Media when there is no Media present on the Primary PoC Session.
Sender Identification	The procedure by which the identity of the current Media sender is determined and made known to receivers on the PoC Session.
Served PoC User	A PoC User that obtains a PoC service from a Home PoC Server.
Service Provider Policy	Service Provider Policy refers to the overall policy conditions actually selected by a service provider(s) for commercial implementation of a PoC service. Service Provider Policy is established based on commercial considerations, which may concern, e.g. support/non-support of certain network or client capabilities or service features within a network. Service Provider Policy is applicable only to the network or subscribers over which the service provider has control.
Session Type	A Session Type is a SIP URI-parameter used to convey the type of SIP URI, and may take on one of the following values: adhoc, prearranged, chat or 1-1.
SigComp	A signaling compression mechanism specified in [RFC3320]; SigComp in PoC provides for the compression of SIP requests and responses.
Simultaneous PoC Session	Functionality, where Home PoC Server discards Media for keeping conversation uninterrupted, in case a PoC User is a Participant in more than one PoC Session simultaneously using the same PoC Client.
Simultanoeus PoC Sessions Support	A PoC Service Setting for the PoC Client that indicates that the PoC Client is able and PoC User is willing to use Simultaneous PoC Sessions.
SIP Session	A SIP dialog. From [RFC 3261], a SIP dialog is defined as follows: A dialog is a peer-to-peer SIP relationship between two UAs that persists for some time. A dialog is established by SIP messages, such as a 2xx response to an INVITE request. A dialog is identified by a call identifier, local tag, and a remote tag. A dialog was formerly known as a call leg in [RFC 2543].
SIP URI	From [RFC 3261]: "A SIP or SIPS URI identifies a communications resource" and "follows the guidelines in [RFC 2396]". PoC uses SIP URIs to identify PoC Clients, PoC Servers, and PoC Sessions, resource lists that point to URI lists, etc.
SIP User Agent	A SIP User Agent is any SIP peer that performs SIP signaling [RFC3261].
Talk Burst	A flow of PoC Speech from a PoC Client having the permission to send PoC Speech as specified in [OMA PoC V1.0].
Talk Burst Control	A control mechanism that arbitrates requests from the PoC Clients for the right to send PoC Speech as specified in [OMA PoC V1.0].

Talk Burst Control Protocol	A protocol for performing Talk Burst Control defined in [OMA PoC V1.0 UP].
Talker Identification	A procedure by which the current talker's identity is determined and made known to listeners on the PoC Session.
Terminating PoC Service Point Trigger	A Terminating PoC Service Point Trigger is a filter criterion for a dialog initiating SIP request to a (PoC) SIP User Agent. For a definition and additional information on "Service Point Triggers" when the SIP/IP core is 3GPP/3GPP2 IMS, see [3GPP TS 29.228] or [3GPP2 X.S0013.005] for more information.
Text Content	Text included in an invitation to a PoC Session or in a Group Advertisement.
UE PoC Box	A functional entity co-located with the PoC Client in the User Equipment where PoC Session Data and PoC Session Control Data can be stored.
Unconfirmed Indication	An indication returned by the PoC Server to confirm that it is able to receive Media and believes the PoC Client is able to accept Media. The PoC Server sends the Unconfirmed Indication prior to determining that all elements on the forward path are ready or even able to receive Media.
<b>Unrestricted Group</b>	An Unrestricted Group is a PoC Group that any PoC User may join.
User	Any entity that uses the described features through the User Equipment.
User Equipment	A hardware device that supports a PoC Client e.g., a wireless phone.
User Plane	The User Plane includes the Media and Media control signaling (e.g., Talk Burst Control Protocol) between the PoC Client and PoC Server, between the PoC Box and the PoC Server as well as between PoC Servers.
Video	Communication of live-streamed pictures without any Audio component.

# 3.3 Abbreviations

3GPP	3rd Generation Partnership Project	
3GPP2	3rd Generation Partnership Project 2	
AD	Architecture Document	
B2BUA	Back to Back User Agent	
DM	Device Management	
FDCFO	Full Duplex Call Follow-On Proceed	
IAB	Incoming Personal Alert Barring	
IANA	Internet Assigned Numbers Authority	
IETF	Internet Engineering Task Force	
IMS	IP Multimedia Subsystem	
IP	Internet Protocol	
ISB	Incoming PoC Session Barring	
MBCP	Media Burst Control Protocol	
MIME	Multipurpose Internet Mail Extensions	
MO	Management Object	
NAT	Network Address Translation	
OMA	Open Mobile Alliance	
PDA	Personal Digital Assistant	
PoC	Push to talk over Cellular	
QoE	Quality of Experience	

QoS	Quality of Service	
RFC	Request For Comments (IETF specifications)	
RTCP	RTP Control Protocol	
RTP	Real-time Transport Protocol	
SCR	Static Conformance Requirements	
SDP	Session Description Protocol	
SIP	Session Initiation Protocol	
SSS	Simultaneous PoC Sessions Support	
ТВСР	Talk Burst Control Protocol	
TS	Technical Specification (3GPP specifications)	
UAC	User Agent Client	
UAS	User Agent Server	
UCS	Universal Character Set	
UDP	User Datagram Protocol	
UE	User Equipment	
UP	User Plane	
URI	Uniform Resource Identifier	
URL	Uniform Resource Locator	
USD	User Specific Dictionary	
UTF-8	UCS Transformation Format 8	
WPS	Wireless Priority Service	
XDM	XML Document Management	
XML	Extensible Mark-up Language	

# 4. Introduction

This specification contains the Control Plane procedures for the Push to talk over Cellular (PoC) service on the POC-1, POC-2, POC-10, POC-12 and IP-1 reference points as specified in [OMA-PoC-AD].

The document is structured in the following way:

Clause 5: "*Common procedures*" defines the common procedures and general principles, which are not described in the 3GPP/3GPP2 specifications.

Clause 6: "*Procedures at the PoC Client*" defines the originating and terminating procedures at the PoC Client required to realize these respective features of the PoC service.

Clause 7: "*Procedures at the PoC Server*" defines the originating and terminating procedures at the PoC Server, when it performs Controlling and Participating PoC Functions and the determination of the PoC Server role.

Clause 8: "*PoC Box*" defines the procedures at the NW PoC Box and the UE PoC Box required to realize the PoC Box feature of the PoC service.

Appendix A: "*Static conformance requirements (SCR)*" is a normative annex containing tables of mandatory and optional features.

Appendix B: "The parameters to be provisioned for PoC service" is a normative annex for PoC provisioning parameters.

Appendix C: "*Presence Information Elements and Procedures*" is a normative appendix that defines the PoC specific Presence information elements and the Presence procedures, which the PoC functional entities follow in order to perform Presence related actions.

Appendix D: "*Initial Filter Criteria*" is an informative annex to describe with logic examples the originating and terminating Filter Criteria for the IMS to support the PoC functionality.

Appendix E: "*Documentation of SIP, SDP and XML extensions*" is an informative annex to describe the needed extensions in SIP, SDP and XML.

Appendix F: "Examples of Signalling Flows" is an informative annex to describe some of the signaling flows.

Appendix G: "Change History" describes the document version history.

# 5. Common procedures

## 5.1 General

The procedures in this specification are presented in the form of procedural description. The order of the procedural steps can be significant and deviating from the presented order can result in interoperability problems.

All Control Plane signalling requests and responses between the PoC Client and the PoC Server, between the PoC Box and PoC Server, as well as between PoC Servers, SHALL be routed via the SIP/IP Core as specified in [OMA-PoC-AD]. When the SIP/IP Core corresponds to 3GPP/3GPP2 IMS, then the SIP routing procedures are specified in [3GPP TS 24.229] / [3GPP2 X.S0013.4].

# 5.2 Authenticated Originator's PoC Address

The Authenticated Originator's PoC Address is the PoC Address of the PoC User at the originating or terminating PoC Client that has been validated by the SIP/IP Core or the PoC Group Identity used by the PoC Server performing the Controlling PoC Function when inviting PoC Users to a PoC Group Session.

When the SIP/IP Core corresponds to 3GPP/3GPP2 IMS, then the Authenticated Originator's PoC Address is contained in the P-Asserted-Identity header according to rules and procedures of [3GPP TS 24.229] / [3GPP2 X.S0013.4]. The PoC Client MAY insert a P-Preferred-Identity header, which contains a PoC Client preferred identity, for the SIP/IP Core to use inside the P-Asserted-identity header. If privacy is required, the From header SHALL contain an anonymous URI.

The From header MAY be used to carry the Authenticated Originator's PoC Address, and MAY be supported by the PoC Server. The PoC Server MAY be able to support an Authenticated Originator's PoC Address in the From header if the PoC Server has transitive trust with the SIP/IP Core, and if the SIP/IP Core is able to perform proxy authentication of the PoC Client.

If the PoC Server cannot obtain an Authenticated Originator's PoC Address for an initial request it SHALL reject the request with a SIP 403 "Forbidden" response.

## 5.3 Signaling compression

If the SIP/IP Core supports SIP signaling compression, the SIP/IP Core SHALL support SigComp, as specified in [RFC3320], [RFC3485] and [RFC3486].

The PoC Client SHOULD compress the SIP signaling according to rules and procedures of [RFC3320], [RFC3485] and [RFC3486] to reduce the transmission delays.

If the PoC Client initiates the signaling compression according to rules and procedures of [RFC3320], [RFC3485] and [RFC3486], then the SIP/IP Core SHALL compress the SIP signaling according to rules and procedures of [RFC3320], [RFC3485] and [RFC3486].

The PoC Client and the SIP/IP Core MAY support stateful compression like dynamic compression, User Specific Dictionaries (USD) or other SigComp extended operations to improve the compression efficiency and to further reduce transmission delays (a definition of dynamic compression, USD and a description of other SigComp extended operations is specified in [RFC3321]).

NOTE: Dynamic compression and USD can be implemented without using the extended operations mechanisms of [RFC3321], which is referenced here in the interest of thoroughness.

#### 5.4 Nick Name

The PoC Server and the PoC Client MAY send Nick Names in SIP requests and SIP responses.

If a PoC Server supports sending of Nick Names in SIP requests and SIP responses the use of Nick Names SHALL be a service provider configuration option, where it is possible to enable or disable the sending of Nick Names.

If PoC Client and PoC Server supports sending of Nick Names, then following applies:

A PoC Client MAY provide the inviting PoC User's Nick Name in the "display-name" part of the Authenticated Originator's PoC Address, i.e. in the P-Preferred-Identity header or, e.g. when the P-Preferred-Identity header is not included, in the From header of the initial SIP INVITE request or SIP REFER request sent towards the PoC Server performing the Participating PoC Function.

NOTE 1: A Nick Name included in the P-Preferred-Identity header is moved to the P-Asserted-Identity header by the underlying SIP/IP Core if validation of the PoC Address is successful as described in [RFC3325]. If validation of the PoC Address fails the SIP/IP Core uses a default PoC Address in the P-Asserted-Identity header and the Nick Name, if included in the P-Preferred-Identity header, is lost. A Nick Name in the From header is never lost.

The PoC Server performing the Participating PoC Function SHALL provide the inviting PoC User's Nick Name in the "display-name" part of the Authenticated Originator's PoC Address in the initial SIP INVITE request before sending the initial SIP INVITE request to the PoC Server performing the Controlling PoC Function. If the Authenticated Originator's PoC Address already includes a Nick Name it SHALL be replaced by the configured Nick Name, if available and if privacy not requested.

NOTE 2: The Nick Name can be configured in the PoC Group definitions in the case of Pre-arranged PoC Group and in the case of Chat PoC Group.

The terminating PoC Client MAY provide the Invited PoC User's Nick Name in the "display-name" part of the To header of the SIP 200 "OK" response to an initial INVITE request sent to the PoC Server performing the Participating PoC Function.

The terminating PoC Client MAY have provided the PoC User's Nick Name in the "display-name" part of the From header of the SIP INVITE request, when Pre-established Session has been established.

The PoC Server performing the Participating PoC Function SHALL provide the Invited PoC User's Nick Name in the "display-name" part of the Authenticated Originator's PoC Address in SIP 200 "OK" responses to initial SIP INVITE requests before sending the SIP 200 "OK" response to the PoC Server performing the Controlling PoC Function. If the Authenticated Originator's PoC Address already includes a Nick Name it SHALL be replaced by the configured Nick Name, if available and if privacy not requested.

In case of more than one identical Nick Name in a PoC Session, the PoC Server MAY make Nick Names unique by using the form of <Nick Name-n> where n is an integer number. For example with Nick Names there can be 'anonymous', 'anonymous-5', 'Batman' and 'Batman-3' in the same PoC Session as all these are unique.

The PoC Server performing the Controlling PoC Function SHALL collect Nick Names, if Nick Names for Participants in a PoC Session are provided, according to the following priority order:

In case that privacy is requested:

- 1. A Nick Name received in the "display-name" part of the From header of an initial SIP request, if included; or,
- 2. A Nick Name received in the "display-name" part of the To header of a SIP 200 "OK" response to an initial SIP request, if included; or,
- 3. A string that is the 'user' part of the Anonymous PoC Address as specified in subclause 5.9 "*Anonymous PoC Address*" e.g., "Anonymous-5".

In case that privacy is not requested:

- 1. The <display-name> child element of the <entry> element for PoC Users in PoC Group definitions as specified in [OMA-PoC-Document-Mgmt] if <display-name> is defined; or,
- 2. The Nick Names received in the "display-name" part of the Authenticated Originator's PoC Address of initial SIP requests and SIP 200 "OK" responses to the initial SIP requests from Participants; or,
- 3. The Nick Names received in the "display-name" part of the From header of initial SIP requests or in the "display-name" part of the To header of the SIP 200 "OK" responses to the initial SIP requests from Participants.

The PoC Server performing the Controlling PoC Function SHALL include a Nick Name, if a Nick Name is collected as described above, in the Authenticated Originator's PoC Address of the initial SIP INVITE request wheninviting a PoC User to a PoC Session.

NOTE 3: The PoC Server performing the Controlling PoC Function uses the Nick Name as part of the Sender Identification as specified in [OMA-POC-UP] "Sender Identification", and as part of Participant information as described in subclause 7.2.1.11 "PoC Session Participant request".

The PoC Client MAY show the PoC User a locally stored display name in stead of the received Nick Name, if a locally stored display name is available in the User Equipment.

### 5.5 Error handling

This specification describes PoC specific error procedures but the handling of errors that cannot be regarded as PoC specific SHALL follow the rules and procedures of the relevant specification in subclause 2.1 "*Normative References*".

### 5.6 Warning header

#### 5.6.1 General

The PoC Server MAY include a free text string in a SIP response to SIP request specified in clause 7 "*Procedures at the PoC Server*".

When the PoC Server includes a text string in a response to a SIP INVITE request the text string SHALL be included in a Warning header as specified in [RFC3261]. The PoC Server SHALL include the Warning code set to 399 and MAY include the host name set to the host name of the PoC Server.

The PoC Client MAY include the preferred language in Accept-Language header in the SIP INVITE request or the SIP 200 "OK" response to the SIP INVITE request.

NOTE: The preferred language can also be used in subsequent SIP transactions of the PoC Session.

The PoC Server SHOULD choose language of the warning text in the Warning-header depending on the preferred language indicated in Accept-Language header received from the PoC Client in the SIP INVITE request or in the SIP response, if the language is supported. If the warning text is to be translated, only explanatory text of the free text string SHALL be replaced by the preferred language.

#### 5.6.2 Warning texts

The text string included in a Warning header consists of an explanatory text preceded by a 3-digit text code, according to the following format  $\langle xxx \rangle + \langle explanatory text \rangle$ , for example '102 Too many participants'.

Table 1 defines the warning texts that are defined for the Warning header when a Warning header is included in a response to a SIP INVITE request as specified in subclause 5.6.1 "*General*".

Code	Explanatory text	Description
100	Correct Session Type of <request-uri> is "session=chat"</request-uri>	The Session type uri parameter does not correspond to a Chat PoC Group specified by the SIP URI in the Request-URI of the SIP INVITE request.

		The value of <request-uri> will depend on the actual request received.</request-uri>
101	Correct Session Type of <request-uri> is "session=prearranged"</request-uri>	The Session type uri parameter does not correspond to a Pre-arranged PoC Group specified by the SIP URI in the Request-URI of the SIP INVITE request. The value of <request-uri> will depend on the actual request received.</request-uri>
102	Too many participants	The maximum number of Participants allowed in a PoC Session is exceeded.
103	Too many group members	The PoC Group has more than <max-participant- count&gt; members as specified in [OMA-PoC- Document-Mgmt].</max-participant- 
104	Too many Simultaneous PoC Sessions	The maximum number of Simultaneous PoC Sessions for the PoC Client is exceeded.
105	Isfocus already assigned	A conference focus (a PoC Server performing the Controlling Function) has already been assigned to the PoC Session.
106	Isfocus not assigned	A conference focus (a PoC Server performing the Controlling Function) has not been assigned to the PoC Session.
107	Not authorized to add <media type=""></media>	The offered Media Type is not accepted due to authorization. The value of <media type=""> is 'PoC Speech', 'Audio', 'Video' or 'Discrete Media'.</media>
108	Media content in INVITE discarded	At least one MIME body containing media has been removed from the SIP INVITE request.
109	PoC Box not possible for a Chat PoC Group	Voice mail type PoC Box can't be used for Chat PoC Groups.
110	Dispatch group has already another active dispatcher	The Dispatch PoC Group already has on-going Dispatch PoC Session(s) with another PoC Dispatcher.
111	User not allowed to transfer the dispatcher role	Requesting PoC User not allowed to transfer the PoC Dispatcher role based on the Dispatch PoC Group definition
112	Target User not allowed to receive the dispatcher role	Target PoC User is not defined as PoC Dispatcher capable in the Dispatch PoC Group definition
113	User is not a dispatcher for the group	Requesting PoC User is not defined as PoC Dispatcher capable in the Dispatch PoC Group definition
114	QoE Assignment Error	An error in the assignment of the QoE Profile to the PoC Session has occurred.
115	<requestedqoe>QoE Profile not authorized</requestedqoe>	Requested Local QoE Profile is not authorized according to the PoC User subscription.
		<requested qoe=""> will be the Local QoE Profile requested by the inviting PoC User in the initial request or by the Invited PoC User in the final response.</requested>
116	PoC Session already exists	Although the PoC Client attempted to initiate a new PoC Session, existing PoC Session was joined instead.
117	Client not supporting the PoC Dispatcher capability	PoC Client is not supporting the PoC Dispatcher capability.
118	Media content not allowed	Added media content in the request is not allowed by PoC Server local policy.
119	Anonymity not allowed	Privacy is requested, but anonymity is not allowed.

120	Routing error in network	The SIP request is routed to a wrong server by the SIP/IP Core.
121	Function not allowed due to <detailed reason=""></detailed>	The function is not allowed to this user.
		The <detailed reason=""> will be 'Group definiton', 'Access Policy', 'Local Policy', 'User authorization' or free text string.</detailed>
122	Function not allowed	Function is not allowed, but the detailed description about the reason is not given.
123	Session does not exist	The target session in the Request URI does not exist
		NOTE: Used by OMA IM as specfied in [OMA_IM_TS_Endorsement] "Warning header".
124	Service not allowed due to the age limit	Service has an age limit and the limit is not reached.
		NOTE: Used by OMA IM as specified in [OMA_IM_TS_Endorsement] "Warning header".
125	No messages	Messages are retrieved, but the history function has no messages.
		NOTE: Used by OMA IM as specified in [OMA_IM_TS_Endorsement] "Warning header".
126	Uri-list service not supported	Uri-list service not supported/allowed by the Server.
		NOTE: Used by OMA IM as specified in [OMA_IM_TS_Endorsement] "Warning header".
127 Servi	Service not authorised	The User is not authorised for this service.
		NOTE: Used by OMA IM as specified in [OMA_IM_TS_Endorsement] "Warning header".
128	Too many embedded groups	PoC Server has found too many embedded groups.
129	No destinations	No destination addresses available for the action.
130	Conflicting URI: <uri></uri>	If the URI Usage Type uri-parameter of an URI in the MIME resource-lists body or in the Refer-to header does not correspond to the actual usage of the URI.
		<uri> will be the URI including the URI Usage Type uri-parameter.</uri>

Table 1: PoC specific warning texts

#### 5.6.3 Warning text code numbers

Code numbers 000 – 999 are reserved for use in warning texts within PoC.

NOTE: Vendor-specific warning text is sent without warning text code.

### 5.7 PoC Session Identity

The PoC Session Identity is a SIP URI, which SHALL identify the PoC Session.

The PoC Server performing Controlling PoC Function SHALL allocate a unique PoC Session Identity for the PoC Session when established.

The PoC Server performing the Participating PoC Function MAY re-construct the PoC Session Identity based on the SIP URI received from the Controlling PoC Function during PoC Session establishment as described in the subclause 7.3.2.1 "*General*".

The PoC Session Identity identifies the PoC Session the in way that e.g.:

- the PoC User is able to leave a PoC Session;
- the PoC User is able to add PoC Users to an on-going PoC Session;
- the PoC User is able to subscribe the Participant information of the on-going PoC Session;
- the PoC User is able to re-join the PoC Session as long as the PoC Session is on-going in the PoC Server performing the Controlling PoC Function also in the case that his Home PoC Server is not anymore participating the PoC Session; and,
- the SIP/IP Cores are able to route an initial SIP request to the PoC Server performing the Controlling PoC Function.
- NOTE: The exact format of the PoC Session Identity allocated by the PoC Server depends on the functionality of the SIP/IP Core in this PoC Network.

The PoC Server performing Controlling PoC Function SHALL send the PoC Session Identity towards the PoC Client during the PoC Session establishment in the Contact header.

The PoC Server performing Participating PoC Function SHALL send the PoC Session Identity to the PoC Client in the MBCP Connect message if Pre-established Session is used.

### 5.8 QoE Profiles

#### 5.8.1 General

Four QoE Profiles are defined as follows, from lower to higher priority level: 'Basic', 'Premium', 'Professional', and 'Official Government Use' as specified in [OMA-PoC-SD] "*Quality of Experience (QoE)*".

PoC Clients SHOULD and PoC Servers SHALL support the use of QoE Profiles.

QoE Profiles are part of the PoC User subscription (i.e: a QoE Profile is considered within the PoC User subscription) and, therefore, the PoC User SHALL be authorized to use the subscribed QoE Profile as well as any lower QoE Profile. How the PoC Server checks that a PoC User is authorized to use a QoE Profile is out of the scope of this specification.

The use of QoE Profiles in PoC Servers is optional for the PoC Service Provider. If the Service Provider does not enable the use of QoE Profiles, the PoC Server SHALL ignore the received QoE information.

If the Service Provider enables the use of QoE Profiles, the following applies:

Each PoC Session SHALL be assigned a QoE Profile by the Controlling PoC Function and each PoC User
participating in a PoC Session SHALL apply a Local QoE Profile that depends on the QoE Profile of the PoC
Session and his own subscription. In order to convey information about QoE Profiles between PoC Servers and PoC
Clients, an SDP attribute is used as specified in subclause E.3.2 "*QoE Profile*". This QoE Profile attribute is
included in SDP offers or SDP answers, contained in some SIP requests or SIP responses.

- A PoC Server performing the Participating PoC Function in the terminating PoC Network SHALL behave as B2BUA.
- Each QoE Profile maps to a specific set of QoS parameters. The QoE Profiles that are authorized for a given PoC User and their associated QoS parameters SHALL be provisioned to the PoC Client as specified in subclause A.3.1 "OMA PoC Management Object Tree". These QoS parameters SHOULD be used by the PoC Client when reserving resources at the underlying network, depending on the Local QoE Profile applied by the PoC Client for the PoC Session. This mechanism aims at getting common or similar QoS characteristics for all the Participants of the PoC Session.

A PoC Group MAY have an associated QoE Profile defined in the <qoe> element of the PoC Group document as specified in [OMA-PoC-Document-Mgmt]. When the <qoe> element is defined for a PoC Group, the QoE Profile assigned to a PoC Session established with that PoC Group SHALL be the QoE Profile defined in the <qoe> element of the PoC Group document.

#### 5.8.2 The 'Official Government Use' QoE Profile

PoC Servers and PoC Clients MAY Support the 'Official Government Use' QoE Profile. If supported the 'Official Government Use' QoE Profile relies on the use of the Resource-Priority header together with the "WPS" namespace, as specified in [RFC4412]. If not supported, the PoC Server SHALL ignore the received QoE information.

The WPS namespace defines 5 levels of priority, which are numbered from 0 to 4, where 4 is the lowest and 0 is the highest priority level.

When the 'Official Government Use' QoE Profile is used for PoC Session or Pre-established Session establishment or modification procedures, a Resource-Priority header SHALL be included according to rules and procedures of [RFC4412] along with the SDP QoE Profile attribute in the appropriate SIP requests or SIP responses. Exhaustive analysis of the appropriate SIP requests or SIP responses in which the Resource-Priority header will be included is made across this specification; further, the Resource-Priority header SHALL be included according to rules and procedures of [RFC4412] in the following SIP request:

- SIP ACK requests in response to the receipt of a SIP 200 "OK" response to an initial SIP INVITE request containing a Resource-Priority header; in this case the Resource-Priority header SHALL be equal to the one included in the initial SIP INVITE request.

For procedures that do not involve PoC Session or Pre-established Session establishment or modification, the Resource-Priority header, but not the SDP QoE Profile attribute, is used to request 'Official Government Use' priority treatment.

NOTE: SIP/IP Core is expected to support the Resource-Priority header.

#### 5.8.3 Priority and pre-emption

PoC Servers and PoC Clients MAY support the priorization and pre-emption capability. The Controlling PoC Function SHOULD directly determine the PoC Session Precedence from the QoE Profile assigned for the PoC Session, as defined by the PoC Service Provider. If this capability is supported, then under high load situations the PoC Server:

- SHALL prioritise the signalling of PoC Sessions using the 'Official Government Use' QoE Profile among the signalling of other PoC Sessions with lower QoE Profile. Between PoC Sessions using 'Official Government Use' QoE Profile, the PoC Server SHALL prioritize the signalling depending on the WPS priority level being used by each PoC Session, according to the rules and procedures of [RFC4412];
- SHOULD prioritise the Media flows of PoC Sessions with higher PoC Session Precedence over Media flows of PoC Sessions with lower PoC Session Precedence;
- When performing the Controlling PoC Function, the PoC Server MAY revoke the Media Burst sending permissions, or reject the Media Burst requests, of PoC Clients participating in PoC Sessions with lower PoC Session Precedence. To carry out this actions, the PoC Server SHALL interact with the User Plane as specified in [OMA-PoC-UP] "PoC Server state transition diagram for general Media Burst operation";

- When performing the Controlling PoC Function, the PoC Server MAY release, as specified in subclause 7.2.1.16 "*PoC Session release policy*", PoC Sessions with lower PoC Session Precedence due to the requests of establishment of PoC Sessions of a higher PoC Session Precedence.

### 5.9 Anonymous PoC Address

When a PoC User requests privacy, the PoC Server performing the Controlling PoC Function creates an Anonymous PoC Address for the PoC User. In addition to anonymity, the PoC Addresses are also unique in a PoC Session. The PoC Server SHALL support Anonymous PoC Addresses. When receiving a SIP request or a SIP response with privacy requested, the PoC Server performing the Controlling PoC Function SHALL create an Anonymous PoC Address of the form <sip:anonymous@anonymous.invalid>. If PoC Server supports Nick Names, and if the Nick Name (see subclause 5.4 "Nick Name") is received in a SIP request or SIP response, the PoC Server SHALL use it as a Nick Name. If Nick Name is not received in a SIP request or SIP response, the PoC Server MAY use the 'user' part of the Anonymous PoC Address as a Nick Name.

In addition to anonymity, the Anonymous PoC Addresses SHALL be unique within PoC Session. If Nick Names are supported and used, the PoC Server allocated Nick Names of Anonymous PoC Addresses SHALL also be unique in a PoC Session and the PoC User given Nick Names MAY be unique in the PoC Session. In case of more than one Anonymous PoC Addresses are used in the same PoC Session, for the second Anonymous PoC Session and thereafter, the PoC Server SHALL use the form <sip:anonymous.invalid> where n is an integer number.

NOTE: The PoC Client can find out the Anonymous PoC Addresses of the Participants who requested to be anonymous by subscribing to the Participant information.

### 5.10 PoC Speech

PoC Speech SHALL be offered either with the Talk Burst Control Protocol or with the Media Burst Control Protocol.PoC Speech Media SHALL exist at most once in the SDP offer.

When PoC Speech is offered with TBCP one "m=audio" line SHALL be included in the SDP without the "a=label" attribute.

When PoC Speech is offered with MBCP one "m=audio" line SHALL be included in the SDP with the "a=label" attribute with a unique value as specified in [RFC4574] and a "i=" field associated with the "m=audio" line set to "speech" as specified in [RFC4566].

NOTE: The procedure does not allow for any negotiation which means that the sender of an offer decides which Media Stream that is regarded as PoC Speech.

## 5.11 Implicit Media Burst request

An initial SIP INVITE request or a SIP REFER request fulfilling one of the following criteria SHALL be regarded as received with an Implicit Media Burst request when the PoC Client

- 1. is initiating a PoC Session other than from a Chat PoC Group Session and only PoC Speech is bound to the Mediafloor Control Entity; or,
- 2. attempts to initiate PoC Session and the PoC Session is already ongoing PoC Session different from a Chat PoC Group Session and only PoC Speech is bound to the Media-floor Control Entity; or,
- 3. includes the 'imp\_mb\_req' parameter in the SDP offer/answer as specified in subclause E.3.1 "*Media Burst Control Protocol MIME registration*" with the value of 1.

In all other cases the SIP INVITE request or the SIP REFER request SHALL be regarded as received without an Implicit Media Burst request.

When the received SIP INVITE request or the SIP REFER request is regarded as an Implicit Media Burst request the PoC Server performing the Controlling PoC Function SHALL send a response to the PoC Client as specified in the [OMA-PoC-UP] "*Media Burst Control*".

NOTE: The response can be a MBCP message or the 'tb\_granted' parameter set to 1 included in the SDP answer as specified in E.3.1 "*Media Burst Control Protocol MIME registration*".

### 5.12 Stay on the Media path

The PoC Server performing the Participating PoC Function SHALL behave as a B2BUA according to rules and procedures of [RFC3261] for the duration of the PoC Session, when staying on the Media path.

The PoC Server performing the Participating PoC Function MAY indicate the B2BUA behaviour to the PoC Server performing the Controlling PoC Function using the b2bua uri-parameter as specified in subclause E.5.3 "*Back to back UA uri-parameter*" and SHALL insert the "b2bua" to the URI of the PoC Server in the Contact header of the SIP INVITE request or the SIP response to the SIP INVITE request, if the PoC Server performing Participating PoC Function indicates according to the local policy to the Controlling PoC Function, that it acts as a B2BUA and stays on the Media path.

The PoC Server performing the Controlling PoC Function SHALL cache the B2BUA indications, if it is provided by the PoC Servers performing the Participating PoC Functions.

The PoC Client and the PoC Box SHALL NOT include the 'b2bua' uri-parameter to the Contact header of the SIP INVITE request or the SIP response to the SIP INVITE request.

If the 'b2bua' uri-parameter is included in the Contact header of the SIP INVITE request or the SIP response to the SIP INVITE request received from the PoC Client or the PoC Box, the PoC Server SHALL reject or release the PoC Session being established.

# 6. Procedures at the PoC Client

## 6.1 **PoC Client originating procedures**

## 6.1a Backward compatibility

When PoC Client is configured according to the parameters specified in [OMA-PoC1.0-CP] "*The parameters to be provisioned for PoC service*" the PoC Client SHALL perform procedures specified in [OMA-PoC-1-CP] "*Procedures at the PoC Client*" instead of the procedures specified in this document.

NOTE: OMA PoC 1 CP doesn't specify how to handle the PoC 2 specific PoC Service Settings.

## 6.1.1 PoC service registration

#### 6.1.1.1 **PoC service registration and re-registration**

The PoC Client PoC service registration and re-registration to the SIP/IP Core SHALL be made according to rules and procedures of [RFC3261] with the clarifications in this subclause.

When registering or re-registering for the PoC service, the PoC Client

- 1. SHALL generate a SIP REGISTER request according to rules and procedures of [RFC3261];
- 2. SHALL include the PoC feature tag '+g.poc.talkburst' in the Contact header of the SIP REGISTER request that contains the contact address of the PoC Client;
- 3. SHALL include the PoC feature tag '+g.poc.dispatcher' in the Contact header of the SIP REGISTER request that contains the contact address of the PoC Client, if the PoC Dispatcher capability is supported;
- 4. SHALL include the PoC feature tag '+g.poc.groupad' in the Contact header of the SIP REGISTER request that contains the contact address of the PoC Client, if receiving of Group Advertisement messages is supported;
- 5. SHALL include the PoC feature tag '+g.poc.discretemedia' in the Contact header of the SIP REGISTER request that contains the contact address of the PoC Client, if Discrete Media is supported;
- 6. SHALL include the PoC feature tag '+g.poc.fdcfo' in the Contact header of the SIP REGISTER request that contains the contact address of the PoC Client, if the FDCFO Proceed feature is supported;
- 7. SHOULD include the parameter 'q' with value between 1 and 0 in the Contact header of the SIP REGISTER request that contains the contact address of the PoC Client if UE PoC Box functionality is supported by the UE and enabled by the PoC User.
- 8. SHALL include an additional Contact header containing the contact address of the UE PoC Box and the feature tags 'sip.automata' and 'sip.actor' with the value 'principal' and 'sip.description' with the value "poc recording device" and the PoC feature tag '+g.poc.talkburst' along with the parameter 'q' with value between 1 and 0 if UE PoC Box functionality is supported by the UE and enabled by the PoC User;
- NOTE 1: The value of parameter 'q' for the UE PoC Box and the PoC Client Contacts cannot be the same as this would result in parallel forking of the request.
- NOTE 2: If the value of parameter 'q' for the PoC Client Contact header is greater than the value of parameter 'q' included in the UE PoC Box Contact header then requests not containing an Accept-Contact header indicating the UE PoC Box will be routed to the PoC Client.
- NOTE 3: If the value of parameter 'q' for the PoC Client Contact header is less than the value of parameter 'q' included in the UE PoC Box Contact header then requests not containing a Reject-Contact header for the UE PoC Box will be routed to the UE PoC Box. Equivalent functionality can be achieved by the PoC Client implementation redirecting locally the PoC Session invitation to the UE PoC Box.

- NOTE 4: The use of a higher value of parameter 'q' for the UE PoC Box Contact than the PoC Client Contact achieves similar functionality for the UE PoC Box as the use of the SIP 302 "Moved Temporarily" response achieves for the NW PoC Box.
- NOTE 5: If the SIP/IP Core corresponds to 3GPP IMS then every contact address in the Contact header has to contain the same IP address and port number however they can contain different tokens as URI parameters to differentiate them. 3GPP2 IMS allows additional security mechanisms to be used (e.g TLS and HTTP Digest) as well as the security mechanism specified by 3GPP. Some 3GPP2 security mechanisms do not restrict the UE to use the same IP address and port number for all contact addresses.
- 9. SHALL include a Require header with the option tag 'pref' according to rules and procedures of [RFC3840];
- 10. MAY include the User-Agent header in the SIP REGISTER request to indicate the PoC release version as specified in subclause E.4.1 "*Release version in User-agent and Server headers*";
- 11. SHALL insert in the SIP REGISTER request any necessary security parameters (e.g. Digest response) according to rules and procedures of the SIP/IP Core;
- 12. SHOULD include a Resource-Priority header according to rules and procedures of [RFC4412], if the PoC Client supports 'Official Government Use' QoE Profile and the PoC User requests the priority treatment of the QoE Profile. If included, the value of the Resource-Priority header SHALL be equal to the level of priority assigned to the PoC User, as specified in subclause 5.8 "*QoE Profiles*"; and,
- 13. SHALL send the SIP REGISTER request towards the SIP/IP Core according to rules and procedures of the SIP/IP Core.
- NOTE 6: The UAC can register clients for several enablers using the same SIP REGISTER request. In case other enabler client(s) are already registered and a new enabler client is registering, the UAC includes in the SIP REGISTER request also the feature tag(s) with which the other enablers are currently registered.

Each time the PoC Client has successfully performed an initial PoC service registration the PoC Client SHALL set the PoC Service Setting as specified in subclause 6.1.2 "*PoC Service Settings procedure*".

NOTE 7: The SIP/IP Core may challenge and authenticate the SIP REGISTER request requiring the resending of the SIP REGISTER request with authentication credentials.

The PoC Client SHALL send NAT keep-alive messages as specified in [sip-outbound] when the PoC Client is behind Network Address Translators (NAT) if NAT traversal is supported by the PoC Client.

NOTE 8: Periodic application level re-registration is initiated by the PoC Client to refresh an existing registration based on the re-registration requirements of the SIP/IP Core.

When NAT traversal is supported by the PoC Client and when the PoC Client is behind NAT registration is done according to the procedures in this subclause and according to rules and procedures of [sip-outbound].

When the SIP/IP Core corresponds to 3GPP/3GPP2 IMS the PoC Client SHALL use 3GPP/3GPP2 IMS registration mechanisms according to rules and procedures of [3GPP TS 24.229] / [3GPP2 X.S0013.4] with the clarifications given in this subclause.

#### 6.1.1.2 PoC service de-registration

When de-registering from the PoC service, the PoC Client SHALL de-register to the SIP/IP Core according to rules and procedures of [RFC3261] with the clarifications in the following.

When PoC service de-registering, the PoC Client:

- 1. SHALL remove the PoC Service Settings before de-registering from the PoC service as specified in subclause 6.1.2 "*PoC Service Settings procedure*".
- 2. SHALL generate a SIP REGISTER request;

- 3. SHALL NOT include the PoC feature tag '+g.poc.talkburst' in the Contact header of the SIP REGISTER request that contains the contact address of the PoC Client;
- 4. SHALL include the PoC feature tag '+g.poc.groupad' in the Contact header of the SIP REGISTER request if the PoC Client needs to continue to receive Group Advertisement messages;
- 5. SHALL include a Contact header containing the contact address of the UE PoC Box and the feature tags 'sip.automata' and 'sip.actor' with the value 'principal' and 'sip.description' with the value "poc recording device" and the PoC feature tag '+g.poc.talkburst' if UE PoC Box functionality is supported by the UE and the PoC User needs the UE to continue to act as a UE PoC Box;
- 6. SHALL include a Require header with the option tag 'pref' according to rules and procedures of [RFC3840], if the PoC Client needs to continue to receive Group Advertisement messages or need to continue to act as a UE PoC Box and MAY include a Require header with the option tag 'pref' according to rules and procedures of [RFC3840] in all other cases;
- 7. MAY include the User-Agent header in the SIP REGISTER request to indicate the PoC release version as specified in subclause E.4.1 "*Release version in User-agent and Server headers*";
- 8. SHALL include the expiration value set to 0 according to rules and procedures of [RFC3261], if the User Equipment also needs to de-register from the SIP/IP Core; and,
- 9. SHALL send the SIP REGISTER request towards the SIP/IP Core according to rules and procedures of the SIP/IP Core.
- NOTE: In case several enabler clients are registered from the same UE, the UAC needs to ensure that it only deregisters the PoC Client and maintains all other enabler clients in the registered state unless the User intends those other clients also to be de-registered. To prevent complete de-registration of all registered enabler clients the SIP REGISTER request does not include an Expires header set to 0 but is a refresh registration without the relevant PoC enabler feature tags (e.g +g.poc.talkburst).

When the SIP/IP Core corresponds to 3GPP/3GPP2 IMS the PoC Client SHALL use 3GPP/3GPP2 IMS registration mechanisms according to rules and procedures of [3GPP TS 24.229] / [3GPP2 X.S0013.4] with the clarifications given in this subclause.

## 6.1.2 PoC Service Settings procedure

To set, update, remove or refresh the PoC Service Settings, the PoC Client:

- 1. SHALL generate a SIP PUBLISH request according to rules and procedures of [RFC3903] and [RFC4354];
- 2. SHALL set the Request-URI of the SIP PUBLISH request to the PoC Address of the PoC User;
- 3. SHALL include the PoC Address of the PoC User as the Authenticated Originator's PoC Address as specified in subclause 5.2 "*Authenticated Originator's PoC Address*";
- 4. SHALL include an Accept-Contact header with the PoC feature tag '+g.poc.talkburst' along with 'require' and 'explicit' parameters according to rules and procedures of [RFC3841];
- 5. SHALL include a User-Agent header to indicate the PoC release version as specified in subclause E.4.1 "*Release version in User-agent and Server headers*";
- 6. SHALL set the Event header to the value 'poc-settings';
- 7. MAY set PoC Service Settings expiration timer in Expires header, if set, SHALL set according to rules and procedures of [RFC3903], in the same range as the registration timer recommended by SIP/IP Core;

NOTE: Expiration timer value 0 means removal of the PoC Service Settings.

- 8. SHALL include the PoC Service Settings as follows, if setting or updating the PoC Service Setting:
  - a) Answer Mode Indication setting (auto-answer or manual-answer);
  - b) Incoming PoC Session Barring setting (ISB active or ISB not active);
  - c) Incoming Instant Personal Alert Barring setting (IAB active or IAB not active); and,
  - d) Simultaneous PoC Sessions Support setting (SSS active or SSS not active).
- 9. MAY include the following optional PoC Service Settings, if setting or updating the PoC Service Setting:
   a) Invited Parties Identity Information Mode setting ('true' or 'false');

- b) Included Media Content in a Request Support setting ('true' or 'false');
- c) Referenced Media Content in a Request Support setting ('true' or 'false');
- d) Text Content in a Request Support setting ('true' or 'false');
- e) PoC Box use setting ('unwilling' or 'unconditional' or 'conditional'); and,
- f) Privacy setting ('none' or 'id').
- 10. SHOULD include a Resource-Priority header according to rules and procedures of [RFC4412], if the PoC Client subscribes to the 'Official Government Use' QoE Profile. If included, the value of the Resource-Priority header SHALL be equal to the level of priority assigned to the PoC User according to their subscription, as specified in subclause 5.8 "*QoE Profiles*"; and,
- 11. SHALL send the SIP PUBLISH request according to rules and procedures of SIP/IP Core.

On receiving the SIP 200 "OK" response to the SIP PUBLISH request the PoC Client MAY indicate to the PoC User the successful communication of the PoC Service Settings to the PoC Server.

When the SIP/IP Core corresponds to 3GPP/3GPP2 IMS, the PoC Client SHALL use 3GPP/3GPP2 IMS mechanisms according to rules and procedures of [3GPP TS 24.229] / [3GPP2 X.S0013.4] with the clarifications given in this subclause.

### 6.1.3 PoC Session initiation

#### 6.1.3.1 General

NOTE 1: This subclause provides common procedures for other subclauses and is not meant to be applied unless referenced.

The PoC Client SHALL generate an initial SIP request according to rules and procedures of [RFC3261]. The PoC Client:

- 1. SHALL include an Accept-Contact header with the PoC feature tag '+g.poc.talkburst' along with 'require' and 'explicit' parameters according to rules and procedures of [RFC3841] in all initial SIP requests;
- 2. SHALL include a User-Agent header to indicate the PoC release version as specified in subclause E.4.1 "*Release version in User-agent and Server headers*";
- 3. SHALL include the PoC feature tag '+g.poc.talkburst' in the Contact header;
- 4. SHALL include the PoC feature tag '+g.poc.fdcfo' in the Contact header if the FDCFO Proceed feature is supported;
- 5. SHALL include the PoC feature tag '+g.poc.discretemedia' in the Contact header, if Discrete Media is supported and acceptable to the PoC User during the PoC Session;
- 6. SHOULD include an Allow header with the SIP methods supported in this SIP dialog according to rules and procedures of [RFC3261];
- 7. SHALL include the PoC Address of the PoC User as the Authenticated Originator's PoC Address as specified in subclause 5.2 "*Authenticated Originator's PoC Address*";
- 8. MAY include a Nick Name in the Authenticated Originator's PoC Address and, if included, the Nick Name SHALL be included as specified in subclause 5.4 "*Nick Name*".

The PoC Client SHALL generate an initial SIP INVITE request according to rules and procedures of [RFC3261]. The PoC Client:

- 1. SHALL include the option tag 'timer' in the Supported header;
- 2. SHOULD include the Session-Expires header according to rules and procedures of [RFC4028], "*Generating an Initial Session Refresh Request*". It is RECOMMENDED that the refresher parameter is omitted. If included, the refresher parameter SHALL be set to 'uac';
- 3. SHALL include an Accept-Language header to indicate the language to be used by the PoC Server for the warning texts sent to the PoC Client if the PoC Client wishes to get the warning texts in a language different than default;
- NOTE 2: The use of the option tag 'precondition', as specified in [RFC3312], and the option tag '100rel', as specified in [RFC3262], is not defined for POC-1 reference point.

- 4. SHOULD include a Resource-Priority header according to rules and procedures of [RFC4412], if the PoC Client supports 'Official Government Use' QoE Profile and the PoC User requests that QoE Profile. If included, the value of the Resource-Priority header SHALL be equal to the level of priority assigned to the PoC User, as specified in subclause 5.8 "*QoE Profiles*";
- 5. MAY include media content in one or more MIME bodies as specified in [RFC2046] with a total size equal to or less than the maximum size indicated in "INCLUDED-MEDIA-CONTENT-SIZE";
- NOTE 3: If "INCLUDED-MEDIA-CONTENT-SIZE" is not provisioned or if "INCLUDED-MEDIA-CONTENT-SIZE" is provisioned and set to zero a MIME body with a Media Type specified in [RFC2046] can not be included.
- 6. MAY include text content in Subject header in SIP INVITE request as specified in [RFC3261] with a total size equal to or less than the maximum size indicated in "INCLUDED-TEXT-CONTENT-SIZE"; and,
- NOTE 4: If "INCLUDED-TEXT-CONTENT-SIZE" is not provisioned or if "INCLUDED-TEXT-CONTENT-SIZE" is provisioned and set to zero text content as specified in [RFC3261] can not be included.
- 7. MAY include reference to media content in the Alert-Info header or in the Call-Info header or both in SIP INVITE request according to rules and procedures in [RFC3261].
- NOTE 5: Included media content is not applicable, when establishing a Pre-established Session as specified in subclause 6.1.3.2.1 "*PoC Client initiates a Pre-established Session*" or when joining to a Chat PoC Group Session as specified in subclause 6.1.3.3.2 "*PoC Client initiates a Pre-arranged PoC Group Session or joins a Chat PoC Group Session*".

On receipt of a SIP final response or SIP provisional response to the SIP request, the PoC Client:

- 1. SHALL cache the list of SIP methods that the PoC Server supports if received in the Allow header;
- 2. SHALL cache the contact if received in the Contact header; and,
- 3. MAY present the warning text received in a Warning header to the PoC User, if a Warning header is received.

On receipt of the SIP 200 "OK" response to the initial SIP INVITE request the PoC Client:

- 1. SHALL start the SIP Session timer using the value received in the Session-Expires header according to rules and procedures of [RFC4028], "*Processing a 2xx Response*";
- 2. SHALL use the accepted Media Stream and the connected Media-floor Control Entities until the PoC Session is modified or released;
- 3. MAY present the warning text received in a Warning header to the PoC User, if a Warning header is received; and,
- NOTE 6: The PoC Client can perform any further actions associated with the SIP/IP Core and Access Network outside the scope of this Specification in accordance with the requested priority procedures of the invitation, if the PoC Client included a Resource-Priority header.
- 4. SHOULD inform the PoC Server performing the Controlling PoC Function, as specified in section 6.1.4.4 "User Plane Adaptation", of the achieved QoE Profile, if a QoE Profile was negotiated and if the PoC Client is unable to obtain that negotiated QoE Profile according to the parameters provisioned to the PoC Client, as specified in subclause 5.8 "OoE Profiles".

When NAT traversal is supported by the PoC Client and when the PoC Client is behind NAT generation of SIP requests is done as specified in this subclause and as specified in [sip-outbound].

When the SIP/IP Core corresponds to 3GPP/3GPP2 IMS, the PoC Client SHALL use 3GPP/3GPP2 IMS Session establishment mechanisms according to rules and procedures of [3GPP TS 24.229] / [3GPP2 X.S0013.4] with the clarifications given in this subclause.

#### 6.1.3.1a SDP offer generation

For a PoC Session one or more Media Types MAY be offered. The offered Media Streams MAY be of PoC Speech, Audio, Video and Discrete Media. Media Streams for a PoC Session are offered with an SDP body, each independent Media Stream

of offered Media Type represented by its own media-level section also known as m-line. One PoC Session MAY include one or more Media-floor Control Entities.

When generating an SDP offer for the PoC Session re-join, the PoC Client SHALL compose the SDP offer as in case of PoC Session initiation.

NOTE 1: The PoC Client can determine the Media Types currently used in the PoC Session as specified in subclause 6.1.10 "*PoC Client subscription to the conference state event package*" or the PoC Client can use the same or subset of the Media Types negotiated in the previous PoC Session invitation.

When the PoC Client generates the SDP offer for the SIP Session refresh using SIP re-INVITE request, the PoC Client SHALL offer the currently used Media Streams with used Media Parameters according to rules and procedures of [RFC3264].

When the PoC Client establishes a Pre-established Session, the PoC Client SHALL compose the SDP offer as in case of PoC Session initiation. In the SDP offer, the PoC Client MAY include one or more Media Types and one or more Media-floor Control Entities.

When the PoC Client requests User Plane adaptation, the PoC Client SHALL offer the used Media Streams with modified Media Parameters according to rules and procedures of [RFC3264].

When the PoC Client generates SDP offer for placing media off hold or placing media on hold, the PoC Client SHALL offer the used Media Stream with used Media Parameters according to rules and procedures of [RFC3264].

When the PoC Client offers to add new Media Type to the PoC Session or to connect to a Media Type in the PoC Session, the PoC Client SHALL offer the Media Type according to rules and procedures of [RFC3264].

NOTE 2: The PoC Client is not necessarily authorized to add a Media Type to the existing PoC Session

When the PoC Client offers to disconnect from a Media Type in the PoC Session, the PoC Client SHALL mark the Media Stream as rejected according to rules and procedures of [RFC3264].

The PoC Client MAY offer to add a new MediaType, to connect to a Media Type and to disconnect from a Media Stream in the PoC Session in the same SIP request.

When composing an SDP offer according to rules and procedures of [RFC3264] and [RFC4566] the PoC Client:

 1. SHALL set the IP address of the PoC Client for each offered Media Stream and for each offered Media-floor Control Entity;

NOTE 3: If the PoC Client is behind NAT the IP address and port can be a different IP address and port than the one of the PoC Client depending on NAT traversal method used by SIP/IP Core.

- 2. SHALL include the media-level section for each offered Media Stream consisting of:

a) the port number for the Media Stream selected as specified in [OMA-PoC-UP] "*Port numbers*";b) the codec(s) and Media Parameters;

NOTE 4: The Media Parameters of the Discrete Media are specified in [OMA-PoC-IM].

c) the "a=label" attribute with a unique value as specified in [RFC4574], if the Media Stream is to be connected to a Media-floor Control Entity, except when only PoC Speech with Talk Burst Control Protocol as specified in [OMA-POC-1-UP] is offered;

- d) the "i=" field set to "speech" as specified in subclause 5.10 "*PoC Speech*" when PoC Speech with MBCP is offered.

NOTE 5: PoC Speech Media exists at most once in the SDP offer.

e) the IP address of the PoC Client and port number to be used for RTCP at the PoC Client selected as specified in [OMA-PoC-UP] "*Port numbers*", according to rules and procedures of [RFC3605], if the Media Stream uses the RTCP protocol and other than the default IP address or port number specified by the [RFC3550] is to be used; and,

f) under the media level definition of MSRP, add to "a=accept-types:" SDP attribute any combination of a MIME Type "application/vnd.oma.poc.final-report+xml", "application/vnd.oma.poc.detailed-progress-report+xml", and "application/vnd.oma.poc.optimized-progress-report+xml" if either Discrete Media Transfer Final Report, detailed Discrete Media Transfer Progress Report and optimized Discrete Media Transfer Progress Report respectively, is indicated to be supported.

- NOTE 6: Includes an "a=sendonly" attribute for a media component if the Media Stream is placed on hold as specified in 6.1.4.2 "*PoC Client placing media on hold*".
- 3. SHALL include the media-level section of each offered Media-floor Control Entity, if any Media-floor Control Entity is offered, consisting of:
  - a) the format list field for the Media-floor Control Entity set to "TBCP";
  - b) the port number for Media-floor Control Entity selected as specified in [OMA-PoC-UP] "Port numbers";

c) the "a=floorid:0 mstrm" attribute with value(s) referencing the Media Stream as specified in [RFC4583] intended to be connected to the Media-floor Control Entity except when only PoC Speech with Talk Burst Control Protocol as specified in [OMA-POC-1-UP] is offered; and.

d) optionally TBCP MIME parameters as specified in E.3 "*SDP Extensions*", TBCP MIME parameter "multimedia=1" is included, unless only PoC Speech with Talk Burst Control Protocol is offered;

- 4. SHOULD include a QoE Profile attribute as specified in subclause E.3.2 "*QoE Profile*" with the following value, if QoE Profiles are provisioned to the PoC Client:

a) the value of the Local QoE Profile corresponding to the QoS achieved by the PoC Client for the PoC Session if the SDP offer is used in the modification of a PoC Session.

b) the QoE Profile requested by the PoC User in other case.

When composing an SDP offer, the PoC Client:

- 1. SHALL bind the media-level section that identifies PoC Speech to Media-floor Control Entity, if PoC Speech is offered;
- 2. SHALL bind the media-level section that identifies Video to Media-floor Control Entity, if Video is offered;
- 3. SHALL bind the media-level section that identifies Audio to Media-floor Control Entity, if Audio is offered; and,
- 4. SHALL bind the media-level section that identifies Discrete Media to Media-floor Control Entity, if Discrete Media is offered and bound to the Media-floor Control Entity.

When the SIP/IP Core corresponds to 3GPP/3GPP2 IMS, the PoC Client SHALL use 3GPP/3GPP2 IMS mechanisms according to rules and procedures of [3GPP TS 24.229] / [3GPP2 X.S0013.4] with the clarifications given in this subclause.

#### 6.1.3.2 Using Pre-established Session

#### 6.1.3.2.1 PoC Client initiates a Pre-established Session

When the PoC Client initiates a Pre-established Session the PoC Client:

- 1. SHALL generate an initial SIP INVITE request as specified in subclause 6.1.3.1 "General";
- 2. SHALL set the Request-URI of the SIP INVITE request to the Conference-factory-URI for the PoC service in the Home PoC Network of the PoC User;
- 3. SHALL include a MIME SDP body as an SDP offer as specified in subclause 6.1.3.1a "SDP offer generation";
- 4. SHALL include value 'id' in the Privacy header according to rules and procedures of [RFC3325], if privacy is requested to be used in the automatically answered terminated PoC Sessions;

NOTE 1: The included 'id' value is not valid for an outgoing SIP REFER request when initiating a PoC Session.

- 5. SHALL include the PoC Dispatcher feature tag '+g.poc.dispatcher' in the Contact header, if the PoC Dispatcher capability is supported by the PoC Client and it is enabled by the PoC User; and,
- 6. SHALL send the SIP INVITE request towards the PoC Server according to rules and procedures of the SIP/IP Core.

Upon receiving a SIP 200 "OK" response to the SIP INVITE request the PoC Client:

- 1. SHALL cache the conference URI that identifies the Pre-established Session received in the Contact header;
- 2. SHALL cache the presence of the PoC Dispatcher feature tag '+g.poc.dispatcher' in the Contact header ; and,
- NOTE 2: The presence of the PoC Dispatcher feature tag '+g.poc.dispatcher' in the Contact header of the SIP 200 "OK" response acknowledges to the PoC Client that the Home PoC Server also supports Dispatch PoC Sessions. Therefore, the PoC Dispatcher bits contained in the Additional Indications field of the Connect message are valid.
- 3. SHALL interact with the User Plane as specified in [OMA-PoC-UP] "*PoC Client procedures at Pre-established Session initialization*".

When the SIP/IP Core corresponds to 3GPP/3GPP2 IMS, the PoC Client SHALL use 3GPP/3GPP2 IMS Session establishment mechanisms according to rules and procedures of [3GPP TS 24.229] / [3GPP2 X.S0013.4] with the clarifications given in this subclause.

#### 6.1.3.2.2 PoC Client initiates an Ad-hoc PoC Group Session and 1-1 PoC Session

Upon receiving a request from a PoC User to establish an Ad-hoc PoC Group Session or a 1-1 PoC Session within a Preestablished Session the PoC Client:

- 1. SHALL generate a SIP REFER request according to rules and procedures of [RFC3515];
- 2. SHALL set the Request-URI of the SIP REFER request to the conference URI that identifies the Pre-established Session;
- 3. SHALL include the PoC feature tag '+g.poc.discretemedia' in the Contact header, if Discrete Media is supported and acceptable to the PoC User during the PoC Session, and if it was included in the Pre-established Session;
- 4. SHALL in case of a 1-1 PoC Session either set the Refer-To header of the SIP REFER request to the PoC Address of the Invited PoC User according to rules and procedures of [RFC3515] and continue with the following steps; or continue in the step 5;

a) MAY in case of a 1-1 PoC Session and if the PoC Address is included in the Refer-To header (as specified in the step 3 above) include a URI Usage Type uri-parameter according to subclause E.5.4 "*URI Usage Type uri-parameter*"; and,

b) skip the step 4.

- 5. SHALL modify the SIP REFER request according to rules and procedures of [draft-multiple-refer] with the following clarifications:

a) include in the Refer-To header of the SIP REFER request a URL identifying the body part containing the MIME resource-lists body with the Invited PoC Users;

b) include a MIME resource-lists body according to rules and procedures of [draft-multiple-refer] with the list of the Invited PoC Users and invited Pre-arranged PoC Groups.

The PoC Client MAY, for each URI in the list,

i. set the "copyControl" attribute to 'to', and set the "anonymize" attribute to 'true' if the URI is requested to be anonymous and not to be presented to Invited PoC Users, according to rules and procedures of [draft-URI-list-capacity]; and,

ii. include a URI Usage Type uri-parameter according to subclause E.5.4 "URI Usage Type uri-parameter". and,

c) include option tag 'multiple-refer' to the Require header.

- 6. SHALL include the following according to rules and procedures of [RFC4488], when more than one PoC User is invited:
  - a) the option tag 'norefersub' in the Require header; and,

b) the value 'false' in the Refer-Sub header.

- 7. MAY include the following according to rules and procedures of [RFC4488], when only one PoC User is invited: a) the option tag 'norefersub' in the Require header; and,
  - b) the value 'false' in the Refer-Sub header.
- 8. SHALL include value 'id' in the Privacy header according to rules and procedures of [RFC3325], if anonymity is requested;
- 9. SHALL include in the Refer-To URI a Priv-Answer-Mode header with the value 'Auto' according to rules and procedures of [draft-answermode], in case the PoC User has requested manual answer override;
- 10. SHALL include in the Refer-To URI an Answer-Mode header with the value 'Manual; Require' according to rules and procedures of [draft-answermode], in case the PoC User has requested that Manual Answer Mode be required at the Invited PoC Client;
- 11. SHALL include in the Refer-To URI a Reject-Contact header with the feature tags 'sip.automata' and 'sip.actor' with the value of 'msg-taker' along with 'require' and 'explicit' and another Reject-Contact header the feature tags 'sip.automata' and 'sip.actor' with the value of 'principal' and 'sip.description' with the value "poc recording device" along with 'require' and 'explicit', if the PoC Client doesn't want to be routed to a PoC Box;
- 12. SHALL include in the Refer-To URI an Accept-Contact header the feature tags 'sip.automata' and 'sip.actor' with the value of 'msg-taker' along with 'require' and 'explicit' and another Accept-Contact header the feature tags 'sip.automata' and 'sip.actor' with the value of 'principal' and 'sip.description' with the value "poc recording device" along with 'require' and 'explicit', if the PoC User explicitly requests that only a PoC Box is to accept the invitation;
- 13. SHOULD include a Resource-Priority header according to rules and procedures of [RFC4412], if the QoE Profile assigned to the Pre-established Session is 'Official Government Use' QoE Profile. If included, the value of the Resource-Priority header SHALL be equal to the level of priority assigned to the PoC User, as specified in subclause 5.8 "*QoE Profiles*"; the Resource-Priority header is included as a header of the SIP REFER request as well as a Refer-to uri parameter;
- NOTE 1: When using Pre-established Sessions, QoE Profile assigned to the Pre-established Session is the same than the Local QoE Profile assigned to the PoC User for any established PoC Session.
- 14. MAY include media content in one or more MIME bodies as specified in [RFC2046] with a total size equal to or less than the maximum size indicated in "INCLUDED-MEDIA-CONTENT-SIZE";
- NOTE 2: If "INCLUDED-MEDIA-CONTENT-SIZE" is not provisioned or if "INCLUDED-MEDIA-CONTENT-SIZE" is provisioned and set to zero, a MIME body with a Media Type specified in [RFC2046] can not be included.
- 15. MAY include text content in Subject header in the URI of the Refer-To header according to rules and procedures of [RFC3261] with a total size equal to or less than the maximum size indicated in "INCLUDED-TEXT-CONTENT-SIZE";
- NOTE 3: If "INCLUDED-TEXT-CONTENT-SIZE" is not provisioned or if "INCLUDED-TEXT-CONTENT-SIZE" is provisioned and set to zero text content as specified in [RFC3261] can not be included.
- 16. MAY include a reference to media content in the Alert-Info header or in the Call-Info header or both in the URI of the Refer-To header according to rules and procedures in [RFC3261]; and,
- 17. SHALL send the SIP REFER request towards the PoC Server within the SIP dialog of the Pre-established Session according to rules and procedures of the SIP/IP Core.
- NOTE 4: If PoC User wants to cancel the PoC Session initiation, the PoC Client can send SIP BYE request and release the Pre-established Session as specified in subclause 6.1.3.2.4 "*PoC Client releases a Pre-established Session*" and re-establish the Pre-established Session as specified in 6.1.3.2.1 "*PoC Client initiates a Pre-established Session*".

Upon receiving a SIP 2xx final response to the SIP REFER request the PoC Client SHALL interact with User Plane as specified in [OMA-PoC-UP] "PoC Client procedures at PoC Session initialization".

Upon receiving an incoming SIP NOTIFY request that is part of the same dialog as the previously sent SIP REFER request the PoC Client:

- 1. SHALL handle the request according to rules and procedures of [RFC3515] and [RFC3265];
- 2. MAY display information to the PoC User based on the information in the SIP NOTIFY body; and,
- NOTE 5: The PoC Server does not send any SIP NOTIFY request in case the value 'false' was included in the Refer-Sub header of the SIP REFER request.
- 3. SHOULD inform the PoC Server performing the Controlling PoC Function, as specified in section 6.1.4.4 "*User Plane Adaptation*" of the achieved QoE Profile if a QoE Profile was negotiated and if the PoC Client is unable to obtain that negotiated QoE Profile according to the parameters provisioned to the PoC Client, as specified in subclause 5.8 "*QoE Profiles*".

In addition to this, the PoC Client MAY subscribe to the conference state event package as specified in subclause 6.1.10 *"PoC Client subscription to the conference state event package"*.

When the SIP/IP Core corresponds to 3GPP/3GPP2 IMS, the PoC Client SHALL use 3GPP/3GPP2 IMS mechanisms according to rules and procedures of [3GPP TS 24.229] / [3GPP2 X.S0013.4] with the clarifications given in this subclause.

# 6.1.3.2.3 PoC Client initiates a Pre-arranged PoC Group Session or joins a Chat PoC Group Session

Upon receiving a request from a PoC User to establish a Pre-arranged or Chat PoC Group Session within the Pre-established Session the PoC Client:

- 1. SHALL generate a SIP REFER request according to rules and procedures of [RFC3515];
- 2. SHALL set the Request URI of the SIP REFER request to the conference URI that identifies the Pre-established Session;
- 3. SHALL include the PoC feature tag '+g.poc.discretemedia' in the Contact header, if Discrete Media is supported and acceptable to the PoC User during the PoC Session, and if it was included in the Pre-established Session;
- 4. SHALL set the Refer-To header of the SIP REFER request to the URI of the Pre-arranged PoC Group or Chat PoC Group according to rules and procedures of [RFC3515] and include Session Type uri-parameter "session=prearranged" or "session=chat", respectively as specified in E.5.1 "Session Type uri-parameter";
- 5. SHALL, if the PoC Dispatcher capability is supported and if the PoC User requested to initiate a Dispatch PoC Session as PoC Dispatcher, proceed as specified in subclause 6.1.3.2.3.1 "*Dispatch PoC Session initiation as PoC Dispatcher*" before continuing with the rest of the steps;
- 6. MAY include the following according to rules and procedures of [RFC4488]:
  - a) the option tag 'norefersub' in the Require header; and,
  - b) the value 'false' in the Refer-Sub header.
- 7. SHALL include in the Refer-To URI a Priv-Answer-Mode header with the value 'Auto' according to rules and procedures of [draft-answermode], in case the PoC User has requested manual answer override;
- 8. SHALL include in the Refer-To URI an Answer-Mode header with the value 'Manual; Require' according to rules and procedures of [draft-answermode], in case the PoC User has requested that Manual Answer Mode be required at the Invited PoC Client;
- 9. SHALL include in the Refer-To URI a Reject-Contact header with the feature tags 'sip.automata' and 'sip.actor' with the value of 'msg-taker' along with 'require' and 'explicit' and in another Reject-Contact header the feature tags 'sip.automata' and 'sip.actor' with the value of 'principal' and 'sip.description' with the value "poc recording device" along with 'require' and 'explicit' if the PoC Client doesn't want to be routed to a PoC Box;
- 10. SHALL include in the Refer-To URI in an Accept-Contact header the feature tags 'sip.automata' and 'sip.actor' with the value of 'msg-taker' along with 'require' and 'explicit' and in another Accept-Contact header the feature tags 'sip.automata' and 'sip.actor' with the value of 'principal' and 'sip.description' with the value "poc recording device" along with 'require' and 'explicit' if the PoC User explicitly requests that only a PoC Box is to accept the invitation;
- 11. SHALL include value 'id' in the Privacy header according to rules and procedures of [RFC3325], if anonymity is requested;

- 12. SHOULD include a Resource-Priority header according to rules and procedures of [RFC4412], if the QoE Profile assigned to the Pre-established Session is 'Official Government Use' QoE Profile. If included, the value of the Resource-Priority header SHALL be equal to the level of priority assigned to the PoC User, as specified in subclause 5.8 "*QoE Profiles*"; the Resource-Priority header is included as a header of the SIP REFER request as well as a Refer-to URI parameter;
- 13. MAY include media content in one or more MIME bodies as specified in [RFC2046] with a total size equal to or less than the maximum size indicated in "INCLUDED-MEDIA-CONTENT-SIZE";
- NOTE 1: If "INCLUDED-MEDIA-CONTENT-SIZE" is not provisioned or if "INCLUDED-MEDIA-CONTENT-SIZE" is provisioned and set to zero, a MIME body with a Media Type specified in [RFC2046] can not be included.
- 14. MAY include text content in Subject header in the URI of the Refer-To header according to rules and procedures of [RFC3261] with a total size equal to or less than the maximum size indicated in "INCLUDED-TEXT-CONTENT-SIZE";
- NOTE 2: If "INCLUDED-TEXT-CONTENT-SIZE" is not provisioned or if "INCLUDED-TEXT-CONTENT-SIZE" is provisioned and set to zero text content as specified in [RFC3261] can not be included.
- 15. MAY include a reference to media content in the Alert-Info header or in the Call-Info header or both in the URI of the Refer-To header according to rules and procedures of [RFC3261]; and,

NOTE 3: Included media content is not applicable, when establishing a Chat PoC Group Session.

- 16. SHALL send the SIP REFER request towards the PoC Server within the SIP dialog of the Pre-established Session according to rules and procedures of the SIP/IP Core.

Upon receiving a SIP 2xx final response to the SIP REFER request the PoC Client SHALL interact with the User Plane as specified in [OMA-PoC-UP] "PoC Client procedures at PoC Session initialization".

NOTE 4: If PoC User wants to cancel the PoC Session initiation, the PoC Client can send SIP BYE request and release the Pre-established Session as specified in subclause 6.1.3.2.4 "*PoC Client releases a Pre-established Session*" and re-establish the Pre-established Session as specified in 6.1.3.2.1 "*PoC Client initiates a Pre-established Session*".

Upon receiving an incoming SIP NOTIFY request that is part of the same dialog as the previously sent SIP REFER request the PoC Client:

- 1. SHALL handle the request according to rules and procedures of [RFC3515] and [RFC3265];
- 2. MAY display information to the PoC User based on the information in the SIP NOTIFY body; and,
- 3. SHOULD inform the PoC Server performing the Controlling PoC Function, as specified in section 6.1.4.4 "*User Plane Adaptation*" of the achieved QoE Profile if a QoE Profile was negotiated and if the PoC Client is unable to obtain that negotiated QoE Profile according to the parameters provisioned to the PoC Client, as specified in subclause 5.8 "*QoE Profiles*".

In addition to this, the PoC Client MAY subscribe to the conference state event package as specified in subclause 6.1.10 "PoC Client subscription to the conference state event package".

When the SIP/IP Core corresponds to 3GPP/3GPP2 IMS, the PoC Client SHALL use 3GPP/3GPP2 IMS mechanisms according to rules and procedures of [3GPP TS 24.229] / [3GPP2 X.PS0013.4] with the clarifications given in this subclause.

#### 6.1.3.2.3.1. Dispatch PoC Session initiation as PoC Dispatcher

If the PoC Dispatcher capability is supported and when the following procedures are required in order to establish a Dispatch PoC Session as PoC Dispatcher, as specified in subclause 6.1.3.2.3 "*PoC Client initiates a Pre-arranged PoC Group Session or joins a Chat PoC Group Session*", the PoC Client:

- 1. SHALL, in case the PoC User has requested a PoC Session with the entire Dispatch PoC Group, add the Dispatch Type uri-parameter "dispatch=entire-group" to the Refer-To URI, as specified in E.5.2 "*Dispatch Type uri-parameter*";

2. SHALL, in case the PoC User has requested a PoC Session with a subset of the Dispatch PoC Group:
 a) add the Dispatch Type uri-parameter "dispatch=sub-group" to the Refer-To URI as specified in E.5.2

a) add the Dispatch Type uri-parameter "dispatch=sub-group" to the Refer-To URI as specified in E.5.2 "Dispatch Type uri-parameter";

b) include a Content-Type header with the value "application/resource-lists+xml" or with value "multipart/mixed" as specified in [RFC2046]; and,

c) include a MIME resource-lists body with the list of the Invited PoC Users.

- NOTE: The syntax of the Refer-To header is such that the Home PoC Server places the MIME URI-list into the body of the SIP INVITE request, targeting the Dispatch PoC Group, that results from the SIP REFER request.
- 3. SHALL include the PoC Dispatcher feature tag '+g.poc.dispatcher' in the Contact header of the SIP REFER request.

When the SIP/IP Core corresponds to 3GPP/3GPP2 IMS, the PoC Client SHALL use 3GPP/3GPP2 IMS mechanisms according to rules and procedures of [3GPP TS 24.229] / [3GPP2 X.S0013.4] with the clarifications given in this subclause.

#### 6.1.3.2.4 PoC Client releases a Pre-established Session

When a PoC Client needs to release a Pre-established Session as created in subclause 6.1.3.2.1"*PoC Client initiates a Pre-established Session*", the PoC Client:

- 1. SHALL generate a SIP BYE request according to rules and procedures of [RFC3261];
- 2. SHALL interact with the User Plane as specified in [OMA-PoC-UP] "PoC Client procedures at Pre-established Session release";
- 3. SHALL set the Request-URI of the SIP BYE request to the conference URI that identifies the Pre-established Session;
- 4. SHALL include value 'id' in the Privacy header according to rules and procedures of [RFC3325], if anonymity is requested;
- 5. SHOULD include a Resource-Priority header according to rules and procedures of [RFC4412], if the QoE Profile assigned to the Pre-established Session is 'Official Government Use 'QoE Profile. If included, the value of the Resource-Priority header SHALL be equal to the level of priority assigned to the PoC User, as specified in subclause 5.8 "*QoE Profiles*"; and,
- 6. SHALL send the SIP BYE request towards the PoC Server within the SIP dialog of the Pre-established Session according to rules and procedures of the SIP/IP Core.

When the SIP/IP Core corresponds to 3GPP/3GPP2 IMS, the PoC Client SHALL use 3GPP/3GPP2 IMS mechanisms according to rules and procedures of [3GPP TS 24.229] / [3GPP2 X.S0013.4] with the clarifications given in this subclause.

#### 6.1.3.3 Establishment of an On-demand Session

#### 6.1.3.3.1 PoC Client initiates an Ad-hoc PoC Group Session and 1-1 PoC Session

Upon receiving a request from a PoC User to establish an Ad-hoc PoC Group Session or a 1-1 PoC Session the PoC Client:

- 1. SHALL generate an initial SIP INVITE request as specified in subclause 6.1.3.1 "General";
- 2. SHALL set the Request-URI of the SIP INVITE request to the Conference-factory-URI for the PoC service in the Home PoC Network of the PoC User;
- 3. SHALL insert in the SIP INVITE request a Content-Type header with multipart/mixed as specified in [RFC2046];
- 4. SHALL include in the SIP INVITE request a MIME SDP body as an SDP offer as specified in subclause 6.1.3.1a "SDP offer generation";
- 5. SHALL insert in the SIP INVITE request a MIME resource-lists body with the PoC Address(es) of the Invited PoC User(s) and PoC Group Identities of the invited Pre-arranged PoC Group(s) according to rules and procedures of [draft-URI-list];
- 6. SHALL, for each URI in the MIME resource-lists body, set the "copyControl" attribute to 'to', and set the "anonymize" attribute to 'true' if the URI is requested to be anonymous and not to be presented to Invited PoC Users, according to rules and procedures of [draft-URI-list-capacity];

- 7. MAY, for each URI in the MIME resource-lists body, include a URI Usage Type uri-parameter according to subclause E.5.4 " URI Usage Type uri-parameter".
- 7. SHALL include a Reject-Contact header with the feature tags 'sip.automata' and 'sip.actor' with the value of 'msgtaker' along with 'require' and 'explicit' and in another Reject-Contact header the feature tags 'sip.automata' and 'sip.actor' with the value of 'principal' and 'sip.description' with the value "poc recording device" along with 'require' and 'explicit' if the PoC Client doesn't want to be routed to a PoC Box;
- 9. SHALL include in an Accept-Contact header the feature tags 'sip.automata' and 'sip.actor' with the value of 'msgtaker' along with 'require' and 'explicit' and in another Accept-Contact header the feature tags 'sip.automata' and 'sip.actor' with the value of 'principal' and 'sip.description' with the value "poc recording device" along with 'require' and 'explicit' if the PoC User explicitly requests that only a PoC Box is to accept the invitation;
- 10. SHALL include in the SIP INVITE request a Priv-Answer-Mode header with the value 'Auto' according to rules and procedures of [draft-answermode], in case the PoC User has requested manual answer override;
- 11. SHALL include in the SIP INVITE request an Answer-Mode header with the value 'Manual;Require' according to rules and procedures of [draft-answermode], in case the PoC User has requested that Manual Answer Mode be required at the Invited PoC Client;
- 12. SHALL include value 'id' in the Privacy header according to rules and procedures of [RFC3325], if anonymity is requested; and,
- 13. SHALL send the SIP INVITE request towards the PoC Server according to rules and procedures of the SIP/IP Core.

On receiving a SIP 180 "Ringing" response to the SIP INVITE request the PoC Client:

- 1. SHALL cache the list of supported SIP methods if received in the Allow header;
- 2. SHALL cache the PoC Session Identity if received in the Contact header; and,
- 3. MAY indicate the progress of the PoC Session establishment to the Inviting PoC User.

On receiving a SIP 200 "OK" response to the SIP INVITE request the PoC Client:

- 1. SHALL cache the list of supported SIP methods if received in the Allow header;
- 2. SHALL cache the PoC Session Identity if received in the Contact header;
- 3. MAY notify the Media Burst Control Scheme to the PoC User if received the indication of Media Burst Control Scheme;
- 4. SHALL notify the PoC User that the PoC Session has been established with a PoC Box if the Contact header contains the feature tags 'sip.automata'; and either
  - a) the feature tag 'sip.actor' with the value 'msg-taker'; or,

b) the feature tag 'sip.actor' with the value 'principal' and the feature tag 'sip.description' with the value "poc recording device";

- 5. MAY notify the PoC User that the PoC Session has been established with a UE PoC Box if the Contact header contains the feature tags 'sip.actor' with the value 'principal' and 'sip.description' with the value "poc recording device" along with the feature tag 'sip.automata';
- 6. SHALL interact with the User Plane as specified in [OMA-PoC-UP] "PoC Client procedures at PoC Session initialization"; and,
- 7. MAY notify the answer state to the PoC User (i.e. "Unconfirmed" or "Confirmed") if received in the P-Answer-State header in the response.
- NOTE: According to [draft-URI-list] the received 200 "OK" means that the conference was created successfully, that the client that generated the SIP INVITE request is in the conference, and that the server understood the URI-list. If the client wishes to obtain information about the status of other users in the conference it uses general conference mechanisms, such as the conference state event package.

In addition to this, the PoC Client MAY subscribe to the conference state event package as specified in subclause 6.1.10 "*PoC Client subscription to the conference state event package*".

When the SIP/IP Core corresponds to 3GPP/3GPP2 IMS, the PoC Client SHALL use 3GPP/3GPP2 IMS Session establishment mechanisms according to rules and procedures of [3GPP TS 24.229] / [3GPP2 X.S0013.4] with the clarifications given in this subclause.

# 6.1.3.3.2 PoC Client initiates a Pre-arranged PoC Group Session or joins a Chat PoC Group Session

Upon receiving a request from a PoC User to establish a PoC Group Session using a PoC Group Identity, identifying a Prearranged PoC Group or a Chat PoC Group the PoC Client:

- 1. SHALL generate an initial SIP INVITE request as specified in subclause 6.1.3.1 "General";
- 2. SHALL set the Request-URI of the SIP INVITE request to the PoC Group Identity identifying the PoC Group;
- 3. SHALL include a Reject-Contact header with the feature tags 'sip.automata' and 'sip.actor' with the value of 'msgtaker' along with 'require' and 'explicit' and in another Reject-Contact header the feature tags 'sip.automata' and 'sip.actor' with the value of 'principal' and 'sip.description' with the value "poc recording device" along with 'require' and 'explicit' if the PoC Client doesn't want to be routed to a PoC Box;
- 4. SHALL include in an Accept-Contact header the feature tags 'sip.automata' and 'sip.actor' with the value of 'msgtaker' along with 'require' and 'explicit' and in another Accept-Contact header the feature tags 'sip.automata' and 'sip.actor' with the value of 'principal' and 'sip.description' with the value "poc recording device" along with 'require' and 'explicit' if the PoC User explicitly requests that only a PoC Box is to accept the invitation;
- 5. MAY include in the Request-URI Session Type uri-parameter "session=prearranged" or "session=chat" respectively as specified in E.5.1 "*Session Type uri-parameter*";
- NOTE 1: The inclusion of the Session Type uri-parameter in the Request-URI in case of the On-demand Sessions is not mandatory, as it is not needed by the PoC Server for further processing by the Controlling PoC Function. In case the Session Type uri-parameter is included, the Controlling PoC Function checks whether it is set correctly.
- 6. SHALL include in the SIP INVITE request a MIME SDP body as an SDP offer as specified in subclause 6.1.3.1a "SDP offer generation";
- 7. SHALL include in the SIP INVITE request a Priv-Answer-Mode header with the value 'Auto' according to rules and procedures of [draft-answermode], in case the PoC User has requested manual answer override;

NOTE 2: The PoC Server performing the Controlling PoC Function will ignore the manual answer override indication in case the PoC Group Identify identifies a Chat PoC Group.

- 8. SHALL include in the SIP INVITE request an Answer-Mode header with the value 'Manual;Require' according to rules and procedures of [draft-answermode], in case the PoC User has requested that Manual Answer Mode be required at the Invited PoC Client;
- 9. SHALL include value 'id' in the Privacy header according to rules and procedures of [RFC3325], if anonymity is requested;
- NOTE 3: If anonymity is not allowed for the PoC Group indicated with the Request-URI of the SIP INVITE request based on rules specified in the [OMA-PoC-Document-Mgmt] the PoC Session will not be allowed by the PoC Server hosting the PoC Group.
- 10. SHALL, if PoC Dispatcher capability is supported and if the PoC User requested to initiate a Dispatch PoC Session as PoC Dispatcher, proceed as specified in subclause 6.1.3.3.2.1 "*Dispatch PoC Session initiation as PoC Dispatcher*" before continuing with the rest of the steps; and,
- 11. SHALL send the SIP INVITE request towards the PoC Server according to rules and procedures of the SIP/IP Core.

On receiving a SIP 180 "Ringing" response to the SIP INVITE request the PoC Client:

- 1. SHALL cache the list of supported SIP methods if received in the Allow header;
- 2. SHALL cache the PoC Session Identity if received in the Contact header;
- 3. MAY indicate the progress of the PoC Session establishment to the Inviting PoC User; and,

- 4. SHALL, if the PoC Dispatcher or PoC Fleet Member capability is supported, notify the presence and value of the Dispatch Type uri-parameter in the Contact header or in the Authenticated Originator's PoC Address to the Inviting PoC User.

On receiving a SIP 200 "OK" response to the SIP INVITE request, the PoC Client:

- 1. SHALL cache the list of supported SIP methods if received in the Allow header;
- 2. SHALL cache the PoC Session Identity received in the Contact header;
- 3. MAY notify the Media Burst Control Scheme to the PoC User if received the indication of Media Burst Control Scheme;
- 4. SHALL notify the PoC User that the PoC Session has been established with a PoC Box if the Contact header contains the feature tag 'sip.automata'; and either:
  - a) the feature tag 'sip.actor' with the value 'msg-taker'; or,

b) the feature tag 'sip.actor' with the value 'principal' and the feature tag 'sip.description' with the value "poc recording device"

- 5. MAY notify the PoC User that the PoC Session has been established with a UE PoC Box if the Contact header contains the feature tag 'sip.actor' with the value 'principal' and 'sip.description' with the value "poc recording device" along with the feature tag 'sip.automata';
- 6. SHALL interact with the User Plane as specified in [OMA-PoC-UP] "*PoC Client procedures at PoC Session initialization*";
- 7. MAY notify the answer state to the PoC User (i.e. "Unconfirmed" or "Confirmed") if received in the P-Answer-State header in the response, and,
- 8. SHALL, if the PoC Dispatcher or PoC Fleet Member capability is supported, notify the presence and value of the Dispatch Type uri-parameter in the Contact header or in the Authenticated Originator's PoC Address to the Inviting PoC User.

In addition to this, the PoC Client MAY subscribe to the conference state event package as specified in subclause 6.1.10 "PoC Client Subscription to the conference state event package".

When the SIP/IP Core corresponds to 3GPP/3GPP2 IMS, the PoC Client SHALL use 3GPP/3GPP2 IMS Session establishment mechanisms according to rules and procedures of [3GPP TS 24.229] / [3GPP2 X.S0013.4] with the clarifications given in this subclause.

#### 6.1.3.3.2.1. Dispatch PoC Session initiation as PoC Dispatcher

If the PoC Dispatcher capability is supported and when the following procedures are required in order to establish a Dispatch PoC Session as PoC Dispatcher, as specified in subclause 6.1.3.3.2 "*PoC Client initiates a Pre-arranged PoC Group Session or joins a Chat PoC Group Session*", the PoC Client:

- 1. SHALL include in the SIP INVITE request the PoC Dispatcher feature tag '+g.poc.dispatcher' in the Contact header according to rules and procedures of [RFC3840];
- 2. SHALL, in case the PoC User has requested a PoC Session with the entire Dispatch PoC Group, include in the Request-URI Dispatch Type uri-parameter "dispatch=entire-group"; and,
- 3. SHALL, in case the PoC User has requested a PoC Session with a sub-set of the Dispatch PoC Group:

a) include in the Request-URI Dispatch Type uri-parameter "dispatch=sub-group";

b) insert in the SIP INVITE request a Content-Type header with the value "multipart/mixed" as specified in [RFC2046]; and,

c) insert in the SIP INVITE request a MIME resource-lists body with the PoC Address(es) of the Invited PoC User(s) according to rules and procedures of [draft-URI-list].

When the SIP/IP Core corresponds to 3GPP/3GPP2 IMS, the PoC Client SHALL use 3GPP/3GPP2 IMS mechanisms according to rules and procedures of [3GPP TS 24.229] / [3GPP2 X.S0013.4] with the clarifications given in this subclause.

## 6.1.4 PoC Client PoC Session modification

#### 6.1.4.1 General

NOTE 1: This subclause provides common procedures for other subclauses and is not meant to be applied unless referenced.

The PoC Client SHALL generate either a SIP UPDATE request according to rules and procedures of [RFC3311] or a SIP re-INVITE request according to rules and procedures of [RFC3261]. A SIP UPDATE request MAY be used only if the PoC Server has indicated support for the SIP UPDATE method.

NOTE 2: The use of the option tag 'precondition', as specified in [RFC3312], and the option tag '100rel', as specified in [RFC3262], is not defined for the POC-1 reference point.

When NAT traversal is supported by the PoC Client and when the PoC Client is behind NAT generation of SIP requests is done as specified in this subclause and as specified in [sip-outbound].

When the SIP/IP Core corresponds to 3GPP/3GPP2 IMS, the PoC Client SHALL use 3GPP/3GPP2 IMS Session mechanisms according to rules and procedures of [3GPP TS 24.229] / [3GPP2 X.S0013.4] with the clarifications given in this subclause.

#### 6.1.4.2 PoC Client placing media on hold

This subclause describes the optional procedures that the PoC Client SHALL use when placing a media component on hold.

When the PoC Client sets a media component on hold the PoC Client:

- 1. SHALL generate SIP UPDATE request or a SIP re-INVITE request as specified in subclause 6.1.4.1 "General";
- 2. SHALL include in the SIP request a MIME SDP body as an SDP offer as specified in subclause 6.1.3.1a "SDP offer generation" with the modified capabilities;
- 3. SHALL include an "a=sendonly" attribute in the SDP offer for a media component which is placed on hold;
- 4. SHOULD include a Resource-Priority header according to rules and procedures of [RFC4412], if the Local QoE Profile assigned to the PoC User for the on-going PoC Session is 'Official Government Use'. If included, the value of the Resource-Priority header SHALL be equal to the level of priority assigned to the PoC User, as specified in subclause 5.8 "*QoE Profiles*"; and,
- 5. SHALL send the SIP request towards the PoC Server according to rules and procedures of the SIP/IP Core.

On receipt of the SIP 200 "OK" response the PoC Client:

- 1. SHALL interact with the User Plane as specified in [OMA-PoC-UP] "Media on and off hold"; and,
- 2. SHALL start to use the Media Parameters received in the MIME SDP body.
- NOTE: If a SIP 200 "OK" response is not received the PoC Client continues to use the previously agreed Media Parameters.

When the SIP/IP Core corresponds to 3GPP/3GPP2 IMS, the PoC Client SHALL use 3GPP/3GPP2 IMS session mechanisms according to rules and procedures of [3GPP TS 24.229] / [3GPP2 X.S0013.4] with the clarifications given in this subclause.

#### 6.1.4.3 PoC Client placing media off hold

This subclause describes the procedures that the PoC Client SHALL use when re-activating a media component that had been on hold.

When the PoC Client activates a media component, the PoC Client:

- 1. SHALL generate a SIP UPDATE request or a SIP re-INVITE request as specified in subclause 6.1.4.1 "General";

- 2. SHALL include in the SIP request a MIME SDP body as an SDP offer as specified in subclause 6.1.3.1a "SDP offer generation" with the modified capabilities;
- 3. SHALL include an "a=sendrecv" attribute in the SDP offer for a media component which is activated again;
- 4. SHOULD include a Resource-Priority header according to rules and procedures of [RFC4412], if the Local QoE Profile assigned to the PoC User for the on-going PoC Session is 'Official Government Use'. If included, the value of the Resource-Priority header SHALL be equal to the level of priority assigned to the PoC User, as specified in subclause 5.8 "*QoE Profiles*"; and,
- 5. SHALL send the SIP request towards the PoC Server according to rules and procedures of the SIP/IP Core.

On receipt of the SIP 200 "OK" response the PoC Client:

- 1. SHALL interact with the User Plane as specified in [OMA-PoC-UP] "Media on and off hold"; and,
- 2. SHALL start to use the Media Parameters received in the MIME SDP body.
- NOTE: If a SIP 200 "OK" response is not received the PoC Client continueS to use the previously agreed Media Parameters.

When the SIP/IP Core corresponds to 3GPP/3GPP2 IMS, the PoC Client SHALL use 3GPP/3GPP2 IMS session mechanisms according to rules and procedures of [3GPP TS 24.229] / [3GPP2 X.S0013.4] with the clarifications given in this subclause.

#### 6.1.4.4 User Plane adaptation

This subclause describes the optional procedures that the PoC Client SHALL use when initiating User Plane adaptation during an ongoing PoC Session.

When initiating User Plane adaptation the PoC Client:

- 1. SHALL generate a SIP UPDATE request or a SIP re-INVITE request as specified in subclause 6.1.4.1 "General";
- 2. SHALL include in the SIP request a MIME SDP body as an SDP offer as specified in subclause 6.1.3.1a "SDP offer generation" with the modified Media Parameters;
- 3. SHOULD include a Resource-Priority header according to rules and procedures of [RFC4412], if the Local QoE Profile assigned to the PoC User for the on-going PoC Session is 'Official Government Use'. If included, the value of the Resource-Priority header SHALL be equal to the level of priority assigned to the PoC User, as specified in subclause 5.8 "*QoE Profiles*"; and,
- 4. SHALL send the SIP request towards the PoC Server according to rules and procedures of the SIP/IP Core.

On receipt of the SIP 200 "OK" response the PoC Client:

- 1. SHALL interact with the User Plane as specified in [OMA-PoC-UP] "User Plane adaptation"; and,
- 2. SHALL start to use the Media Parameters received in the MIME SDP body.
- NOTE: If a SIP 200 "OK" response is not received the PoC Client continues to use the previously agreed Media Parameters.

When the SIP/IP Core corresponds to 3GPP/3GPP2 IMS, the PoC Client SHALL use 3GPP/3GPP2 IMS Session mechanisms according to rules and procedures of [3GPP TS 24.229] / [3GPP2 X.S0013.4] with the clarifications given in this subclause.

#### 6.1.4.5 SIP Session refresh

Prior to the expiry of the SIP Session timer the PoC Client:

- 1. SHALL generate either a SIP UPDATE request or a SIP re-INVITE request as specified in subclause 6.1.4.1 "General". It is RECOMMENDED that SIP UPDATE request be used instead of a SIP re-INVITE request if supported by PoC Client and PoC Server;
- 2. SHOULD include the Session-Expires header according to rules and procedures of [RFC4028], "*Generating Subsequent Session Refresh Requests*". It is RECOMMENDED that the refresher parameter is set to 'uac'.
- 3. SHALL include option tag 'timer' in the Supported header;

- 4. SHALL include in the SIP re-INVITE request a MIME SDP body as an SDP offer as specified in subclause 6.1.3.1a *"SDP offer generation"*, if SIP re-INVITE request is used;
- 5. SHOULD include a Resource-Priority header according to rules and procedures of [RFC4412], if the Local QoE Profile assigned to the PoC User for the on-going PoC Session is 'Official Government Use'. If included, the value of the Resource-Priority header SHALL be equal to the level of priority assigned to the PoC User, as specified in subclause 5.8 "*QoE Profiles*"; and,
- 6. SHALL send the SIP request towards the PoC Server according to rules and procedures of the SIP/IP Core.

On receipt of the SIP 200 "OK" response the PoC Client:

- 1. SHALL interact with the User Plane as specified in [OMA-PoC-UP] "User Plane adaptation", if SIP re-INVITE was used and there are changes in the SDP answer in comparison to the previously received SDP body.

When the SIP/IP Core corresponds to 3GPP/3GPP2 IMS, the PoC Client SHALL use 3GPP/3GPP2 IMS Session refresh mechanisms according to rules and procedures of [3GPP TS 24.229] / [3GPP2 X.S0013.4] with the clarifications given in this subclause.

#### 6.1.4.6 Adding and disconnecting from Media Stream

This subclause describes the procedures that the PoC Client uses when the PoC Client attempts to add a new Media Stream to an existing PoC Session, to connect to a Media Stream that is used in the PoC Session to disconnect from a Media Stream that is currently used by the PoC Client in the PoC Session, to change the Media-floor Control Entity binding of an used Media or combination of these.

NOTE 1: To avoid removing the Media Type from all the Participants the PoC Client authorized to remove the Media Type can put the Media Stream on hold instead of disconnecting from the Media Stream.

When the PoC User requests to add a Media Stream, to connect to a Media Stream or to disconnect from a Media Stream, the PoC Client:

- 1. MAY generate a SIP UPDATE request according to rules and procedures of [RFC3311], if the PoC Client supports the SIP UPDATE request and if
  - a) the PoC Server performing the Participating PoC Function has indicated support for the SIP UPDATE method;

b) the offered Media Streams and the offered Media-floor Control Entities are used in the PoC Session by the PoC Client; and,

c) the offered Media-floor Control Entity binding of each Media Stream used and offered is the same as used; and SHALL generate a SIP re-INVITE request according to rules and procedures of [RFC3261], if the SIP UPDATE request is not generated;

- 2. SHALL include in the SIP request a MIME SDP body as an SDP offer as specified in subclause 6.1.3.1a "SDP offer generation";
- 3. SHOULD include a Resource-Priority header according to rules and procedures of [RFC4412], if the Local QoE Profile assigned to the PoC User for the on-going PoC Session is 'Official Government Use'. If included, the value of the Resource-Priority header SHALL be equal to the level of priority assigned to the PoC User, as specified in subclause 5.8 "*QoE Profiles*";
- 4. SHALL interact with the User Plane as specified [OMA-PoC-UP] "*PoC Client procedures when disconnecting from a Media Type*" if removing a Media-floor Control Entity or if changing the Media-floor Control Entity bindings or if disconnecting from an existing Media Type; and,
- 5. SHALL send the SIP request towards the PoC Server according to rules and procedures of the SIP/IP Core.

On receipt of the SIP 200 "OK" response the PoC Client:

- 1. SHALL interact with User Plane as specified in [OMA-PoC-UP] "User Plane adaptation", if there is change in Media Parameters, Media formats or codecs in the received SDP answer, compared to those previously agreed SDP;
- 2. SHALL interact with User Plane as specified in [OMA-PoC-UP] "PoC Client procedures when disconnecting from a Media Type", if there is a Media Stream, that is currently used in the PoC Session, marked as rejected in the

received SDP answer or if the current Media-floor Control Entity binding of a Media used by the PoC Client and accepted in the received SDP answer is not the same as in the received SDP answer; and,

- 3. SHALL interact with User Plane as specified in [OMA-PoC-UP] "*PoC Client procedures when connecting to a Media Type*", if there is a Media Stream accepted in the received SDP answer, that is not currently used by the Participant in the PoC Session or if the current Media-floor Control Entity binding of a Media used by the PoC Client and accepted in the received SDP answer is not the same as in the received SDP answer.
- NOTE 2: The PoC Client keeps resources for previously agreed Media Stream, Media-floor Control Entities, Media Parameters and codecs until it receives a SIP 200 "OK" response.

When the SIP/IP Core corresponds to 3GPP/3GPP2 IMS, the PoC Client SHALL use 3GPP/3GPP2 IMS session mechanisms according to rules and procedures of [3GPP TS 24.229] / [3GPP2 X.S0013.4] with the clarifications given in this subclause.

#### 6.1.4.7 Enabling and disabling the Discrete Media Transfer Progress Report and the Final Report

This subclause describes the procedures that the PoC Client SHALL use when the PoC Client wishes to enable or disable the Discrete Media Transfer Final Report, detailed Discrete Media Transfer Progress Report, optimized Discrete Media Transfer Progress Report in the ongoing PoC Session, if the PoC Client supports these features.

When enabling or disabling the Discrete Media Transfer Final Report, detailed Discrete Media Transfer Progress Report or optimized Discrete Media Transfer Progress Report, if the PoC Client supports these features, the PoC Client:

- 1. SHALL generate a SIP UPDATE request or a SIP re-INVITE request as specified in subclause 6.1.4.1 "General";
- 2. SHALL include in the SIP request a MIME SDP body as an SDP offer as specified in subclause 6.1.3.1a "SDP offer generation" with the modified Media Parameters;
- NOTE: The enabling of Discrete Media Transfer Final Report, detailed Discrete Media Transfer Progress Report or optimized Discrete Media Transfer Progress Report for a Discrete Media is indicated by including MIME types "application/vnd.oma.poc.final-report+xml", "application/vnd.oma.poc.detailed-progress-report+xml" or "application/vnd.oma.poc.optimized-progress-report+xml" into the "a=accept-types:" SDP attribute of the Discrete Media.
- 3. SHOULD include a Resource-Priority header according to rules and procedures of [RFC4412], if the Local QoE Profile assigned to the PoC User within the on-going PoC Session is 'Official Government Use'. If included, the value of the Resource-Priority header SHALL be equal to the level assigned to the PoC User, as specified in subclause 5.8 "*QoE Profiles*"; and,
- 4. SHALL send the SIP request towards the PoC Server according to rules and procedures of the SIP/IP Core.

On receipt of the SIP 200 "OK" response the PoC Client:

- 1. SHALL interact with the User Plane as specified in [OMA-PoC-UP] "User Plane adaptation"; and,
- 2. SHALL start to use the Media Parameters received in the MIME SDP body.

If a SIP 200 "OK" response is not received the PoC Client SHALL continue to use the previously agreed Media Parameters.

When the SIP/IP Core corresponds to 3GPP/3GPP2 IMS, the PoC Client SHALL use 3GPP/3GPP2 IMS Session mechanisms according to rules and procedures of [3GPP TS 24.229] / [3GPP2 X.S0013.4] with the clarifications given in this subclause.

#### 6.1.4.8 **PoC Client modifies the Pre-established Session**

This subclause describes the procedures that the PoC Client uses when the PoC Client attempts to modify the negotiated Media Streams, codecs, Media formats or Media Parameters of the Pre-established Session without associated PoC Session.

When the PoC User requests to modify the Pre-established Session without associated PoC Session, the PoC Client:

- 1. SHALL generate a SIP UPDATE request or a SIP re-INVITE request as specified in subclause 6.1.4.1 "General";

- 2. SHALL include in the SIP request a MIME SDP body as an SDP offer as specified in subclause 6.1.3.1a "SDP offer generation";
- 3. SHALL include the PoC feature tag '+g.poc.discretemedia' in the Contact header, if Discrete Media is supported and acceptable to the PoC User in the PoC Sessions established using the Pre-established Session;
- NOTE 1: If PoC feature tag '+g.poc.discretemedia' was already included in the Contact header in the Pre-established Session and is no longer acceptable to the PoC User, the PoC Client generates a SIP re-INVITE request without the PoC feature tag '+g.poc.discretemedia' in the Contact header.
- 4. SHOULD include a Resource-Priority header according to rules and procedures of [RFC4412], if the PoC Client supports 'Official Government Use' QoE Profile and the PoC User requests that QoE Profile. If included, the value of the Resource-Priority header SHALL be equal to the level of priority assigned to the PoC User, as specified in subclause 5.8 "*QoE Profiles*";
- 5. SHALL interact with the User Plane as specified [OMA-PoC-UP] "*PoC Client procedures when disconnecting from a Media Type*" if removing a Media-floor Control Entity or if changing the Media-floor Control Entity bindings or if disconnecting from an existing Media Type; and,
- 6. SHALL send the SIP request towards the PoC Server according to rules and procedures of the SIP/IP Core.

On receipt of the SIP 200 "OK" response the PoC Client:

- 1. SHALL interact with User Plane as specified in [OMA-PoC-UP] "User Plane adaptation", if there is change in Media Parameters, Media formats or codecs in the received SDP answer, compared to those previously agreed SDP;
- 2. SHALL interact with User Plane as specified in [OMA-PoC-UP] "*PoC Client procedures when disconnecting from a Media Type*", if there is a Media Stream, that is currently used in the Pre-established Session, marked as rejected in the received SDP answer or if the current Media-floor Control Entity binding of a Media Stream used by the PoC Client and accepted in the received SDP answer is not the same as in the received SDP answer; and,
- 3. SHALL interact with User Plane as specified in [OMA-PoC-UP] "*PoC Client procedures when connecting to a Media Type*", if there is a Media Stream accepted in the received SDP answer, that is not currently used by the Participant in the Pre-established Session or if the current Media-floor Control Entity binding of a Media Stream used by the PoC Client and accepted in the received SDP answer is not the same as in the received SDP answer.
- NOTE 2: The PoC Client keeps resources for previously agreed Media Stream, Media-floor Control Entities, Media Parameters and codecs until it receives a SIP 200 "OK" response.

When the SIP/IP Core corresponds to 3GPP/3GPP2 IMS, the PoC Client SHALL use 3GPP/3GPP2 IMS session mechanisms according to rules and procedures of [3GPP TS 24.229] / [3GPP2 X.S0013.4] with the clarifications given in this subclause.

## 6.1.5 PoC Client rejoining a PoC Session

#### 6.1.5.1 On-demand Session establishment

Upon receiving a request from a PoC User to re-join a PoC Session the PoC Client:

- 1. SHALL generate an initial SIP INVITE request as specified in subclause 6.1.3.1 "General";
- 2. SHALL set the Request-URI to the PoC Session Identity;
- NOTE 1: The PoC Session Identity includes the Session Type uri-parameter indicating the PoC Session type e.g. "session=prearranged", "session=chat" or "session=adhoc" as defined in E.5.1 "Session Type uri-parameter".
- 3. SHALL include a MIME SDP body as an SDP offer as specified in subclause 6.1.3.1a "SDP offer generation";
- 4. SHALL include value 'id' in the Privacy header according to rules and procedures of [RFC3325], if anonymity is requested; and,
- NOTE 2: If anonymity is not allowed for the PoC Group indicated with the Request-URI of the SIP INVITE based on rules specified in the [OMA-PoC-Document-Mgmt] the PoC Session will not be allowed by the PoC Server hosting the PoC Group.

- 5. SHALL send the SIP INVITE request towards the PoC Server according to rules and procedures of the SIP/IP Core.

On receiving a SIP 200 "OK" response to the SIP INVITE request the PoC Client:

- 1. SHALL cache the list of supported SIP methods if received in the Allow header;
- 2. SHALL cache the PoC Session Identity received in the Contact header;
- 3. MAY notify the Media Burst Control Scheme to the PoC User if an indication of a Media Burst Control Scheme is received; and,
- 4. SHALL interact with the User Plane as specified in [OMA-PoC-UP] "PoC Client procedures at PoC Session initialization".

In addition to this, the PoC Client MAY subscribe to the conference state event package as specified in subclause 6.1.10 "*PoC Client subscription to the conference state event package*".

When the SIP/IP Core corresponds to 3GPP/3GPP2 IMS, the PoC Client SHALL use 3GPP/3GPP2 IMS Session establishment mechanisms according to rules and procedures of [3GPP TS 24.229] / [3GPP2 X.S0013.4] with the clarifications given in this subclause.

#### 6.1.5.2 Pre-established Session

Upon receiving a request from a PoC User to re-join a PoC Session within a Pre-established Session that has been established as specified in subclause 6.1.3.2.1 "PoC Client initiates a Pre-established Session", the PoC Client:

- 1. SHALL generate a SIP REFER request according to rules and procedures of [RFC3515];
- 2. SHALL set the Request-URI of the SIP REFER request to the conference URI that identifies the Pre-established Session;
- 3. SHALL include the PoC feature tag '+g.poc.discretemedia' in the Contact header, if Discrete Media is supported and acceptable to the PoC User during the PoC Session, and if it was included in the Pre-established Session;
- 4. SHALL set the Refer-To header of the SIP REFER request to the PoC Session Identity of the PoC Session to be re-joined with the Session Type uri-parameter indicating the PoC Session type, e.g. "session=prearranged", "session=chat" or "session=adhoc" as defined in E.5.1 *"Session Type uri-parameter"*;
- NOTE: The PoC Session Identity of the PoC Session to be re-joined may have been received in the TBCP Connect message.
- 5. MAY include the following according to rules and procedures of [RFC4488]:
  - a) the option tag 'norefersub' in the Require header; and,
  - b) the value 'false' in the Refer-Sub header.
- 6. SHALL include value 'id' in the Privacy header according to rules and procedures of [RFC3325], if anonymity is requested;
- 7. SHOULD include a Resource-Priority header according to rules and procedures of [RFC4412], if the QoE Profile assigned to the Pre-established Session is 'Official Government Use' QoE Profile. If included, the value of the Resource-Priority header SHALL be equal to the level of priority assigned to the PoC User, as specified in subclause 5.8 "*QoE Profiles*"; the Resource-Priority header is included as a header of the SIP REFER request as well as a Refer-to URI parameter; and,
- 8. SHALL send the SIP REFER request towards the PoC Server via SIP/IP Core within the SIP dialog of the Preestablished Session according to rules and procedures of the SIP/IP Core.

Upon receiving a SIP 2xx response to the SIP REFER request the PoC Client SHALL interact with the User Plane as specified in the [OMA-PoC-UP] "PoC Client procedures at PoC Session initialization".

Upon receiving a SIP NOTIFY request that is part of the same dialog as the previously sent SIP REFER request the PoC Client:

- 1. SHALL handle the request according to rules and procedures of [RFC3515] and [RFC3265]; and,
- 2. MAY display information to the PoC User based on the information in the SIP NOTIFY body.

In addition to this, the PoC Client MAY subscribe to the conference state event package as specified in subclause 6.1.10 "PoC Client subscription to the conference state event package".

When the SIP/IP Core corresponds to 3GPP/3GPP2 IMS, the PoC Client SHALL use 3GPP/3GPP2 IMS mechanisms according to rules and procedures of [3GPP TS 24.229] / [3GPP2 X.S0013.4] with the clarifications given in this subclause.

## 6.1.6 PoC Client leaving a PoC Session

#### 6.1.6.1 Leaving a PoC Session - On-demand Session case

When a Participant wants to leave the PoC Session that has been established using On-demand Session signaling as specified in subclause 6.1.3.3 "*Establishment of an On-demand Session*" or as specified in subclause 6.1.5.1 " On-demand Session establishment", the PoC Client:

- 1. SHALL interact with the User Plane as specified in [OMA-PoC-UP] "PoC Client procedures at PoC Session release";
- 2. SHALL generate a SIP BYE request according to rules and procedures of [RFC3261];
- 3. SHALL set the Request-URI to the PoC Session Identity of the PoC Session to leave;
- 4. SHALL include value 'id' in the Privacy header according to rules and procedures of [RFC3325], if anonymity is requested;
- 5. SHOULD include a Resource-Priority header according to rules and procedures of [RFC4412], if the PoC Client is allowed to use the 'Official Government Use' QoE Profile and the PoC User requests that QoE Profile. If included, the value of the Resource-Priority header SHALL be equal to the level of priority assigned to the PoC User, as specified in subclause 5.8 "*QoE Profiles*"; and,
- 6. SHALL send a SIP BYE request towards PoC Server according to rules and procedures of SIP/IP Core.

Upon receiving a SIP 200 "OK" response to the SIP BYE request, the PoC Client SHALL interact with the User Plane as specified in [OMA-PoC-UP] "PoC Client procedures at PoC Session release".

NOTE: Depending on the release policy described in subclause 7.2.1.16 "*PoC Session release policy*" this procedure either removes the release initiator from the PoC Session or releases the whole PoC Session.

When the SIP/IP Core corresponds to 3GPP/3GPP2 IMS, the PoC Client SHALL use 3GPP/3GPP2 IMS mechanisms according to rules and procedures of [3GPP TS 24.229] / [3GPP2 X.S0013.4] with the clarifications given in this subclause.

#### 6.1.6.2 Leaving a PoC Session – Pre-established Session case

Upon receiving a request from a PoC User to leave a PoC Session, the PoC Client:

- 1. SHALL interact with the User Plane as specified in [OMA-PoC-UP] "PoC Client procedures at PoC Session release";
- 2. SHALL generate a SIP REFER request according to rules and procedures of [RFC3515];
- 3. SHALL set the Request-URI of the SIP REFER request to the conference URI that identifies the Pre-established Session;
- 4. SHALL set the Refer-To header of the SIP REFER request to the PoC Session Identity to leave;

NOTE 1: The PoC Session Identity of the PoC Session to leave may have been received in the TBCP Connect message or in the SIP NOTIFY request associated with the SIP REFER request.

- 5. MAY include the following according to rules and procedures of [RFC4488]:
  - a) the option tag 'norefersub' in the Require header; and,
  - b) the value 'false' in the Refer-Sub header.
- 6. SHALL include the "method" parameter with the value "BYE" in the Refer-To header;
- 7. SHALL include value 'id' in the Privacy header according to rules and procedures of [RFC3325], if anonymity is requested;

- 8. SHOULD include a Resource-Priority header according to rules and procedures of [RFC4412], if the PoC Client is allowed to use the 'Official Government Use' QoE Profile and the PoC User requests that QoE Profile. If included, the value of the Resource-Priority header SHALL be equal to the level of priority assigned to the PoC User, as specified in subclause 5.8 "*QoE Profiles*"; the Resource-Priority header is included as a header of the REFER request as well as a Refer-to URI parameter; and,
- 9. SHALL send the SIP REFER request towards the PoC Server via SIP/IP Core within the SIP dialog of the Preestablished Session according to rules and procedures of the SIP/IP Core.

Upon receiving a SIP 2xx response to the SIP REFER request, the PoC Client:

- 1. SHALL handle it according to rules and procedures of [RFC3515] and [RFC3265]; and,
- 2. SHALL interact with the User Plane as specified in [OMA-PoC-UP] "PoC Client procedures at PoC Session release".
- NOTE 2: If the Media Streams of the Pre-established Session were modified by the PoC Session initiation or a PoC Session modification, the PoC Client can initiate the Pre-established Session modification in 6.1.4.8 "*Pre-established Session modification*" to restore the Media Streams used before the association of the PoC Session with the Pre-established Session.

Upon receiving an incoming SIP NOTIFY request that is part of the same dialog as the previously sent SIP REFER request the PoC Client:

- 1. SHALL handle the request according to rules and procedures of [RFC3515] and [RFC3265]; and,
- 2. MAY display information to the PoC User based on the information in the SIP NOTIFY body.
- NOTE 3: Depending on the release policy described in subclause 7.2.1.16 "*PoC Session release policy*" this procedure either removes the release initiator from the PoC Session or releases the whole PoC Session.

When the SIP/IP Core corresponds to 3GPP/3GPP2 IMS, the PoC Client SHALL use 3GPP/3GPP2 IMS mechanisms according to rules and procedures of [3GPP TS 24.229] / [3GPP2 X.S0013.4] with the clarifications given in this subclause.

## 6.1.7 PoC Client adding PoC User(s) to a PoC Session

Upon receiving a request from the PoC User to add one or more PoC Users to an ongoing PoC Session, the PoC Client:

- 1. SHALL generate an initial SIP REFER request as specified in subclause 6.1.3.1 "General" and according to rules and procedures of [RFC3515], if the SIP REFER request will be sent in a new dialog; otherwise generate a SIP REFER request according to rules and procedures of [RFC3515];
- 2. SHALL set the Request-URI of the SIP REFER request to the PoC Session Identity of an ongoing PoC Session;
- NOTE 1: If the ongoing PoC Session is established using Pre-established Session but is not controlled by the same PoC Server, which hosts the Pre-established Session, the PoC Session Identity of the on-going PoC Session has been received in the MBCP Connect message.
- 3. SHALL perform the following actions, if only one PoC User is invited, either

a) set the Refer-To header of the SIP REFER request to the PoC Address of the Invited PoC User according to rules and procedures of [RFC3515] if the "copyControl" and the "anonymize" attributes are not used, and skip the next step; or

b) continue to the next step.

- NOTE 2: If a PoC User wants to add a PoC User using a TEL URI the PoC Client can convert TEL URI to SIP URI according to [RFC3261], if needed.
- 4. SHALL perform the following actions:

a) include a Refer-To header with a pointer to an URI-list in a body part containing the MIME resource-lists body according to rules and procedures of [draft-multiple-refer];

b) include a MIME resource-lists body with the list of the PoC Users to be added according to rules and procedures of [draft-multiple-refer];

c) optionally, for each URI in the list, set the "copyControl" attribute to 'to', and set the "anonymize" attribute to 'true' if the URI is requested to be anonymous and not to be presented to Invited PoC Users, according to rules and procedures of [draft-URI-list-capacity]; and,

d) include option tag 'multiple-refer' to the Require header according to rules and procedures of [draft-multiple-refer].

- 5. SHALL include the following according to rules and procedures of [RFC4488], when more than one PoC User is added:
  - a) the option tag 'norefersub' in the Require header; and,
  - b) the value 'false' in the Refer-Sub header.
- 6. MAY include the following according to rules and procedures of [RFC4488], when only one PoC User is added:
  - a) the option tag 'norefersub' in the Require header; and,
  - b) the value 'false' in the Refer-Sub header.
- 7. SHALL include value 'id' in a Privacy header according to rules and procedures of [RFC3325], if anonymity is requested;
- NOTE 3: If anonymity is not allowed for the PoC Group indicated with the Request-URI of the SIP REFER request based on rules specified in the [OMA-PoC-Document-Mgmt] the PoC User(s) will not be added to the PoC Session by the PoC Server hosting the PoC Group.
- 8. SHALL include in the Refer-To URI a Priv-Answer-Mode header with the value 'Auto' according to rules and procedures of [draft-answermode] if the PoC User has requested manual answer override;
- 9. SHALL include in the Refer-To URI an Answer-Mode header with the value 'Manual; Require' according to rules and procedures of [draft-answermode] if the PoC User has requested that Manual Answer Mode be required at the Invited PoC Client;
- 10. SHOULD include a Resource-Priority header according to rules and procedures of [RFC4412], if the PoC Client is using 'Official Government Use' as the Local QoE Profile for the on-going PoC Session. If included, the value of the Resource-Priority header SHALL be equal to the level of priority assigned to the PoC User, as specified in subclause 5.8 "*QoE Profiles*"; the Resource-Priority header is included as a header of the REFER request as well as a Refer-to URI parameter; and,
- 11. SHALL send the SIP REFER request towards the PoC Server within the existing dialog from which the PoC Session Identity of the ongoing PoC Session was received in the Contact header of the SIP final response if such a dialog exists, otherwise send the SIP REFER request towards the PoC Server using a new SIP dialog according to rules and procedures of the SIP/IP Core.
- NOTE 4: The SIP REFER request is sent using a new SIP dialogin case of Pre-established Session if the PoC Session Identity is different from Pre-established Session identity.

Upon receiving an incoming SIP NOTIFY request that is part of the same dialog as the previously sent SIP REFER request the PoC Client:

- 1. SHALL handle the request according to rules and procedures of [RFC3515] and [RFC3265]; and,
- 2. MAY display information to the PoC User based on the information in the SIP NOTIFY body.
- NOTE 5: The PoC Server does not send any SIP NOTIFY request if the PoC Client inserted the Refer-Sub header with value 'false' in the SIP REFER request.

When the SIP/IP Core corresponds with 3GPP/3GPP2 IMS, the PoC Client SHALL use 3GPP/3GPP2 IMS mechanisms according to rules and procedures of [3GPP TS 24.229] / [3GPP2 X.S0013.4] with the clarifications given in this subclause.

## 6.1.8 PoC Client sending an Instant Personal Alert

Upon a request from a PoC User to send an Instant Personal Alert with a PoC Address identifying the receiving PoC Client, the PoC Client:

- 1. SHALL generate a SIP MESSAGE request according to rules and procedures of [RFC3428];
- 2. SHALL include Request-URI with the PoC Address of the PoC User to be alerted;
- 3. SHALL include the PoC Address of the PoC User in the Authenticated Originator's PoC Address as specified in subclause 5.2 "*Authenticated Originator's PoC Address*";
- 4. SHALL include an Accept-Contact header with the PoC feature tag, '+g.poc.talkburst' along with 'require' and 'explicit' parameters according to rules and procedures of [RFC3841];
- 5. SHALL include the User-Agent header to indicate the PoC release version as specified in subclause E.4.1 "*Release version in User-agent and Server headers*";

NOTE 1: The value of the content-type is outside the scope of this specification.

- 6. SHALL send the SIP MESSAGE request towards the PoC Server according to rules and procedures of the SIP/IP Core.
- NOTE 2: Privacy cannot be applied with the Instant Personal Alert. If anonymity is required by the sending PoC User then the Instant Personal Alert should not be sent, because the PoC Server will reject the request.

When the SIP/IP Core corresponds with 3GPP/3GPP2 IMS, the PoC Client SHALL use 3GPP/3GPP2 IMS mechanisms, according to rules and procedures of [3GPP TS 24.229] / [3GPP2 X.S0013.4] with the clarifications given in this subclause.

## 6.1.9 PoC Client sending a Group Advertisement

Upon a request from a PoC User to send a Group Advertisement and if PoC Client supports Group Advertisement, the PoC Client:

- 1. SHALL generate a SIP MESSAGE request according to rules and procedures of [RFC3428];
- 2. SHALL include an Accept-Contact header with the PoC feature tag '+g.poc.groupad' along with 'require' and 'explicit' parameters according to rules and procedures of [RFC 3841];
- 3. SHALL include PoC specific content in the form of MIME vnd.poc.group-advertisement+xml body as defined in [OMA-PoC-Document-Mgmt] "*Group Advertisement* ".
- 4. SHALL set the Request-URI according to the PoC User's selection to a PoC Address of a PoC User, or to a PoC Group Identity identifying a Chat PoC Group or a Pre-arranged PoC Group, or to an Exploder-URI identifying a SIP MESSAGE URI-list service according to rules and procedures of [draft-uri-list-message], if the Exploder-URI is provisioned for PoC Client;
- 5. SHALL include the PoC Address of the PoC User in the Authenticated Originator's PoC Address as specified in subclause 5.2 "*Authenticated Originator's PoC Address*";
- 6. SHALL include the User-Agent header to indicate the PoC release version as specified in subclause E.4.1 "*Release version in User-agent and Server headers*";
- 7. MAY include media content in one or more MIME body as specified in [RFC2046] with a total size equal to or less than the maximum size indicated in "INCLUDED-MEDIA-CONTENT-SIZE";
- NOTE 1: If "INCLUDED-MEDIA-CONTENT-SIZE" is not provisioned or if "INCLUDED-MEDIA-CONTENT-SIZE" is provisioned and set to zero a MIME body with a Media Type specified in [RFC2046] can not be included.
- NOTE 2: Privacy cannot be applied with Group Advertisement. If anonymity is requested by the sending PoC User, the Group Advertisement should not be sent, because the PoC Server will reject the request.
- 8. MAY include text content in the Subject header in SIP MESSAGE request as specified in [RFC3261] with a total size equal to or less than the maximum size indicated in "INCLUDED-TEXT-CONTENT-SIZE";

- NOTE 3: If "INCLUDED-TEXT-CONTENT-SIZE" is not provisioned or if "INCLUDED-TEXT-CONTENT-SIZE" is provisioned and set to zero text content as specified in [RFC3261] can not be included.
- 9. MAY include a reference to media content in Call-Info header according to rules and procedures in [RFC3261]; and,
- 10. SHALL send the SIP MESSAGE request towards the PoC Server according to the procedures of the SIP/IP Core.

When the SIP/IP Core corresponds with 3GPP/3GPP2 IMS, the PoC Client SHALL use 3GPP/3GPP2 IMS mechanisms according to rules and procedures of [3GPP TS 24.229] / [3GPP2 X.S0013.4] with the clarifications given in this subclause.

## 6.1.10 PoC Client subscription to the conference state event package

A PoC Client MAY subscribe to the conference state event package by sending a SIP SUBSCRIBE request to obtain information of the status of a PoC Session.

When subscribing to the conference state event package, the PoC Client:

- 1. SHALL generate a SIP SUBSCRIBE request and use a new SIP-dialog, as specified in subclause 6.1.3.1 *"General"* and according to rules and procedures of [RFC3265] and [RFC4575];
- 2. SHALL set the Request-URI of the SIP SUBSCRIBE request to PoC Session Identity or the PoC Group Identity;
- 3. SHOULD include a Resource-Priority header according to rules and procedures of [RFC4412], if the PoC Client supports 'Official Government Use QoE Profile and the PoC User requests the priority treatment of the QoE Profile. If included, the value of the Resource-Priority header SHALL be equal to the level of priority assigned to the PoC User, as specified in subclause 5.8 "*QoE Profiles*"; and,
- 4. SHALL send the SIP SUBSCRIBE request towards the PoC Server using a new SIP dialog, according to rules and procedures of the SIP/IP Core.

The responses to the SIP SUBSCRIBE request SHALL be handled according to rules and procedures of [RFC3265] and [RFC4575], and rules and procedures of the SIP/IP Core with the clarifications given in this subclause.

Upon receiving a SIP 200 "OK" or a SIP 202 "Accepted" response to the SIP SUBSCRIBE request the PoC Client:

- 1. SHALL cache the address of the PoC Server received in the Contact header.

Upon receiving an incoming SIP NOTIFY request that is part of the same SIP dialog as the previously sent SIP SUBSCRIBE request the PoC Client:

- 1. SHALL handle the request according to rules and procedures of [RFC3265] and [RFC4575]; and,
- 2. MAY display the current state information of the PoC Session or PoC Group to the PoC User based on the information in the SIP NOTIFY request body.
- NOTE: The PoC Client which requested privacy can find out its Anonymous PoC Address in the XML attribute "entity" of the XML element "user" with the XML attribute "yourown" equal to "true" as specified in [OMA-IM-TS\_Endorsement] "*Conference Event Package*".

When needed the PoC Client SHALL terminate the subscription and indicate it terminated according to rules and procedures of [RFC3265].

The contents of the SIP NOTIFY request body is specified in subclause 7.2.1.11.2 "Generating a SIP NOTIFY request".

When the SIP/IP Core corresponds with 3GPP/3GPP2 IMS, the PoC Client SHALL use 3GPP/3GPP2 IMS mechanisms according to rules and procedures of [3GPP TS 24.229] / [3GPP2 X.S0013.4] with the clarifications given in this subclause.

## 6.1.11 PoC Client canceling a PoC Session

#### 6.1.11.1 Canceling a PoC Session - On-demand Session case

When the PoC User wants to cancel the PoC Session initiation, when On-demand Session signaling is used as specified in subclause 6.1.3.3 *"Establishment of an On-demand Session"* and when the PoC Client has not yet received a final SIP

response for the SIP INVITE request, the PoC Client SHALL cancel the SIP INVITE request acting as UAC according to rules and procedures of [RFC3261].

When the SIP/IP Core corresponds with 3GPP/3GPP2 IMS, the PoC Client SHALL use 3GPP/3GPP2 IMS mechanisms according to rules and procedures of [3GPP TS 24.229] / [3GPP2 X.S0013.4] with the clarifications given in this subclause.

## 6.1.12 Simultaneous PoC Session control procedures

The PoC Client MAY use Simultaneous PoC Session control procedures if Simultaneous PoC Sessions are supported by the Home PoC Network, if the provisioned parameter SIMU-SESNS specified in Appendix B "*The parameters to be provisioned for PoC service*" is greater than zero.

#### 6.1.12.1 PoC Client setting PoC Session priority

The PoC Client MAY set a PoC Session priority while initiating a PoC Session with a SIP INVITE request or at any time later when a valid PoC Session exists with a SIP UPDATE or SIP re-INVITE request.

When the PoC User wants to set or change the PoC Session priority the PoC Client:

- 1. SHALL generate an a SIP INVITE request, SIP re-INVITE request or SIP UPDATE request as specified in subclause 6.1.3 "*PoC Session initiation*", subclause 6.1.5 "*PoC Client rejoining a PoC Session*" or subclause 6.1.4 "*PoC Client PoC Session modification*";
- NOTE 1: The SIP request generation also includes SDP offer generation as specified in subclause 6.1.3.1a "SDP offer generation".
- 2. SHALL include the PoC Session parameter "poc\_sess\_priority" into the SIP request MIME SDP body for each offered Media-floor Control Entity according to subclause E.3.1 "Media Burst Control Protocol MIME registration"; and,

NOTE 2: The value of "poc\_sess\_priority" is the same for all the Media-floor Control Entities of the PoC Session.

- 3. SHALL send the SIP request towards the PoC Server according to rules and procedures of the SIP/IP Core.

On receipt of the SIP 200 "OK" response the PoC Client:

- 1. SHALL take account the parameter "poc\_sess\_priority" in the SDP answer; and,
- 2. SHALL interact with the User Plane as specified in [OMA-PoC-UP] "Simultaneous PoC Sessions".

NOTE 3: If a SIP 200 "OK" response is not received the PoC Client continues to use the previously agreed setting.

The PoC Client MAY indicate the PoC Session priority and PoC Session locking setting in the same SIP request.

When the SIP/IP Core corresponds to 3GPP/3GPP2 IMS, the PoC Client SHALL use 3GPP/3GPP2 IMS mechanisms according to rules and procedures of [3GPP TS 24.229] / [3GPP2 X.S0013.4] with the clarifications given in this subclause.

#### 6.1.12.2 PoC Client handling of PoC Session locking

The PoC Client MAY request to lock itself in a particular PoC Session while initiating a PoC Session with a SIP INVITE request or at any time later when a valid PoC Session exists with a SIP UPDATE or a SIP re-INVITE request.

When the PoC User wants to set or change PoC Session locking state the PoC Client:

- 1. SHALL generate a SIP INVITE request, SIP re-INVITE request or SIP UPDATE request as specified in 6.1.3 "*PoC Session initiation*", subclause 6.1.5 "*PoC Client rejoining a PoC Session*" or subclause 6.1.4 "*PoC Client PoC Session modification*";
- NOTE 1: The SIP request generation also includes SDP offer generation as specified in subclause 6.1.3.1a "SDP offer generation".

- 2. SHALL include the PoC Session locking parameter "poc\_lock" into the SIP request MIME SDP body for each offered Media-floor Control Entity according to subclause E.3.1 "Media Burst Control Protocol MIME registration"; and,

NOTE 2: The value of "poc\_lock" is the same for all the Media-floor Control Entities of the PoC Session.

- 3. SHALL send the request towards the PoC Server according to rules and procedures of the SIP/IP Core.

On receipt of the SIP 200 "OK" response the PoC Client:

- 1. SHALL take account the parameter "poc\_lock" in the SDP answer; and,
- 2. SHALL interact with the User Plane as specified in [OMA-PoC-UP] "Simultaneous PoC Sessions".

NOTE 3: If a SIP 200 "OK" response is not received the PoC Client continues to use the previously agreed setting.

NOTE 4: The PoC Session locking is automatically released when the PoC Session is ended.

The PoC Client MAY indicate PoC Session priority and PoC Session locking setting in the same SIP request.

NOTE 5: If the PoC Client indicates PoC Session priority and PoC Session locking setting in the same SIP request, PoC Session locking has precedence over PoC Session priority when those apply.

When the SIP/IP Core corresponds to 3GPP/3GPP2 IMS, the PoC Client SHALL use 3GPP/3GPP2 IMS mechanisms according to rules and procedures of [3GPP TS 24.229] / [3GPP2 X.S0013.4] with the clarifications given in this subclause.

## 6.1.13 PoC Client expels Participant(s) from a PoC Session

Upon receiving a request from the PoC User to expel one or more Participants from an ongoing PoC Session, the PoC Client:

- 1. SHALL generate an initial SIP REFER request as specified in subclause 6.1.3.1 "General" and according to rules and procedures of [RFC3515], if the SIP REFER request will be sent in a new dialog; otherwise generate a SIP REFER request according to rules and procedures of [RFC3515];
- 2. SHALL set the Request-URI of the SIP REFER request to the PoC Session Identity of an ongoing PoC Session;
- NOTE 1: If the ongoing PoC Session is established using Pre-established Session but it is not controlled by the same PoC Server, which hosts the Pre-established Session, the PoC Session Identity of the on-going PoC Session has been received in the MBCP Connect message.
- 3. SHALL perform the following actions, if only one Participant is expelled, either
- NOTE 2: This is either a case when another Participant is expelled from a PoC Session or the release inititor leaves a PoC Session.

a) if the Participant to be expelled is not an anonymous one, then set the Refer-To header of the SIP REFER request to the PoC Address of the expelled Participant according to rules and procedures of [RFC3515], otherwise set the Refer-To header of the SIP REFER request to the Anonymous PoC Address of the expelled Participant and skip the next step; or

b) continue to the next step.

- 4. SHALL perform the following actions, if not all Participants are expelled:

a) include a Refer-To header with a pointer to an URI-list in a body part containing the MIME resource-lists body according to rules and procedures of [draft-multiple-refer];

b) include a MIME resource-lists body with the list of the PoC Users to be expelled according to rules and procedures of [draft-multiple-refer] if the Participant to be expelled is anonymous then the Anonymous PoC Address SHALL be used in the MIME resource-lists; and,

c) include 'multiple-refer' option tag to the Require header according to rules and procedures of [draft-multiple-refer].

- 5. SHALL include the "method" parameter with the value "BYE" in the Refer-To header;
- 6. SHALL include the following according to rules and procedures of [RFC4488], when more than one Participant is expelled:
  - a) the option tag 'norefersub' in the Require header; and,
  - b) the value 'false' in the Refer-Sub header.
- 7. SHOULD include the following according to rules and procedures of [RFC4488], when only one Participant is expelled:
  - a) the option tag 'norefersub' in the Require header; and,
  - b) the value 'false' in the Refer-Sub header.
- 8. SHOULD include a Resource-Priority header according to rules and procedures of [RFC4412], if the PoC Client supports 'Official Government Use' QoE Profile and the PoC User requests that QoE Profile. If included, the value of the Resource-Priority header SHALL be equal to the level of priority assigned to the PoC User according to their subscription, as specified in subclause 5.8 "*QoE Profiles*"; the Resource-Priority header is included as a header of the SIP REFER request as well as a Refer-to uri parameter; and,
- 9. SHALL include value 'id' in a Privacy header according to rules and procedures of [RFC3325], if anonymity is requested; and,
- NOTE 3: If anonymity is not allowed for the PoC Group indicated with the Request-URI of the SIP REFER request based on rules specified in the [OMA-PoC-Document-Mgmt] the expelling will be rejected by the PoC Server hosting the PoC Group.
- 10. SHALL send the SIP REFER request towards the PoC Server within the existing dialog from which the PoC Session Identity of the ongoing PoC Session was received in the Contact header of the SIP final response if such a dialog exists, otherwise send the SIP REFER request towards the PoC Server using a new SIP dialog according to rules and procedures of the SIP/IP Core.
- NOTE 4: If a PoC User wants to expel another Participant from the PoC Session, the PoC Client uses SIP URI when sending a SIP request. In that case the expelling PoC Client can convert TEL URI to SIP URI according to [RFC3261], if needed.

Upon receiving an incoming SIP NOTIFY request that is part of the same dialog as the previously sent SIP REFER request the PoC Client:

- 1. SHALL handle the request according to rules and procedures of [RFC3515] and [RFC3265]; and,
- 2. MAY display information to the PoC User based on the information in the SIP NOTIFY body.
- NOTE 5: The PoC Server does not send any SIP NOTIFY request if the PoC Client inserted the Refer-Sub header with value 'false' in the SIP REFER request.

When the SIP/IP Core corresponds with 3GPP/3GPP2 IMS, the PoC Client SHALL use 3GPP/3GPP2 IMS mechanisms according to rules and procedures of [3GPP TS 24.229] / [3GPP2 X.S0013.4] with the clarifications given in this subclause.

## 6.1.14 PoC Dispatcher transferring the PoC Dispatcher role

Upon receiving a request from the Active PoC Dispatcher of a Dispatch PoC Session to transfer the Dispatcher role to another PoC User, the PoC Client:

- 1. SHALL, if the SIP REFER request will be sent in a new dialog, generate an initial SIP REFER request as specified in subclause 6.1.3.1 "*General*" and according to rules and procedures of [RFC3515]; otherwise generate a SIP REFER request according to rules and procedures of [RFC3515];
- 2. SHALL set the Request-URI of the SIP REFER request to the PoC Session Identity of the ongoing Dispatch PoC Session;

- NOTE 1: If the on-going PoC Session is established using Pre-established Session but it is not controlled by the same PoC Server, which hosts the Pre-established Session, the PoC Session Identity of the on-going PoC Session has been received in the MBCP Connect message.
- 3. SHALL, if the PoC Dispatcher role is to be transferred to an individual PoC Dispatcher, set the Refer-To header of the SIP REFER request to the PoC Address of the Invited PoC User according to rules and procedures of [RFC3515];
- 4. SHALL, if the PoC Dispatcher role is to be transferred to any available PoC Dispatcher of the Dispatch PoC Group, set the Refer-To header of the SIP REFER request to the PoC Group Identity identifying the Dispatch PoC Group, according to rules and procedures of [RFC3515];
- 5. SHALL include the following according to rules and procedures of [RFC4488]:
  - a) the option tag 'norefersub' in the Require header; and,
    - b) the value 'false' in the Refer-Sub header.
- 6. SHALL include in the Refer-To URI an Answer-Mode header with the value 'Manual; Require' according to rules and procedures of [draft-answermode];
- NOTE 2: If a PoC User wants to use a TEL URI when transferring the PoC Dispatcher role to another PoC User the PoC Client can convert TEL URI to SIP URI according to [RFC3261].
- 7. SHALL include in the Refer-To URI an Accept-Contact header with the PoC Dispatcher feature tag '+g.poc.dispatcher' along with 'require' and 'explicit' parameters according to rules and procedures of [RFC3841];
- 8. SHOULD include a Resource-Priority header according to rules and procedures of [RFC4412], if the PoC Client supports 'Official Government Use' QoE Profile and the PoC User requests that QoE Profile. If included, the value of the Resource-Priority header SHALL be equal to the level of priority assigned to the PoC User according to their subscription, as specified in subclause 5.8 "*QoE Profiles*"; the Resource-Priority header is included as a header of the SIP REFER request as well as a Refer-to uri parameter; and,
- 9. SHALL send the SIP REFER request towards the PoC Server within the existing dialog from which the PoC Session Identity of the ongoing PoC Session was received in the Contact header of the SIP final response if such a dialog exists, otherwise send the SIP REFER request towards the PoC Server using a new SIP dialog according to rules and procedures of the SIP/IP Core.

Upon receiving an incoming SIP NOTIFY request that is part of the same dialog as the previously sent SIP REFER request the PoC Client:

- 1. SHALL handle the request according to rules and procedures of [RFC3515] and [RFC3265]; and,
- 2. SHALL display transfer success or fail information to the PoC Dispatch User based on the information in the SIP NOTIFY request body.
- NOTE 3: After successfully transferring the PoC Dispatcher role, the former PoC Dispatcher participates as a PoC Fleet Member in the ongoing Dispatch PoC Session and can leave the Dispatch PoC Session without causing the release of the Dispatch PoC Session.
- NOTE 4: After successfully transferring the PoC Dispatcher role for a Dispatch PoC Session with a Dispatch PoC Group, the PoC Client is supposed automatically to transfer the PoC Dispatcher role to the same PoC User for all the remaining Dispatch PoC Sessions associated with that Dispatch PoC Group.

When the SIP/IP Core corresponds with 3GPP/3GPP2 IMS, the PoC Client SHALL use 3GPP/3GPP2 IMS mechanisms according to rules and procedures of [3GPP TS 24.229] / [3GPP2 X.S0013.4] with the clarifications given in this subclause.

## 6.1.15 PoC Client sending a Discrete Media as a SIP MESSAGE

Upon a request from a PoC User to send a Discrete Media and when the SIP MESSAGE request is used, the PoC Client:

- 1. SHALL generate a SIP MESSAGE request as specified in [OMA\_IM\_TS\_Endorsement] "Sending SIP MESSAGE for Pager Mode";

- 2. SHALL include an Accept-Contact header with the PoC feature tag, '+g.poc.discretemedia' according to rules and procedures of [RFC3841], if to be sent outside the SIP dialog used for the PoC Session; and,
- 3. SHALL send the SIP MESSAGE request towards the PoC Server according to rules and procedures of the SIP/IP Core.
- NOTE 1: The SIP MESSAGE request is sent inside the existing SIP dialog to Participants of the PoC Session, if SIP MESSAGE request is to be routed to the PoC Box.
- NOTE 2: If a SIP MESSAGE request is sent inside the existing SIP dialog, it may block for some time the receiving PoC Client from receiving SIP signalling in the same SIP dialog e.g. PoC Session modification or PoC Session release.
- NOTE 3: Responses for the SIP MESSAGE request are described in [OMA\_IM\_TS\_Endorsement].

When the SIP/IP Core corresponds with 3GPP/3GPP2 IMS, the PoC Client SHALL use 3GPP/3GPP2 IMS mechanisms according to rules and procedures of [3GPP TS 24.229] / [3GPP2 X.S0013.4] with the clarifications given in this subclause.

## 6.1.16 PoC Client releases a PoC Session

#### 6.1.16.1 Releasing a PoC Session – On-demand Session case

When the Participant wants to release the PoC Session that has been established using On-demand Session signaling as specified in subclause 6.1.3.3 "*Establishment of an On-demand Session*" or as specified in subclause 6.1.5.1 "On-demand Session establishment", the PoC Client:

- 1. SHALL interact with the User Plane as specified in [OMA-PoC-UP] "PoC Client procedures at PoC Session release";
- 2. SHALL generate a SIP BYE request according to rules and procedures of [RFC3261];
- 3. SHALL set the Request-URI to the PoC Session Identity of the PoC Session to leave;
- 4. SHALL include value 'id' in the Privacy header according to rules and procedures of [RFC3325], if anonymity is requested;
- 5. SHOULD include a Resource-Priority header according to rules and procedures of [RFC4412], if the PoC Client is allowed to use the 'Official Government Use' QoE Profile and the PoC User requests that QoE Profile. If included, the value of the Resource-Priority header SHALL be equal to the level of priority assigned to the PoC User, as specified in subclause 5.8 "*QoE Profiles*"; and,
- 6. SHALL send a SIP BYE request towards PoC Server according to rules and procedures of SIP/IP Core.

Upon receiving a SIP 200 "OK" response to the SIP BYE request, the PoC Client SHALL interact with the User Plane as specified in [OMA-PoC-UP] "PoC Client procedures at PoC Session release".

When the SIP/IP Core corresponds to 3GPP/3GPP2 IMS, the PoC Client SHALL use 3GPP/3GPP2 IMS mechanisms according to rules and procedures of [3GPP TS 24.229] / [3GPP2 X.S0013.4] with the clarifications given in this subclause.

#### 6.1.16.2 Releasing a PoC Session – Pre-established Session case

Upon receiving a request from a PoC User to release a PoC Session, the PoC Client:

- 1. SHALL interact with the User Plane as specified in [OMA-PoC-UP] "PoC Client procedures at PoC Session release" for releasing the granted permission to talk or for cancelling the queued Talk Burst Request;
- 2. SHALL generate a SIP REFER request according to rules and procedures of [RFC3515];
- 3. SHALL set the Request-URI of the SIP REFER request to the conference URI that identifies the Pre-established Session;
- 4. SHALL set the Refer-To header of the SIP REFER request to the PoC Session Identity to leave;

- NOTE 1: The PoC Session Identity of the PoC Session to leave may have been received in the TBCP Connect message or in the SIP NOTIFY request associated with the SIP REFER request.
- 5. MAY include the following according to rules and procedures of [RFC4488]:
  - a) the option tag 'norefersub' in the Require header; and,
  - b) the value 'false' in the Refer-Sub header.
- 6. SHALL include the "method" parameter with the value "BYE" in the Refer-To header;
- 7. SHALL include value 'id' in the Privacy header according to rules and procedures of [RFC3325], if anonymity is requested;
- 8. SHOULD include a Resource-Priority header according to rules and procedures of [RFC4412], if the PoC Client is allowed to use the 'Official Government Use' QoE Profile and the PoC User requests that QoE Profile. If included, the value of the Resource-Priority header SHALL be equal to the level of priority assigned to the PoC User, as specified in subclause 5.8 "*QoE Profiles*"; the Resource-Priority header is included as a header of the REFER request as well as a Refer-to URI parameter; and,
- 9. SHALL send the SIP REFER request towards the PoC Server within the existing dialog from which the PoC Session Identity of the ongoing PoC Session was received in the Contact header of the SIP final response if such a dialog exists, otherwise send the SIP REFER request towards the PoC Server using a new SIP dialogue according to rules and procedures of the SIP/IP Core.

Upon receiving a SIP 2xx response to the SIP REFER request, the PoC Client :

- 1. SHALL handle it according to rules and procedures of [RFC3515] and [RFC3265]; and,
- 2. SHALL interact with the User Plane as specified in [OMA-PoC-UP] "PoC Client procedures at PoC Session release".
- NOTE 2: If the Media Streams of the Pre-established Session were modified by the PoC Session initiation or a PoC Session modification, the PoC Client can initiate the Pre-established Session modification as specified in 6.1.4.8 "*Pre-established Session modification*" to restore the Media Streams used before the association of the PoC Session with the Pre-established Session.

Upon receiving an incoming SIP NOTIFY request that is part of the same dialog as the previously sent SIP REFER request the PoC Client:

- 1. SHALL handle the request according to rules and procedures of [RFC3515] and [RFC3265]; and,
- 2. MAY display information to the PoC User based on the information in the SIP NOTIFY request body.

When the SIP/IP Core corresponds to 3GPP/3GPP2 IMS, the PoC Client SHALL use 3GPP/3GPP2 IMS mechanisms according to rules and procedures of [3GPP TS 24.229] / [3GPP2 X.S0013.4] with the clarifications given in this subclause.

## 6.1.17 PoC Client sending an FDCFO Proceed SIP MESSAGE

Upon a request from a PoC User to send an FDCFO Proceed message, the PoC Client:

- 1. SHALL generate a SIP MESSAGE request according to rules and procedures of [RFC3428];
- 2. SHALL include an Accept-Contact header with the PoC feature tag '+g.poc.fdcfo' along with 'require' and 'explicit' parameters according to rules and procedures of [RFC3841];
- 3. SHALL include the PoC Address of the PoC User in the Authenticated Originator's PoC Address as specified in subclause 5.2 "*Authenticated Originator's PoC Address*";
- 4. SHALL include the User-Agent header to indicate the PoC release version as specified in subclause E.4.1 "*Release version in User-agent and Server headers*";
- 5. SHALL include the Privacy header with the value "id" if privacy is requested;
- 6. SHALL set the Request URI to the PoC Session Identity;
- 7. SHALL include a list of full duplex voice call addresses in the form of Content-Type application/vnd.poc.fdcfo+xml body as specified in the subclause E.1.3 "*FDCFO Proceed Document*"; and,
- 8. SHALL send the SIP MESSAGE request towards the PoC Server in a new dialog according to rules and procedures of the SIP/IP Core.

NOTE 1: After the PoC Client receives the SIP 2xx final response, the full duplex voice client collocated with the PoC Client initiates the full duplex voice call to one of the full duplex voice call addresses.

After receiving the SIP 2xx final response to the SIP MESSAGE request, the PoC Client:

- 1. SHOULD release the PoC Session as specified in subclause 6.1.6 "PoC Client leaving a PoC Session"; or,
- 2. SHOULD remove the PoC Speech from the PoC Session as specified in subclause 6.1.4.6 "*Adding and disconnecting from Media*" if other Media Types than PoC Speech are used in the PoC Session.
- NOTE 2: The timing of the PoC Session release and the PoC Session modification is not specified in detail, the PoC Session release or the PoC Session modification can be postponed until after the full duplex voice client collocated with the PoC Client successfully establishes the full duplex voice call

When the SIP/IP Core corresponds with 3GPP/3GPP2 IMS, the PoC Client SHALL use 3GPP/3GPP2 IMS mechanisms according to rules and procedures of [TS24.229] / [3GPP2 X.S0013.4] with the clarifications given in this subclause.

# 6.2 **PoC Client termination procedures**

6.2.1 PoC Client invited to a PoC Session

#### 6.2.1.1 General

NOTE 1: This subclause provides common procedures for other subclauses and is not meant to be applied unless referenced.

Upon receiving a SIP re-INVITE request within a Pre-established Session without associated PoC Session or upon receiving an initial SIP INVITE request, the PoC Client:

- 1. MAY reject the SIP INVITE request or the SIP re-INVITE request within a Pre-established Session with an appropriate reject code as specified in [RFC3261] e.g.

a) when the PoC Client is occupied in another PoC Session and can not handle Simultaneous PoC Sessions as specified in 6.2.7 "*Simultaneous PoC Sessions control procedures*"; or,

b) when the PoC Client is occupied in a CS call; or,

- c) when the PoC Client determines that there is not enough resources to handle the PoC Session; or,
- d) any other reason outside the scope of this specification.
- NOTE 2: The decision to reject a SIP INVITE request to a PoC Session can e.g. be based on procedures between the PoC Client and the PoC User outside the scope of this specification.
- 2. SHALL reject the initial SIP INVITE request with a SIP 403 "Forbidden" response if either of the following conditions are true:

a) the incoming SIP INVITE request contained a Priv-Answer-Mode header with the value 'Auto' as specified in [draft-answermode] and the PoC Client does not support manual answer override;

b) the incoming SIP INVITE request contained an Answer-Mode header with the value 'Manual;Require' as specified in [draft-answermode] and the PoC Client does not support Manual Answer Mode;

- NOTE 3: A SIP re-INVITE request cannot include an Answer-Mode header as specified in [draft-answermode] so Manual Answer is implied when a SIP re-INVITE request is received within the existing SIP dialog of the Preestablished Session.
- 3. SHALL cache the list of supported SIP methods if received in the Allow header;
- 4. SHALL cache as the PoC Session Identity the content of the Contact header;
- 5. MAY display to the PoC User the PoC Address of the Inviting PoC User but SHALL NOT display it if Privacy header includes value 'id';

- 6. MAY render to the PoC User the identities which are indicated to be shown and the total number of anonymous PoC Users invited to the Ad-hoc PoC Group Session and 1-1 PoC Session, if indicated in the MIME resource-lists body in the request;
- 7. MAY display Session Type information to the PoC User based on the information received in the Session-Type uri-parameter in the Contact header;
- 8. MAY notify the Media Burst Control Scheme to the PoC User if received the indication of Media Burst Control Scheme;
- 9. MAY check if a Resource-Priority header is included in the incoming SIP INVITE request and can perform further actions associated with the SIP/IP Core and Access Network outside the scope of this Specification to act upon an included Resource-Priority header, if 'Official Government Use' QoE Profile is supported;
- 10. SHOULD render the media content received in MIME bodies to the PoC User if media content in a request is supported and the Media Type is supported by the PoC Client;
- 11. SHOULD render the text content in Subject header to the PoC User if text is included in the Subject header and if Text Content is supported by the PoC Client; and,
- 12 SHOULD retrieve and render the referenced media content in the Alert-Info header or in the Call-Info header or both according to rules and procedures of [RFC 3261] if a reference is included in the Alert-Info header or in the Call-Info header or in both , and if Referenced Media Content and referenced Media Type(s) are supported by the PoC Client.

When generating SIP provisional responses other than the SIP 100 "Trying" or SIP 2xx final responses to the received initial SIP request or the SIP re-INVITE request within a Pre-established Session the PoC Client:

- 1. SHALL generate SIP responses according to rules and procedures of [RFC3261];
- NOTE 4: The use of the option tag 'precondition', as specified in [RFC3312], and the option tag '100rel', as specified in [RFC3262], is not defined for the POC-1 reference point.
- 2. SHALL include Server header to indicate the PoC release version as specified in subclause E.4.1 "*Release version in User-agent and Server headers*";
- 3. SHALL include the option tag 'timer' in a Require header;
- 4. SHOULD include an Allow header with the SIP methods supported in this SIP dialog according to rules and procedures of [RFC3261];
- 5. SHALL include value 'id' in a Privacy header according to rules and procedures specified in [RFC3325], if anonymity is requested by the Invited PoC User;
- 6. SHALL include the Session-Expires header in the SIP 200 "OK" response to the initial SIP INVITE request or the SIP re-INVITE request within a Pre-established Session and start the SIP Session timer according to rules and procedures specified in [RFC4028], "*UAS Behavior*". The "refresher" parameter in the Session-Expires header SHALL be set to 'uas'.
- 7. SHALL include the PoC Address of the PoC User as the Authenticated Originator's PoC Address as specified in subclause 5.2 "*Authenticated Originator's PoC Address*", if not provided automatically by SIP/IP Core;
- 8. SHALL include the PoC feature tag '+g.poc.talkburst' in the Contact header;
- 9. SHALL include the PoC feature tag '+g.poc.fdcfo' in the Contact header if the FDCFO Proceed feature is supported;
- 10. SHALL include the PoC feature tag '+g.poc.discretemedia' in the Contact header of the SIP 200 "OK" response, if Discrete Media is supported and acceptable to the PoC User during the PoC Session;
- 11. MAY include a Nick Name and, if included, SHALL be included as specified in subclause 5.4 "*Nick Name*" in the SIP 200 "OK" response to the initial SIP INVITE request;
- 12. SHALL include an Accept-Language header in the SIP 2xx final response to indicate the language to be used by the PoC Server for the texts sent to the PoC Client if the PoC Client wishes to get the texts in a language different than default.

When NAT traversal is supported by the PoC Client and when the PoC Client is behind NAT generation of SIP responses is done as specified in this subclause and as specified in [sip-outbound].

When the SIP/IP Core corresponds with 3GPP/3GPP2 IMS, the PoC Client SHALL use 3GPP/3GPP2 IMS mechanisms according to rules and procedures of [3GPP TS 24.229] / [3GPP2 X.S0013.4] with the clarifications given in this subclause.

#### 6.2.1.1a SDP answer generation

When PoC Client receives an initial SDP offer for a PoC Session, the PoC Client SHALL accept or reject each Media Stream according to rules and procedures of [RFC3264].

When PoC Client receives an SDP offer, which removes a Media Stream from the existing PoC Session, the PoC Client SHALL accept each Media Stream removal in the SDP answer according to rules and procedures of [RFC3264]. The PoC Client SHOULD accept PoC Speech, if offered in the PoC Group Session SDP offer.

NOTE 1: If an offered Media Type is not accepted in the Automatic Answer Mode, the PoC Server performing the Controlling PoC Function can still accept the Media Type to the Inviting PoC Client which can potentially result in Media loss.

When PoC Client receives an SDP offer, which offers adding new Media Stream in the existing PoC Session, the PoC Client SHALL accept or reject each new Media Stream according to rules and procedures of [RFC3264].

When composing an SDP answer according to rules and procedures of [RFC3264] and [RFC4566] the PoC Client:

- 1. SHALL set the IP address of the PoC Client for each accepted Media Stream and for each accepted Media-floor Control Entity;
- NOTE 2: If the PoC Client is behind NAT the IP address and port can be a different IP address and port than the one of the PoC Client depending on NAT traversal method used by SIP/IP Core.
- 2. SHALL include the media-level section for each accepted Media from the SDP offer consisting of:

a) the port number for Media Stream selected as specified in [OMA-PoC-UP] "Port numbers";

b) the codec(s) and Media Parameters acceptable by the PoC Client for the PoC Service selected from those in the SDP offer contained in the incoming SIP INVITE request or the SIP re-INVITE request within a Pre-established Session;

NOTE 3: The Media Parameters of the Discrete Media are defined in [OMA IM TS Endorsement].

c) the "a=label" attribute with a unique value as specified in [RFC4574], if the Media Stream is to be connected to a Media-floor Control Entity and except when only PoC Speech with Talk Burst Control Protocol as specified in [OMA-POC-1-UP] is accepted;

d) the IP address of the PoC Client and port number to be used for RTCP selected as specified in [OMA-PoC-UP] "*Port numbers*", according to rules and procedures of [RFC3605], if the Media Stream uses the RTCP protocol and other than the default IP address or port number specified by the [RFC3550] is to be used;

e) under the media level definition of MSRP, add to "a=accept-types:" SDP attribute MIME Types "application/vnd.oma.poc.final-report+xml", "application/vnd.oma.poc.detailed-progress-report+xml" and "application/vnd.oma.poc.optimized-progress-report+xml" if included in the received SDP offer and if supported by the PoC Client;

NOTE 4: Includes an "a=sendonly" attribute for a media component if the Media Stream is placed on hold as specified in 6.1.4.2 "*PoC Client placing media on hold*".

f) include the "a=setup:active" attribute and the "a=connection:new" attribute according to rules and procedures of [RFC4145] if a "a=setup:passive" or "a=setup:actpass" attribute was received in the SDP offer and if the PoC Client will establish a new TCP connection for this PoC Session, if the PoC Client supports NAT traversal according to [RFC4145] and;

g) include the "a=setup:holdconn" attribute and the "a=connection:existing" attribute according to rules and procedures of [RFC4145] if a "a=setup:passive" or "a=setup:actpass" attribute was received in the SDP offer and if the PoC Client will use an existing TCP connection for this PoC Session, if the PoC Client supports NAT traversal according to [RFC4145].

- 3. SHALL include for any Media-floor Control Entity, that is offered in the SDP offer and accepted in the SDP answer, the media-level section of each offered Media-floor Control Entity consisting of:

a) the format list field for the Media-floor Control Entity is set to "TBCP";

b) the Media-floor Control Entity parameters selected from those in the SDP offer contained in the SIP INVITE request or the SIP re-INVITE request within a Pre-established Session, including if needed the TBCP MIME parameter "multimedia" with the appropriated value as specified in E.3 "*SDP Extensions*";

c) the port number for Media-floor Control Entity selected as specified in [OMA-PoC-UP] "*Port numbers*"; and,

d) the "a=floorid:0 mstrm" attribute with value(s) referencing the Media Stream as specified in [RFC4583] intended to be connected the Media-floor Control Entity except when only PoC Speech with Talk Burst Control Protocol as specified in [OMA-POC-1-UP] is accepted;

- 4. SHALL mark as rejected according to rules and procedures of [RFC3264] the Media-floor Control Entity and all the Media Streams bound to the rejected Media-floor Control Entity, if the Media-floor Control Entity is either rejected or not supported;
- 5. SHALL mark as rejected according to rules and procedures of [RFC3264] the Media Streams rejected or not supported;
- 6. SHOULD include a QoE Profile attribute, as specified in subclause E.3.2 "*QoE Profile*" with the following value, if QoE Profiles are provisioned to the PoC Client:

a) the value of the Local QoE Profile corresponding to the QoS achieved by the PoC Client for the PoC Session if the SDP answer is used in the modification of a PoC Session.

b) the value of the Local QoE Profile for the PoC Session in other case. The chosen Local QoE Profile SHOULD be equal to the QoE Profile indicated in the received SDP offer, if allowed according to the QoE Profiles provisioned to the PoC Client. Otherwise it SHOULD be the highest QoE Profile provisioned to the PoC Client.

When composing an SDP answer, the PoC Client:

- 1. SHALL bind the media-level section that identifies PoC Speech to the corresponding Media-floor Control Entity as in the SDP offer, if PoC Speech is accepted;
- 2. SHALL bind the media-level section that identifies Video to the corresponding Media-floor Control Entity as in the SDP offer, if Video is accepted;
- 3. SHALL bind the media-level section that identifies Audio to the corresponding Media-floor Control Entity as in the SDP offer, if Audio is accepted; and
- 4. SHALL bind the media-level section that identifies Discrete Media to the corresponding Media-floor Control Entity as in the SDP offer, if Discrete Media is accepted and bound to the Media-floor Control Entity.

When the SIP/IP Core corresponds to 3GPP/3GPP2 IMS, the PoC Client SHALL use 3GPP/3GPP2 IMS mechanisms according to rules and procedures of [3GPP TS 24.229] / [3GPP2 X.S0013.4] with the clarifications given in this subclause.

#### 6.2.1.2 Auto-answer case

Upon receiving an initial SIP INVITE request, the PoC Client SHALL perform the auto-answer procedures described in this subclause if any of the following conditions are true:

- the incoming SIP INVITE request contained an Answer-Mode header with the value 'Auto' as specified in [draftanswermode] and the PoC Client is set to Automatic Answer Mode; or
- the incoming SIP INVITE request contained a Priv-Answer-Mode header with the value 'Auto' as specified in [draft-answermode], and the PoC Client does not already have an established PoC Session;

otherwise, do not continue with the rest of the steps in this subclause.

The PoC Client:

- 1. SHALL validate that the Media Parameters and at least one codec offered in the SIP INVITE request are acceptable to the PoC Client and if not, reject the request with a SIP 488 "Not Acceptable Here" response. Otherwise, continue with the rest of the steps;

- 2. SHALL, if the PoC Dispatcher or PoC Fleet Member capability is supported, check for the Dispatch Type uriparameter according to subclause E.5.2 "*Dispatch Type uri-parameter*" in the Contact header. If it is present, the PoC Client:

a) SHOULD notify information about the type of Dispatch PoC Session to the PoC User based on the information received in the Dispatch Type uri-parameter; and,

b) SHOULD notify about the role to be adopted in the Dispatch PoC Session to the PoC User based on the presence or absence of an Accept-Contact header with the PoC Dispatcher feature tag '+g.poc.dispatcher'.

- NOTE: The PoC Client is invited as PoC Fleet Member to a Dispatch PoC Session when the Dispatch Type uriparameter is received but the PoC Dispatcher feature tag is not received in the initial invitation. The PoC Client is invited as PoC Dispatcher to a Dispatch PoC Session when both the Dispatch Type uri-parameter and the PoC Dispatcher feature tag are received in the initial invitation.
- 3. SHALL accept the request and generate a SIP 200 "OK" response as specified in the subclause 6.2.1.1 "*General*" towards the PoC Server;
- 4. SHALL include in a SIP 200 "OK" response a MIME SDP body as an SDP answer to the SDP offer in the incoming SIP INVITE request as specified in the subclause 6.2.1.1a "SDP answer generation";
- 5. SHALL, if the PoC Dispatcher capability is supported, check the presence in the SIP INVITE request of an Accept-Contact header with the PoC Dispatcher feature tag '+g.poc.dispatcher' along with 'require' and 'explicit' parameters. If it is present, the PoC Client SHALL add the PoC Dispatcher feature tag '+g.poc.dispatcher' in the Contact header of the SIP 200 "OK" response.
- 6. SHALL send the SIP 200 "OK" response towards the PoC Server according to rules and procedures of the SIP/IP Core;
- 7. MAY notify the Media Burst Control Scheme to the PoC User if received the indication of Media Burst Control Scheme;
- 8. SHALL interact with the User Plane as specified in [OMA-PoC-UP] "*PoC Client procedures at PoC Session initialization*"; and,
- 9. SHOULD inform the PoC Server performing the Controlling PoC Function, as specified in section 6.1.4.4 "*User Plane Adaptation*", of the achieved QoE Profile, if a QoE Profile was negotiated and if the PoC Client is unable to obtain that negotiated QoE Profile according to the parameters provisioned to the PoC Client, as specified in subclause 5.8 "*QoE Profiles*".

When the SIP/IP Core corresponds with 3GPP/3GPP2 IMS, the PoC Client SHALL use 3GPP/3GPP2 IMS Session establishment mechanisms according to rules and procedures of [3GPP TS 24.229] / [3GPP2 X.S0013.4] with the clarifications given in this subclause.

#### 6.2.1.3 Manual-answer case

Upon receiving an initial SIP INVITE request, if any of the following conditions are true:

- the incoming SIP INVITE request contained an Answer-Mode header with the value 'Manual;Require' as specified in [draft-answermode];
- the PoC Client is set to Manual Answer Mode and the incoming SIP INVITE request did not contain a Priv-Answer-Mode header with the value 'Auto' as specified in [draft-answermode]; or,
- the incoming SIP INVITE request contained a Priv-Answer-Mode header with the value 'Auto' as specified in [draft-answermode] and the PoC Client has an already established PoC Session

or upon receiving a SIP re-INVITE request within a Pre-established Session without associated PoC Session, the PoC Client:

- 1. SHALL validate that the Media Parameters and at least one codec offered in the SIP INVITE request/SIP re-INVITE request are acceptable to the PoC Client and if not, reject the request with a SIP 488 "Not Acceptable Here" response. Otherwise, continue with the rest of the steps;
- 2. SHOULD indicate to the PoC User if maximum amount of Simultaneous PoC Sessions are exceeded with this PoC Session in case Simultaneous PoC Sessions are supported. When accepting an incomingPoC Session invitation in case maximum amount of Simultaneous PoC Sessions are exceeded, one of the on-going PoC Sessions SHALL be released as described in the subclause 6.1.6 "*PoC Client leaving a PoC Session*";

- NOTE 1: How the PoC Client interacts with the PoC User to determine which PoC Session to release is an implementation issue.
- 3. SHALL, if the PoC Dispatcher or PoC Fleet Member capability is supported, check for the Dispatch Type uriparameter according to subclause E.5.2 "*Dispatch Type uri-parameter*" in the Contact header. If it is present, the PoC Client:

a) SHOULD notify information about the type of Dispatch PoC Session to the PoC User based on the information received in the Dispatch Type uri-parameter; and,

b) SHOULD notify about the role to be adopted in the Dispatch PoC Session to the PoC User based on the presence or absence of an Accept-Contact header with the PoC Dispatcher feature tag '+g.poc.dispatcher'.

- NOTE 2: The PoC Client is invited as PoC Fleet Member to a Dispatch PoC Session when the Dispatch Type uriparameter is received but the PoC Dispatcher feature tag is not received in the initial invitation. The PoC Client is invited as PoC Dispatcher to a Dispatch PoC Session when both the Dispatch Type uri-parameter and the PoC Dispatcher feature tag are received in the initial invitation.
- 4. SHALL generate a SIP 180 "Ringing" response as specified in the subclause 6.2.1.1 "General";
- 5. SHALL, if the PoC Dispatcher capability is supported, check the presence in the SIP INVITE request/SIP re-INVITE request of an Accept-Contact header with the PoC Dispatcher feature tag '+g.poc.dispatcher' along with 'require' and 'explicit' parameters. If it is present, the PoC Client SHALL add the PoC Dispatcher feature tag '+g.poc.dispatcher' in the Contact header of the SIP 180 'Ringing' response.
- 6. SHALL send the SIP 180 'Ringing' response to the PoC Server;
- 7. SHALL send a SIP 480 "Temporarily Unavailable" response towards the PoC Server if the PoC User declines the PoC Session invitation or a SIP 408 "Request Timeout" response if the invitation times out and do not continue with the rest of the steps;
- 8. SHALL send a SIP 302 "Moved Temporarily" response towards the PoC Server if the PoC User wants to redirect the invitation to a NW PoC Box and SHALL include the address of the NW PoC Box in the Contact header according to rules and procedures of [RFC3261] if the NW PoC Box address is provisioned in the PoC Client and if the NW PoC Box is supported by the PoC Client and provided there is no Reject-Contact header with the feature tags 'sip.automata' and 'sip.actor' with the value 'msg-taker' along with and 'require' and 'explicit' is not included in the initial SIP INVITE request. and do not continue with the rest of the steps.
- 9. SHALL perform the procedures specified in 8.3.1 "*UE PoC Box Invited to a PoC Session*", if the PoC User decides to have the UE PoC Box accept the PoC Session and do not continue with the rest of the steps;
- 10. SHALL generate a SIP 200 "OK" response to the SIP INVITE request/SIP re-INVITE request as specified in the subclause 6.2.1.1 "General" if the PoC User accepts the PoC Session invitation;
- 11. SHALL include in the SIP 200 "OK" response a MIME SDP body as an SDP answer to the SDP offer in the incoming SIP INVITE request/SIP re-INVITE request as specified in the subclause 6.2.1.1a "SDP answer generation";
- 12. SHALL, if the PoC Dispatcher capability is supported, check the presence in the SIP INVITE request/SIP re-INVITE request of an Accept-Contact header with the PoC Dispatcher feature tag '+g.poc.dispatcher' along with 'require' and 'explicit' parameters. If it is present, the PoC Client SHALL add the PoC Dispatcher feature tag '+g.poc.dispatcher' in the Contact header of the SIP 200 "OK" response;
- 13. SHALL send the SIP 200 "OK" response to the PoC Server;
- 14. SHALL interact with the User Plane as specified in [OMA-PoC-UP] "*PoC Client procedures at PoC Session initialization*";
- 15. MAY notify the Media Burst Control Scheme to the PoC User if the PoC User acceptes the PoC Session invitation and the indication of Media Burst Control Scheme is received; and,
- 16. SHOULD inform the PoC Server performing the Controlling Function, as specified in subclause 6.1.4.4 "User Plane Adaptation", of the achieved QoE Profile, if a QoE Profile was negotiated and if the PoC Client is unable to obtain that negotiated QoE Profile according to the parameters provisioned to the PoC Client, as specified in subclause 5.8 "QoE Profiles".

NOTE 3: If the PoC User is invited as PoC Fleet Member to a Dispatch PoC Session and the PoC Fleet Member capability is supported, it is recommended that the PoC Clients sets the new Dispatch PoC Session to be the Primary PoC Session as specified in subclause 6.1.12.1 "PoC Client setting PoC Session priority".

When the SIP/IP Core corresponds with 3GPP/3GPP2 IMS, the PoC Client SHALL use 3GPP/3GPP2 IMS Session establishment mechanisms according to rules and procedures of [3GPP TS 24.229] / [3GPP2 X.S0013.4] with the clarifications given in this subclause.

# 6.2.2 PoC Client receiving a PoC Session modification request

#### 6.2.2.1 General

NOTE 1: This subclause provides common procedures for other subclauses and is not meant to be applied unless referenced.

A PoC Client can receive a request to modify the existing PoC Session. The PoC Session modification can be due to changing Media Parameters, adding Media Streams to the PoC Session, removing Media Streams from the PoC Session or changing the bindings between Media Streams and Media-floor Control Entities.

NOTE 2: The handling of a SIP re-INVITE request for Pre-established Session without associated PoC Session is described in subclause 6.2.1 "PoC Client invited to a PoC Session".

Upon receiving a SIP UPDATE request, the PoC Client SHALL perform the actions as specified in subclause 6.2.2.2 "PoC Client receiving a request for User plane adaptation".

Upon receiving a SIP re-INVITE request with a MIME SDP body, the PoC Client:

- 1. SHALL perform the actions as specified in subclause 6.2.2.2 "PoC Client receiving a request for User plane adaptation", if the offered Media Streams are the same as Media Streams used by the PoC Client in the PoC Session and if the current Media-floor Control Entity binding of each Media used by the PoC Client and offered to the PoC Client is the same in the received SDP offer; or
- 2. SHALL perform the actions as specified in subclause 6.2.2.3 "*PoC Client receiving a request to add and disconnect Media*", if the offered Media Streams are not the same as Media Streams used by the PoC Client in the PoC Session or if the current Media-floor Control Entity binding of a Media used by the PoC Client and offered to the PoC Client is not the same as in the received SDP offer.

When the SIP/IP Core corresponds to 3GPP/3GPP2 IMS, the PoC Client SHALL use 3GPP/3GPP2 IMS mechanisms according to rules and procedures of [3GPP TS 24.229] / [3GPP2 X.S0013.4] with the clarifications given in this subclause.

#### 6.2.2.2 PoC Client receiving a request for User plane adaptation

Upon receiving a SIP UPDATE request, or a SIP re-INVITE request with a MIME SDP body including a new SDP offer as specified by [RFC3264] and [RFC4566], the PoC Client:

- 1. SHALL validate that the Media Parameters and at least one codec are acceptable to the PoC Client and if not,
  - a) select a subset of the received Media Parameters; or,

b) reject the request with a SIP 488 "Not Acceptable Here" response towards the PoC Server according to rules and procedures of SIP/IP Core. Otherwise, continue with the rest of the steps;

- 2. SHALL interact with the User Plane as specified in [OMA-PoC-UP] "User Plane adaptation" for activating new Media Parameters;
- 3. SHALL generate a SIP 200 "OK" according to rules and procedures of [RFC3261];
- 4. SHALL include the Session-Expires header in the SIP 200 "OK" response to the SIP UPDATE or SIP re-INVITE request and re-start the SIP Session timer according to rules and procedures specified in [RFC4028], "UAS Behavior". The "refresher" parameter in the Session-Expires header SHALL be set to 'uas'.
- 5. SHALL include the option tag 'timer' in the Require header;

- 6. SHALL include the accepted Media Parameters in a MIME SDP body as the SDP answer to the SDP offer in the SIP UPDATE or SIP re-INVITE request as specified in the subclause 6.2.1.1a "SDP answer generation";
- 7. SHALL send the SIP 200 "OK" response towards the PoC Server according to rules and procedures of SIP/IPCore;
- 8. MAY notify the Media Burst Control Scheme to the PoC User if received the indication of Media Burst Control Scheme; and,
- 9. SHOULD inform the PoC Server performing the Controlling PoC Function, as specified in section 6.1.4.4 "User Plane Adaptation", of the achieved QoE Profile, if a QoE Profile was negotiated and if the PoC Client is unable to obtain that negotiated QoE Profile according to the parameters provisioned to the PoC Client, as specified in subclause 5.8 "QoE Profiles".

When the SIP/IP Core corresponds with 3GPP/3GPP2 IMS, the PoC Client SHALL use 3GPP/3GPP2 IMS mechanisms according to rules and procedures of [3GPP TS 24.229] / [3GPP2 X.S0013.4] with the clarifications given in this subclause.

### 6.2.2.3 PoC Client receiving a request to add and disconnect Media Streams

When PoC Client receives a request to add a new Media Stream to the existing PoC Session, to remove currently used Media Stream from the PoC Session, to change the Media-floor Control Entity binding of a used Media in the PoC Session or a combination of these, the PoC Client:

- 1. SHALL validate that the offered Media Streams are supported by the PoC Client, and mark the not supported Media Streams as rejected in the SDP offer according to rules and procedures of [RFC3264];
- 2. SHALL, for each offered Media Stream not yet rejected, validate that at least one offered codec or offered Media format is supported by the PoC Client, and if not, reject the particular Media Stream in the SDP offer according to rules and procedures of [RFC3264];
- 3. SHALL, for each offered Media Stream not yet rejected, validate that the Media Parameters are acceptable for the PoC Client and if not, reject the particular Media Stream in the SDP offer according to rules and procedures of [RFC3264];
- 4. SHALL reject the request with a SIP 488 "Not Acceptable Here" response towards the PoC Server according to rules and procedures of SIP/IP Core, if all offered Media Stream are rejected. Otherwise, continue with the rest of the steps;
- 5. SHALL, for the offered Media Stream, which were not yet rejected and which are not used currently or if the current Media-floor Control Entity binding of a Media used by the PoC Client and offered to the PoC Client is not the same as in the received SDP offer, either

a) prompt the request to the PoC User for acceptance if Manual Answer Mode is required by the PoC User for the offered Media Type. If the PoC User decides not to accept the Media Stream, reject the Media Stream in the SDP offer according to rules and procedures of [RFC3264];

b) reject the Media Stream in the SDP offer according to rules and procedure of [RFC3264]; or,

c) accept the Media Stream.

- NOTE: A SIP re-INVITE request cannot include an Answer-Mode header as specified in [draft-answermode] so the PoC Server does not indicate whether the PoC Client is to accept the offered Media automatically or not based upon the <allow-auto-answermode> action associated to the Invited PoC User. The PoC Client therefore needs to determine whether to accept the offered Media automatically or not based upon the local preferences of the PoC User stored on the PoC Client.
- 6. SHALL generate SIP 200 "OK" response according to rules and procedures of [RFC3261];
- 7. SHALL include in the SIP 200 "OK" response an SDP answer to the SDP offer as specified in subclause 6.2.1.1a "*SDP answer generation*";
- 8. SHALL send the SIP 200 "OK" response towards the PoC Server according to rules and procedures of SIP/IP Core;
- 9. SHALL interact with User Plane as specified in [OMA-PoC-UP] "User Plane adaptation", if the SDP answer contains changes in the Media Parameters, Media formats or codecs compared to the previously agreed SDP;
- 10. SHALL interact with User Plane as specified in [OMA-PoC-UP] "PoC Client procedures when disconnecting from a Media Type", if the SDP answer contains a Media Stream, that is currently used by the PoC Client, marked as

rejected or if the current Media-floor Control Entity binding of a Media used by the PoC Client and offered to the PoC Client is not the same as in the received SDP offer; and,

- 11. SHALL interact with User Plane as specified in [OMA-PoC-UP] "PoC Client procedures when connecting to a Media Type", if the SDP answer contains an accepted Media which is not currently used by the PoC Client in the PoC Session or if the current Media-floor Control Entity binding of a Media used by the PoC Client and offered to the PoC Client is not the same as in the received SDP offer.

When NAT traversal is supported by the PoC Client and when the PoC Client is behind NAT generation of SIP responses is done as specified in this subclause and as specified in [sip-outbound].

When the SIP/IP Core corresponds to 3GPP/3GPP2 IMS, the PoC Client SHALL use 3GPP/3GPP2 IMS mechanisms according to rules and procedures of [3GPP TS 24.229] / [3GPP2 X.S0013.4] with the clarifications given in this subclause.

# 6.2.3 PoC Client receiving a PoC Session release request

#### 6.2.3.1 PoC Session release request – On-demand Session case

Upon receiving a SIP BYE request, the PoC Client:

- 1. SHALL interact with the User Plane as specified in [OMA-PoC-UP] "*PoC Client procedures at PoC Session release*"; and,
- NOTE 1: Resulting User Plane processing is completed before the next step is performed.
- NOTE 2: If the SIP BYE request contains a Reason header according to rules and procedures of [RFC 4411], the PoC Client can display a message to the PoC User containing the text from the Reason header.
- 2. SHALL send SIP 200 "OK" response towards PoC Server according to rules and procedures of the SIP/IP Core.

When the SIP/IP Core corresponds with 3GPP/3GPP2 IMS, the PoC Client SHALL use 3GPP/3GPP2 IMS mechanisms according to rules and procedures of [3GPP TS 24.229] / [3GPP2 X.S0013.4] with the clarifications given in this subclause.

#### 6.2.3.2 PoC Session release request – Pre-established Session case

Upon receiving a release request on the User Plane as specified in [OMA-PoC-UP] "PoC Session control state diagram – *Pre-established Session*", the PoC Client SHALL regard the PoC Session within the Pre-established Session as released and interact with the User Plane as specified in [OMA-PoC-UP] "PoC Client procedures at PoC Session release".

NOTE: If the Media Streams of the Pre-established Session were modified by the PoC Session initiation or a PoC Session modification, the PoC Client can initiate the Pre-established Session modification in 6.1.4.8 "*Pre-established Session modification*" to restore the Media Streams used before the association of the PoC Session with the Pre-established Session.

## 6.2.4 PoC Client receiving an Instant Personal Alert

Upon receiving a SIP MESSAGE request containing the PoC feature tag '+g.poc.talkburst' in the Accept-Contact header field, and a non-anonymous Authenticated Originator's PoC Address, the PoC Client:

NOTE 1: The value of the content-type is outside the scope of this specification.

- 1. MAY reject the SIP MESSAGE request with an appropriate reject code specified in [RFC3428] and [RFC3261] e.g.

a) when the PoC Client determines that there is not enough resources to handle the SIP MESSAGE request; or, b) any other reason outside the scope of this specification.

NOTE 2: The decision to reject the SIP MESSAGE request can e.g. be based on procedures between the PoC Client and the PoC User outside the scope of this specification.

Otherwise continue with the rest of the steps;

- 2. SHALL generate a SIP 200 "OK" response according to rules and procedures of [RFC3428];
- 3. SHALL include the Server header to indicate the PoC release version as specified in subclause E.4.1 "*Release version in User-agent and Server headers*";
- 4. SHALL send the SIP 200 "OK" response towards the PoC Server according to rules and procedures of the SIP/IP Core; and,
- 5. MAY indicate to the PoC User that an Instant Personal Alert was received.

The PoC Client MAY use the procedures specified in subclause 6.1.3.2.2 "PoC Client initiates an Ad-hoc PoC Group Session and 1-1 PoC Session" or in subclause 6.1.3.3.1 "PoC Client initiates an Ad-hoc PoC Group Session and 1-1 PoC Session" to initiate a 1-1 PoC Session with the PoC User identified in the Authenticated Originator's PoC Address.

When the SIP/IP Core corresponds with 3GPP/3GPP2 IMS, the PoC Client SHALL use 3GPP/3GPP2 IMS mechanisms according to rules and procedures of [3GPP TS 24.229] / [3GPP2 X.S0013.4] with the clarifications given in this subclause.

# 6.2.5 PoC Client receiving a Group Advertisement

Upon receiving a SIP MESSAGE request containing an Accept-Contact header including the PoC feature tag '+g.poc. groupad' the PoC Client:

- 1. MAY reject the SIP MESSAGE request with an appropriate reject code specified in [RFC3428] and [RFC3261] e.g;

a) when the PoC Client determines that there is not enough resources to handle the SIP MESSAGE request; or,

b) any other reason outside the scope of this specification.

Otherwise, continue with the rest of the steps.

- NOTE 1: The decision to reject the SIP MESSAGE request can e.g. be based on procedures between the PoC Client and the PoC User outside the scope of this specification.
- NOTE 2: The case that PoC Client does not support the Group Advertisement is not needed to cover, because in this case the PoC Client has not registered the PoC feature tag '+g.poc.groupad' to the SIP/IP Core and will not receive a Group Advertisement message.
- 2. SHALL generate a 200 "OK" response according to rules and procedures of [RFC3428];
- 3. SHALL include the Server header to indicate the PoC release version as specified in subclause E.4.1 "*Release version in User-agent and Server headers*";
- 4. SHALL send the SIP 200 "OK" response towards the PoC Server according to rules and procedures of the SIP/IP Core.
- 5. SHOULD act based on the received Group Advertisement (e.g. by showing the advertisement to the PoC User);
- 6. SHOULD render the text content in Subject header to the PoC User if text is included in the Subject header and if Text Content is supported by the PoC Client; and,
- 7. SHOULD retrieve and render the referenced media content in the Call-Info header according to rules and procedures of [RFC 3261] if a reference is included in the Call-Info header, and if Referenced Media Content and referenced Media Type(s) are supported by the PoC Client.
- NOTE 3: The PoC User can store information about the group received in the Group Advertisement locally in the PoC Client or in Shared List XDMS using procedures as specified in [XDM-Core] "*Procedures at the XDM Client*" and using the application usage as specified in [OMA-PoC-Document-Mgmt] "*Group Usage List*".

When the SIP/IP Core corresponds with 3GPP/3GPP2 IMS, the PoC Client SHALL use 3GPP/3GPP2 IMS mechanisms according to rules and procedures of [3GPP TS 24.229] / [3GPP2 X.S0013.4] with the clarifications given in this subclause.

# 6.2.6 PoC Client receiving a PoC Session SIP CANCEL request

#### 6.2.6.1 PoC Session SIP CANCEL request - On-demand Session case

Upon receiving a SIP CANCEL request, the PoC Client SHALL behave as UAS according to rules and procedures of [RFC3261].

When the SIP/IP Core corresponds with 3GPP/3GPP2 IMS, the PoC Client SHALL use 3GPP/3GPP2 IMS mechanisms according to rules and procedures of [3GPP TS 24.229] / [3GPP2 X.S0013.4] with the clarifications given in this subclause.

## 6.2.7 Simultaneous PoC Session control procedures

PoC Client MAY use Simultaneous PoC Session control procedures if the PoC Server of the Home PoC Network supports Simultaneous PoC Sessions. The Invited PoC Client MAY change the PoC Session priority or PoC Session locking or both during a PoC Session as specified in subclauses 6.1.12.1 "PoC Client Setting PoC Session Priority" and 6.1.12.2 "PoC Client handling of PoC Session locking".

NOTE: The PoC Session locking is automatically released when the PoC Session is ended.

# 6.2.8 PoC Client receiving Discrete Media as a SIP MESSAGE

Upon receiving a SIP MESSAGE request either

- 1. outside the SIP dialog used for a PoC Session containing the PoC feature tag '+g.poc.discretemedia' in the Accept-Contact header field; or,
- 2. inside the SIP dialog used for the PoC Session;

the PoC Client:

- 1. SHALL perform the actions specified in [OMA\_IM\_TS\_Endorsement] "PoC Client receives SIP MESSAGE".
- NOTE: Responses for the SIP MESSAGE request are described in [OMA\_IM\_TS\_Endorsement] "*PoC Client receives* SIP MESSAGE".

When the SIP/IP Core corresponds with 3GPP/3GPP2 IMS, the PoC Client SHALL use 3GPP/3GPP2 IMS mechanisms according to rules and procedures of [3GPP TS 24.229] / [3GPP2 X.S0013.4] with the clarifications given in this subclause.

# 6.2.9 PoC Client receiving an FDCFO Proceed SIP MESSAGE

Upon receiving a SIP MESSAGE request containing the PoC feature tag '+g.poc.fdcfo in the Accept-Contact header field, the PoC Client:

- 1. MAY reject the SIP MESSAGE request with an appropriate response code specified in [RFC3428] and [RFC3261]

a) when the PoC Client determines that there is not enough resources to handle the SIP MESSAGE request; or,b) any other reason outside the scope of this specification.

NOTE 1: The decision to reject the SIP MESSAGE request can e.g. be based on procedures between the PoC Client and the PoC User outside the scope of this specification.

Otherwise continue with the rest of the steps;

- 2. SHALL generate a SIP 200 "OK" response according to rules and procedures of [RFC3428];
- 3. SHALL include the Server header to indicate the PoC release version as specified in subclause E.4.1 "*Release version in User-agent and Server headers*";
- 4. SHALL send the SIP 200 "OK" response towards the PoC Server according to rules and procedures of the SIP/IP Core; and,

- 5. SHOULD inform the PoC User of arrival of the FDCFO request;

If the PoC User accepts the switch to full duplex voice call, the PoC Client:

a) SHOULD release the PoC Session as specified in subclause 6.1.6 "PoC Client leaving a PoC Session"; or,

b) SHOULD remove the PoC Speech from the PoC Session as specified in subclause 6.1.4.6 "*Adding and disconnecting from Media*" if other Media Types than PoC Speech are used in the PoC Session.

- NOTE 2: If PoC User accepts the switch to the full duplex voice call, the full duplex voice client collocated with the PoC Client initiates a full duplex call to one of the full duplex voice call addresses.
- NOTE 3: The timing of the PoC Session release and the PoC Session modification is not specified in detail, the PoC Session release or the PoC Session modification can be postponed until after the full duplex voice client collocated with the PoC Client successfully establishes the full duplex voice call

When the SIP/IP Core corresponds with 3GPP/3GPP2 IMS, the PoC Client SHALL use 3GPP/3GPP2 IMS mechanisms according to rules and procedures of [TS24.229] / [3GPP2 X.S0013.4] with the clarifications given in this subclause.

## 6.2.10 PoC Client receiving capability query

NOTE 1: Only the terminating side capability query procedures are described since any entity can send the SIP OPTIONS request

Upon receiving a SIP OPTIONS request, the PoC Client:

- 1. SHALL handle the SIP OPTIONS request as an SIP INVITE request as specified in the subclause 6.2.1.2 "*Auto-answer case*" or in the subclause 6.2.1.3 "*Manual-answer case*" modified as follows:

a) any procedure checking the offered Media Types, offered the Media-floor Control Entities or the offered Media-floor Control Entity bindings are executed as if a MIME SDP body containing MBCP with bound PoC Speech was received;

- b) the interactions with the User Plane are not performed;
- c) the PoC User is not alerted and no information is rendered, indicated or displayed to the PoC User; and,
- d) if generating the SIP 200 "OK" response, the PoC Client additionally:

i. SHOULD include in the SIP response an Allow header with the supported SIP methods according to rules and procedures of [RFC3261];

ii. SHOULD include in the SIP response an Accept header with the supported MIME body Media Types according to rules and procedures of [RFC3261];

iii. SHOULD include in the SIP response an Accept-Encoding header with the supported encoding formats according to rules and procedures of [RFC3261];

iv. SHOULD include in the SIP response a Supported header with an option tag 'timer' according to rules and procedures of [RFC3261];

v. SHALL either remove the Contact header from the SIP response or SHALL replace the Contact header value in the SIP response with the PoC Address of the PoC User according to rules and procedures of [RFC3261]; and,

vi. SHALL either remove the MIME SDP body from the SIP response or SHALL replace the MIME SDP body in the SIP response with a MIME SDP body containing the Media Types, the Media-floor Control Entities and the Media-floor Control Entity bindings supported by the PoC Client according to rules and procedures of [RFC3261].

NOTE 2: The MIME SDP body included in the SIP 200 "OK" response to the SIP OPTIONS request is not an SDP answer.

When the SIP/IP Core corresponds with 3GPP/3GPP2 IMS, the PoC Client SHALL use 3GPP/3GPP2 IMS Session establishment mechanisms according to rules and procedures of [3GPP TS 24.229] / [3GPP2 X.S0013.4] with the clarifications given in this subclause.

# 7. Procedures at the PoC Server

# 7.1 Determination of PoC Server role

This subclause describes how a PoC Server determines its role when receiving an initial or a stand-alone SIP request.

The behaviour in the PoC Server when receiving SIP requests within an existing SIP dialog is described under the respective PoC Server role.

Once the role is decided the role SHALL be kept until the SIP dialog is released, or until the stand-alone transaction is done.

# 7.1.1 Reception of an initial SIP INVITE request

Upon receiving an initial SIP INVITE request the PoC Server:

- 1. SHALL if it is the Originating PoC Service Point Trigger and

a) if the SIP URI in the Request-URI of the SIP INVITE request corresponds to the Conference-factory-URI of the PoC service in the network served by the PoC Server but the SIP INVITE request does not include a URIlist of the PoC Users to be invited the PoC Server SHALL perform the role of Participating PoC Function and continue as specified in subclause 7.3.1.2 "*Pre-established Session*"; or,

b) otherwise the PoC Server SHALL perform the role of the Participating PoC Function as specified in 7.3.1.4 "*PoC Session establishment or rejoin using On-demand Session*".

- 2. SHALL if it is the Terminating PoC Service Point Trigger and

a) if the SIP URI in the Request-URI of the SIP INVITE request corresponds to a PoC Group owned by the PoC Server or if the SIP URI in the Request-URI of the SIP INVITE request corresponds to a PoC Session Identity generated by the PoC Server, the PoC Server SHALL continue as specified in subclause 7.2.1.1b "*PoC Session setup request*"; or,

b) if the SIP-URI in the Request-URI of the SIP INVITE request corresponds to a PoC User served by the PoC Server the PoC Server SHALL perform the role of Participating PoC Function and continue as specified in subclause 7.3.2.2 "*PoC Session invitation request*"; or,

c) if the SIP URI in the Request-URI of the SIP INVITE request is unknown to the PoC Server the PoC Server SHALL perform the actions specified in subclause 7.5.2 "Conference URI does not exist".

- 3. SHALL if it is the unregistered PoC Service Point Trigger and

a) if the PoC Server supports PoC Box functionality and the "allow" attribute of the <allow-offline-storage> element as specified in [OMA-PoC-Document-Mgmt] is set to 'true' the PoC Server SHALL determine whether to route the SIP INVITE request to a PoC Box as specified in subclause 7.3.2.2.5.1 "*Determination of routing to a PoC Box upon an incoming invitation*" and if it was determined to route the invitation to a NW PoC Box the PoC Server SHALL route the request to a NW PoC Box as specified in subclause 7.3.2.2.5.3 "*Forward invitations to a NW PoC Box*" and not continue with the rest of the steps;.

b) Otherwise the PoC Server SHALL respond with a SIP 480 "Temporarily Unavailable" response.

## 7.1.2 Reception of a SIP REFER request

Upon receiving a SIP REFER request outside of an existing SIP dialog the PoC Server

- 1. SHALL if it is the Originating PoC Service Point Trigger continue as specified in subclause 7.3.1.8 "SIP REFER request received"; or,
- 2. SHALL if it is the Terminating PoC Service Point Trigger and

a) if the SIP REFER request is received with a Refer-To header without a method parameter in the Refer-To URI or when the method parameter is set to "INVITE" in the Refer-To URI, then:

i. if the Refer-To URI includes an Accept-Contact header with the PoC Dispatcher feature tag '+g.poc.dispatcher' along with 'require' and 'explicit' parameters, continue as specified in subclause 7.2.1.24 "*PoC Dispatcher role transfer request*".

ii. otherwise, continue as specified in subclause 7.2.1.8 "Adding Participants to PoC Session request";

or

b) if the method parameter is set to "BYE" in the Refer-To header

i. continue as specified in subclause 7.2.1.9.2 "SIP REFER BYE request received when using a Preestablished Session" in case of a Pre-established Session; or,

ii. continue as specified in subclause 7.2.1.9.4 "SIP REFER BYE request received when using an Ondemand Session" in case of an On-demand Session.

# 7.1.3 Reception of a SIP MESSAGE request

Upon receiving a SIP MESSAGE request containing the PoC feature tag '+g.poc.talkburst' in the Accept-Contact header the PoC Server:

- 1. SHALL if it is the Originating PoC Service Point Trigger continue as specified in subclause 7.4.1.1 "Instant Personal Alert procedure at originating PoC Server"; or,
- 2. SHALL if it is the Terminating PoC Service Point Trigger continue as specified in subclause 7.4.1.2 "Instant Personal Alert procedure at terminating PoC Server".

Upon receiving a SIP MESSAGE request containing the PoC feature tag '+g.poc.discretemedia' in the Accept-Contact header the PoC Server:

- 1. SHALL if it is the Originating PoC Service Point Trigger continue as specified in subclause 7.3.1.16 "Discrete Media request"; or,
- 2. SHALL if the Terminating PoC Service Point Trigger and the Request-URI contains a SIP URI corresponding to a PoC Group or PoC Session Identity known by the PoC Server, continue as specified in the subclause 7.2.1.23 *"Discrete Media request"*; or,
- 3. SHALL if it is the Terminating PoC Service Point Trigger and the Request-URI contains a SIP-URI corresponding to a PoC User served by the PoC Server continue as specified in subclause 7.3.2.8 "Discrete Media request".

Upon receiving a SIP MESSAGE request containing the PoC feature tag '+g.poc.fdcfo' in the Accept-Contact header the PoC Server:

- 1. SHALL if it is the Originating PoC Service Point Trigger continue as specified in subclause 7.3.1.17 "FDCFO Proceed request"; or,
- 2. SHALL if the Terminating PoC Service Point Trigger and the Request-URI contains a SIP URI corresponding to a PoC Session Identity known by the PoC Server, continue as specified in the subclause 7.2.1.25 "FDCFO Proceed request"; or,
- 3. SHALL if it is the Terminating PoC Service Point Trigger and the Request-URI contains a SIP-URI corresponding to a PoC User served by the PoC Server continue as specified in subclause 7.3.2.9 "FDCFO Proceed request".

Upon receiving a SIP MESSAGE request containing the PoC feature tag '+g.poc.groupad' in the Accept-Contact header the PoC Server:

- 1. SHALL if it is the Originating PoC Service Point Trigger continue as specified in subclause 7.3.1.11 "Group Advertisement request"; or,
- 2. SHALL if the Terminating PoC Service Point Trigger and the Request-URI contains a SIP URI corresponding to a PoC Group known by the PoC Server, continue as specified in the subclause 7.2.1.12 "Group Advertisement request"; or,
- 3. SHALL if it is the Terminating PoC Service Point Trigger and the Request-URI contains a SIP-URI corresponding to a PoC User served by the PoC Server continue as specified in subclause 7.3.2.7 "Group Advertisement request".

# 7.1.4 Reception of a SIP SUBSCRIBE request

Upon receiving a SIP SUBSCRIBE request outside of an existing SIP dialog the PoC Server:

- 1. SHALL if it is the Originating PoC Service Point Trigger continue as specified in 7.3.1.7 "SIP SUBSCRIBE request"; or,
- 2. SHALL if it is the Terminating PoC Service Point Trigger continue as specified in subclause 7.2.1.11 "PoC Session Participant information Request".

# 7.1.5 Reception of a SIP OPTIONS request

Upon receiving a SIP OPTIONS request containing the PoC feature tag '+g.poc.talkburst' in the Accept-Contact header the PoC Server:

- 1. SHALL if it is the Originating PoC Service Point Trigger continue as specified in the subclause 7.3.1.18 *"Querying for capabilities"*; or,
- 2. SHALL if the Terminating PoC Service Point Trigger and the Request-URI contains a SIP URI corresponding to a PoC Group or PoC Session Identity known by the PoC Server, continue as specified in the subclause 7.2.1.26 *"Querying for capabilities"*; or,
- 3. SHALL if it is the Terminating PoC Service Point Trigger and the Request-URI contains a SIP-URI corresponding to a PoC User served by the PoC Server continue as specified in the subclause 7.3.2.11 "Querying for capabilities".

# 7.2 Controlling PoC Function procedures

## 7.2.1 Request terminating at the Controlling PoC Function

#### 7.2.1.1 General

NOTE 1: This subclause provides common procedures for other subclauses and is not meant to be applied unless referenced.

On receipt of an initial SIP INVITE request the PoC Server

- 1. SHALL cache the supported SIP methods if received in the Allow header;
- 2. SHALL cache SIP feature tags, if received in the Contact header, and if the specific feature tags are supported;
- 3. SHALL create and cache the Nick Name as specified in subclause 5.4 "*Nick Name*"; and,
- 4. SHALL cache the uri-parameter "b2bua", if the uri-parameter is present in the URI of the PoC Server performing Participating PoC Function in the Contact header and if the uri parameter is used according to local policy.

When sending SIP provisional responses with the exception of the SIP 100 "Trying" response to the SIP INVITE request the PoC Server

- 1. SHALL generate the SIP provisional response according to rules and procedures of [RFC3261];
- 2. SHALL include the Server header with the PoC release version as specified in subclause E.4.1 "*Release version in User-agent and Server headers*";
- 3. SHOULD include an Allow header with the SIP methods supported in this SIP dialog according to rules and procedures of [RFC3261];
- 4. SHALL include Authenticated Originator's PoC Address as specified in subclause 5.2 "*Authenticated Originator's PoC Address*"

a) set to the Conference-factory-URI in case of 1-1 PoC Session or Ad-hoc PoC Group Session; or,

b) set to the PoC Group Identity with the Session Type uri-parameter "session=prearranged" or "session=chat" as specified in E.5.1 "*Session Type uri-parameter*" in case of Pre-arranged or Chat PoC Group respectively.

- 5. SHALL include in a Contact header the PoC Session Identity with the feature tag 'isfocus' and the PoC feature tag '+g.poc.talkburst' and the Session Type uri-parameter "session=1-1", or "session=adhoc", or "session=prearranged", or "session=chat" as appropriate for the type of the PoC Session as specified in E.5.1 "Session Type uri-parameter".
- 6. SHALL copy into the Contact header the feature tags 'sip.automata', 'sip.actor' and 'sip.description' with their corresponding value if any of these are included in the Contact header of the incoming received SIP response;

- NOTE 2: If both UE PoC Box and NW PoC Box take part in the PoC Session and a provisional response other than SIP 100 "Trying" was already sent, the feature tag 'sip.actor' has the same value as in the previous provisional response. If both UE PoC Box and NW PoC Box take part in the PoC Session and no provisional response other than SIP 100 "Trying" has been sent yet, the feature tag 'sip.actor' value is either 'principal' or 'msg-taker' according to the PoC Server local policy.
- 7. SHALL include the warning text set to '108 media content in INVITE discarded' as specified in subclause 5.6 "Warning header", if at least one MIME body with media content was removed as specified in subclauses 7.2.1.2 "Ad-hoc PoC Group and 1-1 PoC Session setup request" and 7.2.1.3 "Pre-arranged PoC Group Session setup request";
- 8. SHALL include the warning text set to '108 media content in INVITE discarded' as specified in subclause 5.6 *"Warning header"*, if the text content in the Subject header was removed;
- 9. SHALL include the warning text set to '108 media content in INVITE discarded' as specified in subclause 5.6 *"Warning header"*, if the Alert-Info header or the Call-Info header or both was removed; and,
- NOTE 3: The reason for removing the Subject header and the reason for removing the Alert-Info header or the Call-Info header or both may be a local policy in the PoC Server.
- 10. SHALL include Warning header(s) received in incoming provisional responses to SIP INVITE request with the exception of the SIP 100 "Trying" response.

When sending a SIP 200 "OK" response to the initial SIP INVITE request the PoC Server:

- 1. SHALL generate the SIP 200 "OK" response according to rules and procedures of [RFC3261];
- 2. SHOULD include an Allow header with the SIP methods supported in this SIP dialog according to rules and procedures of [RFC3261];
- 3. SHALL include the Session-Expires header with and start supervising the SIP Session according to rules and procedures of [RFC4028], "UAS Behavior". The "refresher" parameter in the Session-Expires header SHALL be set to 'uac';
- 4. SHALL include the option tag 'timer' in a Require header;
- 5. SHALL include Authenticated Originator's PoC Address as specified in subclause 5.2 "*Authenticated Originator's PoC Address*"

a) set to the Conference-factory-URI in case of 1-1 PoC Session or Ad-hoc PoC Group Session; or,

b) set to the PoC Group Identity with the Session Type uri-parameter "session=prearranged" or "session=chat" as specified in E.5.1 "*Session Type uri-parameter*" in case of the Pre-arranged or Chat PoC Group respectively.

- 6. SHALL include in a Contact header the PoC Session Identity with the feature tag 'isfocus' and the PoC feature tag '+g.poc.talkburst' and the Session Type uri-parameter "session=1-1", or "session=adhoc", or "session=prearranged", or "session=chat" as appropriate for the type of the PoC Session as specified in E.5.1 "Session Type uri-parameter";
- 7. SHALL copy into the Contact header the feature tags, 'sip.automata', 'sip.actor' and 'sip.description' with their corresponding value if any of these are included in the Contact header of the incoming received SIP response;
- NOTE 4: If both UE PoC Box and NW PoC Box take part in the PoC Session and a provisional response other than SIP 100 "Trying" was already sent, the feature tags 'sip.actor' and 'sip.description' have the same value as in the previous provisional response. If both UE PoC Box and NW PoC Box take part in the PoC Session and no provisional response other than SIP 100 "Trying" has been sent yet, the feature tag 'sip.actor' value is either 'principal' or 'msg-taker' according to the PoC Server local policy.
- 8. SHALL include the Server header with the PoC release version as specified in subclause E.4.1 "*Release version in User-agent and Server headers*" if not already included in a SIP provisional response;
- 9. SHALL include the warning text set to '108 media content in INVITE discarded' as specified in subclause 5.6 "Warning header", if at least one MIME body with media content was removed as specified in subclauses 7.2.1.2 "Ad-hoc PoC Group and 1-1 PoC Session setup request" and 7.2.1.3 "Pre-arranged PoC Group Session setup request";

- 10. SHALL include the warning text set to '108 media content in INVITE discarded' as specified in subclause 5.6 "Warning header", if the text content in the Subject header was removed as specified in subclauses 7.2.1.2 "Ad-hoc PoC Group and 1-1 PoC Session setup request" and 7.2.1.3 "Pre-arranged PoC Group Session setup request";
- 11.SHALL include the warning text set to '108 media content in INVITE discarded' as specified in subclause 5.6 "Warning header", if the Alert-Info header or the Call-Info header or both was removed as specified in subclauses 7.2.1.2 "Ad-hoc PoC Group and 1-1 PoC Session setup request" and 7.2.1.3 "Pre-arranged PoC Group Session setup request";
- 12. SHALL include Warning header(s) received in incoming responses to SIP INVITE request; and,
- 13. SHALL include the option tag 'norefersub' in a Supported header according to rules and procedures of [RFC4488].

When sending a SIP 488 "Not Acceptable Here" response to the initial SIP INVITE request, the PoC Server:

- 1. SHALL generate the SIP 488 "Not Acceptable Here" response according to rules and procedures of [RFC3261]; and,
- 2. SHALL perform one of the following actions:
  - a) include in the SIP 488 "Not Acceptable Here" response a MIME SDP body, containing the Media Types, the Media-floor Control Entities and the Media-floor Control Entity bindings as currently used in the PoC Session according to rules and procedures of [RFC3261], if the offered Media Types where none of those currently used in the PoC Session; or,

b) include the warning text set to '107 Not authorized to add <Media Type>' as specified in subclause 5.6 "*Warning header*", if the offered Media Type is not authorized for the PoC User.

When the SIP/IP Core corresponds with 3GPP/3GPP2 IMS, the PoC Server SHALL use 3GPP/3GPP2 IMS Session establishment mechanisms according to rules and procedures of [3GPP TS 24.229] / [3GPP2 X.S0013.4] with the clarifications given in this subclause.

#### 7.2.1.1a SDP answer generation

When receiving an SDP offer to initiate a 1-1 PoC Session, an Ad-hoc PoC Group Session or Pre-arranged PoC Group Session and if the PoC Session does not yet exist, then the PoC Server:

- 1. SHALL accept all the Media with bound Media-floor Control Entities and the Media not bound to Media-floor Control Entity from the received SDP offer, which are allowed by adding Media policy as specified in subclause 7.2.1.21 "*Policy for allowing Media Streams in a PoC Session*", when Unconfirmed Indication is used;
- 2. SHALL accept all the Media with bound Media-floor Control Entities and the Media not bound to Media-floor Control Entity from the received SDP offer, which are allowed by adding Media policy as specified in subclause 7.2.1.21 "*Policy for allowing Media Streams in a PoC Session*", when the PoC Server has received the SDP answer(s) from one or more, but not from all the Invited PoC Clients; or,
- NOTE 1: The conditions for the removal of the Media Type offered by the Inviting PoC Client, accepted by the PoC Server and not accepted by any Invited PoC Client is out of scope of this specification.
- 3. SHALL accept all the Media with bound Media-floor Control Entities and the Media not bound to a Media-floor Control Entities from the received SDP offer which are also accepted in at least one of the received SDP answers from the Invited PoC Clients.
- NOTE 2: The PoC Server as a matter of local policy can wait for a number of answers, for amount of time or for other reasons before sending the SDP answer.
- NOTE 3: In step 3, the adding Media policy is not needed to be checked anymore as it has been already checked when the SDP offers have been sent towards the terminating PoC Clients.

When receiving an SDP offer to initiate a Pre-arranged PoC Group Session that already exists or when receiving an SDP offer to re-join a PoC Session, the PoC Server:

- 1. SHALL accept all the Media Streams with bound Media-Floor Control Entities in the received SDP offer that are currently used in the PoC Session and that are bound to the same Media-Floor Control Entity; and,

- 2. SHALL accept all Discrete Media Streams not bound to a Media-Floor Control Entity in the received SDP offer and which are currently used in the PoC Session without Media-Floor Control Entity binding.

When receiving an SDP offer to initiate or join a Chat PoC Group Session, the PoC Server:

- 1. SHALL accept all the Media Types with bound Media-Floor Control Entities in the received SDP offer which are currently used in the PoC Session, if the PoC Session already exists, or which are allowed by adding Media policy as specified in subclause 7.2.1.21 "*Policy for allowing Media Streams in a PoC Session*"; and,
- 2. SHALL accept the Discrete Media without bound Media-Floor Control Entity in the received SDP offer which are currently used in the PoC Session, if the PoC Session already exists, or which are allowed by adding Media policy as specified in subclause 7.2.1.21 "*Policy for allowing Media Streams in a PoC Session*".

When composing an SDP answer according to rules and procedures of [RFC3264] and [RFC4566] the PoC Server:

- 1. SHALL set the IP address of the PoC Server for each accepted Media Stream from the received SDP offer and for each accepted Media-floor Control Entity from the received SDP offer;
- 2. SHALL include the media-level section for each accepted Media Stream from the received SDP offer consisting of:
  - a) the port number for the Media Stream selected as specified in [OMA-PoC-UP] "Port numbers";

b) the codec(s) and Media Parameters selected by the PoC Server from the list contained in the received SDP offer; optionally further reduced based on:

i. the SDP answer(s) received in SIP 200 "OK" response(s) from the Invited PoC Client(s), if already received;

ii. the SDP answer(s) received in SIP 200 "OK" response(s) from the Participant(s) other than Invited PoC Client(s), if already received;

iii. the SDP answer(s) sent in SIP 200 "OK" response(s) to the Participant(s), if sent previously; and,

iv. the Media Parameters that are currently used in this PoC Session, if PoC Session has already been set up.

- NOTE 4: The Media Parameters of the Discrete Media are defined in [OMA\_IM\_TS\_Endorsement].
- NOTE 5: If transcoding is supported and codec(s) and Media Parameters other than those contained in the received SDP offer have been offered in the SDP of the SIP INVITE request sent to Invited PoC Client(s), the SDP answer in the SIP 200 "OK" response towards the Inviting PoC Client can be different from the SDP answer received in SIP 200 "OK" response from the Invited PoC Client(s).

c) the "a=label" attribute with a unique value as specified in [RFC4574], if the Media Stream is to be connected to a Media-floor Control Entity except when only PoC Speech with Talk Burst Control Protocol as specified in [OMA-POC-1-UP] is accepted;

d) the IP address of the PoC Server and port number to be used for RTCP selected as specified in [OMA-PoC-UP] "*Port numbers*", according to rules and procedures of [RFC3605], if the Media Stream uses the RTCP protocol and other than the default IP address or port number specified by the [RFC3550] is to be used;

e) the "a=upcc:0" attribute as specified in [RFC3108], if the PoC Server supports the PoC Media Traffic Optimisation, the Participant did not put the PoC Session on hold, the media-level section offers a Continuous Media and the 1-many-1 communication method is not used in the PoC Session; and,

f) under the media level definition of MSRP, add to "a=accept-types:" SDP attribute MIME Types "application/vnd.oma.poc.final-report+xml", "application/vnd.oma.poc.detailed-progress-report+xml" and optionally "application/vnd.oma.poc.optimized-progress-report+xml" if any of these were included in the received SDP offer and if supported by the PoC Server.

- 3. SHALL include for any Media-floor Control Entity, that is offered in the received SDP offer and accepted in the SDP answer by the PoC Server, the media-level section of each offered Media-floor Control Entity consisting of:

a) the format list field for the Media-floor Control Entity is set to "TBCP";

b) the Media-floor Control Entity parameters selected by the PoC Server from the list contained in the received SDP offer; optionally reduced based on the SDP answer(s) received in SIP 200 "OK" response from the Invited PoC Client(s), if already received;

NOTE 6: The PoC Server can reduce Media-floor Control Entity parameters depending on answers received from Invited PoC Clients, e.g. if the SDP offer in SIP INVITE request from the Inviting PoC Client contained a request to use queuing in the PoC Session and a received SDP answer from an Invited PoC Client did not indicate support for queuing the PoC Server can return to the Inviting PoC Client that queuing is not used in this PoC Session.

c) the port number for Media-floor Control Entity selected as specified in [OMA-PoC-UP] "*Port numbers*"; d) the "a=floorid:0 mstrm" attribute with value(s) referencing the Media Stream as specified in [RFC4583] intended to be connected the Media-floor Control Entity except when only PoC Speech with Talk Burst Control Protocol as specified in [OMA-POC-1-UP] is accepted; and,

e) optionally TBCP MIME parameters indication as specified in E.3 "*SDP Extensions*" including if needed the TBCP MIME parameter "multimedia" with the appropriated value as specified in E.3 "*SDP Extensions*";

- 4. SHALL mark as rejected according to rules and procedures of [RFC3264] the Media-floor Control Entity and all the Media Stream bound to the rejected Media-floor Control Entity, if the Media-floor Control Entity is rejected:
- 5. SHALL mark the Media Stream as rejected according to rules and procedures of [RFC3264], if the Media Stream is rejected; and,
- 6. SHALL include the QoE Profile assigned for the PoC Session, as specified in subclause E.3.2 "*QoE Profile*", if QoE Profiles are enabled and if a QoE Profile was included in the received SDP offer.

When composing an SDP answer, the PoC Server:

- 1. SHALL bind the media-level section that identifies PoC Speech to the corresponding Media-floor Control Entity as in the received SDP offer, if PoC Speech is accepted;
- 2. SHALL bind the media-level section that identifies Video to the corresponding Media-floor Control Entity as in the received SDP offer, if Video is accepted;
- 3. SHALL bind the media-level section that identifies Audio to the corresponding Media-floor Control Entity as in the received SDP offer, if Audio is accepted; and,
- 4. SHALL bind the media-level section that identifies Discrete Media to the corresponding Media-floor Control Entity as in the received SDP offer, if Discrete Media is accepted and bound to the Media-floor Control Entity.

When the SIP/IP Core corresponds with 3GPP/3GPP2 IMS, the PoC Server SHALL use 3GPP/3GPP2 IMS Session establishment mechanisms according to rules and procedures of [3GPP TS 24.229] / [3GPP2 X.S0013.4] with the clarifications given in this subclause.

#### 7.2.1.1b PoC Session setup request

Upon receiving an initial SIP INVITE request with the SIP URI in the Request-URI corresponding to a PoC Group owned by the PoC Server or corresponding to a PoC Session Identity generated by the PoC Server and:

- 1. if the Session Type uri-parameter is "session=prearranged" and,

a) if the SIP URI in the Request-URI of the SIP INVITE request corresponds to a Pre-arranged PoC Group owned by the PoC Server, the PoC Server SHALL perform the role of Controlling PoC Function and continue as specified in subclause 7.2.1.3 "*Pre-arranged PoC Group Session setup request*";

or,

b) if the SIP URI in the Request-URI of the SIP INVITE request corresponds to a Chat PoC Group owned by the PoC Server, the PoC Server SHALL return a SIP 404 "Not Found" response with the warning text set to '100 Correct Session Type of <Request-URI> is "session=chat" as specified in subclause 5.6 "*Warning header*". Otherwise continue with the rest of the steps.

or,

- 2. if the Session type uri-parameter is "session=chat" and,

a) if the Accept-Contact header contains the feature tag 'automata' and the feature tag 'actor' with the value of 'msg-taker' or 'principal' and the parameters 'explicit' and 'require' the PoC Server SHALL return a SIP 404 "Not Found" response with the warning text set to '109 PoC Box not possible for a Chat PoC Group' as specified in subclause 5.6 "*Warning header*". Otherwise continue with next step;

b) if the SIP URI in the Request-URI of the SIP INVITE request corresponds to a Chat PoC Group owned by the PoC Server, the PoC Server SHALL perform the role of Controlling PoC Function and continue as specified in subclause 7.2.1.5 "*Joining Chat PoC Group Session request*".

or,

c) if the SIP URI in the Request-URI of the SIP INVITE request corresponds to a Pre-arranged PoC Group owned by the PoC Server, the PoC Server SHALL return a SIP 404 "Not Found" response with the warning text set to '101 Correct Session Type of <Request-URI> is "session=prearranged" as specified in subclause 5.6 "*Warning header*". Otherwise continue with the rest of the steps.

or,

3. if the Session Type uri-parameter is "session=1-1" or "session=adhoc" and,

a) if the SIP URI in the Request-URI of the SIP INVITE request corresponds to a Pre-arranged PoC Group owned by the PoC Server, the PoC Server SHALL return a SIP 404 "Not Found" response with the warning text set to '101 Correct Session Type of <Request-URI> is "session=prearranged" as specified in subclause 5.6 "*Warning header*". Otherwise continue with the rest of the steps.

b) if the SIP URI in the Request-URI of the SIP INVITE request corresponds to a Chat PoC Group owned by the PoC Server, the PoC Server SHALL return a SIP 404 "Not Found" response with the warning text set to '100 Correct Session Type of <Request-URI> is "session=chat" as specified in subclause 5.6 "*Warning header*". Otherwise continue with the rest of the steps.

or,

4. if a Session Type uri parameter is not included and

a) if the SIP URI in the Request-URI of the SIP INVITE request corresponds to a Pre-arranged PoC Group owned by the PoC Server, the PoC Server SHALL perform the role of Controlling PoC Function and continue as specified in subclause 7.2.1.3 "*Pre-arranged PoC Group Session setup request*";

or,

b) if the SIP URI in the Request-URI of the SIP INVITE request corresponds to a Chat PoC Group owned by the PoC Server and the Accept-Contact header contains the feature tag 'automata' with the parameters 'explicit' and 'require' the PoC Server SHALL return a SIP 404 "Not Found" response with the warning text set to '109 PoC Box not possible for a Chat PoC Group' as specified in subclause 5.6 "*Warning header*"; Otherwise continue with the rest of the steps;

or,

c) if the SIP URI in the Request-URI of the SIP INVITE request corresponds to a Chat PoC Group owned by the PoC Server and the Accept-Contact header does not contain the feature tag 'automata' and the feature tag 'actor' with the value of 'msg-taker' or 'principal' and the parameters 'explicit' and 'require', the PoC Server SHALL perform the role of Controlling PoC Function and continue as specified in subclause 7.2.1.5 "*Joining Chat PoC Group Session request*";

5. if the SIP-URI in the Request-URI of the SIP INVITE request corresponds to a PoC Session Identity generated by the PoC Server, the PoC Server SHALL perform the role of Controlling PoC Function and continue as specified in subclause 7.2.1.4 "*Rejoining PoC Session request*".

#### 7.2.1.2 Ad-hoc PoC Group and 1-1 PoC Session setup request

Upon receiving of an initial SIP INVITE request the PoC Server:

- 1. MAY reject the SIP INVITE request with a SIP 503 "Service Unavailable" response depending on the value of the requested QoE Profile if QoE Profiles are enabled and a risk of congestion exists as specified in [OMA-PoC-UP] "Procedures at the PoC Server performing the Controlling PoC Function". The PoC Server MAY include a Retry-After header to the 503 "Service Unavailable" response as specified in [RFC3261];
- NOTE 1: The PoC Client is allowed to re-attempt the PoC Session establishment after the time defined by the Retry-After header.
- 2. SHALL check whether the Conference-factory-URI contained in the Request URI is allocated and perform the actions specified in subclause 7.5.1 "Conference-factory URI does not exist" if it is not allocated. Otherwise, continue with the rest of the steps;

- 3. SHALL perform actions to verify the Authenticated Originator's PoC Address of the Inviting PoC User and authorize the request according to local policy, and if it is not authorized the PoC Server SHALL return a SIP 403 "Forbidden" response with the warning text set to '121 Function not allowed due to <detailed reason>' as specified in subclause 5.6 "Warning header". Otherwise, continue with the rest of the steps;
- 4. SHALL validate that the received SDP offer includes at least one Media Stream for which the Media Parameters and at least one codec or Media format is acceptable by the PoC Server and if not reject the request with a SIP 488 "Not Acceptable Here" response generated as specified in the subclause 7.2.1.1 "*General*". Otherwise, continue with the rest of the steps;
- 5. SHALL check from the MIME resource-lists body that the maximum number of Participants allowed in an Adhoc PoC Group Session is not exceeded. If exceeded, PoC Server SHALL return SIP 486 "Busy Here" response and include the warning text set to '102 Too many participants' as specified in subclause 5.6 "Warning header". Otherwise, continue with the rest of the steps;
- NOTE 2: With regards to "MAX-ADHOC-GROUP-SIZE" parameter, the initiator of the PoC Session is also counted as a Participant.
- 6. SHALL perform the following actions, if Included Media Content is supported by the PoC Server and if the media content is received in one or more MIME bodies:

a) Check if included Media Type is allowed, using a local policy, and if at least one Media Type is not allowed, based on a Service Provider Policy either,

i. send a SIP 415 "Unsupported Media Type" response, the SIP 415 "Unsupported Media Type" response SHALL include:

1. the Accept header with the acceptable Media-Types that the PoC Server would accept according to rules and procedures of [RFC3261]; or,

2. the Accept-Encoding header with the encoding formats that the PoC Server would accept according to rules and procedures of [RFC3261]; or,

- 3. both.
- and do not continue with the rest of the steps; or,

ii. remove the MIME bodies containing the not allowed media content.

NOTE 3: One example of a local policy could be that the PoC Server only allows Included Media Content in special traffic scenarios.

b) Check the total size of all MIME bodies containing media content and if the total size exceeds a configurable max size, based on a Service Provider policy either,

i. send a SIP 413 "Request Entity Too Large" response and do not continue with the rest of the steps; or,

- ii. remove all MIME bodies containing media content.
- 7. SHALL check if a Resource-Priority header is included in the SIP INVITE request according to rules and procedures of [RFC4412], if the 'Official Government Use' QoE Profile is supported. If included the PoC Server SHALL:

a) check that the QoE Profile attribute contained in the SDP offer indicates 'Official Government Use' QoE Profile, as specified in subclause E.3.2 "*QoE Profile*". If the QoE Profile attribute indicates other QoE Profile, the PoC Server SHALL reject the request with a SIP 403 "Forbidden" response with the warning text set to '114 QoE Assignment Error' as specified in subclause 5.6 "*Warning header*";

b) assign 'Official Government Use' QoE Profile as the QoE Profile for the PoC Session; and,

c) apply any preferential treatment to the SIP request as specified in [RFC4412], skip the next step and proceed with the rest of the steps.

- 8. SHALL assign the QoE Profile to the PoC Session according to the value indicated in the QoE Profile attribute included in the received SDP offer, as specified in subclause E.3.2 "*QoE Profile*" if QoE Profiles are enabled;
- NOTE 4: If no QoE Profile attribute is included in the SDP offer of the SIP INVITE request, it is considered that 'Basic' QoE Profile is requested.

- 9. SHOULD check whether the "b=AS" attribute is included in the SDP offer, and if it is, use the attribute as specified in [OMA-PoC-UP] "*Media Buffering*";
- 10. MAY remove the Subject header;
- 11. MAY remove the Alert-Info or the Call-Info header or both;
- NOTE 5: The reason for removing the Alert-Info header or the Call-Info header or both may be a local policy in the PoC Server.
- 12. SHALL allocate a PoC Session Identity for the PoC Session; and,
- 13. SHALL invite the PoC Users and Pre-arranged PoC Groups listed in the MIME resource-lists body as specified in subclause 7.2.2.2 "PoC Session invitation request".

NOTE 6: How the multiple URIs of the invited members are conveyed in the SIP INVITE request is specified in [draft-URI-list]. How each URI in the list is anonymized is specified in [draft-URI-list-capacity].

Upon receiving a SIP 183 "Session Progress" response for the SIP INVITE request containing a P-Answer-State header with the value "Unconfirmed" as specified in [draft-poc-p-headers] and as specified in subclause 7.2.2.2 "*PoC Session invitation request*" the PoC Server:

- 1. SHALL generate 200 "OK" response as specified in the subclause 7.2.1.1 "*General*" and continue with the rest of the steps if unconfirmed mode is supported by the PoC Server and the final response is not yet sent to the Inviting PoC Client, otherwise do not proceed with the rest of the steps;
- 2. SHALL include in the SIP 200 "OK" response a MIME SDP body as an SDP answer to the SDP offer in the incoming SIP INVITE request as specified in the subclause 7.2.1.1a "SDP answer generation";
- 3. SHALL include a P-Answer-State header with the value "Unconfirmed";
- 4. SHALL interact with the User Plane as specified in [OMA-PoC-UP] "Controlling PoC Function procedures at PoC Session initialization";

NOTE 7: Resulting User Plane processing is completed before the next step is performed.

- 5. SHALL send the SIP 200 "OK" response towards the Inviting PoC Client according to rules and procedures of SIP/IP Core;
- NOTE 8: If PoC Server supports Unconfirmed Indication and generates and sends SIP 200 "OK" response towards Inviting PoC Client based on received SIP 183 "Session Progress", then PoC Server needs either to prepare for transcoding or PoC Session modification. This is needed in the case if the SDP answer contained in SIP 200 "OK" sent towards Inviting PoC Client is in mismatch with the SDP answer contained in SIP 200 "OK" received from the terminating network.
- 6. SHALL generate a notification to the PoC Clients, which have subscribed to the conference state event package that an Inviting PoC User has joined in the PoC Group Session, as specified in subclause 7.2.1.11.2 "Generating a SIP NOTIFY request"; and,
- 7. SHALL send the SIP NOTIFY request to the PoC Clients according to rules and procedures of the SIP/IP Core.

Upon receiving a SIP 180 "Ringing" response as specified in subclause 7.2.2.2 "*PoC Session Invitation Request*" and the SIP final response or a SIP 180 "Ringing" response has not yet been sent to the Inviting PoC Client, the PoC Server:

- 1. SHALL generate a SIP 180 "Ringing" response to the SIP INVITE request as specified in the subclause 7.2.1.1 "General"; and,
- 2. SHALL send the SIP 180 "Ringing" response towards the Inviting PoC Client according to rules and procedures of SIP/IP Core.

Upon receiving a SIP 200 "OK" response for the SIP INVITE request as specified in subclause 7.2.2.2 "*PoC Session invitation request*" and if the SIP final response has not yet been sent to the Inviting PoC Client the PoC Server:

- 1. SHALL generate a SIP 200 "OK" response to the SIP INVITE request as specified in the subclause 7.2.1.1 *"General"* before continuing with the rest of the steps;

- 2. SHALL include in the SIP 200 "OK" response a MIME SDP body as an SDP answer to the SDP offer in the incoming SIP INVITE request as specified in the subclause 7.2.1.1a "*SDP answer generation*";
- 3. SHALL interact with the User Plane as specified in [OMA-PoC-UP] "*Controlling PoC Function procedures at PoC Session initialization*";

NOTE 9: Resulting User Plane processing is completed before the next step is performed.

- 4. SHALL send a SIP 200 "OK" response towards the Inviting PoC Client according to rules and procedures of the SIP/IP Core;
- 5. SHALL generate a notification to the PoC Clients, which have subscribed to the conference state event package that an Inviting PoC User has joined in the PoC Group Session, as specified in subclause 7.2.1.11.2 "Generating a SIP NOTIFY request"; and,
- 6. SHALL send the SIP NOTIFY request to the PoC Clients according to rules and procedures of the SIP/IP Core.

Upon receiving a SIP final response other than 2xx or 3xx, that is one of the SIP 4xx, 5xx or 6xx final responses the PoC Server:

- 1. SHALL send the SIP final response towards the Inviting PoC Client, if a SIP final response was received from all the Invited PoC Clients and the SIP 200 "OK" response is not yet sent. The SIP final response SHALL include the Status-Code defined by the PoC Server according to local policy e.g. the lowest value received from the Invited PoC User(s); or,
- 2. SHALL remove Inviting PoC Client from the PoC Session as specified in subclause 7.2.2.4 "Remove of Participant from PoC Session", if a SIP final response other than 2xx or 3xx was received from all the Invited PoC Clients and the SIP 200 "OK" response is already sent.

When the SIP/IP Core corresponds with 3GPP/3GPP2 IMS, the PoC Server SHALL use 3GPP/3GPP2 IMS mechanisms according to rules and procedures of [3GPP TS 24.229] / [3GPP2 X.S0013.4] with the clarifications given in this subclause.

#### 7.2.1.3 Pre-arranged PoC Group Session setup request

This subclause describes the procedures that the PoC Server follows for the establishment of a Pre-arranged PoC Group Session.

Subclause 7.2.1.3.1: "General" is the starting point for the establishment of all Pre-arranged PoC Group Sessions.

Subclause 7.2.1.3.2: "*Dispatch PoC Session setup request from PoC Dispatcher*" describes the specific procedures to be followed, when indicated from subclause 7.2.1.3.1"*General*", for the establishment of a Dispatch PoC Session initiated by a PoC Dispatcher

Subclause 7.2.1.3.3: "*Dispatch PoC Session setup request from PoC Fleet Member*" describes the specific procedures to be followed, when indicated from subclause 7.2.1.3.1"*General*", for the establishment of a Dispatch PoC Session initiated by a PoC Fleet Member

#### 7.2.1.3.1 General

NOTE 1: This subclause provides common procedures for other subclauses and is not meant to be applied unless referenced.

Upon receiving an initial SIP INVITE request the PoC Server:

- 1. MAY reject the SIP INVITE request with a SIP 503 "Service Unavailable" response depending on the value of the requested QoE Profile if QoE Profiles are enabled, the PoC Group does not already have an on-going PoC Session and a risk of congestion exists as specified in [OMA-PoC-UP] "*Procedures at the PoC Server performing the Controlling PoC Function*". The PoC Server MAY include a Retry-After header to the 503 "Service Unavailable" response as specified in [RFC3261].;
- NOTE 2: The PoC Client is allowed to re-attempt the PoC Session establishment after the time defined by the Retry-After header.

- 2. SHALL check whether the Accept-Contact header includes the PoC feature tag '+g.poc.talkburst' and if it is not included the PoC Server SHALL return a SIP 403 "Forbidden" response with the warning text set to '120 Routing error in network' as specified in subclause 5.6 "Warning header". Otherwise, continue with the rest of the steps;
- 3. SHALL perform actions to verify the Authenticated Originator's PoC Address of the Inviting PoC User and authorize the request as specified in subclause 7.2.1.14 "*PoC Session initiation policy*" and if it is not authorized the PoC Server SHALL return a SIP 403 "Forbidden" response with the warning text set to '121 Function not allowed due to <detailed reason>' as specified in subclause 5.6 "*Warning header*". Otherwise, continue with the rest of the steps;
- 4. SHALL check if the URI Usage Type uri-parameter is included in the Request-URI and if it is included with a value different from "uriusage=group" the PoC Server performing the Controlling PoC Function SHALL return a SIP 403 "Forbidden" response according to the rules and procedures of [RFC3261] with the warning text set to '130 Conflicting URI: <URI>>' as specified in subclause 5.6 "*Warning header*". Otherwise, continue with the rest of the steps;
- 5. SHALL check the presence of the 'isfocus' feature parameter in the URI of the Contact header and if it is present then the PoC Server performing the Controlling PoC Function SHALL return a SIP 403 "Forbidden" response according to the rules and procedures of [draft-URI-list-handling] containing the list of members of the Pre-arranged PoC Group. Otherwise, continue with the rest of the steps;
- NOTE 3: If the sender of the INVITE request is a Release 1.0 PoC Server, the procedure specified in [OMA-POC-1-CP] is used instead.
- 6. SHALL check whether privacy is allowed for the Authenticated Originator's PoC Address, when anonymity is requested with the Privacy header containing the value 'id'. If not allowed, the PoC Server SHALL respond with a SIP 403 "Forbidden" response with the warning text set to '119 Anonymity not allowed' as specified in subclause 5.6 "Warning header" to the originating network. Allowing privacy for a specific Authenticated Originator's PoC Address is defined using <allow-anonymity> element of the PoC Group's authorization rules as specified in [OMA-PoC-Document-Mgmt]. If privacy is allowed, the PoC Server SHALL create and cache an Anonymous PoC Address as specified in subclause 5.9 "Anonymous PoC Address" and a Nick Name as specified in subclause 5.4 "Nick Name" for the Inviting PoC User. Otherwise, continue with the rest of the steps;
- NOTE 4: The Anonymous PoC Address is an alias for the PoC User, and this address appears in Participant Information and the User Plane Taken message. This alias PoC Address is used when expelling the Participant from the PoC Session.
- 7. SHALL, if the PoC Dispatcher functionality is supported, check whether any of the PoC Users contained in the > element of the Pre-arranged PoC Group document is allowed the action <allow-dispatch> as specified in [OMA-PoC-Document-Mgmt]:

a) If it is allowed for at least one group member, the PoC Server SHALL check whether the Contact header of the incoming SIP INVITE request includes the PoC Dispatcher feature tag '+g.poc.dispatcher' according to rules and procedures of [RFC3840]. If it is present, the PoC Server SHALL proceed as specified in subclause 7.2.1.3.2 "*Dispatch PoC Session setup request from PoC Dispatcher*" and do not continue with the rest of the steps. If it is not present, the PoC Server SHALL proceed as specified in subclause 7.2.1.3.3 "*Dispatch PoC Server SHALL proceed as specified in subclause 7.2.1.3.3*" *Dispatch PoC Server SHALL proceed as specified in subclause 7.2.1.3.3*" *Dispatch PoC Session setup request from PoC Dispatcher*" and do not continue with the rest of the steps. If it is not present, the PoC Server SHALL proceed as specified in subclause 7.2.1.3.3 "*Dispatch PoC Session setup request from PoC Dispatcher*" and do not continue with the rest of the steps; and,

b) If it is not allowed for any group member, continue with the rest of the steps.

- 8. SHOULD check whether the "b=AS" attribute is included in the SDP offer, and if it is, use the attribute as specified in [OMA-PoC-UP] "*Media Buffering*";
- 9. if the PoC Group does not have already an on-going PoC Session, the PoC Server:

a) SHALL validate that the received SDP offer includes at least one Media Stream allowed as specified in subclause 7.2.1.21 "*Policy for allowing Media Streams in a PoC Session*" for which the Media Parameters and at least one codec or Media format is acceptable for the PoC Server and if not reject the request with a SIP 488 "Not Acceptable Here" response generated as specified in the subclause 7.2.1.1 "*General*". Otherwise, continue with the rest of the steps;

b) SHALL check if a Resource-Priority header is included in the SIP INVITE request, according to rules and procedures of [RFC4412], if the 'Official Government Use' QoE Profile is supported. If included the PoC Server SHALL:

i. check that the QoE Profile attribute contained in the SDP offer indicates 'Official Government Use' QoE Profile, as specified in subclause E.3.2 "*QoE Profile*". If the QoE Profile attribute indicates other QoE Profile, the PoC Server SHALL reject the request with a SIP 403 "Forbidden" response with the warning text set to '114 QoE Assignment Error' as specified in subclause 5.6 *"Warning header";* 

ii. assign 'Official Government Use' QoE Profile as the QoE Profile for the PoC Session; and,

iii. apply any preferential treatment to the SIP request as specified in [RFC4412], skip the next step and proceed with the rest of the steps.

c). SHALL, if QoE Profiles are enabled,

i. if there is no <qoe> element defined in the PoC Group document as specified in [OMA-PoC-Document-Mgmt], assign the QoE Profile indicated in the QoE Profile attribute in the SDP offer as the QoE Profile of the PoC Session; and,

ii if there is a <qoe> element defined in the PoC Group document as specified in [OMA-PoC-Document-Mgmt], check whether the value of the QoE Profile attribute in the SDP offer is equal or higher, as specified in 5.8 "*QoE Profiles*", than the value of the <qoe> element. If it is lower the PoC Server SHALL reject the SIP INVITE request with a SIP 403 "Forbidden" response with the warning text set to '114 QoE Assignment Error' as specified in subclause 5.6 "*Warning header*". Otherwise, the PoC Server SHALL assign the value of the <qoe> element as the QoE Profile of the PoC Session and SHALL mark it as "mandatory" and continue with the rest of the steps.

NOTE 5: If no QoE Profile attribute is included in the SDP offer of the SIP INVITE request, it is considered that 'Basic' QoE Profile is requested.

d) SHALL, if Included Media Content is supported by the PoC Server and if media content is received in one or more MIME bodies,

i. Check if included Media Type is allowed, using a local policy, and if at least one Media Type is not allowed, the PoC Server SHALL, based on a Service Provider Policy either,

1. send a SIP 415 "Unsupported Media Type" response, the SIP 415 "Unsupported Media Type" response SHALL include:

a) the Accept header with the acceptable Media-Types that the PoC Server would accept according to rules and procedures of [RFC3261]; or,

b) the Accept-Encoding header with the encoding formats that the PoC Server would accept according to rules and procedures of [RFC3261]; or,

c) both.

and do not continue with the rest of the steps; or,

2. remove the MIME bodies containing the media content that is not allowed.

NOTE 6: One example of a local policy could be that the PoC Server only allows Included Media Content in special traffic scenarios.

ii. Check the total size of all MIME bodies containing media content and if the total size exceeds a configurable max size, based on a Service Provider policy either,

1. send a SIP 413 "Request Entity Too Large" response and do not continue with the rest of the steps; or,

2. remove all MIME bodies containing media content.

e) MAY remove the Subject header;

f) MAY remove the Alert-Info or the Call-Info header or both;

NOTE 7: The reason for removing the Alert-Info header or the Call-Info header or both may be a local policy in the PoC Server.

g) SHALL invite members of the Pre-arranged PoC Group as specified in subclauses 7.2.1.14 "*PoC Session initiation policy*" and 7.2.2.2 "*PoC Session invitation requests*"; and,

h) SHALL interact with User Plane as specified in [OMA-PoC-UP] "*Controlling PoC Function procedures at PoC Session initialization*" and do not continue the rest of the steps.

10. if the PoC Group has already an Active PoC Session, the PoC Server:

a) SHALL validate that the received SDP offer includes at least one Media Stream used in the PoC Session with the Media-floor Control binding as used in the PoC Session, for which the Media Parameters and at least one codec or Media format is acceptable for the PoC Server and if not, reject the request with a SIP 488 "Not Acceptable Here" response generated as specified in the subclause 7.2.1.1 "*General*". Otherwise, continue with the rest of the steps;

b) SHALL check whether the Authenticated Originator's PoC Address of the joining PoC User is allowed to join by performing the actions specified in subclause 7.2.1.6 "*PoC Session joining policy*". If it is not allowed to join the PoC Server performing the Controlling PoC Function SHALL respond with a SIP 403 "Forbidden" response with the warning text set to '121 Function not allowed due to <detailed reason>' as specified in subclause 5.6 "*Warning header*" to the originating network. Otherwise, continue with the rest of the steps;

c) SHALL check if a Resource-Priority header is included in the SIP INVITE request, according to rules and procedures of [RFC4412], if the 'Official Government Use' QoE Profile is supported. If included the PoC Server SHALL:

i. check that the QoE Profile attribute contained in the SDP offer indicates 'Official Government Use' QoE Profile, as specified in subclause E.3.2 "*QoE Profile*". If the QoE Profile attribute indicates other QoE Profile, the PoC Server SHALL reject the request with a SIP 403 "Forbidden" response with the warning text set to '114 QoE Assignment Error' as specified in subclause 5.6 *"Warning header"*. Otherwise, continue with the rest of the steps;

ii. apply any preferential treatment to the SIP request as specified in [RFC4412], skip the next step and proceed with the rest of the steps.

d) SHALL check for a QoE Profile attribute contained in the request, if QoE Profiles are enabled. If the included QoE Profile is lower, as specified in subsection 5.8 "*QoE Profiles*" than the QoE Profile assigned to the Active PoC Session and if the QoE Profile assigned to the Active PoC Session is marked as "mandatory", the PoC Server SHALL reject the request with a SIP 403 "Forbidden" response with the warning text set to '114 QoE Assignment Error' as specified in subclause 5.6 "*Warning header*". Otherwise, continue with the rest of the steps;

e) SHALL check if <max-participant-count> as specified in [OMA-PoC-Document-Mgmt] is already reached. If reached:

i. If the PoC Server supports 'Official Government Use' QoE Profile, and if the incoming invitation requests an 'Official Government Use' Local QoE Profile with an associated PoC Session Precedence that is higher than the PoC Session Precedence associated to the Local QoE Profile of at least one of the participants of the PoC Session, then according to Service Provider Policy the PoC Server MAY release a participant of lowest Local QoE Profile, as specified in subclause 7.2.2.4 "Removal of Participant from PoC Session", and skip the next step;

ii. The PoC Server SHALL return a SIP 486 "Busy Here" response with the warning text set to '102 Too many participants' to the originating network as specified in subclause 5.6 "*Warning header*". Otherwise, continue with the rest of the steps;

f) SHALL generate a SIP 200 "OK" response as specified in the 7.2.1.1 "General";

g) SHALL include in the SIP 200 "OK" response a MIME SDP body as an SDP answer to the SDP offer in the incoming SIP INVITE request as specified in the subclause 7.2.1.1a "*SDP answer generation*";

h) SHALL include in the SIP 200 "OK" response with the warning text set to '116 PoC Session already exists' as specified in subclause 5.6 "*Warning header*";

NOTE 8: Resulting User Plane processing is completed before the next step is performed

i) SHALL interact with User Plane as specified in [OMA-PoC-UP] "Controlling PoC Function procedures at PoC Session initialization";

j) SHALL send the SIP 200 "OK" response towards the Inviting PoC Client according to rules and procedures of the SIP/IP Core;

k) SHALL generate a notification to the PoC Clients, which have subscribed to the conference state event package that the Inviting PoC User has joined in the PoC Group Session, as specified in subclause 7.2.1.11.2 "*Generating a SIP NOTIFY request*"; and,

l) SHALL send the SIP NOTIFY request to the PoC Clients according to rules and procedures of the SIP/IP Core.

Upon receiving a SIP 183 "Session Progress" response for the SIP INVITE request containing a P-Answer-State header with the value "Unconfirmed" as specified in [draft-poc-p-headers] and as specified in subclause 7.2.2.2 "*PoC Session Invitation Requests*" the PoC Server:

- 1. SHALL generate a SIP 200 "OK" response to SIP INVITE request as specified in the subclause 7.2.1.1 "General" and continue with the rest of the steps if unconfirmed mode is supported by the PoC Server and the SIP final response is not yet sent to the Inviting PoC Client, otherwise do not proceed with the rest of the steps;
- 2. SHALL include the warning text set to '103 Too many group members' as specified in subclause 5.6 "Warning header" in the SIP 200 "OK" response, if the Pre-arranged PoC Group has more than <max-participant-count> members as specified in [OMA-PoC-Document-Mgmt].
- 3. SHALL include in the SIP 200 "OK" response a MIME SDP body as an SDP answer to the SDP offer in the incoming SIP INVITE request as specified in the subclause 7.2.1.1a "*SDP answer generation*";
- 4. SHALL include a P-Answer-State header with the value "Unconfirmed";
- 5. SHALL, in case the Pre-arranged PoC Group Session is a Dispatch PoC Session, include in the Authenticated Originator's PoC Address and in the Contact header the Dispatch Type uri-parameter "dispatch=entire-group" or "dispatch=sub-group" as appropriate for the type of the Dispatch PoC Session, as specified in E.5.2 "*Dispatch Type uri-parameter*";
- 6. SHALL interact with the User Plane as specified in [OMA-PoC-UP] "Controlling PoC Function procedures at PoC Session initialization";

NOTE 9: Resulting User Plane processing is completed before the next step is performed.

- 7. SHALL send the SIP 200 "OK" response towards the Inviting PoC Client according to rules and procedures of the SIP/IP Core;
- 8. SHALL generate a notification to the PoC Clients, which have subscribed to the conference state event package that the Inviting PoC User has joined in the PoC Group Session, as specified in subclause 7.2.1.11.2 "Generating a SIP NOTIFY request"; and
- 9. SHALL send the SIP NOTIFY request to the PoC Clients according to rules and procedures of the SIP/IP Core.

Upon receiving a SIP 180 "Ringing" response as specified in subclause 7.2.2.2 "*PoC Session invitation requests*" and the SIP final response or a SIP 180 "Ringing" response has not yet been sent to the Inviting PoC Client, the PoC Server:

- 1. SHALL generate a SIP 180 "Ringing" to the SIP INVITE request response as specified in the subclause 7.2.1.1 "General";
- 2. SHALL, in case the Pre-arranged PoC Group Session is a Dispatch PoC Session, include in the Authenticated Originator's PoC Address and in the Contact header the Dispatch Type uri-parameter "dispatch=entire-group" or "dispatch=sub-group" as appropriate for the type of the Dispatch PoC Session, as specified in E.5.2 "*Dispatch Type uri-parameter*"; and,
- 3. SHALL send the SIP 180 "Ringing" response towards the Inviting PoC Client according to rules and procedures of the SIP/IP Core.

Upon receiving a SIP 200 "OK" response for the SIP INVITE request as specified in subclause 7.2.2.2 "*PoC Session invitation requests*" and if the SIP final response has not yet been sent to the Inviting PoC Client the PoC Server:

- 1. SHALL generate SIP 200 "OK" response to the SIP INVITE request as specified in the subclause 7.2.1.1 *"General"* before continuing with the rest of the steps;
- 2. SHALL include the warning text set to '103 Too many group members' as specified in subclause 5.6 "Warning header" in the SIP 200 "OK" response, if all members were not invited because the Pre-arranged PoC Group has exceeded the <max-participant-count> members as specified in [OMA-PoC-Document-Mgmt].
- 3. SHALL, in case the Pre-arranged PoC Group Session is a Dispatch PoC Session, include in the Authenticated Originator's PoC Address and in the Contact header the Dispatch Type uri-parameter "dispatch=entire-group" or

"dispatch=sub-group" as appropriate for the type of the Dispatch PoC Session, as specified in E.5.2 "*Dispatch Type uri-parameter*".

- 4. SHALL include in the SIP 200 "OK" response a MIME SDP body as an SDP answer to the SDP offer in the incoming SIP INVITE request as specified in the subclause 7.2.1.1a "*SDP answer generation*";
- 5. SHALL interact with the User Plane as specified in [OMA-PoC-UP] "Controlling PoC Function procedures at PoC Session initialization";

NOTE 10: Resulting User Plane processing is completed before the next step is performed.

- 6. SHALL send a SIP 200 "OK" response to the Inviting PoC Client according to rules and procedures of the SIP/IP Core.;
- 7. SHALL generate a notification to the PoC Clients, which have subscribed to the conference state event package that the Inviting PoC User has joined in the PoC Group Session, as specified in subclause 7.2.1.11.2 "Generating a SIP NOTIFY request"; and,
- 8. SHALL send the SIP NOTIFY request to the PoC Clients according to rules and procedures of the SIP/IP Core.

Upon receiving a SIP final response other than 2xx or 3xx that is one of the SIP 4xx, 5xx or 6xx final responses the PoC Server:

- 1. SHALL perform either of the following:

a) send the SIP final response towards the Inviting PoC Client, according to rules and procedures of the SIP/IP Core, if a SIP final response was received from all the Invited PoC Clients and the SIP 200 "OK" response is not yet sent. The SIP final response SHALL include the Status-Code defined by the PoC Server according to local policy e.g. the lowest value received from the Invited PoC User(s); or,

b) remove the Inviting PoC Client from the PoC Session as specified in subclause 7.2.2.4 "*Removal of Participant from PoC Session*", if a SIP final response other than 2xx or 3xx was received from all the Invited PoC Clients and the SIP 200 "OK" response is already sent.

 2. MAY invite an additional member of the Pre-arranged PoC Group as specified in subclause 7.2.2.2 "PoC Session invitation request" that has not already been invited, if the Pre-arranged PoC Group has more than <max-participantcount> members as specified in [OMA-PoC-Document-Mgmt], and all members have not yet been invited.

When the SIP/IP Core corresponds with 3GPP/3GPP2 IMS, the PoC Server SHALL use 3GPP/3GPP2 IMS mechanisms according to rules and procedures of [3GPP TS 24.229] / [3GPP2 X.S0013.4] with the clarifications given in this subclause.

#### 7.2.1.3.2 Dispatch PoC Session setup request from PoC Dispatcher

Upon receiving an initial SIP INVITE request to establish a Dispatch PoC Session from a PoC Dispatcher, as specified in subclause 7.2.1.3.1"*General*", the PoC Server:

- 1. SHALL perform actions to verify the Authenticated Originator's PoC Address of the Inviting PoC User and authorize the request as specified in subclause 7.2.1.14.2 "*Dispatch PoC Session initiation policy for PoC Dispatcher*" and if it is not authorized the PoC Server SHALL return a SIP 403 "Forbidden" response with the warning text set to '113 User is not a dispatcher for the group' as specified in subclause 5.6 "*Warning header*". Otherwise, continue with the rest of the steps;
- 2. SHALL check whether privacy is allowed for the Authenticated Originator's PoC Address, when anonymity is
  requested with the Privacy header containing the value 'id'. If not allowed, the PoC Server SHALL respond with a
  SIP 403 "Forbidden" response with the warning text set to '119 Anonymity not allowed' as specified in subclause 5.6 *"Warning header"* to the originating network. Allowing privacy for a specific Authenticated Originator's PoC
  Address is defined using <allow-anonymity> element of the PoC Group's authorization rules as specified in [OMAPoC-Document-Mgmts]. Otherwise, continue with the rest of the steps;
- 3. SHALL check the presence of the Dispatch Type uri-parameter in the Request-URI, and

a) if the Dispatch Type uri-parameter is present and its value is understood, the PoC Server SHALL consider the received value as the Dispatch Type uri-parameter for the Dispatch PoC Session; or

b) if the Dispatch Type uri-parameter is present but its value is unknown, the PoC Server SHALL reject the SIP INVITE request with a SIP 404 "Not Found" response and do not continue with the rest of the steps.

- 4. SHALL, if Included Media Content is supported by the PoC Server and if media content is received in one or more MIME bodies,

a) Check if included Media Type is allowed, using a local policy, and if at least one Media Type is not allowed, the PoC Server SHALL, based on a Service Provider Policy either,

i. send a SIP 415 "Unsupported Media Type" response, the SIP 415 "Unsupported Media Type" response SHALL include:

1. the Accept header with the acceptable Media-Types that the PoC Server would accept according to rules and procedures of [RFC3261]; or,

2. the Accept-Encoding header with the encoding formats that the PoC Server would accept according to rules and procedures of [RFC3261]; or,

3. both.

and do not continue with the rest of the steps; or,

ii. remove the MIME bodies containing the media content that is not allowed.

NOTE 1: One example of a local policy could be that the PoC Server only allows Included Media Content in special traffic scenarios.

b) Check the total size of all MIME bodies containing media content and if the total size exceeds a configurable max size, based on a Service Provider policy either,

i. send a SIP 413 "Request Entity Too Large" response and do not continue with the rest of the steps; or, ii. remove all MIME bodies containing media content.

- 5. SHOULD use the "b=AS" attribute as specified in [OMA-PoC-UP] "Media Buffering", if included in the SDP offer;
- 6. MAY remove the Subject header;
- 7. MAY remove the Alert-Info or the Call-Info header or both;
- NOTE 2: The reason for removing the Alert-Info header or the Call-Info header or both may be a local policy in the PoC Server.
- 8. If the Dispatch PoC Group does not have already any on-going Dispatch PoC Session the PoC Server:

a) SHALL validate that the received SDP offer includes at least one Media Stream allowed as specified in subclause 7.2.1.21 "*Policy for allowing Media Streams in a PoC Session*" for which the Media Parameters and at least one codec or Media format is acceptable for the PoC Server and if not reject the request with a SIP 488 "Not Acceptable Here" response generated as specified in the subclause 7.2.1.1 "*General*". Otherwise, continue with the rest of the steps;

b) SHALL check if a Resource-Priority header is included in the SIP INVITE request, according to rules and procedures of [RFC4412], if the 'Official Government Use' QoE Profile is supported. If included the PoC Server SHALL:

i. check that the QoE Profile attribute contained in the SDP offer indicates 'Official Government Use' QoE Profile, as specified in subclause E.3.2 "*QoE Profile*". If the QoE Profile attribute indicates other QoE Profile, the PoC Server SHALL reject the request with a SIP 403 "Forbidden" response with the warning text set to '114 QoE Assignment Error' as specified in subclause 5.6 *"Warning header";* 

ii. assign 'Official Government Use' QoE Profile as the QoE Profile for the Dispatch PoC Session; and,

iii. apply any preferential treatment to the SIP request as specified in [RFC4412], skip step c and proceed with the rest of the steps.

c) SHALL, if QoE Profiles are enabled,

i. if there is no <qoe> element defined in the PoC Group document as specified in [OMA-PoC-Document-Mgmt], assign the QoE Profile indicated in the QoE Profile attribute in the SDP offer as the QoE Profile of the Dispatch PoC Session; and,

ii. if there is a <qoe> element defined in the PoC Group document as specified in [OMA-PoC-Document-Mgmt], check whether the value of the QoE Profile attribute in the SDP offer is equal or higher, as specified in 5.8 "*QoE Profiles*", than the value of the <qoe> element. If it is lower the PoC Server SHALL reject the SIP INVITE request with a SIP 403 "Forbidden" response with the warning text set to '114 QoE Assignment Error' as specified in subclause 5.6 "*Warning header*". Otherwise, the PoC Server SHALL

assign the value of the <qoe> element as the QoE Profile of the Dispatch PoC Session and SHALL mark it as "mandatory" and continue with the rest of the steps.

NOTE 3: If no QoE Profile attribute is included in the SDP offer of the SIP INVITE request, it is considered that 'Basic' QoE Profile is requested.

d) If the Dispatch Type uri-parameter is "dispatch=sub-group", then the PoC Server:

i. SHALL allocate a PoC Session Identity for the PoC Session; and,

ii. SHALL invite the PoC Users listed in the MIME resource-lists body as specified in subclauses 7.2.1.14.2 "Dispatch PoC Session initiation policy for PoC Dispatcher" and 7.2.2.2 "PoC Session invitation requests".

e) If the Dispatch Type uri-parameter is "dispatch=entire-group", the PoC Server SHALL invite members of the Dispatch PoC Group as specified in subclauses 7.2.1.14.2 "*Dispatch PoC Session initiation policy for PoC Dispatcher*" and 7.2.2.2 "*Dispatch PoC Session invitation requests*".

- 9. If the Dispatch PoC Group has already one or more on-going Dispatch PoC Session, then the PoC Server:

a) SHALL check whether the inviting PoC User is the Active PoC Dispatcher for the other on-going Dispatch PoC Sessions. If not, the PoC Server SHALL reject the request with as SIP 486 "Busy Here" response with the warning text set to '110 Dispatch group has already another active dispatcher' as specified in subclause 5.6 "*Warning header*". Otherwise, continue with the rest of the steps;

b) If the Dispatch Type uri-parameter is "dispatch=sub-group", the PoC Server

i. SHALL check if a Resource-Priority header is included in the SIP INVITE request, according to rules and procedures of [RFC4412], if the 'Official Government Use' QoE Profile is supported. If included the PoC Server SHALL:

1. check that the QoE Profile attribute contained in the SDP offer indicates 'Official Government Use' QoE Profile, as specified in subclause E.3.2 "*QoE Profile*". If the QoE Profile attribute indicates other QoE Profile, the PoC Server SHALL reject the request with a SIP 403 "Forbidden" response with the warning text set to '114 QoE Assignment Error' as specified in subclause 5.6 *"Warning header";* 

2. assign 'Official Government Use' QoE Profile as the QoE Profile for the Dispatch PoC Session; and,

3. apply any preferential treatment to the SIP request as specified in [RFC4412], skip step ii and proceed with the rest of the steps.

ii. SHALL, if QoE Profiles are enabled,

1. if there is no <qoe> element defined in the PoC Group document as specified in [OMA-PoC-Document-Mgmt], assign the QoE Profile indicated in the QoE Profile attribute in the SDP offer as the QoE Profile of the Dispatch PoC Session; and,

2. if there is a <qoe> element defined in the PoC Group document as specified in [OMA-PoC-Document-Mgmt], check whether the value of the QoE Profile attribute in the SDP offer is equal or higher, as specified in 5.8 "*QoE Profiles*", than the value of the <qoe> element. If it is lower the PoC Server SHALL reject the SIP INVITE request with a SIP 403 "Forbidden" response with the warning text set to '114 QoE Assignment Error' as specified in subclause 5.6 "*Warning header*". Otherwise, the PoC Server SHALL assign the value of the <qoe> element as the QoE Profile of the Dispatch PoC Session and SHALL mark it as "mandatory" and continue with the rest of the steps.

NOTE 4: If no QoE Profile attribute is included in the SDP offer of the SIP INVITE request, it is considered that 'Basic' QoE Profile is requested.

iii. SHALL validate that the received SDP offer includes at least one Media Stream allowed as specified in subclause 7.2.1.21 "*Policy for allowing Media Streams in a PoC Session*" for which the Media Parameters and at least one codec or Media format is acceptable for the PoC Server and if not reject the request with a SIP 488 "Not Acceptable Here" response generated as specified in the subclause 7.2.1.1 "*General*". Otherwise, continue with the rest of the steps;

iv. SHALL allocate a PoC Session Identity for the PoC Session; and,

v. SHALL invite the PoC Users listed in the MIME resource-lists body as specified in subclauses 7.2.1.14.2 "Dispatch PoC Session initiation policy for PoC Dispatcher" and 7.2.2.2 "PoC Session invitation requests".

c) If the Dispatch Type uri-parameter is "dispatch=entire-group", and

i. If any of the already on-going Dispatch PoC Sessions is established with the entire Dispatch PoC Group, the PoC Server SHALL reject the request with as SIP 486 "Busy Here" response. Otherwise continue with the rest of the steps; and,

ii. SHALL check if a Resource-Priority header is included in the SIP INVITE request, according to rules and procedures of [RFC4412], if the 'Official Government Use' QoE Profile is supported. If included the PoC Server SHALL:

1. check that the QoE Profile attribute contained in the SDP offer indicates 'Official Government Use' QoE Profile, as specified in subclause E.3.2 "*QoE Profile*". If the QoE Profile attribute indicates other QoE Profile, the PoC Server SHALL reject the request with a SIP 403 "Forbidden" response with the warning text set to '114 QoE Assignment Error' as specified in subclause 5.6 *"Warning header";* 

2. assign 'Official Government Use' QoE Profile as the QoE Profile for the Dispatch PoC Session; and,

3. apply any preferential treatment to the SIP request as specified in [RFC4412], skip step iii and proceed with the rest of the steps.

iii. SHALL, if QoE Profiles are enabled,

1. if there is no <qoe> element defined in the PoC Group document as specified in [OMA-PoC-Document-Mgmt], assign the QoE Profile indicated in the QoE Profile attribute in the SDP offer as the QoE Profile of the Dispatch PoC Session; and,

2. if there is a <qoe> element defined in the PoC Group document as specified in [OMA-PoC-Document-Mgmt], check whether the value of the QoE Profile attribute in the SDP offer is equal or higher, as specified in 5.8 "*QoE Profiles*", than the value of the <qoe> element. If it is lower the PoC Server SHALL reject the SIP INVITE request with a SIP 403 "Forbidden" response with the warning text set to '114 QoE Assignment Error' as specified in subclause 5.6 "*Warning header*". Otherwise, the PoC Server SHALL assign the value of the <qoe> element as the QoE Profile of the Dispatch PoC Session and SHALL mark it as "mandatory" and continue with the rest of the steps.

- NOTE 5: If no QoE Profile attribute is included in the SDP offer of the SIP INVITE request, it is considered that 'Basic' QoE Profile is requested.
- NOTE 6: Dispatch PoC Session with the entire Dispatch PoC Group are only established when the inviting PoC Dispatcher indicates the Dispatch Type uri-parameter "dispatch=entire-group" or no MIME resource-lists body is included in the SIP INVITE request

iv. SHALL validate that the received SDP offer includes at least one Media Stream allowed as specified in subclause 7.2.1.21 "*Policy for allowing Media Streams in a PoC Session*" for which the Media Parameters and at least one codec or Media format is acceptable for the PoC Server and if not reject the request with a SIP 488 "Not Acceptable Here" response generated as specified in the subclause 7.2.1.1 "*General*". Otherwise, continue with the rest of the steps; and,

v. If none of the already on-going Dispatch PoC Sessions is established with the entire Dispatch PoC Group, the PoC Server SHALL invite members of the Dispatch PoC Group as specified in subclauses 7.2.1.14.2 "*Dispatch PoC Session initiation policy for PoC Dispatcher*" and 7.2.2.2 "*Dispatch PoC Session initiation policy for PoC Dispatcher*" and 7.2.2.2 "*Dispatch PoC Session initiation policy for PoC Dispatcher*" and 7.2.2.2 "*Dispatch PoC Session initiation policy for PoC Dispatcher*" and 7.2.2.2 "*Dispatch PoC Session initiation policy for PoC Dispatcher*" and 7.2.2.2 "*Dispatch PoC Session initiation policy for PoC Dispatcher*" and 7.2.2.2 "*Dispatch PoC Session initiation policy for PoC Dispatcher*" and 7.2.2.2 "*Dispatch PoC Session initiation policy for PoC Dispatcher*" and 7.2.2.2 "*Dispatch PoC Session initiation policy for PoC Dispatcher*" and 7.2.2.2 "*Dispatch PoC Session initiation policy for PoC Dispatcher*" and 7.2.2.2 "*Dispatch PoC Session initiation policy for PoC Dispatcher*" and 7.2.2.2 "*Dispatch PoC Session initiation policy for PoC Dispatcher*" and 7.2.2.2 "*Dispatch PoC Session initiation policy for PoC Dispatcher*" and 7.2.2.2 "*Dispatch PoC Session initiation policy for PoC Dispatcher*" and 7.2.2.2 "*Dispatch PoC Session initiation policy for PoC Dispatcher*" and 7.2.2.2 "*Dispatch PoC Session initiation policy for PoC Dispatcher*" and 7.2.2.2 "*Dispatch PoC Session initiation policy for PoC Dispatcher*" and 7.2.2.2 "*Dispatch PoC Session initiation policy for PoC Dispatcher"*" and 7.2.2.2 "*Dispatch PoC Session initiation policy for PoC Dispatcher"*" and 7.2.2.2 "*Dispatch PoC Session initiation policy for PoC Dispatcher"*" and 7.2.2.2 "*Dispatch PoC Session initiation policy for PoC Dispatcher"*" and 7.2.2.2 "*Dispatcher"*" and 7.2.2.2

- 11. SHALL interact with User Plane as specified in [OMA-PoC-UP] "Controlling PoC Function procedures at PoC Session initialization".

Upon receiving a SIP response for the SIP INVITE request, as specified in subclause 7.2.2.2 "PoC Session invitation requests", the PoC Server SHALL proceed as specified in subclause 7.2.1.3.1"General".

When the SIP/IP Core corresponds with 3GPP/3GPP2 IMS, the PoC Server SHALL use 3GPP/3GPP2 IMS mechanisms according to rules and procedures of [3GPP TS 24.229] / [3GPP2 X.S0013.4] with the clarifications given in this subclause.

#### 7.2.1.3.3 Dispatch PoC Session setup request from PoC Fleet Member

Upon receiving an initial SIP INVITE request to establish a Dispatch PoC Session from a PoC Fleet Member, as specified in subclause 7.2.1.3.1"*General*", the PoC Server:

- 1. SHALL perform actions to verify the Authenticated Originator's PoC Address of the Inviting PoC User and authorize the request as specified in subclause 7.2.1.14.3 "*Dispatch PoC Session initiation policy for PoC Fleet Member*" and if it is not authorized the PoC Server SHALL return a SIP 403 "Forbidden" response with the warning text set to '121 Function not allowed due to <detailed reason>' as specified in subclause 5.6 "*Warning header*". Otherwise, continue with the rest of the steps;
- 2. SHALL check whether privacy is allowed for the Authenticated Originator's PoC Address, when anonymity is
  requested with the Privacy header containing the value 'id'. If not allowed, the PoC Server SHALL respond with a
  SIP 403 "Forbidden" response with the warning text set to '119 Anonymity not allowed' as specified in subclause 5.6 *"Warning header"* to the originating network. Allowing privacy for a specific Authenticated Originator's PoC
  Address is defined using <allow-anonymity> element of the PoC Group's authorization rules as specified in [OMAPoC-Document-Mgmt]. Otherwise, continue with the rest of the steps;
- 3. SHOULD use the "b=AS" attribute as specified in [OMA-PoC-UP] "Media Buffering", if included in the SDP offer;
- 4. If the Dispatch PoC Group does not have already any on-going Dispatch PoC Session with the entire Dispatch PoC Group, then the PoC Server:
  - a) SHALL validate that the received SDP offer includes at least one Media Stream allowed as specified in subclause 7.2.1.21 "*Policy for allowing Media Streams in a PoC Session*" for which the Media Parameters and at least one codec or Media format is acceptable for the PoC Server and if not reject the request with a SIP 488 "Not Acceptable Here" response generated as specified in the subclause 7.2.1.1 "*General*". Otherwise, continue with the rest of the steps;

b) SHALL, if Included Media Content is supported by the PoC Server and if media content is received in one or more MIME bodies,

i. Check if included Media Type is allowed, using a local policy, and if at least one Media Type is not allowed, the PoC Server SHALL, based on a Service Provider Policy either,

1. send a SIP 415 "Unsupported Media Type" response, the SIP 415 "Unsupported Media Type" response SHALL include:

a) the Accept header with the acceptable Media-Types that the PoC Server would accept according to rules and procedures of [RFC3261]; or,

b) the Accept-Encoding header with the encoding formats that the PoC Server would accept according to rules and procedures of [RFC3261]; or,

c) both.

and do not continue with the rest of the steps; or,

2. remove the MIME bodies containing the media content that is not allowed.

NOTE 1: One example of a local policy could be that the PoC Server only allows Included Media Content in special traffic scenarios.

ii. Check the size of all MIME bodies containing media and if the total size exceeds a configurable max size, based on a Service Provider policy either,

1. send a SIP 413 "Request Entity Too Large" response and do not continue with the rest of the steps; or,

2. remove all MIME bodies containing media content.

- c) MAY remove the Subject header;
- d) MAY remove the Alert-Info or the Call-Info header;
- NOTE 2: The reason for removing the Alert-Info header or the Call-Info header or both may be a local policy in the PoC Server.

e) SHALL use the value "dispatch=sub-group" as the Dispatch Type uri-parameter for the Dispatch PoC Session;

f) SHALL check if a Resource-Priority header is included in the SIP INVITE request, according to rules and procedures of [RFC4412], if the 'Official Government Use' QoE Profile is supported. If included the PoC Server SHALL:

i. check that the QoE Profile attribute contained in the SDP offer indicates 'Official Government Use' QoE Profile, as specified in subclause E.3.2 "*QoE Profile*". If the QoE Profile attribute indicates other QoE Profile, the PoC Server SHALL reject the request with a SIP 403 "Forbidden" response with the warning text set to '114 QoE Assignment Error' as specified in subclause 5.6 *"Warning header";* 

ii. assign 'Official Government Use' QoE Profile as the QoE Profile for the Dispatch PoC Session; and,

iii. apply any preferential treatment to the SIP request as specified in [RFC4412], skip step g and proceed with the rest of the steps.

g) SHALL, if QoE Profiles are enabled,

i. if there is no <qoe> element defined in the PoC Group document as specified in [OMA-PoC-Document-Mgmt], assign the QoE Profile indicated in the QoE Profile attribute in the SDP offer as the QoE Profile of the Dispatch PoC Session; and,

ii. if there is a <qoe> element defined in the PoC Group document as specified in [OMA-PoC-Document-Mgmt], check whether the value of the QoE Profile attribute in the SDP offer is equal or higher, as specified in 5.8 "*QoE Profiles*", than the value of the <qoe> element. If it is lower the PoC Server SHALL reject the SIP INVITE request with a SIP 403 "Forbidden" response with the warning text set to '114 QoE Assignment Error' as specified in subclause 5.6 "*Warning header*". Otherwise, the PoC Server SHALL assign the value of the <qoe> element as the QoE Profile of the Dispatch PoC Session and SHALL mark it as "mandatory" and continue with the rest of the steps.

NOTE 3: If no QoE Profile attribute is included in the SDP offer of the SIP INVITE request, it is considered that 'Basic' QoE Profile is requested.

h) SHALL invite one member of the Dispatch PoC Group that is allowed the action <allow-dispatch>, as specified in subclauses 7.2.1.14.3 "*Dispatch PoC Session initiation policy for PoC Fleet Member*" and 7.2.2.2 "*PoC Session invitation requests*"; and,

i) SHALL interact with User Plane as specified in [OMA-PoC-UP] "*Controlling PoC Function procedures at PoC Session initialization*" and do not continue the rest of the steps.

5. If the Dispatch PoC Group has already an on-going Dispatch PoC Session with the entire Dispatch PoC Group, the PoC Server:

a) SHALL validate that the received SDP offer includes at least one Media Stream used in the PoC Session with the Media-floor Control binding as used in the PoC Session for which the Media Parameters and at least one codec or Media format is acceptable for the PoC Server and if not, reject the request with a SIP 488 "Not Acceptable Here" response generated as specified in the subclause 7.2.1.1 "*General*". Otherwise, continue with the rest of the steps;

b) SHALL check whether the Authenticated Originator's PoC Address of the joining PoC User is allowed to join by performing the actions specified in subclause 7.2.1.6 "*PoC Session joining policy*". If it is not allowed to join the PoC Server performing the Controlling PoC Function SHALL respond with a SIP 403 "Forbidden" response with the warning text set to '121 Function not allowed due to <detailed reason>' as specified in subclause 5.6 "*Warning header*" to the originating network. Otherwise, continue with the rest of the steps;

c) SHALL check if <max-participant-count> as specified in [OMA-PoC-Document-Mgmt] is already reached. If reached, PoC Server SHALL return a SIP 486 "Busy Here" response with the warning text set to '102 Too many participants' to the originating network as specified in subclause 5.6 "*Warning header*". Otherwise, continue with the rest of the steps;

d) SHALL check if a Resource-Priority header is included in the SIP INVITE request, according to rules and procedures of [RFC4412], if the 'Official Government Use' QoE Profile is supported. If included the PoC Server SHALL:

i. check that the QoE Profile attribute contained in the SDP offer indicates 'Official Government Use' QoE Profile, as specified in subclause E.3.2 "*QoE Profile*". If the QoE Profile attribute indicates other QoE Profile, the PoC Server SHALL reject the request with a SIP 403 "Forbidden" response with the warning text set to '114 QoE Assignment Error' as specified in subclause 5.6 *"Warning header"*; and,

ii. apply any preferential treatment to the SIP request as specified in [RFC4412], skip the next step and proceed with the rest of the steps.

e) SHALL check for a QoE Profile attribute contained in the request, if QoE Profiles are enabled. If the included QoE Profile is lower, as specified in subsection 5.8 "*QoE Profiles*" than the QoE Profile assigned to the active Dispatch PoC Session and if the QoE Profile assigned to the Active PoC Session is marked as "mandatory", the PoC Server SHALL reject the request with a SIP 403 "Forbidden" response with the warning text set to '114 QoE Assignment Error' as specified in subclause 5.6 "*Warning header*". Otherwise continue with the rest of the steps;

f) SHALL use the value "dispatch=entire-group" as the Dispatch Type uri-parameter for the Dispatch PoC Session;

g) SHALL generate a SIP 200 "OK" response as specified in the 7.2.1.1 "General";

h) SHALL include in the SIP 200 "OK" response a MIME SDP body as an SDP answer to the SDP offer in the incoming SIP INVITE request as specified in the subclause 7.2.1.1a "*SDP answer generation*";

i) SHALL include in the Authenticated Originator's PoC Address and in the Contact header of the SIP 200 "OK" response the Dispatch Type uri-parameter "dispatch=entire-group" as specified in E.5.2 "*Dispatch Type uri-parameter*";

NOTE 4: Resulting User Plane processing is completed before the next step is performed.

j) SHALL interact with User Plane as specified in [OMA-PoC-UP] "*Controlling PoC Function procedures at PoC Session initialization*";

k) SHALL send the SIP 200 "OK" response towards the Inviting PoC Client according to rules and procedures of the SIP/IP Core;

l) SHALL generate a notification to the PoC Clients, which have subscribed to the conference state event package that the Inviting PoC User has joined in the PoC Group Session, as specified in subclause 7.2.1.11.2 "*Generating a SIP NOTIFY request*"; and,

m) SHALL send the SIP NOTIFY request to the PoC Clients according to rules and procedures of the SIP/IP Core.

Upon receiving a SIP response for the SIP INVITE request, as specified in subclause 7.2.2.2 "PoC Session invitation requests", the PoC Server SHALL proceed as specified in subclause 7.2.1.3.1"General".

When the SIP/IP Core corresponds with 3GPP/3GPP2 IMS, the PoC Server SHALL use 3GPP/3GPP2 IMS mechanisms according to rules and procedures of [3GPP TS 24.229] / [3GPP2 X.S0013.4] with the clarifications given in this subclause.

#### 7.2.1.4 Rejoining PoC Session request

Upon receiving a SIP INVITE request that includes a PoC Session Identity in the Request-URI the PoC Server:

- SHALL check whether the Accept-Contact header includes the PoC feature tag '+g.poc.talkburst' and if it is not
  included the PoC Server SHALL return a SIP 403 "Forbidden" response with the warning text set to '120 Routing
  error in network' as specified in subclause 5.6 "Warning header". Otherwise, continue with the rest of the steps;
- 2. SHALL check the presence of the Session Type uri-parameter in the Request-URI and if it is present check
  whether it matches with the correct Session Type of the Request-URI and if it does not then the PoC Server SHALL
  reject the request with a SIP 404 "Not Found" response with the warning text '100 Correct Session Type of
  <Request-URI> is "session=chat" or '101 Correct Session Type of <Request-URI> is "session=prearranged" as
  specified in subclause 5.6 "Warning header". Otherwise, continue with the rest of the steps;
- 3. SHALL check whether the Authenticated Originator's PoC Address of the joining PoC User is allowed to join by performing the actions specified in subclause 7.2.1.6 "PoC Session joining policy". If it is not allowed to join the PoC Server SHALL respond with a SIP 403 "Forbidden" response with the warning text set to '121 Function not allowed due to <detailed reason>' as specified in subclause 5.6 "Warning header" to the originating network. Otherwise, continue with the rest of the steps;
- 4. SHALL check if a Resource-Priority header is included in the SIP INVITE request, according to rules and procedures of [RFC4412], if the 'Official Government Use' QoE Profile is supported. If included the PoC Server SHALL:

a) check that the QoE Profile attribute contained in the SDP offer indicates 'Official Government Use' QoE Profile, as specified in subclause E.3.2 "*QoE Profile*". If the QoE Profile attribute indicates other QoE Profile, the PoC Server SHALL reject the request with a SIP 403 "Forbidden" response with the warning text set to '114 QoE Assignment Error' as specified in subclause 5.6 "*Warning header*". Otherwise, continue with the rest of the steps;

b) apply any preferential treatment to the SIP request as specified in [RFC4412], skip the next step and proceed with the rest of the steps;

- 5. SHALL check for a QoE Profile attribute contained in the SIP request, if QoE Profiles are enabled. If the included QoE Profile is lower, as specified in subsection 5.8 "*QoE Profiles*" than the QoE Profile assigned to the Active PoC Session, and if the QoE Profile assigned to the Active PoC Session is marked as "mandatory", the PoC Server SHALL reject the request with a SIP 403 "Forbidden" response with the warning text set to '114 QoE Assignment Error' as specified in subclause 5.6 "*Warning header*". Otherwise continue with the rest of the steps;
- 6. SHALL in the case a Chat or Pre-arranged PoC Group Session check if <max-participant-count> as specified in [OMA-PoC-Document-Mgmt] is already reached. If reached,

a) If the PoC Server supports Official Government Use QoE Profile, and if the incoming invitation requests an 'Official Government Use' Local QoE Profile with an associated PoC Session Precedence that is higher than the PoC Session Precedence associated to the Local QoE Profile of at least one of the participants of the PoC Session, then according to Service Provider Policy the PoC Server MAY release a participant of lowest Local QoE Profile as specified in subclause 7.2.2.4 "*Removal of Participant from PoC Session*", and skip the next step;

b) PoC Server SHALL return a SIP 486 "Busy Here" response with the warning text set to '102 Too many participants' to the originating network as specified in subclause 5.6 "*Warning header*". Otherwise, continue with the rest of the steps;

- 7. SHALL check whether privacy is allowed for the Authenticated Originator's PoC Address, when anonymity is requested with the Privacy header containing the tag 'id' If not allowed, the PoC Server SHALL respond with a SIP 403 "Forbidden" response with the warning text set to '119 Anonymity not allowed' as specified in subclause 5.6 "Warning header" to the originating network. Allowing privacy for a specific Authenticated Originator's PoC Address is defined using <aliow-anonymity> element of the PoC Group's authorization rules as specified in [OMA-PoC-Document-Mgmt]. If privacy is allowed, the PoC Server SHALL create and cache an Anonymous PoC Address as specified in subclause 5.9 "Anonymous PoC Address" and a Nick Name as specified in subclause 5.4 "Nick Name". Otherwise, continue with the rest of the steps;
- NOTE 1: The Anonymous PoC Address is an alias for the PoC User, and this address appears in Participant Information and the User Plane Taken message. This alias PoC Address is used when expelling the PoC Participant from the PoC Session.
- 8. SHALL validate that the received SDP offer includes at least one Media Stream used in the PoC Session with the Media-floor Control binding as used in the PoC Session for which the Media Parameters and at least one codec or Media format is acceptable for the PoC Server and if not, reject the request with a SIP 488 "Not Acceptable Here" response generated as specified in the subclause 7.2.1.1 "General". Otherwise, continue with the rest of the steps;
- 9. SHALL check whether the Contact header of the incoming SIP INVITE request includes the PoC Dispatcher feature tag '+g.poc.dispatcher', in case of a Dispatch PoC Session. If it is present and the joining PoC User is not the Active PoC Dispatcher for the Dispatch PoC Session, the PoC Server SHALL reject the request with as SIP 486 "Busy Here" response with the warning text set to '110 Dispatch group has already another active dispatcher' as specified in subclause 5.6 "Warning header". Otherwise, continue with the rest of the steps;
- 10. SHOULD use the "b=AS" attribute as specified in [OMA-PoC-UP] "Media Buffering", if included in the SDP offer;
- 11. SHALL accept the SIP request and generate a SIP 200 "OK" response to the SIP request as specified in the subclause 7.2.1.1 "General";
- 12. SHALL include a MIME SDP body as an SDP answer to the SDP offer in the incoming SIP INVITE request as specificed in the subclause 7.2.1.1.a "SDP answer generation";
- 13. SHALL include in the Authenticated Originator's PoC Address and in the Contact header of the SIP 200 "OK" response the Dispatch Type uri-parameter "dispatch=entire-group", or "dispatch=sub-group" as appropriate for the

type of the Dispatch PoC Session, as specified in E.5.2 "*Dispatch Type uri-parameter*", in case of a Dispatch PoC Session.

- 14. SHALL interact with the User Plane as specified in [OMA-PoC- UP] "Controlling PoC Function procedures at PoC Session initialization";

NOTE 2: Resulting User Plane processing is completed before the next step is performed.

- 15. SHALL send the SIP 200 "OK" response towards the PoC Client according to rules and procedures of SIP/IP Core;
- 16. SHALL generate a notification to the PoC Clients, which have subscribed to the conference state event package that a PoC User has joined in the PoC Group Session, as specified in subclause 7.2.1.11.2 "Generating a SIP NOTIFY request"; and,
- 17. SHALL send the SIP NOTIFY request to the PoC Clients according to rules and procedures of the SIP/IP Core.

When the SIP/IP Core corresponds with 3GPP/3GPP2 IMS, the PoC Server SHALL use 3GPP/3GPP2 IMS Session establishment mechanisms according to rules and procedures of [3GPP TS 24.229] / [3GPP2 X.S0013.4] with the clarifications given in this subclause.

### 7.2.1.5 Joining Chat PoC Group Session request

Upon receiving a SIP INVITE request that includes a PoC Group Identity, which identifies the Chat PoC Group in the request URI that is owned by the PoC Server, the PoC Server:

- 1. MAY reject the SIP INVITE request with a SIP 503 "Service Unavailable" response depending on the value of the requested QoE Profile if QoE Profiles are enabled, the Chat PoC Group Session does not already exist and a risk of congestion exists as specified in [OMA-PoC-UP] "*Procedures at the PoC Server performing the Controlling PoC Function*". The PoC Server MAY include a Retry-After header to the 503 "Service Unavailable" response as specified in [RFC3261];
- NOTE 1: The PoC Client is allowed to re-attempt the PoC Session establishment after the time defined by the Retry-After header.
- 2. SHALL check whether the Accept-Contact header includes the PoC feature tag '+g.poc.talkburst' and if it is not included the PoC Server SHALL reject the request with a SIP 403 "Forbidden" response with the warning text set to '120 Routing error in network' as specified in subclause 5.6 "Warning header". Otherwise, continue with the rest of the steps;
- 3. SHALL check the presence of the 'isfocus' feature parameter in the URI of the Contact header and if it is present then the PoC Server SHALL reject the request with a SIP 403 "Forbidden" response with the warning text set to '105 Isfocus already assigned' as specified in subclause 5.6 *"Warning header"*. Otherwise, continue with the rest of the steps;
- 4. SHALL check whether the Authenticated Originator's PoC Address of the joining PoC User is allowed to join by performing the actions specified in subclause 7.2.1.6 "PoC Session joining policy". If it is not allowed to join the PoC Server SHALL reject the request with a SIP 403 "Forbidden" response with the warning text set to '121 Function not allowed due to <detailed reason>' as specified in subclause 5.6 "Warning header" to the originating network. Otherwise, continue with the rest of the steps;
- 5. SHALL check whether privacy is allowed for the Authenticated Originator's PoC Address, when anonymity is requested with the Privacy header containing the tag 'id'. If not allowed, the PoC Server SHALL respond with a SIP 403 "Forbidden" response with the warning text set to '119 Anonymity not allowed' as specified in subclause 5.6 "Warning header" to the originating network. Allowing privacy for a specific Authenticated Originator's PoC Address is defined using <allow-anonymity> element of the PoC Group's authorization rules as specified in [OMA-PoC-Document-Mgmt]. If privacy is allowed, the PoC Server SHALL create and cache an Anonymous PoC Address as specified in subclause 5.9 "Anonymous PoC Address" and a Nick Name as specified in subclause 5.4 "Nick Name". Otherwise, continue with the rest of the steps;
- NOTE 2: The Anonymous PoC Address is an alias for the PoC User, and this address appears in Participant Information and the User Plane Taken message. This alias PoC Address in used when expelling the PoC Participant from the PoC Session.

- 6. SHALL validate that the received SDP offer includes at least one Media Stream for which the Media Parameters and at least one codec or Media format is acceptable for the PoC Server and the Media Type is either used in the PoC Session or allowed by adding Media policy as specified in subclause 7.2.1.21 "*Policy for allowing Media Streams in a PoC Session*" and if not, reject the request with a SIP 488 "Not Acceptable Here" response generated as specified in the subclause 7.2.1.1 "*General*". Otherwise, continue with the rest of the steps;
- 7. SHOULD use the "b=AS" attribute as specified in [OMA-PoC-UP] "Media Buffering", if included in the SDP offer;
- 8. If the Chat PoC Group Session does not already exist, the PoC Server:

a) SHALL check if a Resource-Priority header is included in the SIP INVITE request, according to rules and procedures of [RFC4412], if the 'Official Government Use' QoE Profile is supported. If included the PoC Server SHALL:

i. check that the QoE Profile attribute contained in the SDP offer indicates 'Official Government Use' QoE Profile, as specified in subclause E.3.2 "*QoE Profile*". If the QoE Profile attribute indicates other QoE Profile, the PoC Server SHALL reject the request with a SIP 403 "Forbidden" response with the warning text set to '114 QoE Assignment Error' as specified in subclause 5.6 *"Warning header"*. ;

ii. assign 'Official Government Use' QoE Profile as the QoE Profile for the PoC Session; and,

iii. apply any preferential treatment to the SIP request as specified in [RFC4412], skip the next step and proceed with the rest of the steps.

b) If QoE Profiles are enabled, the PoC Server SHALL:

i. if there is no <qoe> element defined in the PoC Group document as specified in [OMA-PoC-Document-Mgmt], assign the QoE Profile indicated in the QoE Profile attribute in the SDP offer as the QoE Profile of the PoC Session.

ii. if there is a <qoe> element defined in the PoC Group document as specified in [OMA-PoC-Document-Mgmt], check whether the value of the QoE Profile attribute in the SDP offer is equal or higher, as specified in 5.8 "*QoE Profiles*", than the value of the <qoe> element. If it is lower the PoC Server SHALL reject the SIP INVITE request with a SIP 403 "Forbidden" response with the warning text set to '114 QoE Assignment Error' as specified in subclause 5.6 "*Warning header*". Otherwise, the PoC Server SHALL assign the value of the <qoe> element as the QoE Profile of the PoC Session and SHALL mark it as "mandatory" and continue with the rest of the steps,

NOTE 3: If no QoE Profile attribute is included in the SDP offer of the SIP INVITE request, it is considered that 'Basic' QoE Profile is requested.

c) SHALL create a Chat PoC Group Session.

- 9. If the Chat PoC Group Session already exists, the PoC Server:

a). SHALL check if a Resource-Priority header is included in the SIP INVITE request, according to rules and procedures of [RFC4412], if the 'Official Government Use' QoE Profile is supported. If included the PoC Server SHALL:

i. check that the QoE Profile attribute contained in the SDP offer indicates 'Official Government Use' QoE Profile, as specified in subclause E.3.2 "*QoE Profile*". If the QoE Profile attribute indicates other QoE Profile, the PoC Server SHALL reject the request with a SIP 403 "Forbidden" response with the warning text set to '114 QoE Assignment Error' as specified in subclause 5.6 *"Warning header"*; and,

ii. apply any preferential treatment to the SIP request as specified in [RFC4412], skip the next step and proceed with the rest of the steps.

b) SHALL check the QoE Profile attribute contained in the request, if QoE Profiles are enabled. If the included QoE Profile is lower, as specified in subclause 5.8 "*QoE Profiles*" than the QoE Profile assigned to the Active PoC Session and if the QoE Profile assigned to the Active PoC Session is marked as "mandatory", the PoC Server SHALL reject the request with a SIP 403 "Forbidden" response with the warning text set to '114 QoE Assignment Error' as specified in subclause 5.6 "*Warning header*". Otherwise, continue with the rest of the steps and,

c) SHALL check if <max-participant-count> as specified in [OMA-PoC-Document-Mgmt] is already reached. If reached:

i. If the PoC Server supports 'Official Government Use' QoE Profile, and if the incoming invitation requests an 'Official Government Use' Local QoE Profile with an associated PoC Session Precedence that is higher than the PoC Session Precedence associated to the Local QoE Profile of at least one of the participants of the PoC Session, then according to Service Provider Policy the PoC Server MAY release a participant of lowest Local QoE Profile as specified in subclause 7.2.2.4 "*Removal of Participant from PoC Session*", and skip the next step; and,

ii. The PoC Server SHALL return SIP 486 "Busy Here" response with the warning text set to '102 Too many participants' to the originating network as specified in subclause 5.6 *"Warning header"*. Otherwise, continue with the rest of the steps.

- 10. SHALL accept the SIP request and generate a SIP 200 "OK" response to the SIP INVITE request as specified in the subclause 7.2.1.1 "General";
- 11 SHALL include in the SIP 200 "OK" response a MIME SDP body as an SDP answer to the SDP offer in the incoming SIP INVITE request as specified in the subclause 7.2.1.1a "*SDP answer generation*";
- 12. SHALL interact with the User Plane as specified in [OMA-PoC-UP] "Controlling PoC Function procedures at PoC Session initialization";

NOTE 4: Resulting User Plane processing is completed before the next step is performed.

- 13. SHALL send the SIP 200 "OK" response towards the PoC Client according to rules and procedures of SIP/IP Core;
- 14. SHOULD start PoC Session modification with the PoC Client as specified in subclause 7.2.2.5 "*PoC Session modification*", if a Media not offered in the received SDP offer is used in the PoC Session and if the PoC Session already existed before;
- 15. SHOULD start PoC Session modification with the other PoC Clients as specified in subclause 7.2.2.5 "*PoC Session modification*", if there is a Media Type in the received SDP offer which was not used in the PoC Session and which is allowed by adding Media policy as specified in subclause 7.2.1.21 "*Policy for allowing Media Streams in a PoC Session*" and which was not offered to the other PoC Client yet;
- 16. SHALL send a notification to the PoC Clients, which have subscribed to the conference state event package that a PoC User has joined in the Chat PoC Group Session, as specified in subclause 7.2.1.11.2 "*Generating a SIP NOTIFY request*"; and,
- 17. SHALL send the SIP NOTIFY request to the PoC Clients according to rules and procedures of the SIP/IP Core.

When the SIP/IP Core corresponds with 3GPP/3GPP2 IMS, the PoC Server SHALL use 3GPP/3GPP2 IMS Session establishment mechanisms according to rules and procedures of [3GPP TS 24.229] / [3GPP2 X.S0013.4] with the clarifications given in this subclause.

### 7.2.1.6 PoC Session joining policy

The PoC Server performing the Controlling PoC Function SHALL allow only those PoC Users to join in the Ad-hoc and 1-1 PoC Session that it hosts who:

- 1. Have been invited in the original invitation; and,
- 2. Have been invited during the PoC Session by the owner or by another Participant of the PoC Session.

The PoC Server performing the Controlling PoC Function SHALL allow only those PoC Users to join in the Pre-arranged or Chat PoC Group Session that it hosts whose Authenticated Originator's PoC Address is allowed by the <join-handling> action of the PoC Group's authorization rules, and the <supported-services> element, if present, indicates the support for PoC service as specified in [OMA-PoC-Document-Mgmt].

NOTE: A Pre-arranged PoC Group or a Chat PoC Group of type Restricted Group has the additional condition that the PoC User is a member of <list> element for allowing the PoC User to join the PoC Session.

### 7.2.1.7 PoC Session modification

The PoC Session modification can be made due to changing codecs and Media Parameters of Media Streams, changing the Media formats of supported Media Streams, adding new Media Streams to a PoC Session, disconnecting from a Media

Stream, connecting to a Media Stream or changing bindings between Media Streams and Media-floor Control Entities or combination of these.

Upon receiving a SIP UPDATE request or a SIP re-INVITE request within an existing PoC Session including a new SDP offer as specified by [RFC3264] and [RFC4566] the PoC Server:

- 1. SHALL validate that the received SDP offer includes at least one Media Stream for which the Media Parameters and at least one codec or Media format is acceptable by the PoC Server and if not reject the request with a SIP 488 "Not Acceptable Here" response generated as specified in the subclause 7.2.1.1 "General". Otherwise, continue with the rest of the steps;
- 2. SHALL check if a Resource-Priority header for 'Official Government Use' QoE Profile is included in the SIP UPDATE request or SIP re-INVITE request, if the 'Official Government Use' QoE Profile is supported. If included, the PoC Server SHALL apply preferential treatment to the request to modify the PoC Session, as specified in [RFC4412];
- 3. SHALL perform actions to verify the Authenticated Originator's PoC Address and authorize the request as specified in subclause 7.2.1.21 "*Policy for allowing Media Streams in a PoC Session*" and as specified in 7.2.1.22 "*Policy for removing Media from PoC Session*", if the current Media-floor Control Entity binding of a Media Stream used and offered by the originating PoC Client is not the same as in the received SDP offer. If any Media Stream is not authorized in the received SDP offer, the PoC Server SHALL return a SIP 488 "Not Acceptable Here" response generated as specified in the subclause 7.2.1.1 "*General*". Otherwise continue with the rest of the steps;
- 4. SHALL perform actions to verify the Authenticated Originator's PoC Address and authorize the request as specified in subclause 7.2.1.21 "*Policy for allowing Media Streams in a PoC Session*", if offered a Media currently not used in the PoC Session. If any Media is not authorized in the received SDP offer, the PoC Server SHALL return a SIP 488 "Not Acceptable Here" response generated as specified in the subclause 7.2.1.1 "*General*". Otherwise continue with the rest of the steps;
- 5. SHALL mark in the SDP offer the offered Media Stream as rejected, if the codecs, Media formats or Media Parameters of the offered Media Stream are not acceptable for the PoC Server;
- 6. SHALL modify according to the received SDP offer the PoC Session towards other Participants as specified in subclause 7.2.2.5 "*PoC Session modification*",
  - a) if the received SDP offer includes a Media Stream, which is currently not used in a PoC Session;

b) if the received SDP offer includes a Media Stream, which is used in a PoC Session and which is marked as rejected and if allowed by the Media Stream removal policy defined in subclause 7.2.1.22 "*Removing Media from a PoC Session policy*";

c) if the current Media-floor Control Entity binding of a Media used and offered by the originating PoC Client is not the same as in the received SDP offer; or,

d) any combination of the previous.

- 7. SHALL interact with the User Plane as specified in [OMA-PoC-UP] "Controlling PoC Function procedures when disconnecting from a Media Type" for disconnecting from the Media Stream in the PoC Session for the originating PoC Client, if the Media Stream in the received SDP offer was marked as rejected or if the current Media-floor Control Entity binding of a Media Stream used and offered by the originating PoC Client is not the same as in the received SDP offer;
- 8. SHALL interact with the User Plane as specified in [OMA-PoC-UP] "Controlling PoC Function procedures when adding a Media Type to PoC Session", if the offered Media Stream is currently not used in the PoC Session or if the current Media-floor Control Entity binding of a Media Stream used and offered by the originating PoC Client is not the same as in the received SDP offer;
- 9. SHALL interact with the User Plane as specified in [OMA-PoC-UP] "Controlling PoC Function procedures when connecting to a Media Type" for connecting to the Media Stream in the PoC Session, if the offered Media Stream is currently used in the PoC Session, but not used by the originating PoC Client;
- 10. SHALL interact with the User Plane as specified in [OMA-PoC-UP] "*User Plane adaptation*" for updating the User Plane with the new codecs, Media formats or Media Parameters for those Media Stream where the offered Media Parameters, Media formats or codecs changed, from those earlier accepted by the PoC Client;
- 11. SHALL generate a SIP 200 "OK" response including a MIME SDP body as an SDP answer as specified in subclause 7.2.1.1a "SDP answer generation";
- 12. SHALL send the SIP 200 "OK" response to the SIP/IP Core along the signalling path;

- 13. SHOULD generate a notification as specified in subclause 7.2.1.11.2 "Generating a SIP NOTIFY request" to the
  PoC Clients, which have subscribed to the conference state event package, if a PoC User has put the PoC Session on
  hold or off hold or if Media Stream used by the PoC Session modification initiator have changed and the PoC Server
  performing the Controlling PoC Function includes the information about Media Stream used in the PoC Session to
  the Participant Information;
- 14. SHOULD send the SIP NOTIFY request to the PoC Clients according to rules and procedures of the SIP/IP Core; and,
- 15. SHALL release the PoC Session as specified in 7.2.2.4 "*Removal of Participant from a PoC Session*" if the criteria for releasing the PoC Session as specified in 7.2.1.16 "*PoC Session release policy*" is fulfilled and if a Media Type or a Media-floor Control entity is removed from the PoC Session..
- NOTE: The PoC Server may determine to update the Media Parameters and codec(s) of the other Participants according to the local policy. The modification is specified in subclause 7.2.2.5 "PoC Session modification".

When the SIP/IP Core corresponds with 3GPP/3GPP2 IMS, the PoC Server SHALL use 3GPP/3GPP2 IMS mechanisms according to rules and procedures of [3GPP TS 24.229] / [3GPP2 X.S0013.4] with the clarifications given in this subclause.

## 7.2.1.8 Adding Participants to PoC Session request

Upon receiving a SIP REFER request that is without a method parameter in the Refer-To header or when the method parameter is set to "INVITE" in the Refer-To header, the PoC Server:

- 1. SHALL perform actions to verify the Authenticated Originator's PoC Address of the Inviting PoC User and authorize the request as specified in subclauses 7.2.1.14 "PoC Session initiation policy" and 7.2.1.15 "PoC Session adding policy" and if it is not authorized the PoC Server SHALL return a SIP 403 "Forbidden" response with the warning text set to '121 Function not allowed due to <detailed reason>' as specified in subclause 5.6 "Warning header". Otherwise, continue with the rest of the steps;
- 2. SHALL check whether privacy is allowed for the Authenticated Originator's PoC Address, if anonymity is requested via a Privacy header containing the tag 'id' in the SIP REFER request, if adding PoC User(s) to a Prearranged PoC Group or Chat PoC Group Session. If not allowed, the PoC Server SHALL respond with a SIP 403 "Forbidden" response with the warning text set to '119 Anonymity not allowed' as specified in subclause 5.6 *"Warning header"* to the originating network. Allowing privacy for a specific Authenticated Originator's PoC Address is defined using <a href="mailto:</a> element of the PoC Group's authorization rules as specified in [OMA-PoC-Document-Mgmt]. If privacy is allowed, the PoC Server SHALL create and cache an Anonymous PoC Address as specified in subclause 5.9 "*Anonymous PoC Address*" and a Nick Name as specified in subclause 5.4 "*Nick Name*". Otherwise, continue with the rest of the steps;
- NOTE 1: The Anonymous PoC Address is an alias for the PoC User, and this address appears in Participant Information and the User Plane Taken message. This alias PoC Address in used when expelling the PoC Participant from the PoC Session.
- 3. SHALL check if a Resource-Priority header for 'Official Government Use' QoE Profile is included in the SIP REFER request, if the 'Official Government Use' QoE Profile is supported. If included, the PoC Server SHALL apply preferential treatment to the request to add Participants to the PoC Session, as specified in [RFC4412];
- 4. SHALL extract the PoC Address(es) of the PoC User(s) from the SIP REFER request to be invited either:
  - a) from the Refer-To header according to rules and procedures of [RFC3515]; or,
  - b) from the MIME resource-lists body according to rules and procedures of [draft-multiple-refer];
- 5. SHALL check whether the PoC User(s) to be added, in addition to those already participating, do not exceed the maximum number of Participants allowed in an Ad-hoc PoC Group Session, if adding PoC User(s) to an Ad-hoc PoC Group Session. If exceeded, according to the local policy, the PoC Server SHALL return a SIP 486 "Busy Here" response with the warning text set to '102 Too many participants' to the originating network as specified in subclause 5.6 "Warning header". Otherwise, continue with the rest of the steps;
- 6. SHALL check whether the PoC User(s) to be added, in addition to those already participating, do not exceed the maximum number of Participants allowed in the PoC Group Session according to the <max-participant-count> element, which is specified in [OMA-PoC-Document-Mgmt], if adding PoC Users to a Chat or Pre-arranged PoC Group Session. If exceeded, the PoC Server SHALL return a SIP 486 "Busy Here" response with the warning text

set to '102 Too many participants' to the originating network as specified in subclause 5.6 "Warning header". Otherwise, continue with the rest of the steps.

- 7. SHALL generate a SIP 2xx final response to the SIP REFER request according to rules and procedures of [RFC3515];
- 8. SHALL if the SIP REFER request was an initial SIP request received outside of an existing dialog, then the PoC Server SHALL include in the response to the SIP REFER request a Supported header with the option tag 'norefersub' according to rules and procedures of [RFC4488];
- 9. SHALL check the presence of the Refer-Sub header of the SIP REFER request and if it is present and it has the value 'false' then the PoC Server SHALL include in the response to the SIP REFER request a Refer-Sub header set to 'false' according to rules and procedures of [RFC4488];
- 10. SHALL send the SIP 2xx final response to the SIP REFER request towards the PoC Client according to rules and procedures of the SIP/IP Core;
- 11. SHALL perform for the PoC Addresses allowed according to 7.2.1.15 "PoC Session adding policy" the actions described in subclause 7.2.2.2 "PoC Session invitation request" for eachURI in the list; and,
- 12. SHALL generate and send to the PoC Client SIP NOTIFY request(s) as specified in the subclause 7.2.1.17
   "Generating a SIP NOTIFY request to the SIP REFER request" based on the progress of each SIP INVITE request
   sent to PoC User(s) in accordance with sub-clause 7.2.2.2 "PoC Session invitation request", if the Refer-Sub header
   is not present or is set to 'true' in the SIP REFER request.
- NOTE 2: A SIP REFER request according to rules and procedures of [RFC3515] or [draft-multiple-refer] is an implicit subscription to event 'refer' if the Refer-Sub header is not present or is set to 'true'.

Upon receiving a SIP 403 "Forbidden" response with the warning code 399 and the warning text '105 Isfocus already assigned', or a SIP 503 "Service Unavailable" response, or a SIP 486 "Busy Here" response, or a SIP 488 "Not Acceptable Here" response, or a SIP 417 "Unknown Resource Priority" response, the PoC Server SHALL if the Refer-Sub header is not present or is set to 'true' in the SIP REFER request, generate and send to the PoC Client a SIP NOTIFY request as specified in the subclause 7.2.1.17 "*Generating a SIP NOTIFY request to the SIP REFER request*".

Upon receiving SIP provisional responses or SIP final responses for the SIP INVITE request(s) containing a P-Answer-State header with the value "Unconfirmed" as specified in [draft-poc-p-headers] and as specified in subclause 7.2.2.2 "*PoC Session invitation request*" the PoC Server:

- 1. SHALL discard the received SIP responses without forwarding them.

When the SIP/IP Core corresponds with 3GPP/3GPP2 IMS, the PoC Server SHALL use 3GPP/3GPP2 IMS mechanisms according to rules and procedures of [3GPP TS 24.229] / [3GPP2 X.S0013.4] with the clarifications given in this subclause.

## 7.2.1.9 Leaving PoC Session request

#### 7.2.1.9.1 SIP BYE request received in a PoC Session

Upon receiving a SIP BYE request the PoC Server:

- SHALL check if a Resource-Priority header for 'Official Government Use' QoE Profile is included in the SIP BYE request, if the 'Official Government Use' QoE Profile is supported. If included, the PoC Server SHALL apply preferential treatment to the request to leave the PoC Session, as specified in [RFC4412];
- 2. SHALL interact with the User Plane as specified in [OMA-PoC-UP] "*Controlling PoC Function Procedures at PoC Session release*" for releasing User Plane resource associated with the SIP Session towards the Participating PoC Function;
- 3. SHALL send a SIP 200 "OK" response towards the PoC Client according to rules and procedures of the SIP/IP Core;
- 4. SHALL check PoC Session release policy as specified in the subclause 7.2.1.16 "PoC Session release policy" and
  according to the applied release policy perform for each Participant of the PoC Session the procedures as specified
  in the subclause 7.2.2.4 "Remove of Participant from the PoC Session", if needed;
- 5. MAY start PoC Session modification with the other PoC Clients as specified in subclause 7.2.2.5 "*PoC Session modification*", if there is a Media Type and Media-floor Control Entity which is used by no more than one PoC

Client and allowed by removing Media policy as specified in the subclause 7.2.1.22 "*Removing Media Streams from a PoC Session policy*;

- 6. SHALL generate a notification to the PoC Clients, which have subscribed to the conference state event package that a PoC User has left the PoC Group Session, as specified in subclause 7.2.1.11.2 "Generating a SIP NOTIFY request"; and,
- 7. SHALL send the SIP NOTIFY request to the PoC Clients according to rules and procedures of the SIP/IP Core.

When the SIP/IP Core corresponds with 3GPP/3GPP2 IMS, the PoC Server SHALL use 3GPP/3GPP2 IMS mechanisms according to rules and procedures of [3GPP TS 24.229] / [3GPP2 X.S0013.4] with the clarifications given in this subclause.

#### 7.2.1.9.2 SIP REFER BYE request received when using a Pre-established Session

Upon receiving from the PoC Client a SIP REFER request when using a Pre-established Session with the method parameter set to value "BYE" in the Refer-To header the PoC Server:

- SHOULD check if a Resource-Priority header for 'Official Government Use' QoE Profile is included in the SIP REFER request, if the 'Official Government Use' QoE Profile is supported. If included, the PoC Server SHALL apply preferential treatment to the request to leave the PoC Session, as specified in [RFC4412];
- 2. SHALL perform actions to verify the Authenticated Originator's PoC Address of the PoC Client and authorize the request according to local policy and if it is not authorized the PoC Server SHALL return a SIP 403 "Forbidden" response with the warning text set to '121 Function not allowed due to <detailed reason>' as specified in subclause 5.6 "Warning header". Otherwise, continue with the rest of the steps;
- 3. SHALL examine the URI in the Refer-To header of the SIP REFER request and

a) if the URI is a PoC Address, that identifies a Participant in the on-going PoC Session, the PoC Server :

i. SHALL generate a SIP 2xx final response to the SIP REFER request according to rules and procedures of [RFC3515];

ii. SHALL include in the response to the SIP REFER request a Supported header with the option tag 'norefersub' according to rules and procedures of [RFC4488], if the SIP REFER request was an initial SIP request received outside of an existing dialog;

iii. SHALL check the presence of the Refer-Sub header of the SIP REFER request and if it is present and it has the value 'false' then the PoC Server SHALL include in the response to the SIP REFER request a Refer-Sub header set to 'false' according to rules and procedures of [RFC4488];

iv. SHALL send the SIP response to the SIP REFER request towards the PoC Client according to rules and procedures of the SIP/IP Core;

v. SHALL check the PoC Session expulsion policy as specified in 7.2.1.27 "*PoC Session expulsion policy*" and according to the applied expulsion policy perform for the identified Participant the procedures specified in subclause 7.2.2.4 "*Removal of Participant from the PoC Session*";

vi. SHALL check the PoC Session release policy specified in subclause 7.2.1.16 "PoC Session release policy" and according to the applied release policy perform for each identified PoC User the procedures specified in subclause 7.2.2.4 "Removal of Participant from the PoC Session", if needed;

vii. SHALL generate a notification of the current state of the PoC Session to the PoC Client(s), which have subscribed to the conference state event package, as specified in subclause 7.2.1.11.2 "Generating a SIP NOTIFY request";

viii. SHALL check the subscription termination policy as specified in subclause 7.2.1.11.3 *"Termination of subscription"* and for each PoC Client terminate the existing subscription to the conference state event package, if needed; and,

ix. SHALL send the SIP NOTIFY request to the PoC Client(s) according to rules and procedures of the SIP/IP Core.

b) if the URI refers to a URI list, the PoC Server :

i. SHALL generate a SIP 2xx final response to the SIP REFER request according to rules and procedures of [RFC3515];

ii. SHALL include in the response to the SIP REFER request a Supported header with the option tag 'norefersub' according to rules and procedures of [RFC4488], if the SIP REFER request was an initial SIP request received outside of an existing dialog;

iii. SHALL check the presence of the Refer-Sub header of the SIP REFER request and if it is present and it has the value 'false' then the PoC Server SHALL include in the response to the SIP REFER request a Refer-Sub header set to 'false' according to rules and procedures of [RFC4488];

iv. SHALL send the SIP response to the SIP REFER request towards the PoC Client according to rules and procedures of the SIP/IP Core;

v. SHALL check the PoC Session expulsion policy as specified in 7.2.1.27 "*PoC Session expulsion policy*" and according to the applied expulsion policy perform for each identified Participant the procedures specified in subclause 7.2.2.4 "*Removal of Participant from the PoC Session*";

vi. SHALL check the PoC Session release policy specified in subclause 7.2.1.16 "PoC Session release policy" and according to the applied release policy perform for each identified PoC User the procedures specified in subclause 7.2.2.4 "Removal of Participant from the PoC Session", if needed;

vii. SHALL generate a notification of the current state of the PoC Session to the PoC Client(s), which have subscribed to the conference state event package, as specified in subclause 7.2.1.11.2 "Generating a SIP NOTIFY request";

viii. SHALL check the subscription termination policy as specified in subclause 7.2.1.11.3 "*Termination of subscription*" and for each PoC Client terminate the existing subscription to the conference state event package, if needed; and,

ix. SHALL send the SIP NOTIFY request to the PoC Client(s) according to rules and procedure of the SIP/IP Core.

c) if the URI is the PoC Session Identity of the on-going PoC Session then the PoC Server :

i. SHALL generate a SIP 2xx final response to the SIP REFER request according to rules and procedures of [RFC3515];

ii. SHALL include in the response to the SIP REFER request a Supported header with the option tag 'norefersub' according to rules and procedures of [RFC4488], if the SIP REFER request was an initial SIP request received outside of an existing dialog;

iii. SHALL check the presence of the Refer-Sub header of the SIP REFER request and if it is present and it has the value 'false' then the PoC Server SHALL include in the response to the SIP REFER request a Refer-Sub header set to 'false' according to rules and procedures of [RFC4488];

iv. SHALL send the SIP response to the SIP REFER request towards the PoC Client according to rules and procedures of the SIP/IP Core;

v. SHALL check the PoC Session release policy specified in subclause 7.2.1.16 "*PoC Session release policy*" and according to the applied release policy perform either:

A. for each identified PoC User: the procedures specified in subclause 7.2.2.4 "Removal of *Participant from the PoC Session*"; or,

B. remove the Participant referred by the Authenticated Originator's PoC Address from the PoC Session by performing the procedures as specified in subclause 7.2.2.4 "*Removal of Participant from the PoC Session*".

vi. SHALL generate a notification of the current state of the PoC Session to the PoC Client(s), which have subscribed to the conference state event package, as specified in subclause 7.2.1.11.2 "Generating a SIP NOTIFY request";

vii. SHALL check the subscription termination policy as specified in subclause 7.2.1.11.3 "*Termination of subscription*" and for each PoC Client terminate the existing subscription to the conference state event package, if needed; and,

viii. SHALL send the SIP NOTIFY request to the PoC Client(s) according to rules and procedures of the SIP/IP Core.

d) if the URI is not a PoC Address and does not refer to a URI list and is not the PoC Session Identity of the on-going PoC Session, the PoC Server:

i. SHALL return SIP 404 "Not Found" response. Otherwise continue with the rest of the steps.

- 4. SHALL generate and send to the PoC Client SIP NOTIFY request(s) as specified in subclause 7.2.1.17
   "Generating a SIP NOTIFY request to the SIP REFER request" based on the progress of the SIP BYE request, if the Refer-Sub header is not present or is set to 'true' in the SIP REFER request.
- NOTE: A SIP REFER request according to rules and procedures of [RFC3515] or [draft-multiple-refer] is an implicit subscription to event 'refer' in case the Refer-Sub header is not present in or is set to 'true'.

When the SIP/IP Core corresponds with 3GPP/3GPP2 IMS, the PoC Server SHALL use 3GPP/3GPP2 IMS mechanisms according to rules and procedures of [3GPP TS 24.229] / [3GPP2 X.S0013.4] with the clarifications given in this subclause.

#### 7.2.1.9.3 SIP BYE request received within a Pre-established Session

Upon receiving a SIP BYE request to a Pre-established Session the PoC Server:

- 1. SHOULD check if a Resource-Priority header for 'Official Government Use' QoE Profile is included in the SIP BYE request, if the 'Official Government Use' QoE Profile is supported. If included, the PoC Server SHALL apply preferential treatment to the request to leave the PoC Session, as specified in [RFC4412];
- 2. SHALL check the PoC Session release policy as specified in subclause 7.2.1.16 "*PoC Session release policy*" and perform according to the applied PoC Session release policy for every Participant of the PoC Session (except for the owner of the Pre-established Session) the procedures as specified in subclause 7.2.2.4 "*Remove of Participant from the PoC Session*";
- 3. SHALL remove the owner from the PoC Session by performing the procedures as specified in subclause 7.3.2.6.3 "*Leaving a PoC Session when using Pre-established Session*";
- 4. SHALL generate a notification of the current state of the PoC Session to the PoC Client(s), which have subscribed to the conference state event package, as specified in subclause 7.2.1.11.2 "*Generating a SIP NOTIFY request*";
- 5. SHALL check the subscription termination policy as specified in subclause 7.2.1.11.3 "*Termination of subscription*" and for all PoC Clients terminate the existing subscription to the conference state event package, if needed; and,
- 6. SHALL send the SIP NOTIFY request to the PoC Client according to rules and procedures of the SIP/IP Core.

When the SIP/IP Core corresponds with 3GPP/3GPP2 IMS, the PoC Server SHALL use 3GPP/3GPP2 IMS mechanisms according to rules and procedures of [3GPP TS 24.229] / [3GPP2 X.S0013.4] with the clarifications given in this subclause.

#### 7.2.1.9.4 SIP REFER BYE request received when using an On-demand Session

Upon receiving from the PoC Client a SIP REFER request when using an On-demand Session with the method parameter set to value "BYE" in the Refer-To header the PoC Server:

- SHOULD check if a Resource-Priority header for 'Official Government Use' QoE Profile is included in the SIP REFER request, if the 'Official Government Use' QoE Profile is supported. If included, the PoC Server SHALL apply preferential treatment to the request to leave the PoC Session, as specified in [RFC4412];
- 2. SHALL perform the actions to verify the Authenticated Originator's PoC Address of the PoC Client and authorize the request according to local policy and if not authorized the PoC Server SHALL return a SIP 403 "Forbidden"

response with the warning text set to '121 Function not allowed due to <detailed reason>' as specified in subclause 5.6 "Warning header". Otherwise, continue with the rest of the steps;

- 3. SHALL examine the URI in the Refer-To header of the SIP REFER request and

a) if the URI identifies a Participant in the on-going PoC Session, the PoC Server:

i. SHALL generate a SIP 2xx final response to the SIP REFER request according to rules and procedures of [RFC3515];

ii. SHALL include in the response to the SIP REFER request a Supported header with the option tag 'norefersub' according to rules and procedures of [RFC4488], if the SIP REFER request was an initial SIP request received outside of an existing dialog;

iii. SHALL check the presence of the Refer-Sub header of the SIP REFER request and if it is present and it has the value 'false' then the PoC Server SHALL include in the response to the SIP REFER request a Refer-Sub header set to 'false' according to rules and procedures of [RFC4488];

iv. SHALL send the SIP 2xx response to the SIP REFER request towards the PoC Client according to rules and procedures of the SIP/IP Core;

v. SHALL check the PoC Session expulsion policy as specified in 7.2.1.27 "*PoC Session expulsion policy*" and according to the applied expulsion policy perform for the identified Participant the procedures specified in subclause 7.2.2.4 "*Removal of Participant from the PoC Session*";

vi. SHALL check the PoC Session release policy specified in subclause 7.2.1.16 "*PoC Session release policy*" and according to the applied release policy perform for each identified PoC User the procedures specified in subclause 7.2.2.4 "*Removal of Participant from the PoC Session*", if needed;

vii. SHALL generate a notification of the current state of the PoC Session to the PoC Client(s), which have subscribed to the conference state event package, as specified in subclause 7.2.1.11.2 "*Generating a SIP NOTIFY request*";

viii. SHALL check the subscription termination policy as specified in subclause 7.2.1.11.3 "*Termination of subscription*" and for each PoC Client terminate the existing subscription to the conference state event package, if needed; and,

ix. SHALL send the SIP NOTIFY request to the PoC Client(s) according to rules and procedures of the SIP/IP Core.

b) if the URI refers to a URI list, then the PoC Server:

i. SHALL generate a SIP 2xx final response to the SIP REFER request according to rules and procedures of [RFC3515];

ii. SHALL include in the response to the SIP REFER request a Supported header with the option tag 'norefersub' according to rules and procedures of [RFC4488], if the SIP REFER request was an initial SIP request received outside of an existing dialog;

iii. SHALL check the presence of the Refer-Sub header of the SIP REFER request and if it is present and it has the value 'false' then the PoC Server SHALL include in the response to the SIP REFER request a Refer-Sub header set to 'false' according to rules and procedures of [RFC4488];

iv. SHALL send the SIP 2xx response to the SIP REFER request towards the PoC Client according to rules and procedures of the SIP/IP Core;

v. SHALL check the PoC Session expulsion policy as specified in 7.2.1.27 "*PoC Session expulsion policy*" and according to the applied expulsion policy perform for each identified Participant the procedures specified in subclause 7.2.2.4 "*Removal of Participant from the PoC Session*";

vi. SHALL check the PoC Session release policy specified in subclause 7.2.1.16 "*PoC Session release policy*" and according to the applied release policy perform for each identified PoC User the procedures specified in subclause 7.2.2.4 "*Removal of Participant from the PoC Session*", if needed;

vii. SHALL generate a notification of the current state of the PoC Session to the PoC Client(s), which have subscribed to the conference state event package, as specified in subclause 7.2.1.11.2 "*Generating a SIP NOTIFY request*";

viii. SHALL check the subscription termination policy as specified in subclause 7.2.1.11.3 "*Termination of subscription*" and for each PoC Client terminate the existing subscription to the conference state event package, if needed; and,

ix. SHALL send the SIP NOTIFY request to the PoC Client(s) according to rules and procedures of the SIP/IP Core.

c) if the PoC Address is the PoC Session Identity of the on-going PoC Session, then the PoC Server:

i. SHALL generate a SIP 2xx final response to the SIP REFER request according to rules and procedures of [RFC3515];

ii. SHALL include in the response to the SIP REFER request a Supported header with the option tag 'norefersub' according to rules and procedures of [RFC4488], if the SIP REFER request was an initial SIP request received outside of an existing dialog;

iii. SHALL check the presence of the Refer-Sub header of the SIP REFER request and if it is present and it has the value 'false' then the PoC Server SHALL include in the response to the SIP REFER request a Refer-Sub header set to 'false' according to rules and procedures of [RFC4488];

iv. SHALL send the SIP 2xx response to the SIP REFER request towards the PoC Client according to rules and procedures of the SIP/IP Core;

v. SHALL check the PoC Session release policy specified in subclause 7.2.1.16 "*PoC Session release policy*" and according to the applied release policy perform either:

A. for each identified PoC User the procedures specified in subclause 7.2.2.4 "*Removal of Participant from the PoC Session*"; or,

B. remove the Participant referred by the Authenticated Originator's PoC Address from the PoC Session by performing the procedures as specified in subclause 7.2.2.4 "*Removal of Participant from the PoC Session*".

vi. SHALL generate a notification of the current state of the PoC Session to the PoC Client(s), which have subscribed to the conference state event package, as specified in subclause 7.2.1.11.2 "*Generating a SIP NOTIFY request*";

vii. SHALL check the subscription termination policy as specified in subclause 7.2.1.11.3 "*Termination of subscription*" and for each PoC Client terminate the existing subscription to the conference state event package, if needed; and,

viii. SHALL send the SIP NOTIFY request to the PoC Client(s) according to rules and procedures of the SIP/IP Core.

d) if the URI is not a PoC Address and does not refer to a URI list and is not the PoC Session Identity of the on-going PoC Session, the PoC Server:

i. SHALL return SIP 403 "Forbidden" response with the warning text set to '121 Function not allowed due to <detailed reason>' as specified in subclause 5.6 *"Warning header"*. Otherwise continue with the rest of the steps.

- 4. SHALL generate and send to the PoC Client a SIP NOTIFY request(s) as specified in subclause 7.2.1.17
   "Generating a SIP NOTIFY request to the SIP REFER request" based on the progress of the BYE request, if the Refer-Sub header is not present or is set to 'true' in the SIP REFER request.
- NOTE: A SIP REFER request according to rules and procedures of [RFC3515] or [draft-multiple-refer] is an implicit subscription to event 'refer' in case the Refer-Sub header is not present in or is set to 'true'.

When the SIP/IP Core corresponds with 3GPP/3GPP2 IMS, the PoC Server SHALL use 3GPP/3GPP2 IMS mechanisms according to rules and procedures of [3GPP TS 24.229] / [3GPP2 X.S0013.4] with the clarifications given in this subclause.

## 7.2.1.10 Cancel of PoC Session setup request

Upon receiving a SIP CANCEL request, the PoC Server:

- 1. SHALL act as UAS according to rules and procedures of [RFC3261]; and,
- 2. SHALL cancel the PoC Session invitations to the other PoC Clients as specified in subclause 7.2.2.3 "*Cancel of PoC Session invitation request*" or subclause 7.2.2.4 "*Removal of Participant from PoC Session*" depending whether the SIP session has not yet or has already been established in case of Ad-hoc and 1-1 PoC Session establishment and Pre-arranged PoC Group Session establishment.

When the SIP/IP Core corresponds with 3GPP/3GPP2 IMS, the PoC Client SHALL use 3GPP/3GPP2 IMS mechanisms according to rules and procedures of [3GPP TS 24.229] / [3GPP2 X.S0013.4] with the clarifications given in this subclause.

## 7.2.1.11 PoC Session Participant information request

#### 7.2.1.11.1 Subscribing to Participant information

Upon receiving a SIP SUBSCRIBE request with the Event header set to 'conference' according to rules and procedures of [RFC4575] the PoC Server:

- 1. SHOULD check if a Resource-Priority header requesting the priority treatment of the 'Official Government Use' QoE Profile is included in the SIP SUBSCRIBE request, if the 'Official Government Use' QoE Profile is supported. If included, the PoC Server SHALL apply preferential treatment to the SIP SUBSCRIBE request, as specified in [RFC4412];
- 2. SHALL check whether the PoC Session identified by the PoC Session Identity in the Request-URI is owned by the PoC Server, if the Request-URI contains a PoC Session Identity, and perform the actions specified in subclause 7.5.2 "Conference URI does not exist" if it is not owned by the PoC Server; Otherwise continue with the rest of the steps;
- 3. SHALL check whether the PoC Group identified with the PoC Group Identity in the Request-URI is owned by the PoC Server, if the request-URI contains a PoC Group Identity and perform the actions specified in subclause 7.5.2 "*Conference URI does not exist*" if it is not owned by the PoC Server. Otherwise continue with the rest of the steps;
- 4. SHALL perform the actions to verify the Authenticated Originator's PoC Address and authorize the request as specified in subclause 7.2.1.18 "*PoC Session Participant information policy*" and if it is not authorized the PoC Server SHALL return a SIP 403 "Forbidden" response with the warning text set to '121 Function not allowed due to <detailed reason>' as specified in subclause 5.6 "*Warning header*". Otherwise, continue with the rest of the steps;

NOTE: A local policy, e.g. number of simultaneous subscriptions exceeded, may cause the PoC Server to reject the subscription request.

- 5. SHALL create a subscription to the Participant Information of the PoC Session according to rules and procedures of [RFC3265] and [RFC4575];
- 6. SHALL generate a SIP 200 "OK" or a SIP 202 "Accepted" response to the SIP SUBSCRIBE request according to rules and procedures of [RFC3265] and [RFC4575];
- 7. SHALL set the Contact header of the SIP response to the address of the PoC Server;
- 8. SHALL include the Authenticated Originator's PoC Address as specified in subclause 5.2 "*Authenticated Originator's PoC Address*" as follows:
  - a) set to the Conference-factory-URI in case of 1-1 PoC Session or Ad-hoc PoC Group Session; or

b) set to the PoC Group Identity of the PoC Group with the Session Type uri-parameter "session=prearranged" or "session=chat" as specified in E.5.1 "*Session Type uri-parameter*" in case of a Pre-arranged or Chat PoC Group respectively.

- 9. SHALL include the option tag 'norefersub' in a Supported header in the SIP response;
- 10. SHALL send the SIP response towards the PoC Client according to rules and procedures of the SIP/IP Core;

- 11. SHALL generate an initial SIP NOTIFY request as specified in subclause 7.2.1.11.2 "*Generating a SIP NOTIFY request*"; and,
- 12. SHALL send the SIP NOTIFY request to the PoC Client according to rules and procedures of the SIP/IP Core.

When a change in the subscribed state occurs, the PoC Server SHOULD generate and send a SIP NOTIFY request as specified in subclause 7.2.1.11.2 "*Generating a SIP NOTIFY request*" and according to rules and procedures of SIP/IP Core respectively.

When needed the PoC Server SHALL terminate the subscription and indicate it to the PoC Client as described in the subclause 7.2.1.11.3 "*Terminating the subscription*".

When the SIP/IP Core corresponds with 3GPP/3GPP2 IMS, the PoC Server SHALL use 3GPP/3GPP2 IMS mechanisms according to rules and procedures of [3GPP TS 24.229] / [3GPP2 X.S0013.4] with the clarifications given in this subclause.

## 7.2.1.11.2 Generating a SIP NOTIFY request

The PoC Server SHALL generate a SIP NOTIFY request according to rules and procedures of [RFC3265] with the clarifications in this subclause.

The PoC Server SHOULD include in the SIP NOTIFY request a Resource-Priority header, according to rules and procedures of [RFC4412], of the same value as the one included in the SIP SUBSCRIBE request that created the subscription, if that SIP SUBSCRIBE request included a Resource-Priority and if the 'Official Government Use' QoE Profile is supported.

The PoC Server SHOULD limit the rate of SIP NOTIFY requests sent toward a PoC Client.

NOTE 1: How a PoC Server limits the rate of SIP NOTIFY requests towards the PoC Client is out of scope of this specification.

The PoC Server SHOULD avoid sending a SIP NOTIFY request towards a PoC Client at the same time as a Media Burst is sent towards the PoC Client or a Media Burst is received from the PoC Client.

When reporting changes in the Participant information the PoC Server SHALL use partial output according to rules and procedures of [RFC4575].

The PoC Server SHALL include a MIME conference-info+xml body according to rules and procedures of [RFC4575] with the following limitations:

- 1. The PoC Server SHALL include the PoC Group Identity of the PoC Group in the "entity" attribute of the <conference-info> element;
- 2. for each Participant in the PoC Session the PoC Server SHALL include a <user> element. The <user> element:

a) SHALL include the "entity" attribute. The "entity" attribute:

i. SHALL for the PoC Client, which initiated, joined or re-joined a PoC Session, include the Authenticated Originator's PoC Address of the initial SIP INVITE request, if the Participant has not requested privacy or if the receiver of the SIP NOTIFY request is another PoC Server authorized as specified in subclause 7.2.1.18 "*PoC Session Participant information policy*";

ii. SHALL for an Invited PoC Client include the identity used in the URI-list for the Invited PoC Client to an Ad-hoc PoC Group Session or the identity used in the PoC Group definition in case of a Pre-arranged PoC Group Session or restricted Chat PoC Group Session, if the Participant has not requested privacy or if the receiver of the SIP NOTIFY request is another PoC Server authorized as specified in subclause 7.2.1.18 "*PoC Session Participant information policy*"; or,

iii. SHALL include the Anonymous PoC Address of the Participant, which has requested privacy unless the receiver of the SIP NOTIFY request is another PoC Server authorized as specified in subclause 7.2.1.18 "*PoC Session Participant information policy*".

b) MAY include the <display-text> element. If included, the <display-text> element SHALL include a Nick Name of the identity of the "entity" attribute indicated in a) as collected by the PoC Server performing the Controlling PoC Function according to procedures of subclause 5.4 "*Nick Name*".

c) SHALL include "yourown" attribute with value "true", if the SIP NOTIFY request is to be sent to the PoC Client of the Participant identified by the "entity" attribute of the <user> element, if the Participant requested privacy.

NOTE 2: "yourown" attribute is specified in [OMA-IM-TS\_Endorsement] "*Extensions to Conference Event Package XML Schema*" and indicates to the PoC Client which <user> element describes its Participant.

d) SHALL include a single <endpoint> element. The <endpoint> element

i. SHALL include the "entity" attribute;

ii. SHALL include the <status> element indicating the status of the PoC Session. The <status> element SHOULD have one of the following values:

A.'connected', when the Participant is added to the PoC Session; or,

B.'disconnected', when the Participant has left the PoC Session or when the Invited PoC Client is disconnected from the PoC Session before the Invited PoC Client has accepted the invitation and the "alerting" notification has been sent; or,

C. 'on-hold', when the Participant has put the PoC Session on hold; or,

D. 'alerting', when the Invited PoC Client has responded by SIP 180 "Ringing", but not yet accepted the invitation.

iii. The <status> element MAY have the following value:

A. 'dialing-out', when the PoC Server performing the Controlling PoC Function receives the SIP 183 "Session Progress" response in case of Automatic Answer Mode and if a Privacy header is included in the SIP 183 "Session Progress" response.

NOTE 3: The usage of other values of the <status> element is not defined for PoC.

iv. SHALL include the <media> element as specified by [RFC4575] if more than one Media Stream is negotiated in the PoC Session. If included, the <media> element SHALL include negotiated Media Types with the following clarification:

A. SHALL include in the <type> element as specified by [RFC4575]

B. SHALL include the <status> element indicating the sending and receiving status of the Media Stream as specified by [RFC4575].

v. MAY include the "LocalQoE" attribute in accordance with subclause E.1.2 "*Participant information indications*"; and,

vi. MAY include the "FDCFOSupported" attribute in accordance with subclause E.1.2 "*Participant information indications*".

e) MAY include the <roles> element. If included, the <roles> element SHALL include an <entry> element with the value 'dispatcher' when the Participant is the Active PoC Dispatcher in case of a Dispatch PoC Session.

NOTE 4: The usage of other elements specified in [RFC4575] is not defined for PoC.

When the SIP/IP Core corresponds with 3GPP/3GPP2 IMS, the PoC Server SHALL use 3GPP/3GPP2 IMS mechanisms according to rules and procedures of [3GPP TS 24.229] / [3GPP2 X.S0013.4] with the clarifications given in this subclause.

#### 7.2.1.11.3 Terminating the subscription

The PoC Server

- 1. SHALL terminate all subscriptions for Participant information for the PoC Session when the PoC Session is released and not accept any re-subscriptions;
- 2. MAY terminate the subscription for a PoC Client when it leaves the PoC Session;
- 3. for each subscription that shall be terminated the PoC Server:

a) SHALL generate a SIP NOTIFY request according to rules and procedures specified in [RFC3265];

b) SHALL include a Subscription-State header with the value of 'terminated' and a reason parameter of 'noresource'; and,

c) SHALL send the SIP NOTIFY request to the PoC Client according to rules and procedures of SIP/IP Core.

When the SIP/IP Core corresponds with 3GPP/3GPP2 IMS, the PoC Server SHALL use 3GPP/3GPP2 IMS mechanisms according to rules and procedures of [3GPP TS 24.229] / [3GPP2 X.S0013.4] with the clarifications given in this subclause.

## 7.2.1.12 Group Advertisement request

Upon receiving a SIP MESSAGE request containing the PoC feature tag '+g.poc.groupad' in the Accept-Contact header the PoC Server:

- 1. SHALL reject the SIP MESSAGE request with a SIP 403 "Forbidden" response with the warning text set to '121 Function not allowed due to <detailed reason>' as specified in subclause 5.6 *"Warning header"*, if Group Advertisement is not supported by the PoC Server. Otherwise continue with next step.
- 2. SHALL check whether Request-URI contains a PoC Group Identity or an Exploder-URI identifying a SIP MESSAGE URI-list service according to rules and procedures of [draft-uri-list-message]owned by the PoC Server. If not owned, perform the actions specified in subclause 7.5.2 "*Conference URI does not exist*". Otherwise, continue with the rest of the steps;
- 3. SHALL perform actions to verify the Authenticated Originator's PoC Address and authorize the request as specified in subclause 7.2.1.20 "*Group Advertisement policy*" and if it is not authorized the PoC Server SHALL return a SIP 403 "Forbidden" response with the warning text set to '121 Function not allowed due to <detailed reason>' as specified in subclause 5.6 "*Warning header*". Otherwise, continue with the rest of the steps;
- 4. SHALL return a SIP 403 "Forbidden" response with the warning text set to '119 Anonymity not allowed' as specified in subclause 5.6 *"Warning header"*, if anonymity is requested. Otherwise, continue with the rest of the steps;
- 5. SHALL return a SIP 403 "Forbidden" response with the warning text set to '129 No destinations' as specified in subclause 5.6 "*Warning header*", if
  - a) the Request-URI identifies a Chat PoC Group other than restricted Chat PoC Group;

b) the Request-URI identifies a restricted Chat PoC Group with empty Group List or a Pre-arranged PoC Group with empty Group List; or,

c) the Request-URI is an Exploder-URI identifying a SIP MESSAGE URI-list service and XML resource list has no entries.

Otherwise, continue with the rest of the steps;

- 6. SHALL perform the following actions, if Included Media Content is supported by the PoC Server and if the media content is received in one or more MIME bodies:

a) Check if included Media Type is allowed, using a local policy, and if at least one Media Type is not allowed, based on a Service Provider Policy either,

i. send a SIP 415 "Unsupported Media Type" response , the SIP 415 "Unsupported Media Type" response SHALL include:

1) the Accept header with the acceptable Media-Types that the PoC Server would accept according to rules and procedures of [RFC3261]; or,

2) the Accept-Encoding header with the encoding formats that the PoC Server would accept according to rules and procedures of [RFC3261]; or,

3) both

and do not continue with the rest of the steps; or,

ii. remove the MIME bodies containing the not allowed media content.

NOTE 1: One example of a local policy could be that the PoC Server only allows Included Media Content in special traffic scenarios.

b) Check the total size of all MIME bodies containing media content and if the total size exceeds a configurable max size, based on a Service Provider Policy either,

i. send a SIP 413 "Request Entity Too Large" response and do not continue with the rest of the steps; or,

- ii. remove all MIME bodies containing media content.
- 7. SHALL obtain the PoC Addresses to advertise from the PoC Addresses of the 'uri' attributes of the <entry> elements in the PoC Group document if the Request-URI is a PoC Group Identity identifying a restricted Chat PoC Group or a Pre-arranged PoC Group or from the PoC Addresses of the 'uri' attributes of the <entry> elements in the XML resource list if the Request-URI is an Exploder-URI identifying a SIP MESSAGE URI-list service according to rules and procedures of [draft-uri-list-message];
- 8. MAY remove the Subject header;
- 9. MAY remove the Call-Info header;
- NOTE 2: The reason for removing the Subject header and the reason for removing the Call-Info header may be a local policy in the PoC Server.
- 10. SHALL send the SIP MESSAGE request towards each PoC Address as specified in the subclause 7.2.2.6 "Group Advertisement request"; and,
- 11. SHALL send a SIP 202 "Accepted" response along the signalling path towards the initiating PoC Client.

When the SIP/IP Core corresponds with 3GPP/3GPP2 IMS, the PoC Server SHALL use 3GPP/3GPP2 IMS mechanisms according to rules and procedures of [3GPP TS 24.229] / [3GPP2 X.S0013.4] with the clarifications given in this subclause.

## 7.2.1.13 SIP Session refresh procedure

On receiving a SIP re-INVITE request or a SIP UPDATE request including a Session-Expires header the PoC Server:

- 1. SHALL generate a SIP 200 "OK" response to the SIP request according to rules and procedures of [RFC3261];
- 2. SHALL include the Session-Expires header in a SIP 200 "OK" response and restart the SIP Session timer according to rules and procedures of [RFC4028], "UAS Behavior". The "refresher" parameter in the Session-Expires header SHALL be set to 'uac';
- 3. SHALL include in the SIP re-INVITE response a MIME SDP body as an SDP answer to the SDP offer as specified in subclause 7.2.1.1a "SDP answer generation", if SIP re-INVITE request is received; and,
- 4. SHALL send the SIP 200 "OK" response towards the Inviting PoC Client according to rules and procedures of SIP/IP Core.

On expiry of the SIP Session timer the PoC Server SHALL initiate disconnection of the SIP Session as specified in subclause 7.2.2.4 "*Removal of Participant from PoC Session*".

When the SIP/IP Core corresponds with 3GPP/3GPP2 IMS, the PoC Server SHALL use 3GPP/3GPP2 IMS session refresh mechanisms according to rules and procedures of [3GPP TS 24.229] / [3GPP2 X.S0013.4] with the clarifications given in this subclause.

## 7.2.1.14 PoC Session initiation policy

NOTE: PoC Session initiation policy is not applicable for Ad-hoc PoC Group Sessions and 1-1 PoC Sessions.

#### 7.2.1.14.1 Pre-arranged PoC Group Session initiation policy

In the case of a Pre-arranged PoC Group the PoC Server performing the Controlling PoC Function SHALL initiate the PoC Session if the Authenticated Originator's PoC Address is allowed the action <allow-initiate-conference> and the <supported-services> element, if present, indicates the support for PoC service as specified in [OMA-PoC-Document-Mgmt].

In the case of a Pre-arranged PoC Group, the PoC Server performing the Controlling PoC Function SHALL invite members of the PoC Group contained in the list> element of the PoC Group document as specified in [OMA-PoC-Document-Mgmt].

If the number of members of the PoC Group exceeds <max-participant-count>, the PoC Server performing the Controlling PoC Function SHALL invite only <max-participant-count> members from the list.

NOTE: How the PoC Server performing the Controlling PoC Function selects the <max-participant-count> members to invite is outside the scope of this specification.

#### 7.2.1.14.2 Dispatch PoC Session initiation policy for PoC Dispatcher

If the invitation does not indicate a list of PoC Users, the PoC Server performing the Controlling PoC Function SHALL initiate the Dispatch PoC Session if the Authenticated Originator's PoC Address is allowed the action <allow-initiate-conference>, and the action <allow-dispatch> and the <supported-services> element, if present, indicates the support for PoC service as specified in [OMA-PoC-Document-Mgmt].

When a request to invite the Dispatch PoC Group is made by an authorized PoC User, the PoC Server performing the Controlling PoC Function SHALL invite all PoC Users contained in the > element of the Dispatch PoC Group document that are not allowed the action <a href="mailto:<a href="mailto:self:element-self: beta: beta

The PoC Server performing the Controlling PoC Function MAY also invite other PoC Users contained in the list> element of the Dispatch PoC Group document that are allowed the action <allow-dispatch> (i.e other PoC Dispatcher capable PoC Users).

NOTE 1: The decision to invite other PoC Dispatcher capable PoC Users can be based on local policies that are out of the scope of this specification.

If the invitation indicates a list of PoC Users, the PoC Server performing the Controlling PoC Function SHALL initiate the Dispatch PoC Session only if the Authenticated Originator's PoC Address is allowed the action <allow-initiate-conference>, and the action <allow-subconf> and the <supported-services> element, if present, indicates the support for PoC service and the action <allow-dispatch> as specified in [OMA-PoC-Document-Mgmt].

When a request to invite one or more PoC Users to a Dispatch PoC Session is made by an authorized PoC User, the PoC Server performing the Controlling PoC Function SHALL only invite the PoC Users that are contained in the list> element of the Dispatch PoC Group document, as specified in [OMA-PoC-Document-Mgmt]

If the number of members of the PoC Group exceeds <max-participant-count>, the PoC Server performing the Controlling PoC Function SHALL invite only <max-participant-count> members to the Dispatch PoC Session.

NOTE 2: How the PoC Server performing the Controlling PoC Function selects the <max-participant-count> members to invite is outside the scope of this specification.

#### 7.2.1.14.3 Dispatch PoC Session initiation policy for PoC Fleet Member

In the case of a Dispatch PoC Group, the PoC Server performing the Controlling PoC Function SHALL initiate the Dispatch PoC Session if the Authenticated Originator's PoC Address is allowed the action <allow-initiate-conference> and the <supported-services> element, if present, indicates the support for PoC service as specified in [OMA-PoC-Document-Mgmt].

When the request is made by an authorized PoC User, the PoC Server performing the Controlling PoC Function SHALL invite one of the PoC Users that are allowed the action <allow-dispatch> as specified in [OMA-PoC-Document-Mgmt].

NOTE: How the PoC Sever performing the Controlling PoC Function selects the PoC User to be invited is out of scope for this specification.

## 7.2.1.15 PoC Session adding policy

The PoC Server SHALL NOT allow a PoC User to be added to an ongoing PoC Session if one or more PoC Boxes participates in the PoC Session.

When adding PoC Users to a PoC Session, the PoC Server performing the Controlling PoC Function SHALL invite PoC Users only if the Authenticated Originator's PoC Address is a Participant of the PoC Session.

Additionally in the case of a Pre-arranged PoC Group, Dispatch PoC Group or Chat PoC Group, the PoC Server performing the Controlling PoC Function SHALL invite PoC Users if the Authenticated Originator's PoC Address is allowed by the <a href="mailto:<a href="mailto:sers-dynamically-action">strate</a> and the Controlling PoC Function SHALL invite PoC Users if the Authenticated Originator's PoC Address is allowed by the <a href="mailto:sers-dynamically-action">strate</a> and the Controlling PoC Function SHALL invite PoC Users if the Authenticated Originator's PoC Address is allowed by the <a href="mailto:sers-dynamically-action">strate</a> and the Controlling PoC Function SHALL invite PoC Users if the Authenticated Originator's PoC Address is allowed by the <a href="mailto:sers-dynamically-action">strate</a> and the Controlling PoC Function SHALL invite PoC Users if the Authenticated Originator's PoC Address is allowed by the <a href="mailto:sers-dynamically-action">strate</a> and the Controlling PoC Function as specified in [OMA-PoC-Document-Mgmt].

When a request to add one or more PoC Users to a Pre-arranged PoC Group Session or Dispatch PoC Session is made by an authorized Participant of an ongoing PoC Session, the PoC Server performing the Controlling PoC Function SHALL only invite PoC Users if the Invited PoC Users are listed in the list> element of the PoC Group document as specified in [OMA-PoC-Document-Mgmt].

When a request to add one or more PoC Users to a Chat PoC Group Session is made by an authorized Participant of an ongoing PoC Session, the PoC Server performing the Controlling PoC Function SHALL only invite PoC Users if the Invited PoC Users are allowed to join by the <join-handling> action of the PoC Group's authorization rules as specified in [OMA-PoC-Document-Mgmt].

NOTE: In case of restricted Chat PoC Group, allowed Invited PoC Users are also listed in the list> element of the PoC Group document.

PoC Server performing the Controlling PoC Function MAY apply a local policy, when adding PoC Users to 1-1 or Ad-hoc PoC Group Sessions. The PoC Server local policy may be e.g. that either only the PoC Session initiator or any of the Participants is allowed to add PoC Users.

## 7.2.1.16 PoC Session release policy

To enable the PoC Server to remove Participants from a PoC Session, the PoC Session release policy SHALL support the following operator configurable variables together with the possible values shown in parenthesis:

- 1. auto-release (true/false)

a) if 'true' the PoC Server SHALL remove rest of the Participants from Pre-arranged PoC Group Session and release the PoC Session when the originator leaves the PoC Session

b) if 'false' the PoC Server SHALL NOT remove rest of the Participants from Pre-arranged PoC Group Session nor release the PoC Session when the originator leaves the PoC Session

- NOTE 1: 1-1 and Ad-Hoc PoC Group Sessions are always released when the PoC Session initiator leaves the PoC Session regardless of the value of "auto-release". Chat PoC Group Sessions are unaffected by auto-release.
- 2. session-release (true/false)

a) if 'true' the PoC Server SHALL remove rest of the Participants from PoC Group Session, when releasing the PoC User, who initiated the release request.

b) if 'false' the PoC Server SHALL NOT remove rest of the Participants from PoC Group Session, when releasing the PoC User, who initiated the release request.

- NOTE 2: The session release condition is not applicable for 1-1 PoC Sessions and according to the local policy can be applied to Chat PoC Group Sessions.
- 3. session-max-length (seconds)

a) if the PoC Session has lasted the specified amount of seconds the PoC Server SHALL release the PoC Session

- 4. number-of-remaining-participants (0/1)

a) if a Pre-arranged or Ad-hoc PoC Group Session has as many as or less than specified Participants left the PoC Server SHALL release the PoC Session. The possible values should be 0 or 1. This does not apply to Chat PoC Group Sessions.

- NOTE 3: 1-1 PoC Sessions are always released whenever there is only one or no Participants left in the PoC Session regardless of the value of "number-of-remaining-participants".
- 5. release when PoC Speech is inactive (true/false)

a) If set to true the PoC Session SHALL be released when the inactivity timer for the Media-Control Entity with PoC Speech expires.

b) If set to false the PoC Session SHALL be released

i. when the inactivity timer has expired for all Media-Control Entities and there is no ongoing Discrete Media session not bound to a Media-floor Control Entity; or,

ii. when no more Media-Control Entities are connected to the PoC Session and there is no ongoing Discrete Media session not bound to a Media-floor Control Entity.

If there is no PoC Speech in the PoC Server SHALL behave as if the value of 'release when PoC Speech is inactive' is set to "false".

NOTE 4: The inactivity timers are defined in [OMA-POC-UP] "Timers".

The release policy SHALL include the following:

- NOTE 5: Local policies may be defined by the operator and these local policies may impact the release policies defined here.
- 1. The PoC Server performing the Controlling PoC Function SHALL remove the rest of the Participants from the PoC Session it hosts and release the PoC Session:

a) if the PoC Session is an Ad-hoc or 1-1 PoC Session and the originator of the PoC Session leaves the PoC Session;

b) if the PoC Session is a Pre-arranged PoC Session and the originator of the PoC Session leaves the PoC Session and the auto-release has the value 'true';

c) if the PoC Session is a 1-1 PoC Session and there is only one or no Participants in the PoC Session;

d) if the PoC Session is a Pre-arranged or Ad-hoc PoC Group Session and there are as many as or less than "number-of-remaining-participants" Participants in the PoC Session;

e) if the PoC Session has lasted longer than the session-max-length variable specifies;

f) if the PoC Session is Pre-arranged or Chat PoC Group Session and the PoC Group is deleted;

- g) if the PoC Session is a Dispatch PoC Session and the PoC Dispatcher leaves the PoC Session; and,
- h) if the only Participants in a PoC Session are PoC Boxes.
- 2. The PoC Server performing the Controlling PoC Function SHALL remove a Participant from the PoC Session:

a) if the PoC Session is Pre-arranged PoC Group Session and the Participant is removed from the PoC Group;

b) if the PoC Session is Chat PoC Group Session and the Participant is no longer allowed to join by the <join-handling> action of the PoC Group's authorization rules, as specified in [OMA-PoC-Document-Mgmt]; or,

NOTE 6: If a Participant is no longer member of a restricted Chat PoC Group, the Participant is removed from the PoC Session.

c) if the Participant has no Media in the PoC Session.

#### 7.2.1.17 Generating a SIP NOTIFY request to the SIP REFER request

When generating a SIP NOTIFY request the PoC Server:

- 1. SHALL generate a SIP NOTIFY request according to rules and procedures of [RFC3265], [RFC3515] and rules and procedures of the SIP/IP Core;
- 2. SHALL include in the SIP NOTIFY request a MIME sipfrag body as specified in the [RFC3420], if generating a SIP NOTIFY request as the result of sending a SIP INVITE request, with:

a) the Status-Line received in the SIP response, (e.g. SIP 180 "Ringing" or SIP 200 "OK"), as specified in [RFC3261]. In case no SIP response is received the SIP 100 "Trying" SHALL be used;

- b) the To header as received in the SIP response;
- c) the Authenticated Originators PoC Address as if received in the SIP response;
- d) the Warning header if it is received in the SIP response;
- e) the P-Answer-State header if it is received in the SIP response from the Invited PoC User; and,
- f) the Contact header if it is received in the SIP response.
- 3. SHALL include in the SIP NOTIFY request a MIME sipfrag body as specified in the [RFC3420] with the Status-Line received in the SIP response, (e.g. SIP 200 "OK"), as specified in [RFC3261], if generating a SIP NOTIFY request as the result of sending a SIP BYE request. In case no SIP response is received the SIP 100 "Trying" SHALL be used;
- 4. SHALL include a Resource-Priority header, according to rules and procedures of [RFC4412], if the PoC Server supports 'Official Government Use' QoE Profile, and if a Resource-Priority header was included in the received SIP REFER request; and,
- 5. SHALL send the SIP NOTIFY request to PoC Client according to rules and procedures of the SIP/IP Core.

The responses to the SIP NOTIFY request SHALL be handled in according to rules and procedures of [RFC3265], [RFC3515], and rules and procedures of the SIP/IP Core.

The PoC Server MAY terminate the implicit subscription created by the SIP REFER request and indicate the termination to the PoC Client according to rules and procedures of [RFC3265] and [RFC3515].

When the SIP/IP Core corresponds with 3GPP/3GPP2 IMS, the PoC Server SHALL use 3GPP/3GPP2 IMS mechanisms according to rules and procedures of [3GPP TS 24.229] / [3GPP2 X.S0013.4] with the clarifications given in this subclause.

## 7.2.1.18 PoC Session Participant information policy

The PoC Server performing the Controlling PoC Function SHALL only allow the subscription to the Participant information of the PoC Session hosted by the PoC Server, to those PoC Users which satisfy any of the following conditions:

- 1. if the PoC Session is Ad-hoc PoC Group Session or 1-1 PoC Session, the Authenticated Originator's PoC Address is
  - a) a PoC Address of a Participant of the PoC Session; or
  - b) a PoC Address of an Invited PoC User of the PoC Session;
- 2. if the PoC Session is Pre-arranged PoC Group Session or Chat PoC Group Session, the Authenticated Originator's PoC Address is allowed to subscribe to Participant information

a) according to the <allow-conference-state> action as specified in [OMA-PoC-Document-Mgmt].

The PoC Server performing the Controlling PoC Function SHALL allow subscription to the Participant information from PoC Servers performing the Participant PoC Function if the following conditions are fulfilled:

- 1. the PoC Servers performing the Participant PoC Function is in the Media path i.e. the "b2bua" was received during the establishment of the PoC Session"; and,
- 2. if the PoC Servers performing the Participant PoC Function can be identified according to rules and procedures of [RFC4538].

## 7.2.1.19 PoC Session role transfer policy

In the case of a Dispatch PoC Session, the PoC Server performing the Controlling PoC Function SHALL initiate the transfer of the PoC Dispatcher role to the indicated PoC Users only if the indicated PoC User is allowed by the action <allow-dispatch> and the Authenticated Originator's PoC Address is allowed by the action <allow-dispatch> and the action <allebeach</allow-dispatch> and the action <allebeach</allow-

#### 7.2.1.20 Group Advertisement policy

The PoC Server performing the Controlling PoC Function SHALL allow the Authenticated Originator to advertise any PoC Group to the list> element if the Request-URI is a PoC Group Identity identifying the restricted Chat PoC Group or the Prearranged PoC Group and unless the Authenticated Originator's PoC Address is blocked by the <block-group-advertisementsending> action with value "true" as specified in [OMA-PoC-Document-Mgmt]. The PoC Server performing the Controlling PoC Function SHALL allow the Authenticated Originator to advertise any PoC Group to the PoC Address of the 'uri' attribute of the <entry> element in the XML resource list if the Request-URI is an Exploder-URI identifying a SIP MESSAGE URI-list service according to rules and procedures of [draft-uri-list-message].

NOTE: Authorization is not applied to the Group Advertisement requests advertising any PoC Group sent to a PoC Address identifying a PoC User.

## 7.2.1.21 Policy for allowing Media Streams in a PoC Session

The PoC Server performing the Controlling PoC Function SHALL allow only those PoC Users to initiate or add a particular Media Stream in the Ad-hoc and 1-1 PoC Session that the PoC Server hosts, if following conditions are fulfilled:

- 1. the PoC User is the PoC Session originator; or
- 2. when allowed by the PoC Server local policy

The PoC Server performing the Controlling PoC Function SHALL allow only those PoC Users to initiate or add a particular Media Stream in the Pre-arranged PoC Group Session, Dispatch PoC Session or Chat PoC Group Session that the PoC Server hosts, if

- 1. the Media Type is contained in the <group-media> element of
  - a) the <service> element indicating the PoC enabler of the <supported-services> element of the PoC Group; or,
    b) the <all-services-except> element not indicating the PoC enabler of the <supported-services> element of the PoC Group; or,
- 2. the PoC User is authorized to initiate or add the particular Media Type by the <allow-media-handling> action of the PoC Group's authorization rules, as specified in [OMA-PoC-Document-Mgmt].

When the SIP/IP Core corresponds with 3GPP/3GPP2 IMS, the PoC Server SHALL use 3GPP/3GPP2 IMS mechanisms according to rules and procedures of [3GPP TS 24.229] / [3GPP2 X.S0013.4] with the clarifications given in this subclause.

#### 7.2.1.22 Removing Media Streams from a PoC Session policy

NOTE: When a PoC User is not authorized to remove a particular Media Stream, the PoC Server performing the Controlling PoC Function does not remove the Media Stream from the PoC Session but rather disconnects the PoC Client from the Media Stream.

The PoC Server performing the Controlling PoC Function SHALL allow only those PoC Users to remove a particular Media Stream in the Ad-hoc and 1-1 PoC Session that it hosts if following conditions are fulfilled:

- 1. the PoC User is the PoC Session originator; or
- 2. when allowed by the PoC Server local policy

The PoC Server performing the Controlling PoC Function SHALL allow only those PoC Users to remove a particular Media from the Pre-arranged PoC Group Session, Dispatch PoC Session and Chat PoC Group Session that it hosts if following conditions are fulfilled:

- 1. the <remove-media-handling> action associated to the Authenticated Originator's PoC Address of the received SIP re-INVITE request or SIP UPDATE request is 'own' and the Media Type was added to the PoC Session by PoC Session initiation or PoC Session modification initiated by the PoC Client with the Authenticated Originator's PoC Address; or
- 2. the <remove-media-handling> action associated to the Authenticated Originator's PoC Address of the received SIP re-INVITE request or SIP UPDATE request is 'any'.

When the SIP/IP Core corresponds with 3GPP/3GPP2 IMS, the PoC Server SHALL use 3GPP/3GPP2 IMS mechanisms according to rules and procedures of [3GPP TS 24.229] / [3GPP2 X.S0013.4] with the clarifications given in this subclause.

#### 7.2.1.23 Discrete Media request

Upon receiving a SIP MESSAGE request either

- 1. outside the SIP dialog used for a PoC Session containing the PoC feature tag '+g.poc.discretemedia' in the Accept-Contact header; or,

- 2. inside the SIP dialog used for the PoC Session,

the PoC Server:

- 1. SHALL check the SIP MESSAGE request as specified in [OMA\_IM\_TS\_Endorsement] "*Receiving SIP MESSAGE request for group communication*";
- 2. SHALL send the SIP MESSAGE request as specified in the subclause 7.2.2.7 "Discrete Media request" towards;

a) all other Participants, if the PoC Session is not using 1-many-1 communication method, and if the PoC Clients or PoC Boxes indicated support for Discrete Media by including the +g.poc.discretemedia feature tag in the Contact header of the SIP INVITE or SIP 200 OK response returned when the PoC Session was established; or,

b) all Ordinary Participants or PoC Fleet Members if the PoC Session is using the 1-many-1 communication method, and if the PoC Clients indicated support for Discrete Media by including the +g.poc.discretemedia feature tag in the Contact header of the SIP INVITE or SIP 200 OK response returned when the PoC Session was established and the SIP MESSAGE request is received from the Distinguished Participant or the PoC Dispatcher; or,

c) the Distinguished Participant or the PoC Dispatcher if the PoC Session is using the 1-many-1 communication method, and if the PoC Client indicated support for Discrete Media by including the +g.poc.discretemedia feature tag in the Contact header of the SIP INVITE or SIP 200 OK response returned when the PoC Session was established and the SIP MESSAGE request is received from an Ordinary Participant or a PoC Fleet Member.

NOTE: Responses for the SIP MESSAGE request are described in [OMA\_IM\_TS\_Endorsement] "*Receiving SIP MESSAGE request for group communication*".

When the SIP/IP Core corresponds with 3GPP/3GPP2 IMS, the PoC Server SHALL use 3GPP/3GPP2 IMS mechanisms according to rules and procedures of [3GPP TS 24.229] / [3GPP2 X.S0013.4] with the clarifications given in this subclause.

## 7.2.1.24 PoC Dispatcher role transfer request

Upon receiving a SIP REFER request with a Refer-To URI without a method parameter or with a method parameter set to 'INVITE' and the Refer-To URI includes an Accept-Contact header with the PoC Dispatcher feature tag '+g.poc.dispatcher' along with 'require' and 'explicit' parameters, the PoC Server:

- 1. SHALL perform actions to verify the Authenticated Originator's PoC Address of the Inviting PoC User corresponds with the Active PoC Dispatcher for the Dispatch PoC Session and authorize the request as specified in subclauses 7.2.1.19 "PoC Session role transfer". If the verification is not correct or the request is not authorized, the PoC Server SHALL return a SIP 403 "Forbidden" response with the warning text set to '111 User not allowed to transfer the dispatcher role' as specified in subclause 5.6 "Warning header". Otherwise, continue with the rest of the steps;
- 2. SHALL extract from the Refer-To header, according to rules and procedures of [RFC3515], the PoC Address of the target PoC Dispatcher or the PoC Group Identity of the Dispatch PoC Group representing any available PoC Dispatcher for the Dispatch PoC Group other than the current PoC Dispatcher (i.e., the sender of the REFER);
- 3. SHALL check whether the PoC User to be added, in addition to those already participating, does not exceed the maximum number of Participants allowed in the PoC Group Session according to the <max-participant-count> element, which is specified in [OMA-PoC-Document-Mgmt]. If exceeded, the PoC Server SHALL return a SIP 486 "Busy Here" response with the warning text set to '102 Too many participants' to the originating network as specified in subclause 5.6 "*Warning header*". Otherwise, continue with the rest of the steps;
- 4. SHALL, for the case of the PoC Group Identity of the Dispatch PoC Group extracted from the Refer-To header representing any available PoC Dispatcher, determine the set of available PoC Users that are allowed by the action <allow-dispatch> in the PoC Group document and establish an ordered list for inviting them, and skip the next step.
- NOTE 1: The procedures to determine the set of available PoC Users that are allowed by the action <allow-dispatch> in the PoC Group are outside the scope of this specification.

- NOTE 2: The procedures to establish and ordered list for inviting the available PoC Dispatcher are outside the scope of this specification.
- 5. SHALL, for the case of a PoC Address extracted from the Refer-To header identifying an individual PoC User, authorize that PoC User according to subclause 7.2.1.19 "*PoC Session role transfer*". If it is not authorized, the PoC Server SHALL return a SIP 403 "Forbidden" response with the warning text set to '112 Target User not allowed to receive the dispatcher role' as specified in subclause 5.6 "*Warning header*". Otherwise, continue with the rest of the steps;
- 6. SHALL generate a SIP 2xx final response to the SIP REFER request according to rules and procedures of [RFC3515];
- 7. SHALL, if the SIP REFER request was an initial SIP request received outside of an existing dialog, include in the response to the SIP REFER request a Supported header with the option tag 'norefersub' according to rules and procedures of [RFC4488];
- 8. SHALL check the presence of the Refer-Sub header of the SIP REFER request and if it is present and it has the value 'false' then the PoC Server SHALL include in the response to the SIP REFER request a Refer-Sub header set to 'false' according to rules and procedures of [RFC4488];
- 9. SHALL send the SIP 2xx final response to the SIP REFER request towards the PoC Client according to rules and procedures of the SIP/IP Core;
- 10. SHALL invite the target PoC User as PoC Dispatcher following the procedures described in subclause 7.2.2.2 "*PoC Session invitation request*";
- 11. SHALL, for the case of a URI extracted from the Refer-To header representing any available PoC Dispatcher, invite subsequent possible PoC Dispatcher, as described in subclause 7.2.2.2 "*PoC Session invitation request*", until one accepts the transfer or the ordered list of possible PoC Dispatchers is exhausted;
- NOTE 3: The amount of time that the PoC Server needs to wait before inviting another PoC Dispatcher from the list is outside the scope of this specification.
- 12. SHALL remove the Fleet Member from the PoC Session, as specified in subclause 7.2.2.4 "*Removal of Participant from PoC Session*" if a PoC User currently participating in the PoC Session as PoC Fleet Member accepts the PoC Dispatcher role; and,
- 13. SHALL generate and send to the PoC Client a SIP NOTIFY request(s) as specified in the subclause 7.2.1.17 "*Generating a SIP NOTIFY request to the SIP REFER request*" based on the progress of each SIP INVITE request sent, in accordance with steps 10 and 11 of this subclause, to PoC User(s) determined in steps 4 or 5 of this subclause.
- NOTE 4: Once a PoC User accepts the PoC Dispatcher role, this PoC User becomes the Active PoC Dispatcher. The PoC Server considers the previous PoC User who had the role of PoC Dispatcher as a PoC Fleet Member of the ongoing Dispatch PoC Session.

Upon receiving a SIP 403 "Forbidden" response with the warning code 399 and the warning text '105 Isfocus already assigned', the PoC Server SHALL if the Refer-Sub header is not present or is set to 'true' in the SIP REFER request, generate and send to the PoC Client a SIP NOTIFY request as specified in the subclause 7.2.1.17 "*Generating a SIP NOTIFY request to the SIP REFER request*".

Upon receiving SIP provisional responses or SIP final responses for the SIP INVITE request(s) containing a P-Answer-State header with the value 'Unconfirmed' as specified in [draft-poc-p-headers] and as specified in subclause 7.2.2.2 "*PoC Session invitation request*" the PoC Server:

- 1. SHALL discard the received SIP responses without forwarding them.

When the SIP/IP Core corresponds with 3GPP/3GPP2 IMS, the PoC Server SHALL use 3GPP/3GPP2 IMS mechanisms according to rules and procedures of [3GPP TS 24.229] / [3GPP2 X.S0013.4] with the clarifications given in this subclause.

## 7.2.1.25 FDCFO Proceed request

Upon receiving a SIP MESSAGE request containing the PoC feature tag '+g.poc.fdcfo' in the Accept-Contact header, the PoC Server:

- 1. SHALL perform actions to verify the Authenticated Originator's PoC Address and authorize the request according to local policy and if it is not authorized the PoC Server SHALL return a SIP 403 "Forbidden" response with the warning text set to '121 Function not allowed due to <detailed reason>' as specified in subclause 5.6 "Warning header". Otherwise, continue with the rest of the steps;
- 2. SHALL return a SIP 403 "Forbidden" response with the warning text set to '119 Anonymity not allowed' as specified in subclause 5.6 *"Warning header"*, if anonymity is not allowed by the PoC Server and anonymity is requested. Otherwise, continue with the rest of the steps;
- 3. SHALL send the SIP MESSAGE request as specified in the subclause 7.2.2.8 "FDCFO Proceed request" towards each Participant that indicated support for the FDCFO Proceed feature during the PoC Session establishment; or,
- 4. SHALL return a SIP 480 "Temporarily Unavailable" response if no Participant in the PoC Session supports the FDCFO Proceed feature.

Upon receiving the first SIP 2xx response for the SIP MESSAGE requests from one of the Participants in the PoC Session the PoC Server:

- 1. SHALL generate a SIP 200 "OK" response according to rules and procedures of [RFC3428];
- 2. SHALL include the Server header to indicate the PoC release version as specified in subclause E.4.1 "*Release version in User-agent and Server headers*"; and,
- 3. SHALL send the SIP 200 "OK" response towards the PoC Client according to rules and procedures of the SIP/IP Core.

Upon receiving a SIP final response other than 2xx, that is one of the SIP 3xx, 4xx, 5xx or 6xx final responses the PoC Server:

- 1. SHALL generate and send towards the Inviting PoC Client a SIP final response with the status code equal to the status code of the received SIP final response with the lowest status code, if a SIP final response was received from all PoC Clients and the SIP 200 "OK" response is not yet sent.

When the SIP/IP Core corresponds with 3GPP/3GPP2 IMS, the PoC Server SHALL use 3GPP/3GPP2 IMS mechanisms according to rules and procedures of [TS24.229] / [3GPP2 X.S0013.4] with the clarifications given in this subclause.

## 7.2.1.26 Querying for capabilities

NOTE 1: Only the terminating side capability query procedures are described since any entity can send the SIP OPTIONS request

Upon receiving a SIP OPTIONS request, the PoC Server:

- 1. SHALL handle the SIP OPTIONS request as an SIP INVITE request as specified in the subclause 7.2.1.1b "*PoC Session setup request* " modified as follows:

a) any procedure checking the offered Media Types, offered the Media-floor Control Entities or the offered Media-floor Control Entity bindings are executed as if a MIME SDP body containing MBCP with bound PoC Speech was received;

- b) the interactions with the User Plane are not performed;
- c) the SIP request does not establish a PoC Session and does not add the PoC Client to the PoC Session;

d) a SIP INVITE request to be sent to an Invited PoC Client is not sent and is handled as if the sent SIP INVITE request is responded with SIP 200 "OK" response with MIME body containing all the offered Media Types and Media-floor Control Entities including appropriate binding; and,

e) if generating the SIP 200 "OK" response, the PoC Server additionally:

i. SHOULD include in the SIP response an Allow header with the supported SIP methods according to rules and procedures of [RFC3261];

ii. SHOULD include in the SIP response an Accept header with the supported MIME body Media Types according to rules and procedures of [RFC3261];

iii. SHOULD include in the SIP response an Accept-Encoding header with the supported encoding formats according to rules and procedures of [RFC3261];

iv. SHOULD include in the SIP response an Accept-Language header with the supported languages according to rules and procedures of [RFC3261];

v. SHOULD include in the SIP response a Supported header with an option tags 'timer', 'multiple-refer' and 'norefersub' according to rules and procedures of [RFC3261];

vi. SHALL either remove the Contact headers from the SIP response or SHALL replace the Contact header value with the Request-URI value of the SIP OPTIONS request according to rules and procedures of [RFC3261]; and,

vii. SHALL either remove the MIME SDP body from the SIP response or SHALL replace the MIME SDP body in the SIP response with a MIME SDP body containing the Media Types, the Media-floor Control Entities and the Media-floor Control Entity bindings supported by the PoC Server with port of each SDP m-line set to 0 according to rules and procedures of [RFC3261].

NOTE 2: The MIME SDP body included in the SIP 200 "OK" response to the SIP OPTIONS request is not an SDP answer.

When the SIP/IP Core corresponds with 3GPP/3GPP2 IMS, the PoC Server SHALL use 3GPP/3GPP2 IMS Session establishment mechanisms according to rules and procedures of [3GPP TS 24.229] / [3GPP2 X.S0013.4] with the clarifications given in this subclause.

## 7.2.1.27 PoC Session expulsion policy

The PoC Server performing the Controlling PoC Function:

- SHALL allow only Participants to expel PoC User(s) from the PoC Session;
- SHALL allow the PoC User to expelhimself from the PoC Session;
- SHALL expel other Participants only if the Authenticated Originator's PoC Address of the expelling PoC User is allowed by the <allow-expelling> action as specified in [OMA-PoC-Document-Mgmt], in the case of a Pre-arranged PoC Group Session, Dispatch PoC Group Session or Chat PoC Group Session;
- MAY apply a local policy, when expelling other Participants from a 1-1 PoC Session or an Ad-hoc PoC Group Session; and,
- NOTE: The PoC Server local policy can be e.g. that either only the PoC Session initiator or any of the Participants is allowed to expel other Participants.
- SHALL expel the PoC Box in case the PoC Box is participating in the PoC Session on behalf of the PoC User and if the corresponding PoC User is expected to be expelled.

# 7.2.2 Request initiated by the Controlling PoC Function

## 7.2.2a Backward compatibility

When PoC Server performing Controlling PoC Function sends a SIP request towards the terminating PoC Network, the PoC Server SHALL perform the actions according to subclause 7.2.2 "*Request initiated by the Controlling PoC Function*", if the PoC Server does not know the version of OMA PoC specification supported by the terminating PoC Server or the version supported is the one specified in this specification.

When PoC Server performing Controlling PoC Function has learned by means which are out of scope of this specification that the terminating PoC Server supports only the PoC 1 specifications the PoC Server SHOULD perform the actions according to [OMA-PoC-1-CP] "*Request initiated by the Controlling PoC Function*", when sending a SIP request towards the terminating PoC Network.

When sending subsequent SIP requests inside an existing SIP dialog the PoC Server performing the Controlling PoC Function SHALL perform actions according to the rules and procedures of [OMA-PoC-1-CP] "*Request initiated by the Controlling PoC Function*", if the terminating PoC Server indicated in the User-Agent or Server headers of the previous SIP transaction that the terminating PoC Server supported only the PoC 1 specifications.

When the SIP/IP Core corresponds with 3GPP/3GPP2 IMS, the PoC Server SHALL use 3GPP/3GPP2 IMS mechanisms according to rules and procedures of [3GPP TS 24.229] / [3GPP2 X.S0013.4] with the clarifications given in this subclause.

## 7.2.2.1 General

NOTE 1: This subclause provides common procedures for other subclauses and is not meant to be applied unless referenced.

The PoC Server SHALL generate an initial SIP INVITE request according to rules and procedures of [RFC3261]. The PoC Server

- 1. SHALL include an Accept-Contact header with the PoC feature tag '+g.poc.talkburst' with 'require' and 'explicit' parameters according to rules and procedures of [RFC3841] in all initial SIP INVITE requests;
- 2. SHALL include the PoC feature tag '+g.poc.discretemedia' in the Contact header, if it was included in the incoming SIPrequest;
- 3. SHALL include Accept-Contact headers with a feature tag 'sip.automata' and the feature tag 'sip.actor' and the feature tag 'sip.description' with the corresponding value along with 'require' and 'explicit' according to rules and procedures of [RFC3841] if included in the incoming SIP INVITE request or in the URI of the Refer-To header of the incoming SIP REFER request;
- 4. SHALL include Reject-Contact headers with a feature tag 'sip.automata' and the feature tag 'sip.description' with the corresponding value along with 'require' and 'explicit' according to rules and procedures of [RFC3841] if included in the incoming SIP INVITE request or in the URI of the Refer-To header of the incoming SIP REFER request;
- 5. SHALL set the Request-URI to the PoC Address of the PoC User to be invited;

NOTE 2: All uri-parameters included in the URI in the MIME resources-list or in the Refer-to header are included by the PoC Server in case of an Ad-hoc PoC Group Session or a 1-1 PoC Session.

- 6. SHALL include the User-Agent header to indicate the PoC release version as specified in subclause E.4.1 "*Release version in User-agent and Server headers*";
- NOTE 3: The use of the option tag 'precondition', as specified in [RFC3312], is not defined for the POC-2 reference point.
- 7. SHALL include an option tag '100rel' in a Supported header according to rules and procedures of [RFC3262];
- 8. SHALL include an option tag 'norefersub' in a Supported header according to rules and procedures of [RFC4488];
- 9. SHALL include Authenticated Originator's PoC Address as specified in subclause 5.2 "*Authenticated Originator's PoC Address*":

a) with the URI set to the PoC Address of the Inviting PoC Client and the Nick Name to the one defined for this PoC User in the incoming SIP request in case of 1-1 PoC Session and Ad-hoc PoC Group Session as specified in subclause 5.4 "*Nick Name*"; or,

b) with the URI set to the PoC Group Identity and the Nick Name to the one defined for this PoC Group in the PoC Group definitions with the Session Type uri-parameter "session=prearranged" or "session=chat" as specified in E.5.1 "*Session Type uri-parameter*" in case of the Pre-arranged or Chat PoC Group respectively.

- 10. SHALL include a Referred-By header with the PoC Address and the Nick Name of the Inviting PoC Client;
- 11. SHALL include a MIME message/sipfrag body containing a User-Agent header with the value of the User-Agent header of the received SIP request, if the Inviting PoC Client is compliant only to the PoC version 1.0 specification;
- 12. SHALL include in the Contact header as PoC Session Identity the contact address of the PoC Session with the PoC feature tag '+g.poc.talkburst' and the feature tag 'isfocus' and a Session Type uri-parameter "session=1-1", or "session=adhoc", or "session=prearranged", or "session=chat" as appropriate for the type of the PoC Session as specified in E.5.1 "Session Type uri-parameter";
- 13. SHOULD include the Session-Expires header according to rules and procedures of [RFC4028], "Generating an Initial Session Refresh Request". The refresher parameter SHALL be omitted;

- 14. SHALL include the Supported header set to 'timer';
- 15. SHALL include value 'id' in a Privacy header according to rules and procedures of [RFC3325], if anonymity is requested with the Privacy header by the Inviting PoC Client;
- 16. SHOULD include an Allow header the SIP methods supported in this SIP dialog according to rules and procedures of [RFC3261];
- 17. SHALL include unmodified Answer-Mode header if present in the incoming SIP INVITE request or in the Refer-To URI of the incoming SIP REFER request that caused the outgoing SIP INVITE request to be generated;
- 18. SHALL include unmodified Priv-Answer-Mode header if present in the incoming SIP INVITE request or in the Refer-To URI of the incoming SIP REFER request that caused the outgoing SIP INVITE request to be generated, if manual answer override is supported; and,
- 19 SHALL include a Resource-Priority header according to rules and procedures of [RFC4412] set to the priority value assigned for the PoC Session, if the QoE Profile assigned to the PoC Session is 'Official Government Use' and if the PoC Server supports this QoE Profile.

On receipt of the SIP 200 "OK" response to the initial outgoing SIP INVITE request the PoC Server:

- 1. SHALL start the SIP Session timer according to rules and procedures of [RFC4028];
- 2. SHALL cache SIP feature tags, if received in the Contact header, and if the specific feature tags are supported;
- 3. SHALL create and cache the Nick Name, as specified in subclause 5.4 "Nick Name"; and,
- 4. SHALL cache the uri parameter "b2bua", if the uri-parameter is present in the URI of the PoC Server performing Participating PoC Function in the Contact header and if the uri parameter is used according to local policy.

When the SIP/IP Core corresponds with 3GPP/3GPP2 IMS, the PoC Server SHALL use 3GPP/3GPP2 IMS Session establishment mechanisms according to rules and procedures of [3GPP TS 24.229] / [3GPP2 X.S0013.4] with the clarifications given in this subclause.

#### 7.2.2.1a SDP offer generation

The SDP offer is generated based on the received SDP offer. The PoC Server SHALL offer either the same or a subset of the Media Streams and the connected Media-floor Control Entities as included in the received SDP offer.

NOTE 1: PoC Server can reduce the number of offered Media Streams and Media-floor Control Entities based on local policy.

When receiving an SDP offer to initiate a Pre-arranged PoC Group Session, the PoC Server:

- 1. SHALL offer to the Invited PoC User all the Media Types with bound Media-Floor Control Entities offered in the received SDP offer and allowed as specified in subclause 7.2.1.21 "*Policy for allowing Media Streams in a PoC Session*"; and,
- 2. SHALL offer to the Invited PoC User the Discrete Media without bound Media-Floor Control Entity offered in the received SDP offer and allowed as specified in subclause 7.2.1.21 "*Policy for allowing Media Streams in a PoC Session*".

When receiving a SIP request to add a new PoC User to an existing PoC Session, the PoC Server SHALL offer the Media Stream currently used in the PoC Session.

When receiving an SDP offer to modify the existing PoC Session by adding a Media Stream to the PoC Session or removing a Media Stream from the PoC Session or both, the PoC Server:

- 1. SHALL offer to other Participants all the Media Streams used currently in the PoC Session except the Media Stream, which the PoC Session modification originator disconnected from and for which Media Stream removal policy allows to be removed as described in subclause 7.2.1.22 "*Removing Media Streams from a PoC Session policy*"; and,
- 2. SHALL offer to other Participants the new Media Stream from the received SDP offer, if allowed by the Media Stream adding policy as specified in subclause 7.2.1.21 "*Policy for allowing Media Streams in a PoC Session*".

When composing an SDP offer according to rules and procedures of [RFC3264] and [RFC4566] the PoC Server:

- 1. SHALL set the IP address of the PoC Server for each offered Media Stream from the list contained in the received SDP offer and for each offered Media-floor Control Entity from the list contained in the received SDP offer;
- 2. SHALL include the media-level section for each offered Media Stream from the list contained in the received SDP offer consisting of:
  - a) the port number for the Media Stream selected as specified in [OMA-PoC-UP] "Port numbers";

b) the codec(s) and Media Parameters selected by the PoC Server from the list contained in the received SDP offer and/or other codec(s), if any, that the PoC Server is capable of transcoding;

- NOTE 2: The Media Parameters of the Discrete Media are specified in [OMA\_IM\_TS\_Endorsement].
- NOTE 3: The PoC Server can narrow the selection of Media Parameters and codec(s) according to the local policy, which may be a function of one or more of the following: Inter-operator service level agreement; domain of the Invited PoC Client; other factors.

c) the "a=label" attribute with a unique value as specified in [RFC4574], if the Media Stream is to be connected to a Media-floor Control Entity except when only PoC Speech with Talk Burst Control Protocol is offered;
d) the "i=" field set to "speech" as specified in subclause 5.10 "*PoC Speech*" when PoC Speech with MBCP is offered.

NOTE 4: PoC Speech Media exists at most once in the SDP offer.

e) the IP address of the PoC Server and port number to be used for RTCP at the PoC Server selected as specified in [OMA-PoC-UP] "*Port numbers*", according to rules and procedures of [RFC3605], if the Media Stream uses the RTCP protocol as specified in [OMA-POC-1-UP] and other than the default IP address or port number specified by the [RFC3550] is to be used;

f) the "a=upcc:0" attribute as specified in [RFC3108], if the PoC Server supports PoC Media Traffic Optimisation, the Participant did not put the PoC Session on hold, the media-level section offers a Continuous Media and the 1-many-1 communication method is not used in the PoC Session; and,

g) under the media level definition of MSRP, add to "a=accept-types:" SDP attribute MIME Types "application/vnd.oma.poc.final-report+xml", "application/vnd.oma.poc.detailed-progress-report+xml" and optionally "application/vnd.oma.poc.optimized-progress-report+xml" if any of these were included in the received SDP offer and if supported by the PoC Server.

- 3. SHALL include the media-level section of each offered Media-floor Control Entity from the list contained in the received SDP offer, if any Media-floor Control Entity is offered:
  - a) the format list field for the Media-floor Control Entity set to "TBCP";

b) the Media-floor Control Entity parameters selected by the PoC Server from those contained in the received SDP offer;

c) the port number for Media-floor Control Entity selected as specified in [OMA-PoC-UP] "Port numbers";

d) the "a=floorid:0 mstrm" attribute with value(s) referencing the Media Stream as specified in [RFC4583] intended to be connected to the Media-floor Control Entity except when only PoC Speech with Talk Burst Control Protocol as specified in [OMA-POC-1-UP] is offered; and,

e) optionally TBCP MIME parameters as specified in E.3 "*SDP Extensions*", TBCP MIME parameter "multimedia=1" is included, unless only PoC Speech with Talk Burst Control Protocol as specified in [OMA-POC-1-UP] is offered;

- 4. SHALL mark as rejected according to rules and procedures of [RFC3264] the Media-floor Control Entity and all the Media Stream bound to the rejected Media-floor Control Entity, if the Media-floor Control Entity is rejected:
- 5. SHALL mark the Media Stream as rejected according to rules and procedures of [RFC3264], if the Media Stream is rejected;
- 6. SHALL include the QoE Profile assigned for the PoC Session, as specified in subclause E.3.2 "*QoE Profile*", if QoE Profiles are enabled and if a QoE Profile attribute was included in the received SDP offer. If the QoE Profile assigned for the PoC Session is marked as "mandatory", the QoE Profile attribute SHALL include the strength-tag, as specified in subclause E.3.2 "*QoE Profile*".

When Composing SDP offer, the PoC Server:

- 1. SHALL bind the media-level section that identifies PoC Speech to Media-floor Control Entity as in the received SDP offer, if PoC Speech is offered;
- 2. SHALL bind the media-level section that identifies Video to Media-floor Control Entity as in the received SDP offer, if Video is offered;
- 3. SHALL bind the media-level section that identifies Audio to Media-floor Control Entity as in the received SDP offer, if Audio is offered; and,
- 4. SHALL bind the media-level section that identifies Discrete Media to Media-floor Control Entity as in the received SDP offer, if Discrete Media is offered and bound to a Media-floor Control Entity.

When the SIP/IP Core corresponds with 3GPP/3GPP2 IMS, the PoC Server SHALL use 3GPP/3GPP2 IMS mechanisms according to rules and procedures of [3GPP TS 24.229] / [3GPP2 X.S0013.4] with the clarifications given in this subclause.

## 7.2.2.2 PoC Session invitation requests

This subclause describes the procedures for inviting a PoC User to a PoC Session. The procedure is initiated by the PoC Server as the result of an action specified in subclause 7.2.1 "*Requests terminated at the Controlling PoC Function*".

The PoC Server:

- 1. SHALL generate a SIP INVITE request as specified in subclause 7.2.2.1 "General";
- 2. SHALL include in the SIP INVITE request a MIME SDP body as an SDP offer based on the SDP offer in the received SIP INVITE request from the originating network as specified in the subclause 7.2.1.1a "SDP offer generation";
- 3. SHALL include the remaining MIME bodies with media content contained into the incoming SIP INVITE request, if Included media content is supported by the PoC Server and if a MIME body with media was included and not removed as described in 7.2.1.2 "*Ad-hoc PoC Group and 1-1 PoC Session setup request*" or 7.2.1.3 "*Pre-arranged PoC Group Session setup request*" and if the SIP INVITE request is the result of an initialization of a PoC Session.
  - 4. MAY proceed the following actions, when establishing an Ad-hoc PoC Group Session and 1-1 PoC Session;a) include in the SIP INVITE request the MIME resource-lists body contained in the incoming SIP INVITE request according to rules and procedures of [draft-URI-list]; and,

b) set the "copyControl" attribute to 'to' for the URIs without both the "copyControl" and the "anonymize" attribute values in the list based on the PoC Server local policy. If the URI is to be anonymous set the "anonymize" attribute to 'true', according to rules and procedures of [draft-URI-list-capacity].

- 5. MAY proceed the following actions, when adding Participants to a PoC Session as specified in the subclause 7.2.1.8 "Adding Participants to PoC Session request";
  - a) include in the SIP INVITE request the MIME resource-lists body contained in the incoming SIP REFER request according to rules and procedures of [draft-URI-list];

b) set the "copyControl" attribute to 'to' for the URIs without both the "copyControl" and the "anonymize" attribute values in the list based on the PoC Server local policy. If the URI is to be anonymous, set the "anonymize" attribute to 'true', according to rules and procedures of [draft-URI-list-capacity]; and,

c) add to the list the URI(s) of the Invited PoC Client(s) already participating in the ongoing PoC Session along with their "copyControl" and "anonymize" attribute values from the cached information.

- 6. SHALL include the text content in the Subject header contained in the incoming SIP INVITE request or in the Subject header included in the URI of the Refer-To header of the incoming SIP REFER request, if Text Content is supported by the PoC Server and if text is received in Subject header and not removed and if the SIP INVITE request is the initialization of a PoC Session;
- 7. SHALL include the referenced media content in the Alert-Info header or the Call-Info header or both contained in the incoming SIP INVITE request or in the Subject header included in the URI of the Refer-To header of the incoming SIP REFER request, if Referenced Media Content is supported by the PoC Server and if referenced media content is received in Alert-Info header and not removed and if the SIP INVITE request is the initialization of a PoC Session;

- 8. SHALL, in case of an invitation to a Dispatch PoC Session, as specified in subclauses 7.2.1.3. 2 "Dispatch PoC Session setup request from PoC Dispatcher", 7.2.1.3. 3 "Dispatch PoC Session setup request from PoC Fleet Member" 7.2.1.24 "PoC Dispatcher role transfer request" and subclause 7.2.1.8 "Adding Participants to PoC Session request", include in the Authenticated Originator's PoC Address and in the Contact header of the SIP INVITE request the Dispatch Type uri-parameter "dispatch=entire-group" or "dispatch=sub-group" as appropriate for the type of the Dispatch PoC Session, as specified in E.5.2 "Dispatch Type uri-parameter";
- 9. SHALL in case the PoC User is invited as PoC Dispatcher for a Dispatch PoC Session, as specified in subclauses 7.2.1.3.3 "*Dispatch PoC Session setup request from PoC Fleet Member*" and 7.2.1.24 "*PoC Dispatcher role transfer request*", include an Accept-Contact header with the PoC Dispatcher feature tag '+g.poc.dispatcher' along with 'require' and 'explicit' parameters according to rules and procedures of [RFC3841];
- 10. SHALL send the SIP INVITE request towards the SIP/IP Core according to rules and procedures of the SIP/IP Core.

Upon receiving a SIP 183 "Session Progress" response containing a Require header with the option tag '100rel' and containing a P-Answer-State header with the value "Unconfirmed" in response to the SIP INVITE request the PoC Server:

- 1. SHALL according to rules and procedures of [RFC3262] send a SIP PRACK request to the other PoC Server according to rules and procedures of the SIP/IP Core;
- 2. SHALL create and cache an Anonymous PoC Address for the Invited PoC User as specified in subclause 5.9 "*Anonymous PoC Address*", if anonymity is requested via a Privacy header containing the tag 'id' in the SIP response and Anonymous PoC Address has not been created yet for the Invited PoC User;
- NOTE 1: The Anonymous PoC Address is an alias for the PoC User, and this address appears in Participant Information and the User Plane Taken message. This alias PoC Address is used when expelling the PoC Participant from the PoC Session.
- 3. SHOULD generate a notification in case of the first SIP 183 "Session Progress" response and MAY generate a notification in case of the second SIP 183 "Session Progress" response and afterwards to the PoC Clients, which have subscribed to the conference state event package that an Invited PoC User has joined in the PoC Group Session, as specified in subclause 7.2.1.11.2 "*Generating a SIP NOTIFY request*" if a Privacy header is included in the SIP 183 "Session Progress" response; and,
- 4. SHOULD send the SIP NOTIFY request in case of the first SIP 183 "Session Progress" response and MAY send the SIP NOTIFY in case of the second SIP 183 "Session Progress" response and afterwards according to rules and procedures of the SIP/IP Core if a Privacy header is included in the SIP 183 "Session Progress" response.

Upon receiving a SIP 180 "Ringing" response for the SIP INVITE request the PoC Server:

- 1. SHALL create and cache an Anonymous PoC Address for the Invited PoC User as specified in subclause 5.9
   "*Anonymous PoC Address*", if anonymity is requested via a Privacy header containing the tag 'id' in the SIP response
   and Anonymous PoC Address has not been created yet for the Invited PoC User;
- NOTE 2: The Anonymous PoC Address is an alias for the PoC User, and this address appears in Participant Information and the User Plane Taken message. This alias PoC Address is used when expelling the PoC Participant from the PoC Session.
- 2. MAY generate a notification to the PoC Clients, which have subscribed to the conference state event package that an Invited PoC User is alerted to join to the PoC Group Session, as specified in subclause 7.2.1.11.2 "*Generating a SIP NOTIFY request*"; and,
- 3. MAY send the SIP NOTIFY request to the PoC Client according to rules and procedures of the SIP/IP Core.

Upon receiving SIP provisional responses for the SIP INVITE request(s) the PoC Server:

- 1. SHALL cache the list of supported SIP methods if received in the Allow header; and
- 2. SHALL cache the contact received in the Contact header;

Upon receiving SIP 200 "OK" response for the SIP INVITE request the PoC Server:

- 1. SHALL cache the list of supported SIP methods if received in the Allow header;
- 2. SHALL cache the contact received in the Contact header;

- 3. SHALL in the case of an invitation to a Pre-arranged PoC Group Session or to a Chat PoC Group Session, check whether the privacy is allowed for this PoC Group, when anonymity is requested with the Privacy header containing the tag 'id'. If not allowed, the PoC Server SHALL according to local policy either accept the SIP response ignoring the privacy request or release the PoC Client from the PoC Session immediately as specified in 7.2.2.4 "*Removal of Participant from PoC Session*". Allowing privacy in the PoC Group is defined using <a href="#allow-anonymity">allow-anonymity</a>> element as specified in [OMA-PoC-Document-Mgmt]. If accepted, continue with the rest of the steps;
- 4. SHALL create and cache an Anonymous PoC Address as specified in subclause 5.9 "*Anonymous PoC Address*" and a Nick Name as specified in subclause 5.4 "*Nick Name*" for the Invited PoC User, if anonymity is requested via a Privacy header containing the tag 'id' in the SIP response and Anonymous PoC Address has not been created yet for the Invited PoC User;
- NOTE 3: The Anonymous PoC Address is an alias for the PoC User, and this address appears in Participant Information and the User Plane Taken message. This alias PoC Address is used when expelling the PoC Participant from the PoC Session.
- 5. SHALL check if the feature tag 'sip.automata' along with the feature tag 'sip.actor' with the value of 'msg-taker' or 'principal' and if the feature tag 'sip.actor' with the value 'principal' then also the the feature tag 'sip.description' with the value "poc recording device", is contained in the Contact header and if that is the case the PoC Server SHALL either

a) perform actions in subclause 7.2.24 "*Removal of Participant from PoC Session*" if more than one PoC User was invited without an explicit request to be routed to a PoC Box; or,

b) continue with the rest of the steps in case of a 1-1 PoC Session or if all PoC Users were invited with the explicit request to be routed to a PoC Box.

- NOTE 4: An Accept-Contact header with the feature tag 'sip.automata' and the feature tag 'sip.actor' with the value of 'msg-taker' or 'principal' (and in the case of the feature tag 'sip.actor' with the value 'principal' also the feature tag 'sip.description' with the value "poc recording device") along with parameters ' explicit' and 'require' is the explicit request to route an invitation to a PoC Box.
- 6. SHALL check if the PoC Dispatcher feature tag '+g.poc.dispatcher' is contained in the Contact header, in case the outgoing SIP INVITE request contained an Accept-Contact header with the PoC Dispatcher feature tag '+g.poc.dispatcher' along with 'require' and 'explicit' parameters. If it is not present, the PoC Server SHALL perform the actions specified in subclause 7.2.2.4 "*Removal of Participant from PoC Session*" and do not proceed with the rest of the steps. Otherwise, the PoC Server SHALL mark the Invited PoC User as the Active PoC Dispatcher for the Dispatch PoC Session;
- 7. SHOULD use the "b=AS" attribute as specified in [OMA-PoC-UP] "Media Buffering", if included in the SDP offer;
- 8. SHALL interact with the User Plane as specified in [OMA-PoC-UP] "Controlling PoC Function procedures at PoC Session initialization";
- 9. SHALL generate a notification to the PoC Clients, which have subscribed to the conference state event package that an Invited PoC User has joined in the PoC Group Session, as specified in subclause 7.2.1.11.2 "*Generating a SIP NOTIFY request*"; and,
- 10. SHALL send the SIP NOTIFY request to the PoC Client according to rules and procedures of the SIP/IP Core.
- NOTE 5: Procedures towards Inviting PoC Clients, when SIP 183 "Session Progress", SIP 180 "Ringing" SIP 200 "OK", or other SIP final response (4xx, 5xx, 6xx) is received, are specified subclause 7.2.1 "*Requests Terminated at the Controlling PoC Function*".
- NOTE 6: If a SIP 4xx response is received due to media content included in a MIME body or in a Subject header or in an Alert-Info header or in a Call-Info header, the PoC Server does not resend the SIP INVITE request without the MIME bodies or headers or both causing the SIP 4xx response.

Upon receiving SIP 403 "Forbidden" response for the SIP INVITE request with the warning text '105 Isfocus already assigned' included in a Warning header, the PoC Server:

- NOTE 7: In the case the text part is replaced with a text in another language as specified in the subclause 5.6 "*Warning header*" the PoC Server identifies the warning text using the code 105.
- 1. SHALL check if the response contains a URI-List according to rules and procedures of [draft-URI-list-handling]. If not, the PoC Server SHALL behave as specified in the subclause 7.2.1.2 "*Ad-hoc PoC Group and 1-1 PoC Session setup request*", when receiving a SIP final response other than 2xx or 3xx. Otherwise, continue with the rest of the steps;
- 2. SHALL check the MIME resource-lists body that the maximum number of Participants allowed in an Ad-hoc PoC Group Session is not exceeded. If exceeded, or when the local policy prevents further processing and no final response is yet sent, the first response towards the Inviting PoC Client SHALL include the warning text set to '102 Too many participants' or '128 Too many embedded groups' as specified in subclause 5.6 "Warning header". Otherwise continue with the rest of the steps;
- NOTE 8: With regards to 'MAX-ADHOC-GROUP-SIZE' parameter, the initiator of the PoC Session is also counted as a Participant.
- 3. SHALL invite the PoC Users and/or Pre-arranged PoC Groups listed in the MIME resource-lists body of the SIP 403 "Forbidden" response, as specified in the subclause 7.2.2.2 "*PoC Session invitation request*". During the same Ad-hoc PoC Group Session initiation the PoC Server SHALL issue only one SIP INVITE request per one PoC Address and per one PoC Group Identity.

Upon receiving SIP 415 "Unsupported Media Type" response for the SIP INVITE request and if the only accepted MIME type is "application/sdp", the PoC Server SHOULD re-perform actions described in this subclause only including the MIME bodies indicated in the SIP 415 "Unsupported Media Type" response.

Upon receiving a SIP 408 "Request Timeout", SIP 480 "Temporarily Unavailable", SIP 486 "Busy Here", SIP 503 "Service Unavailable", SIP 504 "Server Timeout", SIP 600 "Busy Everywhere" or SIP 603 "Decline" response to a SIP INVITE request for a Dispatch PoC Session , the PoC Server

- 1. SHALL create and cache an Anonymous PoC Address for the Invited PoC User as specified in subclause 5.9 "*Anonymous PoC Address*", if anonymity is requested via a Privacy header containing the tag 'id' in the SIP response and Anonymous PoC Address has not been created yet for the Invited PoC User;
- NOTE 9: The Anonymous PoC Address is an alias for the PoC User, and this address appears in Participant Information and the User Plane Taken message. This alias PoC Address is used when expelling the PoC Participant from the PoC Session.
- 2. MAY resend the SIP INVITE request at a later time towards the SIP/IP Core according to rules and procedures of the SIP/IP Core, if the Dispatch PoC Session is still on-going.
- NOTE 10: The time that the PoC Server needs to wait before resending the SIP INVITE request is out of the scope of this specification.

Upon receiving other SIP final response to the SIP INVITE request, the PoC Server

- 1. SHALL create and cache an Anonymous PoC Address for the Invited PoC User as specified in subclause 5.9 "Anonymous PoC Address", if anonymity is requested via a Privacy header containing the tag 'id' in the SIP response, Anonymous PoC Address has not been created yet for the Invited PoC User and the Invited PoC Client already responded with SIP 180 "Ringing" response;
- NOTE 11: The Anonymous PoC Address is an alias for the PoC User, and this address appears in Participant Information and the User Plane Taken message. This alias PoC Address is used when expelling the PoC Participant from the PoC Session.

When the SIP/IP Core corresponds with 3GPP/3GPP2 IMS, the PoC Server SHALL use 3GPP/3GPP2 IMS mechanisms according to rules and procedures of [3GPP TS 24.229] / [3GPP2 X.S0013.4] with the clarifications given in this subclause.

## 7.2.2.3 Cancel of PoC Session invitation requests

When the PoC Server needs to cancel the PoC Session invitation request and when it has not received a SIP final response, the PoC Server SHALL cancel the SIP INVITE request acting as UAC according to rules and procedures of [RFC3261];

When the SIP/IP Core corresponds with 3GPP/3GPP2 IMS, the PoC Server SHALL use 3GPP/3GPP2 IMS mechanisms according to rules and procedures of [3GPP TS 24.229] / [3GPP2 X.S0013.4] with the clarifications given in this subclause.

## 7.2.2.4 Removal of Participant from PoC Session

When a Participant needs to be removed from the PoC Session the PoC Server:

- 1. SHALL interact with User Plane as specified in [OMA-PoC-UP] "Controlling PoC Function procedures at PoC Session release";
- 2. SHALL generate a SIP BYE request according to rules and procedures of [RFC3261];
- 3. SHOULD include a Reason header with text 'Preemption ;cause=1 ; text="UA preemption", according to rules and procedures of [RFC 4411] if the Participant is being released due to the arrival of a SIP INVITE request to the Controlling PoC Function and the maximum number of Participants has already been reached for the ongoing PoC Session. The PoC Server SHOULD choose language of the reason-text in the Reason header depending on the preferred language indicated in Accept-Language header received from the PoC Client in the SIP INVITE request or SIP 200 "OK" response to the SIP INVITE request, if the language is supported;
- NOTE: The release of a Participant can happen when a PoC User wants to join a PoC Session in which the maximum number of Participants has been reached and the joining PoC User uses 'Official Government Use' QoE Profile.
- 4. SHOULD include a Resource-Priority header according to rules and procedures of [RFC4412] set to the priority value assigned for the PoC Session, if the QoE Profile assigned to the PoC Session is 'Official Government Use' and if the PoC Server supports this QoE Profile; and,
- 5. SHALL send the SIP BYE request towards the PoC Client of the Participant according to rules and procedures of the SIP/IP Core.

Upon receiving a SIP 200 "OK" for the SIP BYE request, the PoC Server:

- 1. SHALL interact with the User Plane as specified in [OMA-PoC-UP] "Controlling PoC Function procedures at PoC Session release" for releasing User Plane resources towards the PoC Server performing Participating PoC Function (or towards the PoC Client if there is no Participating PoC Function on the User Plane path);
- 2. SHALL generate a notification to the PoC Clients, which have subscribed to the conference state event package that a PoC User has left the PoC Group Session, as specified in subclause 7.2.1.11.2 "*Generating a SIP NOTIFY request*"; and,
- 3. SHALL send the SIP NOTIFY request to the PoC Clients according to rules and procedures of the SIP/IP Core.

When the SIP/IP Core corresponds with 3GPP/3GPP2 IMS, the PoC Server SHALL use 3GPP/3GPP2 IMS mechanisms according to rules and procedures of [3GPP TS 24.229] / [3GPP2 X.S0013.4] with the clarifications given in this subclause.

## 7.2.2.5 PoC Session modification

This subclause describes the procedures for adding new a Media Stream to the PoC Session, for removing a Media Stream from the PoC Session, for the changing the bindings between Media Streams and Media-floor Control Entities and for modifying Media Parameters and for combinations of these for an ongoing PoC Session. The procedure MAY be initiated by the PoC Server as the result of an action specified in subclause 7.2.1 "*Requests terminated at the Controlling PoC Function*" or MAY be initiated by the PoC Server e.g. for PoC Media Traffic Optimisation purposes.

When modifying the PoC Session, the PoC Server:

- 1. MAY generate a SIP UPDATE request according to rules and procedures of [RFC3311], if the PoC Server supports the SIP UPDATE request and if
  - a) the PoC Server performing the Participating PoC Function has indicated support for the SIP UPDATE method;

b) the offered Media Streams and the offered Media-floor Control Entities are used in the PoC Session by the terminating PoC Client; and,

c) the offered Media-floor Control Entity binding of each Media Stream used and offered is the same as used;

and SHALL generate a SIP re-INVITE request according to rules and procedures of [RFC3261], if the SIP UPDATE request is not generated;

- 2. SHALL include in a SIP request a MIME SDP body as an SDP offer as specified in subclause 7.2.2.1a "SDP offer generation";
- 3. SHALL include a Resource-Priority header according to rules and procedures of [RFC4412], if the QoE Profile assigned to the PoC Session is 'Official Government Use' and if the PoC Server supports this QoE Profile;
- 4. SHALL interact with the User Plane as specified in [OMA-PoC-UP] "Controlling PoC Function procedures when disconnecting from a Media Type"; and,
- 5. SHALL send the SIP request towards PoC Client according to rules and procedures of SIP/IP Core.

Upon receiving a SIP 200 "OK" response the PoC Server:

- 1. SHALL interact with the User Plane as specified in [OMA-PoC-UP] "Controlling PoC Function\_procedures when disconnecting from a Media Type", if offered Media Stream, which is used in a PoC Session and is marked rejected in the received SDP answer or if the current Media-floor Control Entity binding of a Media Stream, that is currently used in the PoC Session and accepted in the SDP answer, is not the same as in the received SDP answer;
- 2. SHALL interact with the User Plane as specified in [OMA-PoC-UP] "Controlling PoC Function procedures when connecting to a Media Type", if offered Media Stream, which is used in the PoC Session, but not used by the terminating PoC Client and it is marked accepted in the received SDP answer or if the current Media-floor Control Entity binding of a Media Stream, that is currently used in the PoC Session and accepted in the SDP answer, is not the same as in the received SDP answer;
- 3. SHALL interact with the User Plane as specified in [OMA-PoC-UP] "*User Plane adaptation*" for updating the User Plane with the new codecs, Media formats or Media Parameters, if offered changes in codecs, Media formats or Media Parameters compared to those earlier accepted by the terminating PoC Client;
- 4. SHOULD use the "b=AS" attribute as specified in [OMA-PoC-UP] "Media Buffering", if included in the SDP offer; and,
- 5. SHALL release the PoC Session as specified in 7.2.2.4 "*Removal of Participant from a PoC Session*" if the criteria for releasing the PoC Session as specified in 7.2.1.16 "*PoC Session release policy*" is fulfilled and if a Media Type or a Media-floor Control entity is removed from the PoC Session.
- NOTE: If the PoC Session modification offering removal of a currently used Media Stream fails or is not accepted or the PoC Session modification offering a currently used Media Stream with the Media-floor Control Entity binding different than currently used fails or is not accepted, the PoC Server does not transfer the Media of the Media Stream to and from the Participant.

The PoC Server SHALL continue to use the current Media Parameters until it has received a SIP 200 "OK" response.

When the SIP/IP Core corresponds with 3GPP/3GPP2 IMS, the PoC Server SHALL use 3GPP/3GPP2 IMS mechanisms according to rules and procedures of [3GPP TS 24.229] / [3GPP2 X.S0013.4] with the clarifications given in this subclause.

#### 7.2.2.6 Group Advertisement request

This subclause describes the procedure that the PoC Server uses when sending a Group Advertisement. The procedure is initiated by the PoC Server as the result of an action specified in subclause 7.2.1.12 "*Group Advertisement request*".

When sending a Group Advertisment request the PoC Server:

- 1. SHALL generate a SIP MESSAGE request according to rules and procedures of [RFC3428];
- 2. SHALL include an Accept-Contact header with the PoC feature tag '+g.poc.groupad' along with 'require' and 'explicit' parameters according to rules and procedures of [RFC3841];
- 3. SHALL include the Authenticated Originator's PoC Address as specified in subclause 5.2 "*Authenticated Originator's PoC Address*" with the URI set to the PoC Address of the initiating PoC User;

- 4. SHALL include PoC specific content in form of application/vnd.poc.group-advertisement+xml indicating Group Advertisement. If this procedure has been initiated by a request received from a SIP/IP Core then the content SHALL be the same as in the request received from the SIP/IP Core;

NOTE: The Group Advertisement request is received from a SIP/IP Core, when generated by Shared Group XDMS.

- 5. SHALL include the remaining MIME bodies with media content contained in the incoming SIP MESSAGE request, if Included media content is supported by the PoC Server and if a MIME body with media was included and not removed as described in 7.2.1.12 "*Group Advertisement request*";
- 6. SHALL include the text content in the Subject header contained in the incoming SIP MESSAGE request, if Text Content is supported by the PoC Server and if text is received in Subject header and not removed;
- 7. SHALL include the referenced media content in the Call-Info header contained in the incoming SIP MESSAGE request, if Referenced Media Content is supported by the PoC Server and if referenced media content is received in Call-Info header and not removed;
- 8. SHALL set the Request-URI to the PoC Address; and,
- 9. SHALL forward the SIP MESSAGE request towards the SIP/IP Core according to rules and procedures of the SIP/IP Core.

Upon receiving SIP 415 "Unsupported Media Type" response for the SIP MESSAGE request and if the only accepted MIME type is "vnd.poc.group-advertisement+xml", the PoC Server SHOULD re-perform actions described in this subclause only including the MIME bodies indicated in the SIP 415 "Unsupported Media Type" response.

When the SIP/IP Core corresponds with 3GPP/3GPP2 IMS, the PoC Server SHALL use 3GPP/3GPP2 IMS mechanisms according to rules and procedures of [3GPP TS 24.229] / [3GPP2 X.S0013.4] with the clarifications given in this subclause.

## 7.2.2.7 Discrete Media request

This subclause describes the procedure that the PoC Server uses when sending Discrete Media to Participants in a PoC Session. The procedure is initiated by the PoC Server as the result of an action specified in subclause 7.2.1.23 "*Discrete Media request*".

When sending a Discrete Media request the PoC Server:

- 1. SHALL generate the SIP MESSAGE request as specified in [OMA\_IM\_TS\_Endorsement] "SIP MESSAGE request";
- 2. SHALL include an Accept-Contact header with the PoC feature tag '+g.poc.discretemedia' according to rules and procedures of [RFC3841], if to be sent outside the SIP dialog used for the PoC Session; and,
- 3. SHALL forward the SIP MESSAGE request towards the SIP/IP Core according to rules and procedures of the SIP/IP Core as specified in [OMA\_IM\_TS\_Endorsement] "SIP MESSAGE request".
- NOTE 1: Responses for the SIP MESSAGE request are described in [OMA\_IM\_TS\_Endorsement] "SIP MESSAGE request".

NOTE 2: In order to reach a PoC Box, the SIP MESSAGE request is sent in the SIP dialog of the PoC Session.

When the SIP/IP Core corresponds with 3GPP/3GPP2 IMS, the PoC Server SHALL use 3GPP/3GPP2 IMS mechanisms according to rules and procedures of [3GPP TS 24.229] / [3GPP2 X.S0013.4] with the clarifications given in this subclause.

#### 7.2.2.8 FDCFO Proceed request

This procedure is initiated by the PoC Server as the result of an action specified in subclause 7.2.1.25 "*FDCFO Proceed request*".

When sending a FDCFO Proceed request the PoC Server:

- 1. SHALL generate the SIP MESSAGE request according to rules and procedures of [RFC3428];

- 2. SHALL include the MIME application/vnd.poc.fdcfo+xml body received in the incoming SIP MESSAGE request;
- 3. SHALL include the Authenticated Originator's PoC Address as specified in subclause 5.2 "*Authenticated Originator's PoC Address*" with the URI set to the PoC Address of the initiating PoC User;
- 4. SHALL include the Privacy header with the value "id" if privacy is requested;
- 5. SHALL include the User-Agent header to indicate the PoC release version as specified in subclause E.4.1 "*Release version in User-agent and Server headers*";
- 6. SHALL forward the SIP MESSAGE request towards the SIP/IP Core inside the SIP dialog used for the PoC Session according to rules and procedures of the SIP/IP Core.
- NOTE: Procedures towards the PoC Client sending the FDCFO Proceed request, when a SIP 2xx response, or other SIP final response (4xx, 5xx, 6xx) is received, are specified in subclause 7.2.1.25 "*FDCFO Proceed request*".

When the SIP/IP Core corresponds with 3GPP/3GPP2 IMS, the PoC Server SHALL use 3GPP/3GPP2 IMS mechanisms according to rules and procedures of [TS24.229] / [3GPP2 X.S0013.4] with the clarifications given in this subclause.

# 7.3 Participating PoC Function procedures

# 7.3.1 Requests initiated by the served PoC User

# 7.3.1a Backward compatibility

When PoC Server performing Participating PoC Function sends a SIP request towards the terminating PoC Network, the PoC Server SHALL perform the actions according to subclause 7.3.1 "*Request initiated by the served PoC User*", if the PoC Server does not know the version of OMA PoC specification supported by the terminating PoC Server or the version supported is the one specified in this specification.

When PoC Server performing Participating PoC Function in the originating PoC Network has learned by means which are out of scope of this specification that the terminating PoC Server supports only the PoC 1 specifications the PoC Server SHOULD perform the actions according to [OMA-PoC-1-CP] "*Requests initiated by the served PoC User*", when sending a SIP request towards the terminating PoC Network.

When sending a SIP request on behalf of a served PoC Client which indicated in the User-Agent header of the SIP PUBLISH request setting the PoC Service Settings that the PoC Client supports only the PoC 1 specifications, the PoC Server performing the Participating PoC Function SHALL perform actions according to the rules and procedures of [OMA-PoC-1-CP] "*Request initiated by the Served PoC User*".

When sending subsequent SIP requests inside an existing SIP dialog the PoC Server performing the Participating PoC Function SHALL perform actions according to the rules and procedures of [OMA-PoC-1-CP] "*Request initiated by the Served PoC User*", if the terminating PoC Server indicated in the User-Agent or Server headers of the previous SIP transaction that the terminating PoC Server supported only the PoC 1 specifications.

When the SIP/IP Core corresponds with 3GPP/3GPP2 IMS, the PoC Server SHALL use 3GPP/3GPP2 IMS mechanisms according to rules and procedures of [3GPP TS 24.229] / [3GPP2 X.S0013.4] with the clarifications given in this subclause.

## 7.3.1.1 General

NOTE 1: This subclause provides common procedures for other subclauses and is not meant to be applied unless referenced.

Upon receiving from the served PoC Client an initial SIP INVITE request or SIP REFER request that requires an initial SIP INVITE request to be sent, the PoC Server:

- 1. SHALL generate an initial SIP INVITE request according to rules and procedures of [RFC3261];
- 2. SHALL include in the SIP INVITE request the Privacy header unmodified according to rules and procedures of [RFC3325], if the incoming SIP INVITE or SIP REFER request contained a Privacy header;

- 3. SHALL include the Nick Name in the Authenticated Originator's PoC Address as specified in subclause 5.4 "*Nick Name*";
- 4. SHALL include an Accept-Contact header with the PoC feature tag '+g.poc.talkburst' with 'require' and 'explicit' parameters according to rules and procedures of [RFC3841];
- 5. SHALL include a User-Agent header to indicate the PoC release version as specified in subclause E.4.1 "*Release version in User-agent and Server headers*";
- 6. SHALL include in the Contact header the feature tag '+g.poc.fdcfo', as specified subclause E.2.4 "*FDCFO Proceed Feature Tag*", if the PoC Server supports the FDCFO Proceed feature, and the SIP INVITE request from the PoC Client contains this feature tag;
- NOTE 2: The use of the option tag 'precondition', as specified in [RFC3312], is not defined for the POC-1 or POC-2 reference points.

NOTE 3: The use of the option tag '100rel', as specified in [RFC3262] is not defined for the POC-1 reference point.

- 7. SHOULD include the Session-Expires header according to rules and procedures of [RFC4028], "*Generating an Initial Session Refresh Request*". It is RECOMMENDED that the refresher parameter is omitted. If included, the refresher parameter SHALL be set to 'uac'.
- 8. SHALL include the option tag 'timer' in a Supported header ;
- 9. SHALL cache the allowed SIP methods if received in the Allow header;
- 10. SHOULD include an Allow header with the SIP methods supported in this SIP dialog according to rules and procedures of [RFC3261];
- 11. SHALL include the Authenticated Originator's PoC Address received in the incoming SIP INVITE request in the outgoing SIP INVITE request;
- 12. SHALL perform the following actions, if the incoming SIP INVITE request contained an Answer-Mode header, or the incoming SIP REFER request contained a Refer-To URI with an Answer-Mode header:

a) include an Answer-Mode header unmodified if the received value is set to 'Manual; Require';

b) discard the Answer-Mode header if the received value is set to 'Auto' or 'Manual'; or

c) return a SIP 403 "Forbidden" response with the warning text set to '121 Function not allowed due to <detailed reason>' as specified in subclause 5.6 *"Warning header"* and not continue with the rest of the steps if the received value is set to 'Auto;Require';

- 13. SHALL perform the following actions, if the incoming SIP INVITE request contained a Priv-Answer-Mode header, or the incoming SIP REFER request contained a Refer-To URI with a Priv-Answer-Mode header and manual answer override is supported:
  - a) include a Priv-Answer-Mode header unmodified if the received value is set to 'Auto';

b) return a SIP 403 "Forbidden" response with the warning text set to '121 Function not allowed due to <detailed reason>' as specified in subclause 5.6 *"Warning header"* and not continue with the rest of the steps if the received value is set to anything other than 'Auto';

- 14. SHALL include in the Contact header the PoC feature tag '+g.poc.talkburst';
- 15. SHALL include the PoC feature tag '+g.poc.discretemedia' if it was included in the incoming SIP request;
- 16. SHALL copy the feature tag '+g.poc.dispatcher' if it was included in the Contact header of the incoming SIP request;
- 17. SHALL include the feature tag '+g.poc.interworking' if it was included in the Contact header of the incoming SIP request, if the PoC Server supports the PoC Interworking Service;
- 18. SHALL, if the incoming SIP INVITE or SIP REFER request contained a MIME resource-lists body with the PoC Address(es) of Invited PoC User(s), include a Content-Type header with multipart/mixed, as specified in [RFC2046], and copy the MIME resource-lists body, according to rules and procedures of [draft-URI-list];
- 19. SHALL copy the Accept-Language header, if included in the incoming SIP request;
- 20. SHALL insert the uri-parameter "b2bua" to the URI of the PoC Server in the Contact header of the initial SIP request as specified in E.5.3 "*Back to back UA uri-parameter*", if the PoC Server performing Participating PoC

Function indicates according to local policy to the Controlling PoC Function, that it acts as a B2BUA and stays on the Media path; and,

- 21. SHALL include in the Accept-Contact header the feature tag 'sip.automata' along with the feature tag 'sip.actor' the feature tag 'sip.description' with the corresponding values and the parameters 'explicit' and 'require' if included in the Accept-Contact header of the incoming SIP INVITE request or in the Accept-Contact header contained within the Refer-To URI from the incoming SIP REFER request.

When sending SIP provisional responses, other than the SIP 100 "Trying" response, to the SIP INVITE request and if the PoC Server is acting as a B2BUA, the PoC Server:

- 1. SHALL generate the SIP provisional response according to rules and procedures of [RFC3261];
- 2. SHALL include a Server header with the PoC release version as specified in subclause E.4.1 "*Release version in User-agent and Server headers*" if has not already been sent in a provisional response for this dialog;
- 3. SHALL include the Authenticated Originator's PoC Address, along with any possible uri-parameter, if received in the incoming SIP response, in the outgoing SIP provisional response;
- 4. SHALL include a SIP URI for the Contact header as follows, if not already sent in a provisional response for this dialog:

a) constructed such that the PoC Server can also resolve it back to the original SIP URI provided in the Contact header of the provisional response by the Controlling PoC Function;

b) include the PoC feature tag '+g.poc.talkburst';

c) include the feature tag 'isfocus';

d) copy the feature tag '+g.poc.dispatcher', 'sip.automata', 'sip.actor', 'sip.description' with their corresponding value, if any of these are included in the Contact header of the incoming received SIP response; and,

e) include the Session Type uri-parameter and any other uri-parameter provided in the Contact header of the provisional response received from the Controlling PoC Function.

- 5. SHALL include value 'id' in the Privacy header according to rules and procedures of [RFC3325], if the privacy is requested.

When sending a SIP 200 "OK" response to the SIP INVITE request and if the PoC Server is acting as a B2BUA the PoC Server

- 1. SHALL generate a SIP 200 "OK" response according to rules and procedures of [RFC3261];
- 2. SHALL include a Server header to indicate the PoC release version as specified in subclause E.4.1 "*Release version in User-agent and Server headers*" if has not already been sent in a provisional response for this dialog;
- 3. SHALL include the option tag 'timer' in a Require header;
- 4. SHALL include the Session-Expires header according to rules and procedures of [RFC4028], "UAS Behavior". The "refresher" parameter in the Session-Expires header SHALL be set to 'uac';
- 5. SHALL start the SIP Session timer according to rules and procedures of [RFC4028];
- 6. SHOULD include an Allow header with the SIP methods supported in this SIP dialog according to rules and procedures of [RFC3261];
- 7. SHALL include a SIP URI for the Contact header as follows:

a) constructed such that the PoC Server can also resolve it back to the original SIP URI provided in the Contact header of the SIP 200 "OK" response by the Controlling PoC Function;

b) include the PoC feature tag '+g.poc.talkburst';

c) include the feature tag 'isfocus';

d) copy the feature tag '+g.poc.dispatcher', 'sip.automata', 'sip.actor', 'sip.description' with their corresponding value, if any of these are included in the Contact header of the incoming received SIP response; and,

e) include the Session Type uri-parameter and any other uri-parameter provided in the Contact header of the SIP 200 "OK" response received from the Controlling PoC Function.

- 8. SHALL include the Authenticated Originator's PoC Address, along with any possible uri-parameter, if received in the incoming SIP 200 "OK" response in outgoing SIP 200 "OK" response.
- 9. SHALL include value 'id' in the Privacy header according to rules and procedures of [RFC3325], if the privacy is requested; and,

- 10. SHALL include the option tag 'norefersub' in a Supported header according to rules and procedures of [RFC4488].

When the SIP/IP Core corresponds with 3GPP/3GPP2 IMS, the PoC Server SHALL use 3GPP/3GPP2 IMS Session mechanisms according to rules and procedures of [3GPP TS 24.229] / [3GPP2 X.S0013.4] with the clarifications given in this subclause.

#### 7.3.1.1a SDP offer generation in case of On-demand session

The SDP offer is generated based on the received SDP offer. The PoC Server SHALL offer the same or a subset of Media Streams and the connected Media-floor Control Entities as included in the received SDP offer.

When composing the SDP offer according to rules and procedures of [RFC3264] and [RFC4566] the PoC Server:

- 1. SHALL set the IP address of the PoC Server for each offered Media Stream from the list contained in the received SDP offer and for each offered Media-floor Control Entity from the list contained in the received SDP offer;
- 2. SHALL include the media-level section for each offered Media from the list contained in the received SDP offer consisting of:
  - a) the port number for the Media Stream selected as specified in [OMA-PoC-UP] "Port numbers";

b) the codec(s) and Media Parameters selected by the PoC Server from the list contained in the received SDP offer and/or, if transcoding is supported by the PoC Server, other codec(s), that the PoC Server is capable of transcoding;

- NOTE 1: The Media Parameters of the Discrete Media are specified in [OMA\_IM\_TS\_Endorsement].
- NOTE 2: The PoC Server can narrow the selection of Media Parameters and codec(s) according to the local policy, which can be a function of one or more of the following: Inter-operator service level agreement; domain of the Invited PoC Client; other factors.

c) the "a=label" attribute with a unique value as specified in [RFC4574], if the Media Stream is to be connected to a Media-floor Control Entity except when only PoC Speech with Talk Burst Control Protocol as specified in [OMA-POC-1-UP] is offered;

d) the "i=" field set to "speech" as specified in subclause 5.10 "*PoC Speech*" when PoC Speech with MBCP is offered;

NOTE 3: PoC Speech Media exists at most once in the SDP offer.

e) the IP address of the PoC Server and port number to be used for RTCP at the PoC Server selected as specified in [OMA-PoC-UP] "*Port numbers*", according to rules and procedures of [RFC3605], if the Media Stream uses the RTCP protocol and other than the default IP address or port number specified by the [RFC3550] is to be used;

f) the "a=upcc:0" attribute as specified in [RFC3108], if the PoC Server supports the PoC Media Traffic Optimisation, the Participant did not put the PoC Session on hold and the media-level section offers a Continuous Media; and,

g) the "a=sendonly" attribute according to rules and procedures of [RFC4566], if the PoC Server supports the PoC Media Traffic Optimisation, the Participant did not put the PoC Session on hold, the media-level section offers a Continuous Media, the PoC Server performing the Controlling PoC Function indicated the PoC Media Traffic Optimisation support in the SIP Session of the other Participant and the RTP Session of the SIP Session of the other Participant is selected for the Media transmission between the PoC Server and the PoC Server performing the Controlling PoC Function.

- 3. SHALL include the media-level section of each offered Media-floor Control Entity from the list contained in the received SDP offer, if any Media-floor Control Entity is offered:

a) the format list field for the Media-floor Control Entity set to "TBCP";

b) the Media-floor Control Entity parameters selected by the PoC Server from those contained in the received SDP offer;

c) the port number for Media-floor Control Entity selected as specified in [OMA-PoC-UP] "Port numbers";

d) the "a=floorid:0 mstrm" attribute with value(s) referencing the Media Stream as specified in [RFC4583] intended to be connected to the Media-floor Control Entity except when only PoC Speech with Talk Burst Control Protocol as specified in [OMA-POC-1-UP] is offered; and,

e) optionally TBCP MIME parameters in the received SDP offer as specified in E.3 "*SDP Extensions*", TBCP MIME parameter "multimedia=1" is included, unless only PoC Speech with Talk Burst Control Protocol as specified in [OMA-POC-1-UP] is offered.

- 4. SHALL mark as rejected according to rules and procedures of [RFC3264] the Media-floor Control Entity and all the Media Stream bound to the rejected Media-floor Control Entity, if the Media-floor Control Entity is rejected;
- 5. SHALL mark the Media Stream as rejected according to rules and procedures of [RFC3264], if the Media Stream is rejected; and,
- 6. SHALL include the received QoE Profile attribute as specified in subclause E.3.2 "*QoE Profile*", if QoE Profile are enabled and if a QoE Profile attribute is present in the received SDP offer.

When composing an SDP offer, the PoC Server:

- 1. SHALL bind the media-level section that identifies PoC Speech to Media-floor Control Entity as in the received SDP offer, if PoC Speech is offered;
- 2. SHALL bind the media-level section that identifies Video to Media-floor Control Entity as in the received SDP offer, if Video is offered;
- 3. SHALL bind the media-level section that identifies Audio to Media-floor Control Entity as in the received SDP offer, if Audio is offered; and,
- 4. SHALL bind the media-level section that identifies Discrete Media to the Media-floor Control Entity as in the received SDP offer, if Discrete Media is offered and bound to the Media-floor Control Entity.

When the SIP/IP Core corresponds with 3GPP/3GPP2 IMS, the PoC Server SHALL use 3GPP/3GPP2 IMS mechanisms according to rules and procedures of [3GPP TS 24.229] / [3GPP2 X.S0013.4] with the clarifications given in this subclause.

#### 7.3.1.1b SDP offer generation in case of Pre-established Session

When composing an SDP offer according to rules and procedures of [RFC3264] and [RFC4566] the PoC Server:

- 1. SHALL set the IP address of the PoC Server for each offered Media Streams from the SDP negotiated during the Pre-established Session establishment as specified subclause 7.3.1.2 "*Pre-established Session*";
- 2. SHALL set the IP address of the PoC Server for each offered Media-floor Control Entity from the SDP negotiated during the Pre-established Session establishment as specified subclause 7.3.1.2 "*Pre-established Session*";
- 3. SHALL include the media-level section for each offered Media Stream from the list contained in the SDP negotiated during the Pre-established Session establishment as specified subclause 7.3.1.2 "*Pre-established Session*" consisting of:

a) the port number for the Media Stream selected as specified in [OMA-PoC-UP] "Port numbers";

b) the codec(s) and Media Parameters as in the SDP negotiated during the Pre-established Session establishment as specified subclause 7.3.1.2 "*Pre-established Session*" and/or, if transcoding is supported by the PoC Server, other codec(s), that the PoC Server is capable of transcoding;

- NOTE 1: The Media Parameters of the Discrete Media are specified in [OMA\_IM\_TS\_Endorsement].
- NOTE 2: If the Media Stream is inactive in the SDP negotiated during the Pre-established Session establishment as specified subclause 7.3.1.2 "*Pre-established Session*" then the Media Stream in the SDP offer is also set to inactive.

c) the "a=label" attribute with a unique value as specified in [RFC4574], if the Media Stream is to be connected to a Media-floor Control Entity except when only PoC Speech with Talk Burst Control Protocol as specified in [OMA-POC-1-UP] is offered;

d) the "i=" field set to "speech" as specified in subclause 5.10 "*PoC Speech*" when PoC Speech with MBCP is offered;

NOTE 3: PoC Speech Media exists at most once in the SDP offer.

e) the IP address of the PoC Server and port number to be used for RTCP at the PoC Server selected as specified in [OMA-PoC-UP] "*Port numbers*", according to rules and procedures of [RFC3605], if the Media Stream uses the RTCP protocol and other than the default IP address or port number specified by the [RFC3550] is to be used;

f) the "a=upcc:0" attribute as specified in [RFC3108], if the PoC Server supports the PoC Media Traffic Optimisation, the Participant did not put the PoC Session on hold and the media-level section offers a Continuous Media; and,

g) the "a=sendonly" attribute according to rules and procedures of [RFC4566], if the PoC Server supports the PoC Media Traffic Optimisation, the Participant did not put the PoC Session on hold, the media-level section offers a Continuous Media, the PoC Server performing the Controlling PoC Function included in the SDP body of the other Participant SIP Session the "a=upcc:0" attribute for the Media Stream of the same Media Type and the RTP Session of the SIP Session of the other Participant is selected for the Media transmission between the PoC Server and the PoC Server performing the Controlling PoC Function.

- 4. SHALL include the media-level section of each offered Media-floor Control Entity from the list contained in the SDP negotiated during the Pre-established Session establishment as specified subclause 7.3.1.2 "*Pre-established Session*", if any Media-floor Control Entity is offered:

a) the format list field for the Media-floor Control Entity set to "TBCP";

b) the Media-floor Control Entity parameters as in the SDP negotiated during the Pre-established Session establishment as specified subclause 7.3.1.2 "*Pre-established Session*";

c) the port number for Media-floor Control Entity selected as specified in [OMA-PoC-UP] "Port numbers";

d) the "a=floorid:0 mstrm" attribute with value(s) referencing the Media Stream as specified in [RFC4583] intended to be connected to the Media-floor Control Entity except when only PoC Speech with Talk Burst Control Protocol is offered; and,

e) optionally TBCP MIME parameters in the received SDP offer as specified in E.3 "*SDP Extensions*", TBCP MIME parameter "multimedia=1" is included, unless only PoC Speech with Talk Burst Control Protocol as specified in [OMA-POC-1-UP] is offered.

- 5. SHALL mark as rejected according to rules and procedures of [RFC3264] the Media-floor Control Entity and all the Media Streams bound to the rejected Media-floor Control Entity, if the Media-floor Control Entity is rejected;
- 6. SHALL mark the Media Stream as rejected according to rules and procedures of [RFC3264], if the Media Stream is rejected; and,
- 7. SHALL include the QoE Profile attribute corresponding to the negotiated QoE Profile, as specified in subclause E.3.2 "*QoE Profile*", if QoE Profiles are enabled and if a QoE Profile was negotiated during the Pre-established Session establishment or modification, as specified in subclauses 7.3.1.2 "*Pre-established Session*" and 7.3.1.3 "*Pre-established Session modification*".

When composing an SDP offer, the PoC Server:

- 1. SHALL bind the media-level section that identifies PoC Speech to Media-floor Control Entity as in the SDP negotiated during the Pre-established Session establishment as specified subclause 7.3.1.2 "*Pre-established Session*", if PoC Speech is offered;
- 2. SHALL bind the media-level section that identifies Video to Media-floor Control Entity as in the SDP negotiated during the Pre-established Session establishment as specified subclause 7.3.1.2 "*Pre-established Session*", if Video is offered;
- 3. SHALL bind the media-level section that identifies Audio to Media-floor Control Entity as in the SDP negotiated during the Pre-established Session establishment as specified subclause 7.3.1.2 "*Pre-established Session*", if Audio is offered; and,
- 4. SHALL bind the media-level section that identifies Discrete Media to Media-floor Control Entity as in the SDP negotiated during the Pre-established Session establishment as specified subclause 7.3.1.2 "*Pre-established Session*", if Discrete Media is offered and bound to the Media-floor Control Entity.

When the SIP/IP Core corresponds with 3GPP/3GPP2 IMS, the PoC Server SHALL use 3GPP/3GPP2 IMS mechanisms according to rules and procedures of [3GPP TS 24.229] / [3GPP2 X.S0013.4] with the clarifications given in this subclause.

#### 7.3.1.1c SDP answer generation

When composing an SDP answer according to rules and procedures of [RFC3264] and [RFC4566] the PoC Server:

- SHALL set the IP address of the PoC Server for each accepted Media Streams from the list contained in the
  received SDP offer and for each accepted Media-floor Control Entity from the list contained in the received SDP
  offer;
- 2. SHALL include the media-level section for each accepted Media Stream from the list contained in the received SDP offer consisting of:
  - a) the port number for the Media Stream selected as specified in [OMA-PoC-UP] "Port numbers";

b) the codec(s) and Media Parameters selected by the PoC Server from the list contained in the received SDP offer, and those contained in the SDP answer in SIP 200 "OK" response from the Controlling PoC Function, if already received;

NOTE 1: The Media Parameters of the Discrete Media are defined in [OMA IM TS Endorsement].

c) the "a=label" attribute with a unique value as specified in [RFC4574], if the Media Stream is to be connected to a Media-floor Control Entity except when only PoC Speech with Talk Burst Control Protocol as specified in [OMA-POC-1-UP] is accepted; and,

d) the IP address of the PoC Server and port number to be used for RTCP selected as specified in [OMA-PoC-UP] "*Port numbers*", according to rules and procedures of [RFC3605], if the Media Stream uses the RTCP protocol and other than the default IP address or port number specified by the [RFC3550] is to be used;

- 3. SHALL include for any Media-floor Control Entity, that is offered in the received SDP offer and accepted in the SDP answer by the PoC Server, the media-level section of each offered Media-floor Control Entity consisting of:

a) the format list field for the Media-floor Control Entity is set to "TBCP";

b) the Media-floor Control Entity parameters selected by the PoC Server from the list contained in the received SDP offer;

c) the port number for Media-floor Control Entity selected as specified in [OMA-PoC-UP] "Port numbers";

d) the "a=floorid:0 mstrm" attribute with value(s) referencing the Media Stream as specified in [RFC4583] intended to be connected the Media-floor Control Entity except when only PoC Speech with Talk Burst Control Protocol as specified in [OMA-POC-1-UP] is accepted; and,

e) optionally TBCP MIME parameters as specified in E.3 " *SDP Extensions*", including if needed the TBCP MIME parameter "multimedia" with the appropriated value as specified in E.3 "*SDP Extensions*";

- 4. SHALL mark as rejected according to rules and procedures of [RFC3264] the Media-floor Control Entity and all the Media Streams bound to the rejected Media-floor Control Entity, if the Media-floor Control Entity is rejected;
- 5. SHALL mark the Media Stream as rejected according to rules and procedures of [RFC3264], if the Media Stream is rejected;
- 6. SHALL include the QoE Profile attribute corresponding to the QoE Profile assigned to the PoC Session, as specified in subclause E.3.2 "*QoE Profile*", if QoE Profiles are enabled and if a QoE Profile attribute was present in the SDP offer.
- NOTE 2: For Pre-established Sessions, the answered QoE Profile value corresponds to the QoE Profile assigned to the Pre-established Session; For On-demand Sessions, the QoE Profile assigned to the PoC Session is the one in the received SDP answer.

When composing an SDP answer, the PoC Server:

- 1. SHALL bind the media-level section that identifies PoC Speech to the corresponding Media-floor Control Entity as in the received SDP offer, if PoC Speech is accepted;
- 2. SHALL bind the media-level section that identifies Video to the corresponding Media-floor Control Entity as in the received SDP offer, if Video is accepted;
- 3. SHALL bind the media-level section that identifies Audio to the corresponding Media-floor Control Entity as in the received SDP offer, if Audio is accepted; and,

- 4. SHALL bind the media-level section that identifies Discrete Media to the corresponding Media-floor Control Entity as in the received SDP offer, if Discrete Media is accepted and bound to the Media-floor Control Entity.

When the SIP/IP Core corresponds with 3GPP/3GPP2 IMS, the PoC Server SHALL use 3GPP/3GPP2 IMS mechanisms according to rules and procedures of [3GPP TS 24.229] / [3GPP2 X.S0013.4] with the clarifications given in this subclause.

## 7.3.1.2 Pre-established Session

Upon receiving an initial SIP INVITE request that includes a Conference-factory-URI in the Request-URI but no invited member(s), the PoC Server performing the Participating PoC Function:

- 1. MAY reject the SIP INVITE request with a SIP 503 "Service Unavailable" response depending on the value of the requested QoE Profile if QoE Profiles are enabled and a risk of congestion exists as specified in [OMA-PoC-UP] "*Procedures at the PoC Server performing the Participating PoC Function*". The PoC Server MAY include a Retry-After header to the 503 "Service Unavailable" response as specified in [RFC3261];
- NOTE 1: The PoC Client is allowed to re-attempt the PoC Session establishment after the time defined by the Retry-After header.
- 2. SHALL return a SIP 403 "Forbidden" response with the warning text set to '121 Function not allowed due to <detailed reason>' as specified in subclause 5.6 *"Warning header"*, if the PoC Server does not support Pre-established Session. Otherwise, continue with the rest of the steps;
- NOTE 2: Pre-established Session is an optional function; hence, the above condition is for the case where the PoC Server does not support this optional function.
- 3. SHALL check whether the Conference-factory-URI is allocated and perform the actions specified in subclause 7.5.1 "*Conference-factory URI does not exist*" if it is not allocated. Otherwise, continue with the rest of the steps;
- 4. SHALL perform actions to verify the Authenticated Originator's PoC Address of the PoC Client and authorize the request according to local policy, and if not authorized, the PoC Server SHALL return a SIP 403 "Forbidden" response with the warning text set to '121 Function not allowed due to <detailed reason>' as specified in subclause 5.6 "Warning header". Otherwise, continue with the rest of the steps;
- 5. SHALL validate that there is at least one Media Stream for which the Media Parameters and at least one codec offered in the SIP INVITE request are acceptable by the PoC Server and if not reject the request with a SIP 488 "Not Acceptable Here" response. Otherwise, continue with the rest of the steps;
- 6. SHALL allocate a URI to be used as a conference URI that identifies the Pre-established Session;
- 7. SHALL cache the Nick Name contained in the Authenticated Originator's PoC Address as specified in subclause 5.4 "*Nick Name*";
- 8. SHALL check if a Resource-Priority header is included in the SIP INVITE request according to rules and procedures of [RFC4412], if the 'Official Government Use' QoE Profile is supported. If included the PoC Server SHALL:

a) perform actions to authorize the Resource-Priority header, as specified in subclause 5.8 "*QoE Profiles*". If the Resource-Priority header cannot be authorized, the PoC Server SHALL reject the request with a SIP 403 "Forbidden" response with the warning text set to '115 <RequestedQoE> QoE Profile not authorized' as specified in subclause 5.6 "*Warning header*";

b) check that the QoE Profile attribute contained in the SDP offer indicates 'Official Government Use' QoE Profile, as specified in subclause E.3.2 "*QoE Profile*". If the QoE Profile attribute indicates other QoE Profile, the PoC Server SHALL reject the request with a SIP 403 "Forbidden" response with the warning text set to '114 QoE Assignment Error' as specified in subclause 5.6 "*Warning header*";

c) assign and cache 'Official Government Use' as the QoE Profile for the Pre-established Session; and,

d) apply preferential treatment to the SIP request, as specified in [RFC4412], skip the next step and proceed with the rest of the steps;

- 9. SHALL perform actions to authorize a QoE Profile attribute included in the received SDP offer, as specified in subclause 5.8 "*QoE Profiles*", if QoE Profiles are enabled and a QoE Profile attribute is included in the received SDP offer. The PoC Server SHALL:

a) assign and cache the requested QoE Profile as the QoE Profile for the Pre-established Session if the requested QoE Profile is authorized; or,

b) return a SIP 403 "Forbidden" response with the warning text set to '115 <RequestedQoE> QoE Profile not authorized' as specified in subclause 5.6 "*Warning header*" if the requested QoE Profile cannot be authorized. Otherwise continue with the rest of steps.

- NOTE 3: If QoE Profiles are enabled but no QoE Profile attribute is included, it means that Basic QoE Profile is implicitly requested and therefore is always authorized.
- 10. SHALL check whether the Contact header includes the PoC Discrete Media feature '+g.poc.discretemedia'. If it is present, the PoC Server SHALL cache the presence of the PoC Discrete Media feature tag.
- 11. SHALL check whether the Contact header includes the PoC Dispatcher feature '+g.poc.dispatcher', in case the PoC Dispatcher functionality is supported. If it is present, the PoC Server SHALL cache the presence of the PoC Dispatcher feature tag.
- 12. SHALL generate a SIP 200 "OK" response to the SIP INVITE request as follows:

a) include a Contact header containing the conference URI that identifies the Pre-established Session along with the PoC feature tag '+g.poc.talkburst' and the feature tag 'isfocus'. The PoC Server SHALL also include the PoC Dispatcher feature tag '+g.poc.dispatcher' in the Contact header, if it was included by the PoC Client in the Contact header of the initial SIP INVITE request.;

b) include an Allow header with the SIP methods supported in this SIP dialog according to rules and procedures of [RFC3261];

c) include a Server header to indicate the PoC release version as specified in subclause E.4.1 "*Release version in User-agent and Server headers*";

d) include the option tag 'timer' in a Require header;

e) include a Session-Expires header according to rules and procedures of [RFC4028], "UAS Behavior". The "refresher" parameter in the Session-Expires header SHALL be set to 'uac';

f) include the Conference-factory-URI in the Authenticated Originator's PoC Address as specified in the subclause 5.2 "*Authenticated Originator's PoC Address*"; and,

g) include a MIME SDP body as an SDP answer as specified in the subclause 7.3.1.1c "SDP answer generation";

- 13. SHALL interact with the User Plane as specified in [OMA-PoC-UP] "Pre-established Session state diagrams – basic";

NOTE 4: Resulting User Plane processing is completed before the next step is performed.

- 14. SHALL send the SIP 200 "OK" response towards the PoC Client according to the rules and procedures of the SIP/IP Core; and,
- 15. SHALL start the SIP Session timer using the value received in the Session-Expires header according to rules and procedures of [RFC4028].

When the SIP/IP Core corresponds with 3GPP/3GPP2 IMS, the PoC Server SHALL use 3GPP/3GPP2 IMS Session establishment mechanisms according to rules and procedures of [3GPP TS 24.229] / [3GPP2 X.S0013.4] with the clarifications given in this subclause.

### 7.3.1.3 Pre-established Session modification

This subclause describes the procedures for the Participating PoC Server upon receiving a SIP UPDATE request or a SIP re-INVITE request that modifies the Pre-established Session without associated PoC Session.

Upon receiving a SIP UPDATE request or a SIP re-INVITE request to modify an existing Pre-established Session without associated PoC Session, the PoC Server:

- 1. SHALL validate that the received SDP offer includes at least one Media Stream for which the Media Parameters and at least one codec or Media format is acceptable by the PoC Server and if not reject the request with a SIP 488 "Not Acceptable Here" response. Otherwise, continue with the rest of the steps;

- 2. SHALL check whether the Contact header includes the PoC Discrete Media feature tag '+g.poc.discretemedia'. If it is present, the PoC Server SHALL cache the presence of the PoC Discrete Media feature tag.
- 3. SHALL check if a Resource-Priority header is included in the SIP UPDATE or SIP re-INVITE request according to the rules and procedures of [RFC4412], if the 'Official Government Use' QoE Profile is supported. If included the PoC Server SHALL:

a) perform actions to authorize the Resource-Priority header, as specified in subclause 5.8 "*QoE Profiles*". If the Resource-Priority header cannot be authorized, the PoC Server SHALL reject the request with a SIP 403 "Forbidden" response with the warning text set to '115 <RequestedQoE> QoE Profile not authorized' as specified in subclause 5.6 "*Warning header*";

b) check that the QoE Profile attribute contained in the SDP offer indicates 'Official Government Use' QoE Profile, as specified in subclause E.3.2 "*QoE Profile*". If the QoE Profile attribute indicates other QoE Profile, the PoC Server SHALL reject the request with a SIP 403 "Forbidden" response with the warning text set to '114 QoE Assignment Error' as specified in subclause 5.6 "*Warning header*";

c) assign and cache 'Official Government Use' as the QoE Profile for the Pre-established Session; and,

d) apply preferential treatment to the SIP request, as specified in [RFC4412], skip the next step and proceed with the rest of the steps;

- 4. SHALL perform actions to authorize a QoE Profile attribute included in the PoC Client SDP offer, as specified in subclause 5.8 "*QoE Profiles*", if QoE Profiles are enabled and a QoE Profile attribute is included in the PoC Client SDP offer. The PoC Server SHALL:

a) assign and cache the requested QoE Profile as the QoE Profile for the Pre-established Session if the requested QoE Profile is authorized; or,

b) return a SIP 403 "Forbidden" response with the warning text set to '115 <RequestedQoE> QoE Profile not authorized' as specified in subclause 5.6 "*Warning header*" if the requested QoE Profile cannot be authorized. Otherwise continue with the rest of the steps.

- 5. SHALL interact with the User Plane as specified in [OMA-PoC-UP] "Participating PoC Function procedures when connecting to a Media Type", if the Media Stream, which is marked removed in the received SDP offer, is currently used in the Pre-established Session;
- 6. SHALL interact with the User Plane as specified in [OMA-PoC-UP] "*Participating PoC Function procedures when disconnecting from a Media Type"*, if the received SDP offer includes a Media Stream, which is currently not used in the Pre-established Session,
- 7. SHALL interact with the User Plane as specified in [OMA-PoC-UP] "User Plane adaptation", if the received SDP offer includes changes in codecs, Media formats or Media Parameters compared to those currently used in the Pre-established Session; and,
- 8. SHALL generate a SIP 200 "OK" response as follows:

a) include a MIME SDP body as an SDP answer based on the received SDP offer as specified in the subclause 7.3.1.1c "*SDP answer generation*"; and,

b) include a Contact header containing the conference URI that identifies the Pre-established Session and send a SIP 200 "OK" response to the SIP/IP Core along the signalling path.

When the SIP/IP Core corresponds with 3GPP/3GPP2 IMS, the PoC Server SHALL use 3GPP/3GPP2 IMS mechanisms according to rules and procedures of [3GPP TS 24.229] / [3GPP2 X.S0013.4] with the clarifications given in this subclause.

### 7.3.1.4 PoC Session establishment or rejoin using On-demand Session

Upon receiving an initial SIP INVITE request containing a Request-URI with a Conference-Factory-URI owned by this PoC Server, the PoC Server:

- NOTE 1: The procedure as follows applies when a PoC Client initiates an Ad-hoc PoC Group Session or a 1-1 PoC Session. The PoC Session will be owned by this same PoC Server.
- 1. MAY reject the SIP INVITE request with a SIP 503 "Service Unavailable" response depending on the value of the requested QoE Profile if QoE Profiles are enabled and a risk of congestion exists as specified in [OMA-PoC-UP] "*Procedures at the PoC Server performing the Participating PoC Function*". The PoC Server MAY include a Retry-After header to the 503 "Service Unavailable" response as specified in [RFC3261];

- NOTE 2: The PoC Client is allowed to re-attempt the PoC Session establishment after the time defined by the Retry-After header.
- 2. SHALL authorize according to local policy whether the Served PoC User indicated by the Authenticated Originator's PoC Address is entitled to request manual answer override, if a Priv-Answer-Mode header with the value 'Auto' is present in the incoming SIP INVITE request and if not authorized or if manual answer override is not supported the PoC Server SHALL return a SIP 403 "Forbidden" response with the warning text set to '121 Function not allowed due to <detailed reason>' as specified in subclause 5.6 "Warning header". Otherwise continue with the rest of the steps;
- 3. SHALL check the total size of text content in the Subject header, if Included Text Content is supported by the PoC Server and if Subject header is included, and if the total size exceeds a configurable max size remove the text content;
- 4. SHALL perform the following actions, if Included Media Content is supported by the PoC Server and if media content is included in one or more MIME body:

a) authorize the Media Type of the media content in all MIME bodies using a Service Provider configurable setting and if at least one Media Type is not allowed send a SIP 415 "Unsupported Media Type", The SIP 415 "Unsupported Media Type" response SHALL include:

i. the Accept header with the acceptable Media Types that the PoC Server would accept according to rules and procedures of [RFC3261]; or,

ii. the Accept-Encoding header with the encoding formats that the PoC Server would accept according to rules and procedures of [RFC3261]; or,

iii. both

and do not continue with the rest of the steps.

b) Check the total size of all MIME bodies containing media content and if the total size exceeds a configurable max size, based on a Service Provider Policy either,

i. send a SIP 413 "Request Entity Too Large" response and do not continue with the rest of the steps; or,

ii. remove all MIME bodies containing media content.

 5. SHALL check if a Resource-Priority header is included in the SIP INVITE request according to rules and procedures of [RFC4412], if the 'Official Government Use' QoE Profile is supported. If included the PoC Server SHALL:

a) perform actions to authorize the Resource-Priority header, as specified in subclause 5.8 "*QoE Profiles*". If the Resource-Priority header cannot be authorized, the PoC Server SHALL reject the request with a SIP 403 "Forbidden" response with the warning text set to '115 <RequestedQoE> QoE Profile not authorized' as specified in subclause 5.6 "*Warning header*";

b) check that the QoE Profile attribute contained in the SDP offer indicates 'Official Government Use' QoE Profile, as specified in subclause E.3.2 "*QoE Profile*". If the QoE Profile attribute indicates other QoE Profile, the PoC Server SHALL reject the request with a SIP 403 "Forbidden" with the warning text set to '114 QoE Assignment Error' as specified in subclause 5.6 "*Warning header*";

c) cache 'Official Government Use' as the Local QoE Profile assigned to the PoC User; and,

d) apply preferential treatment to the SIP request, as specified in [RFC4412], skip the next step and proceed with the rest of the steps;

- 6. SHALL perform actions to authorize a QoE Profile attribute included in the PoC Client SDP offer, as specified in subclause 5.8 "*QoE Profiles*", if QoE Profiles are enabled and a QoE Profile attribute is included in the PoC Client SDP offer. The PoC Server SHALL:

a) cache the requested QoE Profile as the Local QoE Profile assigned to the PoC User if the requested QoE Profile is authorized and the PoC Server is acting as a B2BUA; or,

- b) return a SIP 403 "Forbidden" response with the warning text set to '115 <RequestedQoE> QoE Profile not authorized' as specified in subclause 5.6 "*Warning header*" if the requested QoE Profile cannot be authorized. Otherwise continue with the rest of steps.
- 7. MAY remove the Subject header;
- 8. MAY remove the Alert-Info or the Call-Info header or both;

NOTE 3: The reason for removing the Alert-Info header or the Call-Info header may be a local policy in the PoC Server.

- 9. SHALL check if the number of maximum Simultaneous PoC Sessions for the PoC Client has exceeded, if the
  PoC Service Settings for the Simultaneous PoC Sessions Support is set to "SSS active". If exceeded, the PoC Server
  SHALL respond with a SIP 486 "Busy Here" response with the warning text set to '104 Too many Simultaneous
  PoC Sessions' as specified in subclause 5.6 "Warning header". Otherwise, continue with the rest of the steps; and,
- 10. SHALL also adapt the role of a Controlling PoC Function and continue as specified in the subclause 7.2.1.2 "Adhoc PoC Group and 1-1 PoC Session setup request".
- NOTE 4: The handling of SIP requests and SIP responses within the SIP dialog created by this SIP INVITE request is described in the 7.2.1.2 "Ad-hoc PoC Group and 1-1 PoC Session setup request".

Upon receiving an initial SIP INVITE request that contains a Request-URI not owned by this PoC Server, the PoC Server:

NOTE 5: The following procedure of this subclause applies when a PoC Client initiates or joins a Pre-arranged PoC Group Session, or when a PoC Client rejoins a PoC Session, or when a PoC Client joins a Chat PoC Group Session and in all these cases the PoC Session is owned by another PoC Server.

#### either

- 1. MAY reject the SIP INVITE request with a SIP 503 "Service Unavailable" response depending on the value of the requested QoE Profile if QoE Profiles are enabled and a risk of congestion exists as specified in [OMA-PoC-UP] "*Procedures at the PoC Server performing the Participating PoC Function*". The PoC Server MAY include a Retry-After header to the 503 "Service Unavailable" response as specified in [RFC3261];
- NOTE 6: The PoC Client is allowed to re-attempt the PoC Session establishment after the time defined by the Retry-After header.
- 2. SHALL perform actions to verify the Authenticated Originator's PoC Address of the Inviting PoC User and authorize the request according to local policy and if not authorized the PoC Server SHALL return a SIP 403 "Forbidden" response with the warning text set to '121 Function not allowed due to <detailed reason>' as specified in subclause 5.6 "Warning header". Otherwise, continue with the rest of the steps;
- 3. SHALL validate that the new Media Parameters and at least one codec offered in the SIP INVITE request are acceptable by the PoC Server when staying on the Media path and if not reject the request with a SIP 488 "Not Acceptable Here" response. Otherwise, continue with the rest of the steps;
- 4. SHALL behave as a B2BUA according to rules and procedures of [RFC3261] for the duration of the PoC Session, when staying on the Media path;
- 5. SHALL authorize according to local policy whether the served PoC User indicated by the Authenticated Originator's PoC Address is entitled to request manual answer override, if a Priv-Answer-Mode header with the value 'Auto' is present in the incoming SIP INVITE request and if not authorized or if manual answer override is not supported the PoC Server SHALL return a SIP 403 "Forbidden" response with the warning text set to '121 Function not allowed due to <detailed reason>' as specified in subclause 5.6 "Warning header". Otherwise continue with the rest of the steps;
- 6. SHALL check if the number of maximum Simultaneous PoC Sessions for the PoC Client has exceeded, if the
  PoC Service Settings for the Simultaneous PoC Sessions Support is set to "SSS active". If exceeded, the PoC Server
  SHALL respond with a SIP 486 "Busy Here" response with the warning text set to '104 Too many Simultaneous
  PoC Sessions' as specified in subclause 5.6 "Warning header". Otherwise, continue with the rest of the steps;
- 7. SHALL check the total size of text content in the Subject header, if Included Text Content is supported by the PoC Server and if Subject header is included, and if the total size exceeds a configurable max size remove the text content;
- 8. SHALL perform the following actions, if Included Media Content is supported by the PoC Server and if media content is included in one or more MIME body:
  - a) authorize the Media Type of the media content in all MIME bodies using a Service Provider configurable setting and if at least one Media Type is not allowed send a SIP 415 "Unsupported Media Type", the SIP 415 "Unsopprted Media Type" response SHALL include:

i. the Accept header with the acceptable Media Types that the PoC Server would accept according to rules and procedures of [RFC3261]; or,

ii. the Accept-Encoding header with the encoding formats that the PoC Server would accept according to rules and procedures of [RFC3261]; or,

iii. both

and do not continue with the rest of the steps.

b) Check the total size of all MIME bodies containing media content and if the total size exceeds a configurable max size, based on a Service Provider policy either,

i. send a SIP 413 "Request Entity Too Large" response and do not continue with the rest of the steps; or,

ii. remove all MIME bodies containing media content.

9. SHALL check if a Resource-Priority header is included in the SIP INVITE request according to rules and procedures of [RFC4412], if the 'Official Government Use' QoE Profile is supported. If included the PoC Server SHALL:

a) perform actions to authorize the Resource-Priority header, as specified in subclause 5.8 "*QoE Profiles*". If the Resource-Priority header cannot be authorized, the PoC Server SHALL reject the request with a SIP 403 "Forbidden" response with the warning text set to '115 <RequestedQoE> QoE Profile not authorized' as specified in subclause 5.6 "*Warning header*";

b) check that the QoE Profile attribute contained in the SDP offer indicates 'Official Government Use' QoE Profile, as specified in subclause E.3.2 "*QoE Profile*". If the QoE Profile attribute indicates other QoE Profile, the PoC Server SHALL reject the request with a SIP 403 "Forbidden" response with the warning text set to '114 QoE Assignment Error' as specified in subclause 5.6 "*Warning header*";

c) cache 'Official Government Use' as the Local QoE Profile assigned to the PoC User; and,

d) apply preferential treatment to the SIP request, as specified in [RFC4412], skip the next step and proceed with the rest of the steps;

- 10. SHALL perform actions to authorize the QoE Profile attribute included in the PoC Client SDP offer, as specified in subclause 5.8 "*QoE Profiles*", if QoE Profiles are enabled and a QoE Profile attribute is included in the PoC Client SDP offer. The PoC Server SHALL:

a) cache the authorized QoE Profile as the Local QoE Profile assigned to the PoC User if the requested QoE Profile is authorized; or,

b) return a SIP 403 "Forbidden" response with the warning text set to '115 <RequestedQoE> QoE Profile not authorized' as specified in subclause 5.6 "*Warning header*" if the requested QoE Profile cannot be authorized. Otherwise continue with the rest of steps.

- 11. MAY remove the Subject header;
- 12. MAY remove the Alert-Info or the Call-Info header or both;

NOTE 7: The reason for removing the Alert-Info header or the Call-Info header may be a local policy in the PoC Server.

- 13. SHALL generate a SIP INVITE request as specified in subclause 7.3.1.1 "General";
- 14. SHALL include as the contents of the Request-URI:

a) copy the received Request-URI including the Session Type uri-parameter and any other uri-parameter present in the received Request-URI; or,

b) resolve back the received Request-URI to the SIP URI received in the Contact header from the PoC Server performing the Controlling PoC Function within the SIP 200 "OK" response to the initial SIP INVITE request in the case of re-join.

- 15. SHALL include in the SIP INVITE request a MIME SDP body as an SDP offer based on the SDP offer in the received SIP INVITE request from the PoC Client as specified in the subclause 7.3.1.1a "SDP offer generation in case of On-demand session";
- 16. SHALL include the MIME bodies in the incoming SIP INVITE request into the outgoing SIP INVITE request as specified in [RFC2046], if Included Media Content is supported by the PoC Server and if media content is included in one or more MIME body;

- 17. SHALL include a Resource-Priority header according to rules and procedures of [RFC4412] set to the value indicated in the Resource-Priority header of the SIP INVITE request from the PoC Client, if the 'Official Government Use' QoE Profile is supported and if a Resource-Priority header was present in the SIP INVITE request from the PoC Client;
- 18. SHALL include the Subject header received in the incoming SIP INVITE request into the outgoing SIP INVITE request, if Text Content is supported by the PoC Server and if text content is included in Subject header;
- 19. SHALL include the Alert-Info header and Call-Info header received in the incoming SIP INVITE request into the outgoing SIP INVITE request, if Referenced Media Content is supported by the PoC Server and if a reference to media content is included in Alert-Info header or Call-Info header or both; and,
- NOTE 8: The '+g.poc.interworking' is included in a SIP INVITE by the PoC Interworking Agent, behaving like a PoC Client on behalf of a PoC Remote Access User.
- 20. SHALL send the SIP INVITE request towards the PoC Server performing the Controlling PoC Function according to rules and procedures of the SIP/IP Core.

or

- 1. SHALL act as a SIP proxy according to rules and procedures of [RFC3261] for the duration of the PoC Session, when not staying in media and Talk Burst Control path;
- 2. SHALL check the total size of text content in the Subject header, if Included Text Content is supported by the PoC Server and if Subject header is included, and if the total size exceeds a configurable max size remove the text content;
- 3. SHALL perform the following actions, if Included Media Content, or Text Content ,or Referenced Media Content is supported by the PoC Server and if media content is included in one or more MIME body:

a) authorize the Media Type of the media content in all MIME bodies, or Subject header, or Alert-Info header using a Service Provider configurable setting and if at least one Media Type is not allowed send a SIP 415 "Unsupported Media Type". The SIP 415 "Unsupported Media Type" response SHALL include:

i. the Accept header with the acceptable Media Types that the PoC Server would accept according to rules and procedures of [RFC3261]; or,

ii. the Accept-Encoding header with the encoding formats that the PoC Server would accept according to rules and procedures of [RFC3261]; or,

iii. both.

and do not continue with the rest of the steps.

b) Check the total size of all the MIME bodies containing media content and if the total size exceeds a configurable max size, based on a Service Provider Policy either,

i. send a SIP 413 "Request Entity Too Large" response and do not continue with the rest of the steps; or,

ii. remove all MIME bodies containing media content.

4. SHALL check if a Resource-Priority header is included in the SIP INVITE request according to rules and procedures of [RFC4412], if the 'Official Government Use' QoE Profile is supported. If included the PoC Server SHALL:

a) perform actions to authorize the Resource-Priority header, as specified in subclause 5.8 "*QoE Profiles*". If the Resource-Priority header cannot be authorized, the PoC Server SHALL reject the request with a SIP 403 "Forbidden" response with the warning text set to '115 <RequestedQoE> QoE Profile not authorized' as specified in subclause 5.6 "*Warning header*";

b) check that the QoE Profile attribute contained in the SDP offer indicates 'Official Government Use' QoE Profile, as specified in subclause E.3.2 "*QoE Profile*". If the QoE Profile attribute indicates other QoE Profile, the PoC Server SHALL reject the request with a SIP 403 "Forbidden" response with the warning text set to '115 <RequestedQoE> QoE Profile not authorized' as specified in subclause 5.6 "*Warning header*". Otherwise proceed with the rest of the steps; and,

c) apply preferential treatment to the SIP request, as specified in [RFC4412], skip the next step and proceed with the rest of the steps.

- 5. SHALL perform actions to authorize the QoE Profile attribute included in the PoC Client SDP offer, as specified in subclause 5.8 "*QoE Profiles*", if QoE Profiles are enabled and a QoE Profile attribute is included in the PoC Client SDP offer. The PoC Server SHALL:

a) return a SIP 403 "Forbidden" response with the warning text set to '115 <RequestedQoE> QoE Profile not authorized' as specified in subclause 5.6 "*Warning header*" if the requested QoE Profile cannot be authorized. Otherwise continue with the rest of steps.

- 6. SHALL include a Record-Route header containing a URI identifying its own address; and,
- 7. SHALL forward the SIP INVITE request towards the PoC Server performing the Controlling PoC Function.

Upon receiving a SIP 180 "Ringing" response and when the PoC Server is acting as a B2BUA, the PoC Server:

- 1. SHALL cache the list of supported SIP methods if received in the Allow header;
- 2. SHALL cache the contact if received in the Contact header;
- 3. SHALL generate a SIP 180 "Ringing" response to the SIP INVITE request as specified in the subclause 7.3.1.1 "*General*";
- 4. SHALL include Warning header(s) received in incoming SIP 180 "Ringing" response; and,
- 5. SHALL forward the SIP 180 "Ringing" response to the PoC Client according to rules and procedures of the SIP/IP Core.

Upon receiving a SIP 180 "Ringing" response and when the PoC Server is acting as a SIP proxy the PoC Server SHALL forward the SIP response towards the initiating PoC Client according to rules and procedures of [RFC3261].

Upon receiving a SIP 200 "OK" response, the PoC Server is acting as a B2BUA, the PoC Server:

- 1. SHALL cache the list of supported SIP methods if received in the Allow header;
- 2. SHALL cache the contact received in the Contact header;
- 3. SHALL generate a SIP 200 "OK" response as specified in the subclause 7.3.1.1 "General";
- 4. SHALL include in the SIP 200 "OK" response a MIME SDP body as an SDP answer as specified in the subclause 7.3.1.1c "*SDP answer generation*";
- 5. SHALL include unmodified a P-Answer-State header if a P-Answer-State header was present in the incoming SIP 200 "OK" response;
- 6. SHALL include Warning header(s) received in the incoming SIP 200 "OK" responses.
- 7. SHALL send the SIP 200 "OK" response to the PoC Client according to rules and procedures of SIP/IP Core; and
- 8. SHALL interact with User Plane as specified in [OMA-PoC-UP] "Participating PoC Function procedures at PoC Session initialization";

Upon receiving a SIP 200 "OK" response, when the PoC Server is acting as a SIP proxy

- 1. SHALL forward the SIP 200 "OK" response toward the initiating PoC Client according to rules and procedures of [RFC3261] and SIP/IP Core;
- 2. SHALL continue to act as a SIP proxy for the duration of the PoC Session.

Upon receiving a SIP final response other than a SIP 200 "OK", the PoC Server SHALL forward the SIP final response along the signalling path towards the initiating PoC Client.

When the SIP/IP Core corresponds with 3GPP/3GPP2 IMS, the PoC Client SHALL use 3GPP/3GPP2 IMS mechanisms according to rules and procedures of [3GPP TS 24.229] / [3GPP2 X.S0013.4] with the clarifications given in this subclause.

### 7.3.1.5 PoC Session initiation using Pre-established Session

Upon receiving a SIP REFER request containing in the Request-URI a SIP URI of a Pre-established Session owned by this PoC Server and if the "method" parameter in the Refer-to header is set as "INVITE" or is not present, the PoC Server:

- 1. SHALL check if the number of maximum Simultaneous PoC Sessions for the PoC Server has exceeded. If exceeded, the PoC Server SHALL respond with a SIP 486 "Busy Here" response with the warning text set to '104 Too many Simultaneous PoC Sessions' as specified in subclause 5.6 "*Warning header*". Otherwise, continue with the rest of the steps;

- 2. SHALL check whether the Contact header includes the PoC Discrete Media feature tag '+g.poc.discretemedia'. If it is present, and if the Pre-established Session does not include the PoC Discrete Media feature tag '+g.poc.discretemedia', the PoC Server SHALL reject the incoming SIP INVITE request with a SIP 403
  "Forbidden" response and not continue with the rest of the steps;
- 3. SHALL authorize according to local policy whether the Served PoC User indicated by the Authenticated Originator's PoC Address is entitled to request manual answer override, if a Priv-Answer-Mode header with the value 'Auto' is present in the incoming SIP REFER request and if not authorized or if manual answer override is not supported the PoC Server SHALL return a SIP 403 "Forbidden" response with the warning text set to '121 Function not allowed due to <detailed reason>' as specified in subclause 5.6 "*Warning header*". Otherwise continue with the rest of the steps;
- 4. SHALL check the SIP URI in the Refer-To header. If the SIP URI in the Refer-To header does not include the Session Type uri-parameter "session=adhoc", "session=prearranged" or "session=chat" the PoC Server:
  - a) SHALL perform the procedures as specified in 7.2.1.8 "Adding Participants to PoC Session Request" and do not do anything else in this subclause.
- 5. SHALL behave as a B2BUA according to rules and procedures of [RFC3261] for the duration of the PoC Session;
- 6. SHALL generate a final SIP response 2xx according to rules and procedures of [RFC3515];
- 7. SHALL check the presence of the Refer-Sub header of the SIP REFER request and if it is present and it has the value 'false' then the PoC Server SHALL include in the response to the SIP REFER request a Refer-Sub header set to 'false' according to rules and procedures of [RFC4488];
- 8. SHALL check if a Resource-Priority header is included in the SIP REFER request according to rules and procedures of [RFC4412], if the 'Official Government Use' QoE Profile is supported. If included the PoC Server SHALL:
  - a) perform actions to authorize the Resource-Priority header, as specified in subclause 5.8 "*QoE Profiles*". If the Resource-Priority header cannot be authorized, the PoC Server SHALL reject the request with a SIP 403 "Forbidden" response with the warning text set to '115 <RequestedQoE> QoE Profile not authorized' as specified in subclause 5.6 "*Warning header*";
  - b) check that the QoE Profile assigned to the Pre-established session is 'Official Government Use' QoE Profile, as specified in subclause E.3.2 "*QoE Profile*". If the QoE Profile assigned to the Pre-established session is other QoE Profile, the PoC Server SHALL reject the request with a SIP 403 "Forbidden" response with the warning text set to '115 <RequestedQoE> QoE Profile not authorized' as specified in subclause 5.6 "*Warning header*"; and,
  - c) apply preferential treatment to the SIP request, as specified in [RFC4412], and proceed with the rest of the steps.
- 9. MAY remove the Subject header from the URI of the Refer-To header;
- 10. MAY remove the Alert-Info or the Call-Info header or both from the URI of the Refer-To header;
- 11. SHALL send the SIP response to the SIP REFER request towards the PoC Client according to rules and procedures of the SIP/IP Core;
- 12. SHALL generate a SIP INVITE request as specified in subclause 7.3.1.1 "General";
- 13. SHALL insert a Request-URI using the URI, and possible Session Type and Dispatch Type uri-parameters, out of the Refer-To in the SIP REFER request;
- 14. SHALL include a Resource-Priority header according to rules and procedures of [RFC4412] set to the value negotiated during the Pre-established Session establishment, if the 'Official Government Use QoE Profile' is supported and if this is the QoE Profile assigned to the Pre-established Session;
- 15. SHALL include in the SIP INVITE request a MIME SDP body as an SDP offer as specified in the subclause 7.3.1.1b "*SDP offer generation in case of Pre-established Session*" based on the SDP negotiated during the Pre-established Session establishment as specified subclause 7.3.1.2 "*Pre-established Session*";
- 16. SHALL include the Subject header into the outgoing SIP INVITE request, if received in the URI of Refer-To header of the incoming SIP REFER request and if Text Content is supported by the PoC Server;
- 17. SHALL include the Alert-Info header, Call-Info header or both into the outgoing SIP INVITE request, if received in the URI of the Refer-To header of the incoming SIP REFER request and if Referenced Media Content is supported by the PoC Server;

- 18. SHALL send the SIP INVITE request towards the PoC Server performing the Controlling PoC Function according to rules and procedures of the SIP/IP Core; and,

NOTE: B2BUA do not forward any SIP provisional nor final responses.

19. SHALL generate and send to the PoC Client SIP NOTIFY request(s) as specified in the subclause 7.2.1.17
 "Generating a SIP NOTIFY request to the SIP REFER request" based on the progress of the invitation, if the Refer-Sub header is not present or is set to 'true' in the SIP REFER request.

Upon receiving SIP provisional responses for the SIP INVITE request(s) the PoC Server:

- 1. SHALL cache the list of supported SIP methods if received in the Allow header;
- 2. SHALL cache the contact if received in the Contact header; and,
- 3. SHALL discard the received SIP responses without forwarding them.

Upon receiving a SIP 200 "OK" response for the SIP INVITE request the PoC Server:

- 1. SHALL cache the list of supported SIP methods if received in the Allow header;
- 2. SHALL cache the contact received in the Contact header; and,
- 3. SHALL interact with the User Plane as specified in [OMA-PoC-UP] "Participating PoC Function procedures at PoC Session initialization", when a PoC Session is initiated;

Upon receiving a SIP 403 "Forbidden" response with the warning code 399 and the warning text '105 Isfocus already assigned', or a SIP 503 "Service Unavailable", or a SIP 486 "Busy Here", or a SIP 488 "Not Acceptable Here", or a SIP 417 "Unknown Resource Priority", the PoC Server SHALL generate and send to the PoC Client a SIP NOTIFY request as specified in the subclause 7.2.1.17 "*Generating a SIP NOTIFY request to the SIP REFER request*", if the Refer-Sub header is not present or is set to 'true' in the SIP REFER request.

Upon receiving a SIP final response other than 2xx, 3xx, or a SIP response other than specifically mentioned above, the PoC Server:

- 1. SHALL discard the received SIP responses without forwarding them.

When the SIP/IP Core corresponds with 3GPP/3GPP2 IMS, the PoC Client SHALL use 3GPP/3GPP2 IMS mechanisms, according to rules and procedures of [3GPP TS 24.229] / [3GPP2 X.S0013.4] with the clarifications given in this subclause.

### 7.3.1.6 PoC Session modifications

Upon receiving a SIP UPDATE request or a SIP re-INVITE request from the PoC Client during an on-going PoC Session including a new SDP offer as specified by [RFC3264] and [RFC4566] a PoC Server acting as a B2BUA:

- SHALL validate that the received SDP offer includes at least one Media Stream for which the Media Parameters
  and at least one codec or Media format is acceptable to the PoC Server and if not reject the request with a SIP 488
  "Not Acceptable Here" response. Otherwise continue with the rest of the steps;
- 2. SHALL check if a Resource-Priority header is included in the SIP re-INVITE or SIP UPDATE request according to rules and procedures of [RFC4412], if the 'Official Government Use' QoE Profile is supported. If included the PoC Server SHALL:

a) perform actions to authorize the Resource-Priority header, as specified in subclause 5.8 "*QoE Profiles*". If the Resource-Priority header cannot be authorized, the PoC Server SHALL reject the request with a SIP 403 "Forbidden" response with the warning text set to '115 <RequestedQoE> QoE Profile not authorized' as specified in subclause 5.6 "*Warning header*";

b) check that the QoE Profile attribute contained in the SDP offer indicates 'Official Government Use' QoE Profile, as specified in subclause E.3.2 "*QoE Profile*". If the QoE Profile attribute indicates other QoE Profile, the PoC Server SHALL reject the request with a SIP 403 "Forbidden" response with the warning text set to '114 QoE Assignment Error' as specified in subclause 5.6 "*Warning header*";

c) cache 'Official Government Use' as the Local QoE Profile assigned to the PoC User; and,

d) apply preferential treatment to the SIP request, as specified in [RFC4412], skip the next step and proceed with the rest of the steps.

- 3. SHALL perform actions to authorize a QoE Profile attribute included in the PoC Client SDP offer, as specified in subclause 5.8 "*QoE Profiles*", if QoE Profiles are enabled, a QoE Profile attribute is included in the received SDP offer and the value of the included QoE Profile attribute is different than the Local QoE Profile for the on-going PoC Session. The PoC Server SHALL:

a) cache the requested QoE Profile as the Local QoE Profile assigned to the PoC User if the requested QoE Profile is authorized; or,

b) return a SIP 403 "Forbidden" response with the warning text set to '115 <RequestedQoE> QoE Profile not authorized' as specified in subclause 5.6 "*Warning header*" if the requested QoE Profile cannot be authorized. Otherwise continue with the rest of steps.

- 4. MAY generate a SIP UPDATE request according to rules and procedures of [RFC3311], if the PoC Server supports the SIP UPDATE request and if

a) the PoC Server performing the Controlling PoC Function has indicated support for the SIP UPDATE method;

b) the offered Media Streams and the offered Media-floor Control Entities are used in the PoC Session by the PoC Client; and,

c) the offered Media-floor Control Entity binding of each Media Stream used and offered is the same as used; and SHALL generate a SIP re-INVITE request according to rules and procedures of [RFC3261], if the SIP UPDATE request is not generated.

- 5. SHALL include in the SIP request a MIME SDP body as an SDP offer as specified in subclause 7.3.1.1a "SDP offer generation in case of On-demand session";
- 6. SHALL include a Resource-Priority header according to the rules and procedures of [RFC4412], set to the value included in the received SIP re-INVITE or SIP UPDATE request, if the 'Official Government Use' QoE Profile is supported and if an authorized Resource-Priority header was included in the received SIP re-INVITE or SIP UPDATE request; and,
- 7. SHALL send the SIP request towards the PoC Server performing the Controlling PoC Function within the existing SIP dialog according to rules and procedures of the SIP/IP Core.

Upon receiving a SIP 200 "OK" response the PoC Server:

- 1. SHALL generate a SIP 200 "OK" response to the SIP UPDATE request and SIP re-INVITE according to rules and procedures of [RFC3261];
- 2. SHALL include a MIME SDP body in the SIP 200 "OK" response as the SDP answer according to rules and procedures of [RFC3264] and [RFC2327] with the new Media Parameters;
- 3. SHALL interact with the User Plane as specified in [OMA-PoC-UP] "User Plane adaptation" for updating the User Plane with the newly negotiated codecs and Media Parameters from the received SDP answer, if the PoC Server is in the Media path and if the received SDP answer includes changes in codecs or Media formats or Media Parameters from those earlier accepted;
- 4. SHALL interact with the User Plane as specified in [OMA-PoC-UP] "Participating PoC Function procedures when disconnecting from a Media", if the PoC Server is in the Media path and if a Media Stream previously used in the PoC Session was marked as rejected in the received SDP answer or if the current Media-floor Control Entity binding of a Media, that is currently used in the PoC Session and accepted in the SDP answer, is not the same as in the received SDP answer;
- 5. SHALL interact with the User Plane as specified in [OMA-PoC-UP] "Participating PoC Function procedures when connecting to a Media", if the PoC Server is in the Media path and if a Media Stream not previously used in the PoC Session was accepted in the received SDP answer or if the current Media-floor Control Entity binding of a Media, that is currently used in the PoC Session and accepted in the SDP answer, is not the same as in the received SDP answer; and;
- 6. SHALL include the PoC Session Identity in a Contact header when the On-demand Session is used and include conference URI which identifies Pre-established Session when the Pre-established Session is used;
- 7. SHALL send a SIP 200 "OK" response towards the PoC Client according to rules and procedures of SIP/IP Core.
- NOTE 1: In case the Media Streams, the codecs, the Media formats or the Media Parameters have been re-negotiated for the PoC Session established within Pre-established Session, they are valid in the Pre-established Session also after the PoC Session is released.

Upon receiving a SIP UPDATE request or a SIP re-INVITE request from the PoC Client during an on-going PoC Session a PoC Server acting as a SIP proxy SHALL act according to rules and procedures of [RFC3261] and [RFC 4412].

NOTE 2: Per [RFC 4412] a PoC Server acting as a SIP proxy authorizes a Resource-Priority header included in a SIP request, and can reject a SIP request with an unauthorized Resource-Priority header.

Upon receiving SIP final response other than SIP 200 "OK" the PoC Server SHALL forward the SIP response to the PoC Client according to rules and procedures of SIP/IP Core.

When the SIP/IP Core corresponds with 3GPP/3GPP2 IMS, the PoC Server SHALL use 3GPP/3GPP2 IMS Session mechanisms according to rules and procedures of [3GPP TS 24.229] / [3GPP2 X.S0013.4] with the clarifications given in this subclause.

### 7.3.1.7 SIP SUBSCRIBE request

Upon receiving a SIP SUBSCRIBE request that contains a SIP URI corresponding to a PoC Session owned by this PoC Server the PoC Server:

- 1. SHOULD check if a Resource-Priority header is included in the SIP SUBSCRIBE request according to rules and procedures of [RFC4412], if the 'Official Government Use' QoE Profile is supported. If included the PoC Server SHALL:

a) perform actions to authorize the Resource-Priority header, as specified in subclause 5.8 "*QoE Profiles*". If the Resource-Priority header cannot be authorized, the PoC Server SHALL reject the request with a SIP 403 "Forbidden" response with the warning text set to '115 <RequestedQoE> QoE Profile not authorized' as specified in subclause 5.6 "*Warning header*"; and,

b) apply preferential treatment to the SIP request, as specified in [RFC4412], and proceed with the rest of the steps;

- 2. SHALL perform the Controlling PoC Function as specified in subclause 7.2.1.11.1 "Subscribing to Participant information".

If the PoC Server receives a SIP SUBSCRIBE request that contains a PoC Session Identity or PoC Group Identity not owned by this PoC Server, the PoC Server:

- 1. SHALL insert a Record-Route header containing a URI identifying its own address, if the PoC Server wants to stay on the signalling path;
- 2. SHALL insert a Request-URI by resolving back the received Request-URI to the SIP URI received in the Contact header from the PoC Server performing the Controlling PoC Function within the SIP 200 "OK" response to the initial SIP INVITE request, if the PoC Server is acting as a B2BUA for the PoC Session;
- 3. SHALL check if a Resource-Priority header is included in the SIP SUBSCRIBE request according to rules and procedures of [RFC4412], if the 'Official Government Use' QoE Profile is supported. If included the PoC Server SHALL:

a) perform actions to authorize the Resource-Priority header, as specified in subclause 5.8 "*QoE Profiles*". If the Resource-Priority header cannot be authorized, the PoC Server SHALL reject the request with a SIP 403 "Forbidden" response with the warning text set to '115 <RequestedQoE> QoE Profile not authorized' as specified in subclause 5.6 "*Warning header*";

b) include a Resource-Priority header set to the same value as the one received in the SIP SUBSCRIBE request received from the PoC Client; and,

c) apply preferential treatment to the SIP request, as specified in [RFC4412], and proceed with the rest of the steps.

4. SHALL forward the SIP SUBSCRIBE request towards the SIP/IP Core.

Upon receiving a SIP final response PoC Server SHALL forward the SIP final response along the signaling path towards the initiating PoC Client according to rules and procedures of [RFC3261].

When the SIP/IP Core corresponds with 3GPP/3GPP2 IMS, the PoC Server SHALL use 3GPP/3GPP2 IMS mechanisms according to rules and procedures of [3GPP TS 24.229] / [3GPP2 X.S0013.4] with the clarifications given in this subclause.

### 7.3.1.8 SIP REFER request received

Upon receiving a SIP REFER request containing in the Request-URI a conference URI that identifies a Pre-established Session owned by this PoC Server, the PoC Server:

- 1. SHALL perform the procedures specified in subclause 7.3.1.5 "*PoC Session Initiation using Pre-established Session*", if the "method" parameter in the Refer-to header is set as "INVITE" or is not present; or
- 2. SHALL perform the procedures specified in subclause 7.3.1.10.2 "SIP REFER BYE request from the PoC Client Pre-established Session case", if the "method" parameter in the Refer-to header is set as "BYE".

Upon receiving a SIP REFER request containing in the Request-URI a SIP URI of a PoC Session not owned by this PoC Server, the PoC Server:

- 1. SHALL insert a Record-Route header containing its own address, if the PoC Server wants to stay on the signalling path; and,
- 2. SHALL forward the SIP REFER request towards the Controlling PoC Function according to rules and procedures of the SIP/IP Core.

Upon receiving a SIP final response to the SIP REFER request that the PoC Server forwarded, the PoC Server SHALL forward the SIP final response along the signaling path towards the initiating PoC Client according to rules and procedures of [RFC3261].

When the SIP/IP Core corresponds with 3GPP/3GPP2 IMS, the PoC Client SHALL use 3GPP/3GPP2 IMS mechanisms according to rules and procedures of [3GPP TS 24.229] / [3GPP2 X.S0013.4] with the clarifications given in this subclause.

### 7.3.1.9 SIP CANCEL request

Upon receiving a SIP CANCEL request from the PoC Client, a PoC Server acting as a B2BUA:

- 1. SHALL act as UAS according to rules and procedures of [RFC3261]; and,
- 2. SHALL cancel the SIP INVITE request towards the PoC Server performing the Controlling PoC Function acting as UAC according to rules and procedures of [RFC3261].

When acting as a SIP proxy the rules and procedures as specified in [RFC3261] SHALL be applied.

When the SIP/IP Core corresponds with 3GPP/3GPP2 IMS, the PoC Server SHALL use 3GPP/3GPP2 IMS mechanisms according to rules and procedures of [TS24.229] / [3GPP2 X.S0013.4] with the clarifications given in this subclause.

### 7.3.1.10 SIP BYE request from PoC Client

#### 7.3.1.10.1 SIP BYE request from PoC Client – On-demand Session case

Upon receiving a SIP BYE request from the PoC Client the PoC Server acting as a B2BUA:

- 1. SHOULD check if a Resource-Priority header is included in the SIP BYE request according to rules and procedures of [RFC4412], if the 'Official Government Use' QoE Profile is supported. If included the PoC Server SHALL:

a) perform actions to authorize the Resource-Priority header, as specified in subclause 5.8 "*QoE Profiles*". If the Resource-Priority header cannot be authorized, the PoC Server SHALL skip step b and proceed with the rest of the steps; and,

b) apply preferential treatment to the SIP request, as specified in [RFC4412], and proceed with the rest of the steps.

- 2. SHALL generate a SIP 200 "OK" response and send it towards PoC Client according to rules and procedures of the SIP/IP Core;
- 3. SHALL interact with the User Plane as specified in [OMA-PoC-UP] "Participating PoC Function procedures at PoC Session release" for releasing User Plane resources associated with the SIP Session with the PoC Client;
- 4. SHALL generate a SIP BYE request;
- 5. SHALL include a Resource-Priority header, according to rules and procedures of [RFC4412] set to the same value as the one received in the SIP BYE request, if the PoC Server supports 'Official Government Use' QoE Profile

and a Resource-Priority header was present in the SIP BYE request received from the PoC Client and if authorization of the Resource-Priority header was successful in step 1 a);

- 6. SHALL include a Privacy header, according to rules and procedures of [RFC3325], with the value set to the received SIP request Privacy header value, if the Privacy header is included in the received SIP request; and,
- 7. SHALL send the SIP BYE request towards the PoC Server performing the Controlling PoC Function according to rules and procedures of the SIP/IP Core.

Upon receiving a SIP 200 "OK" response to the SIP BYE request the PoC Server SHALL interact with the User Plane as specified in [OMA-PoC-UP] "*Participating PoC Function procedures at PoC Session release*" for releasing User Plane resources associated with the SIP Session with the PoC Server performing the Controlling PoC Function.

When acting as a SIP proxy the rules and procedures as specified in [RFC3261] SHALL be applied

NOTE: Per [RFC 4412] a PoC Server acting as a SIP proxy can reject a SIP request with an unauthorized Resource-Priority header.

When the SIP/IP Core corresponds with 3GPP/3GPP2 IMS, the PoC Server SHALL use 3GPP/3GPP2 IMS mechanisms according to rules and procedures of [3GPP TS 24.229] / [3GPP2 X.S0013.4] with the clarifications given in this subclause.

#### 7.3.1.10.2 SIP REFER BYE request from PoC Client – Pre-established Session case

Upon receiving from the PoC Client a SIP REFER request with the method parameter set to value "BYE" in the Refer-To header the PoC Server:

- 1. in case of a PoC Session is established within a Pre-established Session as specified in subclause 6.1.3.2.2 "*PoC Client initiates an Ad-hoc PoC Group Session and 1-1 PoC Session*", the PoC Server

a) SHALL perform the procedures as specified in subclause 7.2.1.9.2 "*SIP REFER BYE request received within a Pre-established Session*". Do not continue the rest of the steps.

- 2. in case of a PoC Session is established within Pre-established Session, as specified in subclause 6.1.3.2.3 "*PoC Client initiates a Pre-arranged PoC Group Session or joins a Chat PoC Group Session*", or by sending a TBCP message to the PoC Client as specified in [OMA-PoC-UP] "*Participating PoC Function procedures at PoC Session initialization*", the PoC Server

a) SHOULD check if a Resource-Priority header is included in the SIP REFER request according to rules and procedures of [RFC4412], if the 'Official Government Use' QoE Profile is supported. If included the PoC Server SHALL:

i. perform actions to authorize the Resource-Priority header, as specified in subclause 5.8 "*QoE Profiles*". If the Resource-Priority header cannot be authorized, the PoC Server SHALL skip step ii and proceed with the rest of the steps; and,

ii. apply preferential treatment to the SIP request, as specified in [RFC4412], and proceed with the rest of the steps;

b) SHALL extract from the Refer-To header the PoC Session Identity that the PoC Client wants to leave;

c) SHALL generate a final SIP 2xx response to the SIP REFER request according to rules and procedures of [RFC3515];

d) SHALL include in the response to the SIP REFER request a Supported header with the option tag 'norefersub' according to rules and procedures of [RFC4488], if the SIP REFER request was an initial SIP request received outside of an existing dialog;

e) SHALL check the presence of the Refer-Sub header of the SIP REFER request and if it is present and it has the value 'false' then the PoC Server SHALL include in the response to the SIP REFER request a Refer-Sub header set to 'false' according to rules and procedures of [RFC4488];

f) SHALL send the SIP response to the SIP REFER request towards the PoC Client according to rules and procedures of the SIP/IP Core;

g) SHALL generate a SIP BYE request and set the Request-URI to the PoC Session Identity;

h) SHALL include a Resource-Priority header, according to the rules and procedures of [RFC4412] set to the same value as the one received in the SIP BYE request, if the PoC Server supports 'Official Government Use'

QoE Profile and a Resource-Priority header was present in the SIP REFER request received from the PoC Client and if authorization of the Resource-Priority header was successful in step 2 a) i;

i) SHALL include a Privacy header, according to rules and procedures of [RFC3325], with the value set to the received SIP request Privacy header value, if the Privacy header is included in the received SIP request;

j) SHALL send the SIP BYE request towards the Controlling PoC Function according to rules and procedures of the SIP/IP Core;

k) SHALL upon receiving a SIP 200 "OK" response for the SIP BYE request interact with the User Plane as specified in [OMA-PoC-UP] "*Participating PoC Function procedures at PoC Session release*" for releasing User Plane resources towards the Controlling PoC Function; and,

1) SHALL generate and send the PoC Client a SIP NOTIFY request(s) as specified in the subclause 7.2.1.17 "*Generating a SIP NOTIFY request to the SIP REFER request*" based on the progress of the BYE request, if the Refer-Sub header is not present or it is set to 'true' in the SIP REFER request.

NOTE: A SIP REFER request according to rules and procedures of [RFC3515] or [draft-multiple-refer] is an implicit subscription to event "refer" in case the Refer-Sub header is not present or is set to 'true'.

When the SIP/IP Core corresponds with 3GPP/3GPP2 IMS, the PoC Client SHALL use 3GPP/3GPP2 IMS mechanisms according to rules and procedures of [3GPP TS 24.229] / [3GPP2 X.S0013.4] with the clarifications given in this subclause.

#### 7.3.1.10.3 Pre-established Session release request from PoC Client

Upon receiving a SIP BYE request from the PoC Client within a Pre-established Session the PoC Server:

- 1. SHOULD check whether there is a PoC Session using the Pre-established Session. If there is not, then the PoC Server

a) SHALL check if a Resource-Priority header is included in the SIP BYE request according to the rules and procedures of [RFC4412], if the 'Official Government Use' QoE Profile is supported. If included the PoC Server SHALL:

i. perform actions to authorize the Resource-Priority header, as specified in subclause 5.8 "*QoE Profiles*". If the Resource-Priority header cannot be authorized, the PoC Server SHALL skip step ii and proceed with the rest of the steps; and,

ii. apply preferential treatment to the SIP request, as specified in [RFC4412], and proceed with the rest of the steps;

b) SHALL interact with the User Plane as specified in [OMA-PoC-UP] "*Participating PoC Function procedures at PoC Session release*" for disconnecting the User Plane resources towards the PoC Client; and,

c) SHALL generate and send a SIP 200 "OK" response to the SIP BYE request according to rules and procedures of the SIP/IP Core.

- 2. SHALL check whether there is a PoC Session using the Pre-established Session and the PoC Session is controlled by this PoC Server. If there is then the PoC Server

a) SHALL remove the owner from the PoC Session by performing the procedures as specified in subclause 7.2.1.9.3 "*SIP BYE request received within a Pre-established Session*"; and,

b) SHALL generate and send a SIP 200 "OK" response to the SIP BYE request according to rules and procedures of the SIP/IP Core;

- 3. SHALL check whether there is a PoC Session establishment on-going using the Pre-established Session and the PoC Session is controlled by this PoC Server. If there is, the PoC Server:

a) SHALL cancel the request performing the procedures as specified in subclause 7.2.1.10 "*Cancel of PoC Session setup request*";

b) SHALL generate and send a SIP 200 "OK" response to the SIP BYE request according to rules and procedures of the SIP/IP Core; and,

c) SHALL release the PoC Session as specified in the subclause 7.2.2.4 "*Removal of Participant from PoC Session*", if a SIP 2xx response for the SIP INVITE request is received from an Invited PoC Client;

- 4. SHALL check whether there is a PoC Session establishment on-going using the Pre-established Session and the PoC Session is controlled by another PoC Server. If there is, the PoC Server:

a) SHALL cancel the request performing the procedures as specified in subclause 7.3.1.9 "*SIP CANCEL request*";

b) SHALL generate and send a SIP 200 "OK" response to the SIP BYE request according to rules and procedures of the SIP/IP Core; and,

c) SHALL release the PoC Session as specified in the subclause 7.3.1.10.1 "*SIP BYE request from PoC Client* – *On-demand Session case*", if a SIP 2xx response for the SIP INVITE request is received from PoC Server performing the Controlling PoC Function;

5. SHALL check whether there is a PoC Session using the Pre-established Session, but is not controlled by this PoC Server. If there is, then the PoC Server

a) SHALL generate a SIP BYE request and set the Request-URI to the PoC Session Identity;

b) SHALL include a Resource-Priority header, according to the rules and procedures of [RFC4412] set to the same value if the PoC Server supports 'Official Government Use' QoE Profile and a Resource-Priority header was present in the SIP BYE request received from the PoC Client and if authorization of the Resource-Priority header was successful in step 1 a) i;

c) SHALL include a Privacy header, according to rules and procedures of [RFC3325], with the value set to the received SIP request Privacy header value, if the Privacy header is included in the received SIP request; and,

d) SHALL send the SIP BYE request towards the Controlling PoC Function according to the procedures of the SIP/IP Core.

Upon receiving a SIP 200 "OK" response from the Controlling PoC Function as a response to the SIP BYE request, the PoC Server:

- 1. SHALL interact with the User Plane as specified in [OMA-PoC-UP] "Participating PoC Function procedures at PoC Session release" for releasing User Plane resources towards the Controlling PoC Function;
- 2. SHALL interact with the User Plane as specified in [OMA-PoC-UP] "Participating PoC Function procedures at PoC Session release" for releasing User Plane resources towards the PoC Client; and,
- 3. SHALL send a SIP 200 "OK" response to the PoC Client.

When the SIP/IP Core corresponds with 3GPP/3GPP2 IMS, the PoC Server SHALL use 3GPP/3GPP2 IMS mechanisms according to rules and procedures of [3GPP TS 24.229] / [3GPP2 X.S0013.4] with the clarifications given in this subclause.

### 7.3.1.11 Group Advertisement request

Upon receiving a SIP MESSAGE request containing the PoC feature tag '+g.poc.groupad' in the Accept-Contact header field the PoC Server:

- 1. SHALL reject the SIP MESSAGE request with a SIP 403 "Forbidden" response with the warning text set to '121 Function not allowed due to <detailed reason>' as specified in subclause 5.6 "*Warning header*", if Group Advertisement is not supported by the PoC Server. Otherwise, continue with the rest of the steps
- 2. SHALL return a SIP 403 "Forbidden" response with the warning text set to '119 Anonymity not allowed' as specified in subclause 5.6 "*Warning header*", if anonymity is requested. Otherwise, continue with the rest of the steps;
- 3. SHALL perform actions to verify the Authenticated Originator's PoC Address of the PoC User and authorize the request according to local policy, and if not authorized the PoC Server SHALL return a SIP 403 "Forbidden" response with the warning text set to '121 Function not allowed due to <detailed reason>' as specified in subclause 5.6 "*Warning header*". Otherwise, continue with the rest of the steps;
- 4. SHALL continue as specified in subclause 7.2.1.12 "*Group Advertisement request*", if the Request-URI contains a SIP URI corresponding to the Exploder URI known by the PoC Server. Otherwise, continue with the following step;
- 5. SHALL check the total size of text content in the Subject header, if Included Text Content is supported by the PoC Server and if Subject header is included, and if the total size exceeds a configurable max size remove the text content;
- 6. SHALL perform the following actions, if Included Media Content is supported by the PoC Server and if media content is included in one or more MIME bodies:

a) authorize the Media Type of the media content in all MIME bodies using a Service Provider configurable setting and if at least one Media Type was not allowed, based on a Service Provider Policy either,

i. send a SIP 415 "Unsupported Media Type", the SIP 415 "Unsupported Media Type" response SHALL include:

1) the Accept header with the acceptable Media Types that the PoC Server would accept according to rules and procedures of [RFC3261]; or,

2) the Accept-Encoding header with the encoding formats that the PoC Server would accept according to rules and procedures of [RFC3261]; or,

3) both

and do not continue with the rest of the steps; or,

ii. remove the MIME bodies containing the media content that is not allowed.

b) Check the total size of all MIME bodies containing media content and if the total size exceeds a configurable max size, based on a Service Provider Policy either,

i. send a SIP 413 "Request Entity Too Large" response and do not continue with the rest of the steps; or,

ii. remove all MIME bodies containing media content.

- 7. MAY remove the Subject header;
- 8. MAY remove the Call-Info header; and,
- NOTE: The reason for removing the Subject header and the reason for removing the Call-Info header may be a local policy in the PoC Server.
  - 9. SHALL forward the SIP MESSAGE request to the SIP/IP Core.

Upon receiving SIP 415 "Unsupported Media Type" response for the SIP MESSAGE request and if the only accepted MIME type is "vnd.poc.group-advertisement+xml", the PoC Server SHOULD re-perform actions described in this subclause only including the MIME bodies indicated in the SIP 415 "Unsupported Media Type" response.

Upon receiving other SIP final response the PoC Server SHALL forward the SIP final response according to rules and procedures of [RFC3261].

When the SIP/IP Core corresponds with 3GPP/3GPP2 IMS, the PoC Client SHALL use 3GPP/3GPP2 IMS mechanisms according to rules and procedures of [3GPP TS 24.229] / [3GPP2 X.S0013.4] with the clarifications given in this subclause.

#### 7.3.1.12 Simultaneous PoC Session control procedures

#### 7.3.1.12.1 General

NOTE: This subclause provides common procedures for other subclauses and is not meant to be applied unless referenced.

The support of Simultaneous PoC Sessions is optional for the PoC Server. The following procedures in this subclause are only applicable when the PoC Server supports Simultaneous PoC Sessions. In the following subclauses only Simultaneous PoC Sessions specific details are described, all other details are specified in subclauses 7.3.1.2 "*Pre-established Session*", 7.3.1.3 "*Pre-established Session modifications*", 7.3.1.4 "*PoC Session establishment or rejoin using On-demand Session*" and 7.3.1.6 "*PoC Session modifications*".

#### 7.3.1.12.2 PoC Session priority request

Upon receiving a SIP INVITE or SIP UPDATE or SIP re-INVITE request containing the PoC Session priority parameter as specified in E.3.1 "Media Burst Control Protocol MIME registration" in the SDP offer the PoC Server:

- 1. SHALL validate that the PoC Session priority in the SDP offer is acceptable to PoC Server and if not reject the request with a SIP 488 "Not Acceptable Here" response. Otherwise, continue with the rest of the steps;
- 2. SHALL check the PoC Session priority parameter, if included in the SDP offer;

a) if the PoC Session priority parameter "poc\_sess\_priority" is 0 or no "poc\_sess\_priority" is included and the local policy allows then the PoC Server SHALL set the PoC Session priority to secondary, perform procedures specified in [OMA-PoC-UP] "*Simultaneous PoC Session state diagram – per User*"; or,

b) if the PoC Session priority value "poc\_sess\_priority" is 1 and the local policy allows then the PoC Server SHALL set the PoC Session priority to primary and ensure that all other PoC Sessions have the secondary priority, and perform procedures specified in [OMA-PoC-UP] "*Simultaneous PoC Session state diagram – per User*".

- 3. SHALL remove the PoC Session priority parameter in the SDP payload when the request is forwarded to Controlling PoC Function and the PoC Server support PoC Session priority;
- 4. SHALL generate a SIP 200 "OK" response containing an SDP answer that indicates the selected priority parameter according to rules and procedures of [RFC2337] and [RFC3264]; and,
- 5. SHALL send the SIP 200 "OK" response to the SIP/IP Core along the signalling path.
- NOTE 1: The PoC Server performing Participating PoC Function if not recognizing a parameter will ignore it and pass it towards PoC Server performing the Controlling PoC Function. The PoC Server SHALL set the PoC Session priority by default to secondary if the PoC Client does not indicate the priority in the request.

NOTE 2: Only one PoC Session can be set a Primary PoC Session at the given time.

When the SIP/IP Core corresponds with 3GPP/3GPP2 IMS, the PoC Server SHALL use 3GPP/3GPP2 IMS mechanisms according to rules and procedures of [3GPP TS 24.229] / [3GPP2 X.S0013.4] with the clarifications given in this subclause.

### 7.3.1.12.3 PoC Session locking request

Upon receiving a SIP INVITE or SIP UPDATE or SIP re-INVITE request containing the PoC Session locking parameter in the SDP offer as specified in E.3.1 "*Media Burst Control Protocol MIME registration*", the PoC Server:

- 1. SHALL validate that the PoC Session locking in the SDP offer are acceptable to the PoC Server and if not reject the request with a SIP 488 "Not Acceptable Here" response. Otherwise, continue with the rest of the steps;
- 2. SHALL check the PoC Session locking parameter "poc\_ lock" if included in the SDP offer;

a) if the PoC Session locking parameter "poc\_lock" is 1 then the PoC Server SHALL set the PoC Session locked and perform procedures as specified in [OMA-PoC-UP] "*Simultaneous PoC Session state diagram – per User*"; or,

b) if the PoC Session locking parameter "poc\_lock" is 0 or no "poc\_lock" parameter is included then the PoC Server SHALL set the PoC Session unlocked and perform procedures as specified in [OMA-PoC-UP] "*Simultaneous PoC Session state diagram – per User*":

- 3. SHALL remove the PoC Session locking parameter "poc\_lock" in the SDP payload when the request is forwarded to the PoC Server performing the Controlling PoC Function and the PoC Server supports PoC Session locking.
- 4. SHALL generate a SIP 200 "OK" response containing the SDP answer that indicates the selected locking parameter according to rules and procedures of [RFC2337] and [RFC3264]; and,
- 5. SHALL send the SIP 200 "OK" response to the SIP/IP Core along the signaling path.
- NOTE 1: The PoC Server performing the Participating PoC Function if not recognizing a parameter will ignore it and pass it towards the PoC Server performing the Controlling PoC Function.

NOTE 2: Only one PoC Session can be set locked at the given time.

When the SIP/IP Core corresponds with 3GPP/3GPP2 IMS, the PoC Server SHALL use 3GPP/3GPP2 IMS mechanisms according to rules and procedures of [3GPP TS 24.229] / [3GPP2 X.S0013.4] with the clarifications given in this subclause.

### 7.3.1.13 SIP Session timer expiry

On expiry of the SIP Session timer and if the PoC Server acts as a B2BUA the PoC Server:

- 1. SHALL interact with the User Plane as specified in [OMA-PoC-UP] "Participating PoC Function procedures at PoC Session release";
- 2. SHALL generate a SIP REFER request according to rules and procedures of [RFC3515];

- 3. SHALL set the Request-URI of the SIP REFER request to the PoC Session Identity of an ongoing PoC Session;
- 4. SHALL set the Refer-To header of the SIP REFER request to the PoC Address of the PoC User at the PoC Client, whose SIP Session timer has expired;
- 5. SHALL include the "method" parameter with the value "BYE" in the Refer-To header;
- 6. SHALL include the following according to rules and procedures of [RFC4488]:
  - a) the option tag 'norefersub' in the Require header; and,
  - b) the value 'false' in the Refer-Sub header.
- 7. SHOULD include a Resource-Priority header according to rules and procedures of [RFC4412], if the SIP Session timer expired PoC Client is allowed to use the 'Official Government Use' QoE Profile and the 'Official Government Use' QoE Profile was used at the PoC Session initiation. If included, the value of the Resource-Priority header SHALL be equal to the level of priority used at the PoC Session initiation, as specified in subclause 5.8 "*QoE Profiles*"; the Resource-Priority header is included as a header of the REFER request as well as a Refer-to URI parameter; and,
- 8. SHALL send the SIP REFER request towards the PoC Server within the existing dialog according to rules and procedures of the SIP/IP Core.

Upon receiving a SIP 2xx response to the SIP REFER request with the method parameter set to value "BYE" in the Refer-To header from the PoC Server performing Controlling PoC Function the PoC Server SHALL interact with the User Plane as specified in [OMA-PoC-UP] "Participating PoC Function procedures at PoC Session release" for releasing User Plane resources towards the PoC Server performing the Controlling PoC Function.

When the SIP/IP Core corresponds with 3GPP/3GPP2 IMS, the PoC Server SHALL use 3GPP/3GPP2 IMS Session mechanisms according to rules and procedures of [3GPP TS 24.229] / [3GPP2 X.S0013.4] with the clarifications given in this subclause.

### 7.3.1.14 PoC Service Setting procedure

Upon receiving a SIP PUBLISH request the PoC Server:

- 1. SHALL check whether the Event header includes value 'poc-settings' and if not included the PoC Server SHALL return a SIP 489 "Bad event" response. Otherwise, continue with the rest of the steps;
- 2. SHALL perform actions to verify the Authenticated Originator's PoC Address of the PoC Client and authorize the request according to local policy, and if not authorized the PoC Server SHALL return a SIP 403 "Forbidden" response with the warning text set to '121 Function not allowed due to <detailed reason>' as specified in subclause 5.6 "Warning header". Otherwise, continue with the rest of the steps;
- 3. SHOULD check if a Resource-Priority header is included in the SIP PUBLISH request according to the rules and procedures of [RFC4412], if the 'Official Government Use' QoE Profile is supported. If included the PoC Server SHALL:

a) perform actions to authorize the Resource-Priority header, as specified in subclause 5.8 "*QoE Profiles*". If the Resource-Priority header cannot be authorized, the PoC Server SHALL reject the request with a SIP 403 "Forbidden" response with the warning text set to '115 <RequestedQoE> QoE Profile not authorized' as specified in subclause 5.6 "*Warning header*"; and,

b) apply preferential treatment to the SIP request, as specified in [RFC4412], and proceed with the rest of the steps.

- 4. SHALL process the SIP PUBLISH request according to rules and procedures of [RFC3903] and if processing of the SIP request was not successful, do not continue with the rest of the steps;
- 5. SHALL store the received PoC Service Settings until PoC Service Settings expiration timer is expired;

NOTE: The PoC Service Settings are listed in subclause 6.1.2 "PoC Service Settings procedure".

- 6. SHALL use the following default values for the following optional PoC Service Settings, if not included in the received SIP PUBLISH request.
  - a) The default value of Invited Parties Identity Information Mode is 'false';
  - b) The default value of Included Media Content in a Request Support is 'false';
  - c) The default value of Referenced Media Content in a Request Support is 'false';

- d) The default value of Text Content in a Request Support is 'false';
- e) The default value of PoC Box use setting is 'unwilling' and,
- f) The default value of Privacy value as specified in [RFC3323] and [RFC3325] is 'none'.
- 7. SHALL generate a SIP 200 "OK" response according to rules and procedures of [RFC3261];
- 8. SHALL include a Server header to indicate the PoC release version as specified in subclause E.4.1 "*Release version in User-agent and Server headers*"; and,
- 9. SHALL send SIP 200 "OK" response to the SIP PUBLISH request.

When the SIP/IP Core corresponds with 3GPP/3GPP2 IMS, the PoC Server SHALL use 3GPP/3GPP2 IMS session mechanisms according to rules and procedures of [3GPP TS 24.229] / [3GPP2 X.PS0013.4] with the clarifications given in this subclause.

### 7.3.1.15 PoC Session release from User Plane

Upon receiving a PoC Session release request from the User Plane as specified in [OMA-PoC-UP] "Receive MBCP Media Burst Acknowledgement message (R: MB\_Ack)" or "T15 (Connect message re-transmit) timer fired N times" or "Receive PoC Session release indication from PoC Client (R: PoC Session release from PoC Client)", the PoC Server:

- 1. SHALL remove the Participant referred by User Plane from the PoC Session by performing the procedures as specified in subclause 7.3.2.6.3 "*Leaving a PoC Session when using Pre-established Session*";
- 2. SHALL check the PoC Session release policy as specified in subclause 7.2.1.16 "*PoC Session release policy*" and according to the applied release policy perform for each Participant of the PoC Session (except for the owner of the Pre-established Session) the procedures specified in subclause 7.2.2.4 "*Removal of Participant from the PoC Session*", if needed;
- 3. SHALL generate a notification of the current state of the PoC Session to the PoC Client(s), which have subscribed to the conference state event package, as specified in subclause 7.2.1.11.2 "*Generating a SIP NOTIFY request*";
- 4. SHALL check the subscription termination policy as specified in subclause 7.2.1.11.3 "*Termination of subscription*" and for each PoC Clients (except the owner of the Pre-established Session) terminate the existing subscription to the conference state event package, if needed; and,
- 5. SHALL send the SIP NOTIFY request to the PoC Client(s) according to rules and procedures of the SIP/IP Core.

When the SIP/IP Core corresponds with 3GPP/3GPP2 IMS, the PoC Server SHALL use 3GPP/3GPP2 IMS mechanisms according to rules and procedures of [3GPP TS 24.229] / [3GPP2 X.S0013.4] with the clarifications given in this subclause.

### 7.3.1.16 Discrete Media request

Upon receiving a SIP MESSAGE request either

- 1. outside the SIP dialog used for a PoC Session containing the PoC feature tag '+g.poc.discretemedia' in the Accept-Contact header field ; or,
- 2. inside the SIP dialog used for the PoC Session,

and the PoC Session Identity in the Request-URI not owned by this PoC Server, the PoC Server acting as B2BUA:

- 1. SHALL generate the SIP MESSAGE request as specified in [OMA\_IM\_TS\_Endorsement] "*Receiving SIP MESSAGE request for Pager mode*";
- 2. SHALL include in the Accept-Contact header the PoC feature tag '+g.poc.discretemedia' according to rules and procedures of [RFC3841], if to be sent outside the SIP dialog used for the PoC Session; and
- 3. SHALL send the SIP MESSAGE request to the SIP/IP Core as specified in [OMA\_IM\_TS\_Endorsement] "*Receiving SIP MESSAGE request for Pager mode*".

Upon receiving a SIP MESSAGE request containing the PoC feature tag '+g.poc.discretemedia' in the Accept-Contact header field and the PoC Session Identity in the Request-URI not owned by this PoC Server, the PoC Server acting as proxy:

- 1. SHALL check the SIP MESSAGE request as specified in [OMA\_IM\_TS\_Endorsement] "*Receiving SIP MESSAGE request for Pager mode*";
- 2. SHALL forward the SIP MESSAGE request according to rules and procedures of [RFC3261].

NOTE: Responses for the SIP MESSAGE requests are described in [OMA\_IM\_TS\_Endorsement] "*Receiving SIP MESSAGE request for Pager mode*".

When the SIP/IP Core corresponds with 3GPP/3GPP2 IMS, the PoC Server SHALL use 3GPP/3GPP2 IMS mechanisms according to rules and procedures of [3GPP TS 24.229] / [3GPP2 X.S0013.4] with the clarifications given in this subclause.

## 7.3.1.17 FDCFO Proceed request

Upon receiving a SIP MESSAGE request containing the PoC feature tag '+g.poc.fdcfo' in the Accept-Contact header field and an identity in the Request-URI not owned by this PoC Server, the PoC Server:

- 1. SHALL generate the SIP MESSAGE request according to rules and procedures of [RFC3428];
- 2. SHALL include an Accept-Contact header with the PoC feature tag '+g.poc.fdcfo' along with 'require' and 'explicit' parameters according to rules and procedures of [RFC3841];
- 3. SHALL include the PoC Address of the Inviting PoC User in the Authenticated Originator's PoC Address as specified in subclause 5.2 "*Authenticated Originator's PoC Address*";
- 4. SHALL include the User-Agent header to indicate the PoC release version as specified in subclause E.4.1 "*Release version in User-agent and Server headers*";
- 5. SHALL include the Privacy header with the value "id" if privacy is requested;
- 6. SHALL set the Request URI to the PoC Session Identity;
- 7. SHALL include the MIME application/vnd.poc.fdcfo+xml body received in the incoming SIP MESSAGE request; and,
- 8. SHALL send the SIP MESSAGE request to the SIP/IP Core in a new dialog according to rules and procedures of SIP/ IP Core.

Upon receiving a SIP final response other than SIP 2xx final response the PoC Server SHALL forward the SIP final response along the signalling path towards the originating PoC Client according to rules and procedures of [RFC3261].

Upon receiving a SIP 2xx final response the PoC Server:

- 1. SHALL generate a SIP final response of the same status code as the received SIP response according to rules and procedures of [RFC3428];
- 2. SHALL include the Server header to indicate the PoC release version as specified in subclause E.4.1 "*Release version in User-agent and Server headers*"; and,
- 3. SHALL forward the SIP final response along the signalling path towards the originating PoC Client according to rules and procedures of [RFC3261].

When the SIP/IP Core corresponds with 3GPP/3GPP2 IMS, the PoC Server SHALL use 3GPP/3GPP2 IMS mechanisms according to rules and procedures of [TS24.229] / [3GPP2 X.S0013.4] with the clarifications given in this subclause.

### 7.3.1.18 Querying for capabilities

Upon receiving a SIP OPTIONS request containing a Request-URI with a Conference-Factory-URI owned by this PoC Server, the PoC Server:

- 1. SHALL handle the SIP OPTIONS request as an SIP INVITE request as specified in the subclause 7.3.1.4 "*PoC Session establishment or rejoin using On-demand Session*" modified as follows:

a) any procedure checking the offered Media Types, offered the Media-floor Control Entities or the offered Media-floor Control Entity bindings are executed as if a MIME SDP body containing MBCP with bound PoC Speech was received;

b) the interactions with the User Plane are not performed;

c) the SIP OPTIONS request does not establish a PoC Session; and,

d) the subclause 7.2.1.26 "*Querying for capabilities*" is invoked instead of the subclause 7.2.1.2 "*Ad-hoc PoC Group and 1-1 PoC Session setup request*".

Upon receiving a SIP OPTIONS request containing a Request-URI not owned by this PoC Server, the PoC Server:

- 1. SHALL handle the SIP OPTIONS request as an SIP INVITE request as specified in the subclause 7.3.1.4 "*PoC Session establishment or rejoin using On-demand Session*" modified as follows:

a) any procedure checking the offered Media Types, offered the Media-floor Control Entities or the offered Media-floor Control Entity bindings are executed as if a MIME SDP body containing MBCP with bound PoC Speech was received;

b) the interactions with the User Plane are not performed;

c) the SIP OPTIONS request is sent instead of the SIP INVITE request;

d) the SIP OPTIONS request does not establish a PoC Session; and,

e) if the SIP 200 "OK" response is generated and if the PoC Server acts as B2BUA, the PoC Server additionally:

i. SHOULD include in the SIP response an Allow header with the supported SIP methods according to rules and procedures of [RFC3261];

ii. SHOULD include in the SIP response an Accept header with the supported MIME body Media Types according to rules and procedures of [RFC3261];

iii. SHOULD include in the SIP response an Accept-Encoding header with the supported encoding formats according to rules and procedures of [RFC3261];

iv. SHOULD copy into the SIP response the Accept-Language header from the received 200 "OK" SIP response according to rules and procedures of [RFC3261];

v. SHOULD copy into the SIP response the Supported header from the received 200 "OK" SIP response according to rules and procedures of [RFC3261];

vi. SHALL either remove the Contact header from the SIP response or SHALL replace the Contact header value in the SIP response with the Contact header value of the received SIP response according to rules and procedures of [RFC3261]; and,

vii. SHALL either remove the MIME SDP body from the SIP response or SHALL replace the MIME SDP body in the SIP response with the MIME SDP body of the received SIP response to rules and procedures of [RFC3261].

NOTE: The MIME SDP body included in the SIP 200 "OK" response to the SIP OPTIONS request is not an SDP answer.

When the SIP/IP Core corresponds with 3GPP/3GPP2 IMS, the PoC Server SHALL use 3GPP/3GPP2 IMS Session establishment mechanisms according to rules and procedures of [3GPP TS 24.229] / [3GPP2 X.S0013.4] with the clarifications given in this subclause.

# 7.3.2 Requests terminated by the served PoC User

## 7.3.2a Backward compatibility

When PoC Server performing Participating PoC Function in the terminating PoC Network sends a SIP request towards the terminating PoC Clients, the PoC Server SHALL perform the actions according to the [OMA-PoC-1-CP] "*Requests terminated by the served PoC User*", if the User-Agent header received from the terminating PoC Client, when setting the PoC Service Settings, indicates the support only to the PoC 1 specifications.

The PoC Server performing Participating PoC Function SHALL indicate in the Server header the version supported by the Invited PoC Client, when sending SIP responses back to the PoC Server performing Controlling PoC Function.

When the SIP/IP Core corresponds with 3GPP/3GPP2 IMS, the PoC Server SHALL use 3GPP/3GPP2 IMS mechanisms according to rules and procedures of [3GPP TS 24.229] / [3GPP2 X.S0013.4] with the clarifications given in this subclause.

### 7.3.2.1 General

NOTE 1: This subclause provides common procedures for other subclauses and is not meant to be applied unless referenced.

The PoC Server SHALL generate an initial SIP INVITE request according to rules and procedures of [RFC3261] with the clarifications in this subclause.

The PoC Server

- 1. SHALL include value 'id' in a Privacy header according to rules and procedures of [RFC3325] if anonymity is requested with the Privacy header containing the tag 'id';
- 2. SHALL include an Accept-Contact header with
  - a) the PoC feature tag '+g.poc.talkburst' with 'require' and 'explicit' parameters according to rules and procedures of [RFC3841]; and,
  - b) any other feature tag with the parameters received in the Accept-Contact header of the incoming SIP INVITE request from the Controlling PoC Function.
- 3. SHALL include a User-Agent header to indicate the PoC release version as specified in subclause E.4.1 "*Release version in User-agent and Server headers*";
- 4. SHOULD include the Session-Expires header in the INVITE according to rules and procedures of [RFC4028], "*Generating an Initial Session Refresh Request*". The "refresher" parameter SHALL be omitted.
- 5. SHALL include the option tag 'timer' in the Supported header;
- 6. SHALL include the option tag 'norefersub' in a Supported header;
- 7. SHOULD include the Allow header with the SIP methods supported in this SIP dialog according to rules and procedures of [RFC3261];
- 8. SHALL include a Contact header as follows:
  - a) a SIP URI constructed such that the PoC Server can also resolve it back to the original SIP URI provided in the SIP INVITE request by the Controlling PoC Function;
  - b) include the PoC feature tag '+g.poc.talkburst';
  - c) include the feature tag 'isfocus';
  - d) include the PoC feature tag '+g.poc.discretemedia', if included in the incoming SIP request;

e) include the Session Type uri-parameter provided in the SIP INVITE request by the Controlling PoC Function; and,

f) include any other uri-parameter provided in the Contact header of the incoming SIP INVITE request by the Controlling PoC Function.

- 9. SHALL include the Authenticated Originator's PoC Address, along with any possible uri-parameter, if received in the incoming SIP INVITE request in the outgoing SIP INVITE request;
- 10. SHALL include the Nick Name as specified in subclause 5.4 "Nick Name".

NOTE 2: The use of the option tag 'precondition', as specified in [RFC3312] and the option tag '100rel', as specified in [RFC3262] is not defined in the POC-1 reference point.

- 11. SHALL include the MIME message/sipfrag body from the received SIP request, if the MIME message/sipfrag body indicating the Inviting PoC Client compliant only to the PoC version 1.0 specification was included in the received SIP INVITE request and the regional and national regulations require that the Inviting PoC User is informed about recording before being recorded and the SIP INVITE request is being sent to the NW PoC Box;
- 12. SHALL include a Reject-Contact header the feature tags 'sip.automata' and 'sip.actor' with the value of 'principal' and 'sip.description' with the value "poc recording device" along with 'require' and 'explicit', if the MIME message/sipfrag body indicating the Inviting PoC Client compliant only to the PoC version 1.0 specification was included in the received SIP INVITE request and the regional and national regulations require that the Inviting PoC User is informed about recording before being recorded and the SIP INVITE request is being sent to the PoC Client;
- NOTE 3: The inclusion of the Reject-Contact header ensures that the Invited PoC Client cannot pass the PoC Session invitation to the collocated UE PoC Box.
- 13. SHALL include MIME bodies containing media content in the outgoing SIP INVITE request, if Included Media Content is supported by the PoC Server and if one or more MIME body containing media content are included in the

incoming SIP INVITE request and if at least one MIME body containing media content was not removed as specified in subclause 7.3.2.2 "*PoC Session invitation request*";

- 14. SHALL include the Subject header received in the incoming SIP INVITE request into the outgoing SIP INVITE request, if Text Content is supported by the PoC Server and if text content is included in Subject header;
- 15. SHALL include the Alert-Info header and the Call-Info header received in the incoming SIP INVITE request into the outgoing SIP INVITE request, if Referenced Media Content is support by the PoC Server and if a reference to media content is included in the Alert-Info header or in the Call-Info header or both; and,
- 16. SHALL include a Resource-Priority header according to rules and procedures of [RFC4412] that is identical to the one in the incoming SIP INVITE request, if the PoC Server supports 'Official Government Use' QoE Profile and if a Resource-Priority header is included in the received SIP INVITE.

When sending a SIP provisional responses other than the SIP 100 "Trying" response to the SIP INVITE request, the PoC Server:

- 1. SHALL generate the SIP provisional response according to rules and procedures of [RFC3261];
- 2. SHALL include a Server header with the PoC release version as specified in subclause E.4.1 "*Release version in User-agent and Server headers*".
- 3. SHOULD include the Allow header with the SIP methods supported in this SIP dialog according to rules and procedures of [RFC3261], if not previously sent in a provisional response for this dialog;
- 4. SHALL include a Contact header with a SIP URI identifying this PoC Server and the PoC feature tag '+g.poc.talkburst' if not previously sent in a provisional response for this dialog;
- 5. SHALL include into the Contact header the feature tag '+g.poc.discretemedia', if included in the Contact header of the incoming received SIP response;
- 6. SHALL copy into the Contact header the feature tags '+g.poc.dispatcher', 'sip.automata', 'sip.actor', 'sip.description' with their corresponding value if any of these are included in the Contact header of incoming received SIP response;
- 7. SHALL include as the URI in the Authenticated Originator's PoC Address in the outgoing SIP provisional response either

a) the URI contained in the Authenticated Originator's PoC Address received in the incoming SIP provisional response in the case of an On-demand Session establishment; or

b) the URI stored from the Request-URI received in the incoming SIP INVITE request in the case of a Preestablished Session establishment.

- 8. SHALL include the Nick Name as specified in subclause 5.4 "Nick Name";
- 9. SHALL include value 'id' in the Privacy header according to rules and procedures of [RFC3325], if the privacy is requested by the Privacy header with the value 'id' in the incoming SIP provisional response in the case of an On-demand Session establishment, by the Privacy header with the value 'id' in the SIP INVITE request received during the Pre-established Session establishment for the PoC User in the case of a Pre-established Session, or by the Privacy PoC Service Settings with the value set to 'id' in the case of Automatic Answer Mode of On-demand Session;
- 10. SHALL include the value 'none' in the Privacy header according to rules and procedures of [RFC3325] if the Privacy PoC Service Settings is set to 'none' in the case of Automatic Answer Mode and an On-demand Session;

NOTE 4: If the Privacy PoC Service Settings is not set at all, the Privacy header is not included in the case of Automatic Answer Mode and an On-demand Session.

- 11. SHALL include the warning text set to '108 Media content in INVITE discarded' as specified in subclause 5.6 "*Warning header*", if at least one MIME body containing media content was removed as specified in subclause 7.3.2.2 "*PoC Session invitation request*" if not previously sent in a provisional response for this SIP dialog;
- 12. SHALL include the warning text set to '108 Media content in INVITE discarded' as specified in subclause 5.6 "Warning header", if the Subject header was removed as specified in subclause 7.3.2.2 "PoC Session invitation request" if not previously sent in a provisional response for this SIP dialog; and,
- 13. SHALL include the warning text set to '108 Media content in INVITE discarded' as specified in subclause 5.6 "*Warning header*", if the Alert-Info header or Call-Info header was removed as specified in subclause 7.3.2.2 "*PoC Session invitation request*" if not previously sent in a provisional response for this SIP dialog.

NOTE 5: A maximum of three Warning headers can be included, one for Included Media Content, one for Referenced Media Content and one for Text Content.

When sending a SIP 200 "OK" response to the SIP INVITE request the PoC Server

- 1. SHALL generate the SIP 200 "OK" response according to rules and procedures of [RFC3261] and [RFC3262];
- 2. SHALL include as the URI in the Authenticated Originator's PoC Address in the outgoing SIP 200 "OK" response either

a) the URI contained in the Authenticated Originator's PoC Address received in the incoming SIP 200 "OK" response in the case of an On-demand Session establishment; or

b) the URI stored from the Request-URI received in the incoming SIP INVITE request in the case of a Preestablished Session establishment.

- 3. SHALL include the Nick Name as specified in subclause 5.4 "Nick Name";
- 4. SHALL include value 'id' in the Privacy header according to rules and procedures of [RFC3325], if the privacy is requested either through a Privacy header with the value 'id' in the incoming SIP final response in the case of an Ondemand Session establishment, or in the SIP INVITE request received during the Pre-established Session establishment for the PoC User in the case of a Pre-established Session;
- 5. SHALL include the option tag 'timer' in the Require header;
- 6. SHALL include the Session-Expires header in the SIP 200 "OK" before sending the response towards the PoC Server performing the Controlling PoC Function according to rules and procedures of [RFC4028], "UAS Behavior". The "refresher" parameter in the Session-Expires header SHALL be set to 'uas';
- 7. SHALL start the SIP Session timer according to rules and procedures of [RFC4028];
- 8. SHOULD include the Allow header with the SIP methods supported in this dialog according to rules and procedures of [RFC3261], if not previously sent in a provisional response for this dialog;
- 9. SHALL include the Server header with the PoC release version as specified in subclause E.4.1 "*Release version in User-agent and Server headers*" if not previously sent in a provisional response for this dialog;
- 10. SHALL include a Contact header with a SIP URI identifying this PoC Server and the PoC feature tag '+g.poc.talkburst';
- 11. SHALL include into the Contact header the feature tag '+g.poc.discretemedia', if included in the Contact header of the incoming received SIP response;
- 12. SHALL include the Contact header the feature tags '+g.poc.dispatcher', 'sip.automata', 'sip.actor', 'sip.description' with their corresponding value if any of these are included in the Contact header of the incoming received SIP response;
- 13. SHALL include the warning text set to '108 Media content in INVITE discarded' as specified in subclause 5.6 *"Warning header"*, if at least one MIME body containing media content was removed as specified in subclause 7.3.2.2 *"PoC Session invitation request"*;
- 14. SHALL include the warning text set to '108 Media content in INVITE discarded' as specified in subclause 5.6 *"Warning header"*, if the Subject header was removed as specified in subclause 7.3.2.2 *"PoC Session invitation request"*;
- 15. SHALL include the warning text set to '108 Media content in INVITE discarded' as specified in subclause 5.6 *"Warning header"*, if the Alert-Info header or Call-Info header was removed as specified in subclause 7.3.2.2 "*PoC Session invitation request*";
- NOTE 6: A maximum of three Warning headers can be included, one for Included Media Content, one for Referenced Media Content and one for Text Content.
- 16. SHALL insert the uri-parameter "b2bua" to the URI of the PoC Server in the Contact header of the SIP response to the initial SIP request as specified in E.5.3 "*Back to back UA uri-parameter*", if the PoC Server performing Participating PoC Function indicates according to local policy to the Controlling PoC Function, that it acts as a B2BUA and stays on the Media path, and,
- 17. SHALL include the Accept-Language header with value received

a) in the received SIP 200 "OK" response, if the On-demand Session is used to initiate the PoC Session and the Accept-Language is included in the received SIP 200 "OK" response; or

b) in the SIP INVITE request initiating the Pre-established Session, if the Pre-established Session is used to initiate the PoC Session and the Accept-Language was included in the SIP INVITE request initiating the Pre-established Session;

When the SIP/IP Core corresponds with 3GPP/3GPP2 IMS, the PoC Server SHALL use 3GPP/3GPP2 IMS Session mechanisms according to rules and procedures of [3GPP TS 24.229] / [3GPP2 X.S0013.4] with the clarifications given in this subclause.

### 7.3.2.1a SDP offer generation

The SDP offer is generated based on the received SDP offer. The PoC Server SHALL offer the same or a subset based on local policy of the Media Streams and the connected Media-floor Control Entities as included in the received SDP offer.

When composing an SDP offer according to rules and procedures of [RFC3264] and [RFC4566] the PoC Server:

- 1. SHALL set the IP address of the PoC Server for each offered Media Stream from the list contained in the received SDP offer and for each offered Media-floor Control Entity from the list contained in the received SDP offer;
- 2. SHALL include the media-level section for each offered Media Stream from the list contained in the received SDP offer consisting of:

a) the port number for the Media Stream selected as specified in [OMA-PoC-UP] "Port numbers";

b) the codec(s) and Media Parameters selected by the PoC Server from the list contained in the received SDP offer; and optionally the codec(s) and Media Parameters, which can be transcoded by the PoC Server to a codec contained in the received SDP offer, if transcoding is supported by the PoC Server;

NOTE 1: The Media Parameters of the Discrete Media are specified in [OMA\_IM\_TS\_Endorsement].

c) the "a=label" attribute with a unique value as specified in [RFC4574], if the Media Stream is to be connected to a Media-floor Control Entity except when only PoC Speech with Talk Burst Control Protocol as specified in [OMA-POC-1-UP] is offered;

d) the "i=" field set to "speech" as specified in subclause 5.10 "*PoC Speech*" when PoC Speech with MBCP is offered;

NOTE 2: PoC Speech Media exists at most once in the SDP offer.

e) the IP address of the PoC Server and port number to be used for RTCP at the PoC Server selected as specified in [OMA-PoC-UP] "*Port numbers*", according to rules and procedures of [RFC3605], if the Media stream uses the RTCP protocol and other than the default IP address or port number specified by the [RFC3550] is to be used; and,

f) include the "a=setup" attribute with the value "actpass" according to rules and procedures of [RFC4145] if the Media Type is "message" if the PoC Server is not sure if the PoC Client is behind NAT or not.

- 3. SHALL include the media-level section of each offered Media-floor Control Entity from the list contained in the received SDP offer, if any Media-floor Control Entity is offered:

a) the format list field for the Media-floor Control Entity set to "TBCP";

b) the Media-floor Control Entity parameters selected by the PoC Server from the received SDP offer;

c) the port number for Media-floor Control Entity selected as specified in [OMA-PoC-UP] "Port numbers";

d) the "a=floorid:0 mstrm" attribute with value(s) referencing the Media as specified in [RFC4583] intended to be connected to the Media-floor Control Entity except when only PoC Speech with Talk Burst Control Protocol as specified in [OMA-POC-1-UP] is offered; and,

e) optionally TBCP MIME parameters in the received SDP offer as specified in E.3 "SDP Extensions", TBCP MIME parameter "multimedia=1" is included, unless only PoC Speech with Talk Burst Control Protocol as specified in [OMA-POC-1-UP] is offered.

- 4. SHALL mark as rejected according to rules and procedures of [RFC3264] the Media-floor Control Entity and all the Media Stream bound to the rejected Media-floor Control Entity, if the Media-floor Control Entity is rejected;
- 5. SHALL mark the Media Stream as rejected according to rules and procedures of [RFC3264], if the Media Stream is rejected;.

- 6. SHALL include the received QoE Profile attribute as specified in subclause E.3.2 "*QoE Profile*", if QoE Profile are enabled and if a QoE Profile attribute is present in the received SDP offer.

When composing an SDP offer, the PoC Server:

- 1. SHALL bind the media-level section that identifies PoC Speech to Media-floor Control Entity as in the received SDP offer, if PoC Speech is offered;
- 2. SHALL bind the media-level section that identifies Video to Media-floor Control Entity as in the received SDP offer, if Video is offered;
- 3. SHALL bind the media-level section that identifies Audio to Media-floor Control Entity as in the received SDP offer, if Audio is offered; and,
- 4. SHALL bind the media-level section that identifies Discrete Media to Media-floor Control Entity as in received SDP offer, if Discrete Media is offered and bound to the Media-floor Control Entity.

When the SIP/IP Core corresponds with 3GPP/3GPP2 IMS, the PoC Server SHALL use 3GPP/3GPP2 IMS mechanisms according to rules and procedures of [3GPP TS 24.229] / [3GPP2 X.S0013.4] with the clarifications given in this subclause.

#### 7.3.2.1b SDP answer generation in case of On-demand session

When composing an SDP answer according to rules and procedures of [RFC3264] and [RFC4566] the PoC Server:

- 1. SHALL set the IP address of the PoC Server for each accepted Media Stream from the list contained in the received SDP offer and for each accepted Media-floor Control Entity from the list contained in the received SDP offer;
- 2. SHALL include the media-level section for each accepted Media Stream from the list contained in the received SDP offer consisting of:

a) the port number for the Media Stream selected as specified in [OMA-PoC-UP] "Port numbers";

b) the codec(s) and Media Parameters selected by the PoC Server from the list contained in the received SDP offer, optionally reduced based on the SDP answer received in SIP 200 "OK" response from the Invited PoC Client;

- NOTE 1: The Media Parameters of the Discrete Media are defined in [OMA\_IM\_TS\_Endorsement].
- NOTE 2: If transcoding is supported and codec(s) and Media Parameters other than those contained in the received SDP offer have been offered in the SDP of the SIP INVITE request sent to Invited PoC Client(s), the SDP answer in the SIP 200 "OK" response towards Controlling PoC Function may be different from the SDP answer received in SIP 200 "OK" response from the Invited PoC Client(s);

c) the "a=label" attribute with a unique value as specified in [RFC4574], if the Media Stream is to be connected to a Media-floor Control Entity except when only PoC Speech with Talk Burst Control Protocol as specified in [OMA-POC-1-UP] is accepted;

d) the IP address of the PoC Server and port number to be used for RTCP selected as specified in [OMA-PoC-UP] "*Port numbers*", according to rules and procedures of [RFC3605], if the Media Stream uses the RTCP protocol and other than the default IP address or port number specified by the [RFC3550] is to be used;

e) the "a=upcc:0" attribute as specified by [RFC3108], if the PoC Server supports the PoC Media Traffic Optimisation, the Participant did not put the PoC Session on hold and the media-level section offers a Continuous Media; and,

f) the "a=sendonly" attribute according to rules and procedures of [RFC4566], if the PoC Server supports the PoC Media Traffic Optimisation, the Participant did not put the PoC Session on hold, the media-level section offers a Continuous Media, the "a=upcc:0" attribute is offered for the Media Stream in the received SDP offer and the RTP Session of the SIP Session of the other Participant is selected for the Media transmission between the PoC Server and the PoC Server performing the Controlling PoC Function.

- 3. SHALL include for any Media-floor Control Entity, that is offered in the SDP offer from the PoC Server and accepted in the SDP answer by PoC Client, the media-level section of each offered Media-floor Control Entity consisting of:

a) the format list field for the Media-floor Control Entity set to "TBCP";

b) the Media-floor Control Entity parameters selected by the PoC Server from those contained in the SDP answer from the Invited PoC Client;

c) the port number for Media-floor Control Entity selected as specified in [OMA-PoC-UP] "Port numbers";

d) the "a=floorid:0 mstrm" attribute with value(s) referencing the Media Stream as specified in [RFC4583] intended to be connected the Media-floor Control Entity except when only PoC Speech with Talk Burst Control Protocol as specified in [OMA-POC-1-UP] is accepted; and,

e) optionally TBCP MIME parameters in the received SDP answer as specified in E.3 "*SDP Extensions*" including if needed the TBCP MIME parameter "multimedia" with the appropriated value as specified in E.3 "*SDP Extensions*".

- 4. SHALL mark as rejected according to rules and procedures of [RFC3264] the Media-floor Control Entity and all the Media Streams bound to the rejected Media-floor Control Entity, if a Media-floor Control Entity is rejected;
- 5. SHALL mark the Media Stream as rejected according to rules and procedures of [RFC3264], if the Media Stream is rejected; and,
- 6. SHALL include the received QoE Profile attribute as specified in subclause E.3.2 "*QoE Profile*", if QoE Profile are enabled and if a QoE Profile attribute is present in the received SDP answer.

When composing an SDP answer, the PoC Server:

- 1. SHALL bind the media-level section that identifies PoC Speech to the corresponding Media-floor Control Entity as in the received SDP offer, if PoC Speech is accepted;
- 2. SHALL bind the media-level section that identifies Video to the corresponding Media-floor Control Entity as in the received SDP offer, if Video is accepted;
- 3. SHALL bind the media-level section that identifies Audio to the corresponding Media-floor Control Entity as in the received SDP offer, if Audio is accepted; and,
- 4. SHALL bind the media-level section that identifies Discrete Media to the corresponding Media-floor Control Entity as in the received SDP offer, if Discrete Media is accepted and bound to the Media-floor Control Entity.

When the SIP/IP Core corresponds with 3GPP/3GPP2 IMS, the PoC Server SHALL use 3GPP/3GPP2 IMS mechanisms according to rules and procedures of [3GPP TS 24.229] / [3GPP2 X.S0013.4] with the clarifications given in this subclause.

#### 7.3.2.1c SDP answer generation in case of Pre-established Session

When composing an SDP answer according to rules and procedures of [RFC3264] and [RFC4566] the PoC Server:

- SHALL set the IP address of the PoC Server for each accepted Media Stream from the list contained in the received SDP offer, which was also negotiated in Pre-established Session establishment as specified subclause 7.3.1.2 "Pre-established Session";
- 2. SHALL set the IP address of the PoC Server for each accepted Media-floor Control Entity from the list contained in the received SDP offer, which was also negotiated in Pre-established Session establishment as specified subclause 7.3.1.2 "*Pre-established Session*";
- 3. SHALL include the media-level section for each accepted Media Stream from the list contained in the received SDP offer, which was also negotiated in Pre-established Session establishment as specified subclause 7.3.1.2 "*Pre-established Session*", consisting of:

a) the port number for the Media Stream selected as specified in [OMA-PoC-UP] "Port numbers";

b) the codec(s) and Media Parameters selected by the PoC Server from the list contained in the received SDP offer, reduced based on the Media Parameters negotiated in Pre-established Session establishment as specified subclause 7.3.1.2 "*Pre-established Session*"; optionally also including the codec(s) and Media Parameters, which can be transcoded by the PoC Server to a codec contained in Media Parameters negotiated in Pre-established Session establishment as specified subclause 7.3.1.2 "*Pre-established Session*"; optionally also including the codec(s) and Media Parameters, which can be transcoded by the PoC Server to a codec contained in Media Parameters negotiated in Pre-established Session establishment as specified subclause 7.3.1.2 "*Pre-established Session*";

NOTE 1: The Media Parameters of the Discrete Media are defined in [OMA\_IM\_TS\_Endorsement].

c) the "a=label" attribute with a unique value as specified in [RFC4574], if the Media Stream is to be connected to a Media-floor Control Entity except when only PoC Speech with Talk Burst Control Protocol as specified in [OMA-POC-1-UP] is accepted;

d) the "i=" field set to "speech" as specified in subclause 5.10 "*PoC Speech*" when PoC Speech with MBCP is offered.

NOTE 2: PoC Speech Media exists at most once in the SDP offer.

e) the IP address of the PoC Server and port number to be used for RTCP selected as specified in [OMA-PoC-UP] "*Port numbers*", according to rules and procedures of [RFC3605], if the Media Stream uses the RTCP protocol and other than the default IP address or port number specified by the [RFC3550] is to be used;

f) the "a=upcc:0" attribute as specified in [RFC3108], if the PoC Server supports the PoC Media Traffic Optimisation, the Participant did not put the PoC Session on hold and the media-level section offers a Continuous Media; and,

g) the "a=sendonly" attribute according to rules and procedures of [RFC4566], if the PoC Server supports the PoC Media Traffic Optimisation, the Participant did not put the PoC Session on hold, the media-level section offers a Continuous Media, the "a=upcc:0" attribute is offered for the Media Stream in the received SDP offer and the RTP Session of the SIP Session of the other Participant is selected for the Media transmission between the PoC Server and the PoC Server performing the Controlling PoC Function.

- 4. SHALL include for any Media-floor Control Entity, that is offered in the SDP offer from the PoC Server and accepted in the SDP answer by PoC Client, the media-level section of each offered Media-floor Control Entity consisting of:

a) the format list field for the Media-floor Control Entity set to "TBCP";

b) the Media-floor Control Entity parameters contained in the received SDP offer, restricted to Media-floor Control Entity parameters negotiated during the Pre-established Session establishment as specified in the subclause 7.3.1.2 "*Pre-established Session*";

c) the port number for Media-floor Control Entity selected as specified in [OMA-PoC-UP] "Port numbers";

d) the "a=floorid:0 mstrm" attribute with value(s) referencing the Media Stream as specified in [RFC4583] intended to be connected the Media-floor Control Entity except when only PoC Speech with Talk Burst Control Protocol is accepted; and,

e) optionally TBCP MIME parameters in the received SDP answer as specified in E.3 "*SDP Extensions*", including if needed the TBCP MIME parameter "multimedia" with the appropriated value as specified in E.3 "*SDP Extensions*".

- 5. SHALL mark as rejected according to rules and procedures of [RFC3264] the Media-floor Control Entity and all the Media Stream bound to the rejected Media-floor Control Entity, if the Media-floor Control Entity is rejected:
- 6. SHALL mark the Media Stream as rejected according to rules and procedures of [RFC3264], if the Media Stream is rejected; and,
- 7. SHALL include a QoE Profile attribute, as specified in subclause E.3.2 "*QoE Profile*", with the same value as the QoE Profile assigned to the Pre-established Session, if QoE Profiles are enabled.

When composing an SDP answer, the PoC Server:

- 1. SHALL bind the media-level section that identifies PoC Speech to the corresponding Media-floor Control Entity as in the received SDP offer, if PoC Speech is accepted;
- 2. SHALL bind the media-level section that identifies Video to the corresponding Media-floor Control Entity as in the received SDP offer, if Video is accepted;
- 3. SHALL bind the media-level section that identifies Audio to the corresponding Media-floor Control Entity as in the received SDP offer, if Audio is accepted; and,
- 4. SHALL bind the media-level section that identifies Discrete Media to the corresponding Media-floor Control Entity as in the received SDP offer, if Discrete Media is accepted and bound to the Media-floor Control Entity.

When the SIP/IP Core corresponds with 3GPP/3GPP2 IMS, the PoC Server SHALL use 3GPP/3GPP2 IMS mechanisms according to rules and procedures of [3GPP TS 24.229] / [3GPP2 X.S0013.4] with the clarifications given in this subclause.

### 7.3.2.2 PoC Session invitation request

Upon receiving an initial SIP INVITE request that includes a PoC Address in the Request-URI the PoC Server:

- 1. MAY reject the SIP INVITE request with a SIP 503 "Service Unavailable" response depending on the value of the requested QoE Profile if QoE Profiles are enabled, the PoC Server is acting as a B2BUA and a risk of congestion exists as specified in [OMA-PoC-UP] "*Procedures at the PoC Server performing the Participating PoC Function*". The PoC Server MAY include a Retry-After header to the 503 "Service Unavailable" response as specified in [RFC3261];
- NOTE 1: The PoC Client is allowed to re-attempt the PoC Session establishment after the time defined by the Retry-After header.
- 2. SHALL check the presence of the 'isfocus' feature parameter in the URI of the Contact header and if it is not present then the PoC Server SHALL reject the request with a SIP 403 "Forbidden" response with the warning text set to '106 Isfocus not assigned' as specified in subclause 5.6 *"Warning header"*. Otherwise continuing the rest of the steps;
- 3. SHALL check if the URI Usage Type uri-parameter is included in the Request-URI and if it is included with a value different from "uriusage=user" the PoC Server performing the Controlling PoC Function SHALL return a SIP 403 "Forbidden" response according to the rules and procedures of [RFC3261] with the warning text set to '130 Conflicting URI: <URI>>' as specified in subclause 5.6 "*Warning header*". Otherwise, continue with the rest of the steps;
- 4. SHALL check the Invited PoC User's PoC Service Settings associated to the PoC Address received in the Request-URI. If the PoC Service Settings have not been received from the PoC Client yet or if PoC Service Settings expiration timer has expired, the PoC Server SHALL respond with a SIP 480 "Temporarily Unavailable" response. Otherwise continue with the rest of the steps;
- 5. SHALL check if the Authenticated Originator's PoC Address and the URI of Referred-By header in the initial SIP INVITE request is not 'true' in the <allow-reject-invite> action associated to the Invited PoC User indicated by the Request-URI as described in [OMA-PoC-Document-Mgmt]. If at least one of them is 'true' then the PoC Server SHALL respond with a SIP 403 "Forbidden" response with the warning text set to '121 Function not allowed due to <detailed reason>' as specified in subclause 5.6 "*Warning header*". Otherwise continue with the rest of the steps;
- 6. SHALL, in case privacy is requested, check if the value associated to the <allow-anonymity> element as described in [OMA-PoC-Document-Mgmt] is not 'false'. If it is 'false', the PoC Server SHALL respond with a SIP 433 "Anonymity Disallowed" response as specified in [draft-ietf-sip-acr-code]. Otherwise continue with the rest of the steps;
- 7. SHALL check the Invited PoC User's Incoming PoC Session Barring setting associated to the PoC Address
  received in the Request-URI. If the Incoming PoC Session Barring is activated the PoC Server SHALL respond with
  a SIP 480 "Temporarily Unavailable" response and do not continue the rest of the steps if PoC Box functionality is
  not supported by PoC Server or the PoC User does not have a valid subscription to the NW PoC Box service;
- 8. SHALL check the total size of text content in the Subject header, if Included Text Content is supported by the PoC Server and if Subject header is included, and if the total size exceeds a configurable max size remove the text content;
- 9. SHALL perform the following actions, if Included Media Content is supported by the PoC Server and if media content is included in one or more MIME body:

a) check the PoC Service Setting for Included Media Content in a Request Support and if set to 'false' or not set at all and if at least one Media Type is not allowed according to local policy, either

i. send a SIP 415 "Unsupported Media Type". The SIP 415 "Unsupported Media Type" response SHALL include:

1) the Accept header with the acceptable Media-Types that the PoC Server would accept according to rules and procedures of [RFC3261]; or,

2) the Accept-Encoding header with the encoding formats that the PoC Server would accept according to rules and procedures of [RFC3261]; or,

3) both.

and do not continue with the rest of the steps; or,

ii. remove all MIME bodies containing not allowed Media Types and continue with the rest of the steps.

b) check the total size of all MIME bodies containing media content and if the total size exceeds a configurable max size, based on a Service Provider Policy either,

i. send a SIP 413 "Request Entity Too Large" response and do not continue with the rest of the steps; or,

- ii. remove all MIME bodies containing media content and continue with the rest of the steps.
- 10. MAY remove the Subject header;
- 11. MAY remove the Alert-Info or the Call-Info header or both;
- NOTE 2: The reason for removing the Alert-Info header or the Call-Info header or both may be a local policy in the PoC Server or Referenced Media Content in a Request Support with value 'false'.
- 12. SHALL perform actions to authorize a QoE Profile attribute included in the received SDP offer, as specified in subclause 5.8 "*QoE Profiles*", if QoE Profiles are enabled and a QoE Profile attribute is included and marked as mandatory in the received SDP offer, as specified in subclause E.3.2 "*QoE Profile*". If the requested QoE Profile cannot be authorized, the PoC Server SHALL respond with a SIP 403 "Forbidden" response with the warning text set to '115 <RequestedQoE> QoE Profile not authorized' as specified in subclause 5.6 "*Warning header*". Otherwise, continue with the rest of the steps;
- NOTE 3: 'Official Government Use' QoE Profile is automatically authorized at the terminating PoC Server to the Invited PoC Client, if the PoC Server supports this QoE Profile.
- 13. SHALL determine whether to route the SIP INVITE request to a PoC Box as specified in subclause 7.3.2.2.5.1 "*Determination of routing to a PoC Box upon an incoming invitation*" if the PoC Server supports PoC Box functionality;
- 14. SHALL route the request to a NW PoC as specified in subclause 7.3.2.2.5.3 "*Forward invitations to a NW PoC Box*" if it was determined to route the invitation to a NW PoC Box and not continue with the rest of the steps;
- 15. SHALL route the request to a UE PoC as specified in subclause 7.3.2.2.5.4 "*Forward invitations to a UE PoC Box*" if it was determined to route the invitation to a UE PoC Box and not continue with the rest of the steps; and
- 16. SHALL, if the PoC Server supports 'Official Government Use' QoE Profile and acts as a B2BUA, check if the SIP INVITE request includes a Resource-Priority header according to rules and procedures of [RFC4412], and if so, check whether the PoC Client has an existing PoC Session, but does not support Simultaneous PoC Sessions. If true, and if the incoming PoC Session has a higher PoC Session Precedence than the currently existing PoC Session, and if in accordance with Service Provider Policy, the PoC Server SHALL release the PoC Session, as specified in subclause 7.3.2.10 "PoC Server Releases a PoC Session". Then skip to step 18;
- 17. SHALL, if the PoC Server supports 'Official Government Use' QoE Profile and acts as a B2BUA, check if the SIP INVITE request includes a Resource-Priority header according to rules and procedures of [RFC4412], and if so, check whether the PoC Client has an existing locked PoC Session and supports Simultaneous PoC Sessions. If true, and if the incoming PoC Session has a higher PoC Session Precedence than the locked PoC Session, then if in accordance with Service Provider Policy, the PoC Server SHALL release the locked PoC Session, as specified in subclause 7.3.2.10 "PoC Server Releases a PoC Session"; Then skip to step 18;
- 18. SHALL, if the PoC Server supports 'Official Government Use' QoE Profile and acts as a B2BUA, check if the SIP INVITE request includes a Resource-Priority header according to rules and procedures of [RFC4412], and if so, check whether the PoC Client supports Simultaneous PoC Sessions and has reached the maximum number of PoC Sessions permitted. If true, and if the incoming request has a higher PoC Session Precedence than the lowest currently established PoC Session, and if in accordance with Service Provider Policy, the PoC Server SHALL release the PoC Session of lowest PoC Session Precedence, as specified in subclause 7.3.2.10 "PoC Server Releases a PoC Session".
- 19. SHALL authorize whether the Authenticated Originator's PoC Address in the SIP INVITE request is allowed by the action <allow-manual-answer-override> as specified in [PoC-Document-Mgmt], if a Priv-Answer-Mode header with the value 'Auto' is present in the incoming SIP INVITE request and if not authorized or if manual answer override is not supported the PoC Server SHALL return a SIP 403 "Forbidden" response with the warning text set to '121 Function not allowed due to <detailed reason>' as specified in subclause 5.6 "Warning header". Otherwise continue with the rest of the steps;
- 20. SHALL perform the actions specified in subclause 7.3.2.2a "Automatic-answer", if:
  - a) the received SIP INVITE request contained a Priv-Answer-Mode header with the value set to 'Auto', or
  - b) all the following applies:

i. the Authenticated Originator's PoC Address in the SIP INVITE request is 'true' by the <allow-autoanswermode> action associated to the Invited PoC User as described in [OMA-PoC-Document-Mgmt];

ii. the result of the <allow-auto-answermode> action for each offered Media Stream is 'true' according to the <media> condition of the Invited PoC User's User Access Policy as described in [XDM\_Shared\_Policy];

iii. the Answer Mode Indication setting in the PoC Service Settings of the Invited PoC User is set to Automatic Answer;

iv. the received SIP INVITE request did not contain an Answer-Mode header with the value set to 'Manual;Require'; and,

v. the PoC Server does not have already a PoC Session with the PoC Client.

Otherwise, continue with the rest of the step; and,

21. SHALL perform the actions specified in subclause 7.3.2.2b "Manual-answer"

When the SIP/IP Core corresponds with 3GPP/3GPP2 IMS, the PoC Server SHALL use 3GPP/3GPP2 IMS Session establishment mechanisms according to rules and procedures of [TS24.229] / [3GPP2 X.S0013.4] with the clarifications given in this subclause.

#### 7.3.2.2a Automatic-answer

Upon receiving an initial SIP INVITE request for which the Automatic Answer Mode is selected, the PoC Server:

- 1. SHALL perform the actions specified in subclause 7.3.2.2.2 "*Automatic answer using the Pre-established Session*" using an existing Pre-established Session, if
  - a) the Invited PoC Client has one or more Pre-established Sessions without an associated PoC Session;
  - b) either of the following is satisfied:

i. the incoming SIP INVITE request includes Contact header with the PoC Discrete Media feature tag '+g.poc.discretemedia' and the invited PoC Client included the PoC Discrete Media feature tag

- '+g.poc.discretemedia' in Contact header of the existing Pre-established Session; or,
- ii. the incoming SIP INVITE request does not include Contact header with the PoC Discrete Media feature tag '+g.poc.discretemedia';

and,

c) the offered Media Streams and the offered Media-floor Control Entities are same or subset of those in the existing Pre-established Session.

i. the Media-floor Control Entity binding of each offered Media Stream is the same as the Media-floor Control Entity binding of the Media Stream of the same Media Type in the existing Pre-established Session; and,

ii. the codecs, Media formats and Media Parameters of each offered Media Stream are compliant with the codecs, Media formats and Media Parameters of the Media Stream of the same Media Type in the existing Pre-established Session.

Otherwise, continue with the rest of the steps; and,

2. SHALL perform the actions specified in subclause 7.3.2.2.1 "Automatic answer Using On-demand Session".

When the SIP/IP Core corresponds with 3GPP/3GPP2 IMS, the PoC Server SHALL use 3GPP/3GPP2 IMS Session establishment mechanisms according to rules and procedures of [TS24.229] / [3GPP2 X.S0013.4] with the clarifications given in this subclause.

#### 7.3.2.2b Manual-answer

Upon receiving an initial SIP INVITE request for which the Manual Answer Mode is selected, the PoC Server:

- 1. SHALL perform the actions specified in subclause 7.3.2.2.4 "*Manual answer Using Pre-established Session*" using an existing Pre-established Session, if

a) the Invited PoC Client has one or more Pre-established Sessions without an associated PoC Session;b) either of the following is satisfied:

i. the incoming SIP INVITE request includes Contact header with the PoC Discrete Media feature tag '+g.poc.discretemedia' and the invited PoC Client included the PoC Discrete Media feature tag '+g.poc.discretemedia' in Contact header of the existing Pre-established Session; or,

ii. the incoming SIP INVITE request does not include Contact header with the PoC Discrete Media feature tag '+g.poc.discretemedia';

and,

c) the offered Media Streams and the offered Media-floor Control Entities are same or subset of those in the existing Pre-established Session.

i. the Media-floor Control Entity binding of each offered Media Stream is the same as the Media-floor Control Entity binding of the Media Stream of the same Media Type in the existing Pre-established Session.

d) the PoC Server and the Invited PoC Client support Manual Answer Mode using the Pre-established Sessions.

Otherwise, continue with the rest of the steps; and,

2. SHALL perform the actions specified in subclause 7.3.2.2.3 "Manual answer Using On-demand Session".

When the SIP/IP Core corresponds with 3GPP/3GPP2 IMS, the PoC Server SHALL use 3GPP/3GPP2 IMS Session establishment mechanisms according to rules and procedures of [TS24.229] / [3GPP2 X.S0013.4] with the clarifications given in this subclause.

#### 7.3.2.2.1 Automatic-answer using On-demand Session

The PoC Server SHALL act as B2BUA.

NOTE 1: In this version the PoC Server acts as B2BUA.

The PoC Server:

- 1. SHALL generate a SIP 183 "Session Progress" response to the SIP INVITE request as specified in subclause 7.3.2.1 "General" and according to rules and procedures of [RFC3261] and [RFC3262];
- 2. MAY include a Require header set to '100rel' according to rules and procedures of [RFC3262];
- 3. SHALL include the P-Answer-State header set to "Unconfirmed"; and,
- 4. SHALL send the SIP 183 "Session Progress" response towards the PoC Server performing the Controlling PoC Function according to rules and procedures of SIP/IP Core.
- 5. SHALL generate a SIP INVITE request as specified in subclause 7.3.2.1 "General";
- 6. SHALL set the Request-URI to the PoC Address of the PoC User to be invited;
- 7. SHALL include a Priv-Answer-Mode header with the value 'Auto', if the received SIP INVITE request contained a Priv-Answer-Mode header with the value set to 'Auto';
- 8. SHALL include an Answer-Mode header with the value set to 'Auto', if the received SIP INVITE request did not contain a Priv-Answer-Mode header;
- 9. SHALL include in the SIP INVITE request a MIME SDP body as an SDP offer based on the SDP offer in the received SIP INVITE request as specified in the subclause 7.3.2.1a "SDP offer generation";
- 10. SHALL, in the establishment of an Ad-hoc PoC Group Session and 1-1 PoC session, and if the invited parties identity information feature is supported by PoC Service Provider's policy and Invited Parties Identity Information Mode setting is set to 'true';

a) include in the SIP INVITE request the MIME resource-lists body according to rules and procedures of [draft-URI-list]; and;

b) perform procedures of [draft-URI-list-capacity] including the addition of the "count" attribute, relying on the "copyControl" and the "anonymize" attribute values in the list;

NOTE 2: If Invited Parties Identity Information Mode setting is set to 'false' or not available in the PoC Server, the PoC Server does not include the identity information in the SIP INVITE request. The URIs without both the "copyControl" and the "anonymize" attributes are interpreted as their "anonymize" attribute value has been set to 'true'.

NOTE 3: The "copyControl" value is not required to be presented to the PoC Users.

- 11. SHALL include the Referred-By header from the incoming SIP request if anonymity is not requested by the value 'id' in the Privacy header; and,
- 12. SHALL send the SIP INVITE request towards the PoC Client according to rules and procedures of the SIP /IP Core.

Upon receiving a SIP 200 "OK" response to the SIP INVITE, the PoC Server:

1. SHALL perform actions to authorize the requested Local QoE Profile, as specified in subclause 5.8 "*QoE Profiles*", if QoE Profiles are enabled and a QoE Profile attribute is included in the received SDP answer. If the requested Local QoE Profile is authorized, the PoC Server SHALL assign and cache the requested Local QoE Profile as the Local QoE Profile for PoC User in the PoC Session and continue with step2. If the QoE Profile is not authorized, the PoC Server:

a) SHALL respond with a SIP 403 "Forbidden" response with the warning text set to '115 <RequestedQoE> QoE Profile not authorized' as specified in subclause 5.6 "*Warning header*";

b) SHALL generate a SIP BYE request according to rules and procedures of [RFC3261]; and,

c) SHALL send the SIP BYE request towards the Invited PoC Client according to rules and procedures of the SIP/IP Core, and do not continue with the rest of steps;

- 2. Depending, according to rules and procedures of [RFC3261] and [RFC3262], on if the SIP 183 "Session Progress" was sent reliable or not as follows:

a) SHALL send the SIP 200 "OK" response immediately, if the SIP 183 "Session Progress" was sent unreliable (since the PoC Server does not have to wait for a SIP PRACK request); and,

b) SHALL send the SIP 200 "OK" according to rules and procedures of [RFC3262] and [RFC3261], if the SIP 183 "Session Progress" was sent reliable.

If the SIP INVITE transaction times out, and the PoC Server supports PoC Box functionality, the PoC Server SHALL determine whether to route the SIP INVITE request to a PoC Box as specified in subclause 7.3.2.2.5.2. "*Determination of routing to a NW PoC Box upon failure to receive a valid SIP 2xx response*".

Upon receiving a SIP PRACK request the PoC Server:

- 1. SHALL generate a SIP 200 "OK" response to the SIP PRACK request according to rules and procedures of [RFC3262] and [RFC3261]; and,
- 2. SHALL send the SIP 200 "OK" response towards the PoC Server performing the Controlling PoC Function according to the rules and procedures of SIP/IP Core.

Whenever the PoC Server sends the SIP 200 "OK" response the PoC Server:

- 1. SHALL generate a 200 "OK" response as described in the sub-clause 7.3.2.1 "General";
- 2. SHALL include in the SIP 200 "OK" response a MIME SDP body with an SDP answer based on the SDP answer in the received SIP 200 "OK" response as specified in 7.3.2.1b "SDP answer generation in case of On-demand session";
- 3. SHALL include in the Contact header the feature tag '+g.poc.fdcfo', as specified subclause E.2.4 "*FDCFO Proceed Feature Tag*", if the PoC Server supports the FDCFO Proceed feature, and the SIP 200 "OK" response from the PoC Client contains this feature tag;
- 4. SHALL include in the Contact header the feature tag '+g.poc.interworking, as specified subclause E.2.5.6 "*PoC Interworking Service*" if the PoC Server supports the PoC Interworking Service, and the SIP 200 "OK" response from the PoC Client contains this feature tag;
- 5. SHALL interact with the User Plane as specified in [OMA-PoC-UP] "Participating PoC Function procedures at PoC Session initialization", and,
- 6. SHALL send the SIP 200 "OK" response towards the PoC Server performing the Controlling PoC Function according to rules and procedures of SIP/IP Core;

The PoC Server SHALL forward any other SIP response that does not contain SDP along the signalling path to the originating network according to rules and procedures of SIP/IP Core.

When the SIP/IP Core corresponds with 3GPP/3GPP2 IMS, the PoC Server SHALL use 3GPP/3GPP2 IMS session establishment mechanisms according to rules and procedures of [TS24.229] / [3GPP2 X.S0013.4] with the clarifications given in this subclause.

#### 7.3.2.2.2 Automatic-answer using Pre-established Session

The PoC Server SHALL act as B2BUA.

The PoC Server:

- 1. SHALL validate that the Media Parameters are acceptable for the PoC Server and if not reject the request with a SIP 488 "Not Acceptable Here" response. Otherwise, continue with the rest of the steps;
- 2. SHALL check whether the incoming SIP INVITE request from the Controlling PoC Function includes an Accept-Contact header with the PoC Dispatcher feature tag '+g.poc.dispatcher' along with 'require' and 'explicit' parameters. If it is included and the PoC Client did not include the PoC Dispatcher feature tag '+g.poc.dispatcher' during the Preestablished Session establishment, as specified subclause 7.3.1.2 "*Pre-established Session*", the PoC Server SHALL reject the incoming SIP INVITE request with a SIP 480 "Temporarily Unavailable" response with the warning text set to '117 Client not supporting the PoC Dispatcher capability' as specified in subclause 5.6 "*Warning header*" and not continue with the rest of the steps;
- 3. SHALL generate a SIP 200 "OK" response to the SIP INVITE request as described in the subclause 7.3.2.1 *"General"*;
- 4. SHALL include in the SIP 200 "OK" response a MIME SDP body as an SDP answer as specified in the subclause 7.3.2.1c "SDP answer generation in case of Pre-established Session" based on the SDP negotiated during the Preestablished Session establishment as specified subclause 7.3.1.2 "Pre-established Session" and SDP offer received from the PoC Server in the SIP INVITE request;
- 5. SHALL include the P-Answer-State header set to "Unconfirmed";
- 6. SHALL include value 'id' in the Privacy header according to rules and procedures of [RFC3325], if the Invited PoC Client has requested privacy, when the Pre-established Session was established;
- 7. SHALL include the PoC Dispatcher feature tag '+g.poc.dispatcher' in the Contact header of the SIP 200 "OK" response if the incoming SIP INVITE request from the Controlling PoC Function included an Accept-Contact header with the PoC Dispatcher feature tag '+g.poc.dispatcher' along with 'require' and 'explicit' parameters.
- 8. SHALL include in the Contact header the feature tag '+g.poc.fdcfo', as specified subclause E.2.4 "*FDCFO Proceed Feature Tag*", if PoC Server supports the FDCFO Proceed feature, and the SIP INVITE request of the Preestablished Session, as specified in subclause 7.3.1.2 "*Pre-established Session*", contained this feature tag;
- 9. SHALL send the SIP 200 "OK" response to the SIP INVITE request according to rules and procedures of SIP/IP Core;
- 10. SHALL interact with the User Plane as described in [OMA-PoC-UP] "Participating PoC Function procedure at initialization"; and,
- 11. SHALL send the SIP 200 "OK" Response to the SIP INVITE request according to rules and procedures of SIP/IP Core.

If the PoC Server has not reached the Invited PoC Client as specified in [OMA-PoC-UP] "*T15 (Connect message re-transmit) timer fired N times*" and the PoC Server supports PoC Box functionality, the PoC Server SHALL determine whether to route the SIP INVITE request to a PoC Box as specified in subclause 7.3.2.2.5.2. "*Determination of routing to a NW PoC Box upon failure to receive a valid SIP2xx response*".

When the SIP/IP Core corresponds with 3GPP/3GPP2 IMS, the PoC Server SHALL use 3GPP/3GPP2 IMS Session establishment mechanisms according to rules and procedures of [TS24.229] / [3GPP2 X.S0013.4] with the clarifications given in this subclause.

#### 7.3.2.2.3 Manual-answer using On-demand Session

The PoC Server:

- 1. SHALL determine if the PoC Server acts as a B2BUA and stays on the Media path or not, as specified in [OMA-PoC-UP] "User Plane routing";
- 2. SHALL perform the following actions, if the PoC Server acts as a B2BUA and stays on the media path:

a) generate a SIP INVITE request as specified in subclause 7.3.2.1 "General".

b) include in the SIP INVITE request a MIME SDP body as an SDP offer on the SDP offer in the received SIP INVITE request as specified in the subclause 7.3.2.1a "SDP offer generation";

c) set the Request-URI to the PoC Address of the PoC User to be invited; and,

d) continue, for the duration of the SIP Session, acting as a B2BUA according to rules and procedures of [RFC3261].

- 3. SHALL perform the following actions, if the PoC Server does not stay in the media path:

a) for the duration of the SIP Session and as long as the PoC Client is a Participant in the PoC Session, act as a SIP proxy according to rules and procedures of [RFC3261];

b) use the content of the received SIP INVITE to generate the SIP INVITE request according to rules and procedures of [RFC3261]; and,

c) include a Record-Route header containing a URI identifying its own address.

- 4. SHALL include the Answer-Mode header set to 'Manual; Require';
- 5. SHALL include the Referred-By header from the incoming SIP request if anonymity is not requested by the value 'id' in the Privacy header;
- 6. SHALL, in the establishment of an Ad-hoc PoC Group Session and 1-1 PoC Session, and if the invited parties identity information feature is supported by PoC Service Provider's policy and Invited Parties Identity Information Mode setting is set to 'true';

a) include in the SIP INVITE request the MIME resource-lists body according to rules and procedures of [draft-URI-list]; and,

b) perform procedures of [draft-URI-list-capacity] including the addition of the "count" attribute, relying on the "copyControl" and the "anonymize" attribute values in the list.

NOTE 1: If Invited Parties Identity Information Mode setting is set as 'false' or not available in the PoC Server, the PoC Server does not include the identity information in the SIP INVITE request. The URIs without both the "copyControl" and the "anonymize" attributes are interpreted as their "anonymize" attribute value has been set to 'true'.

NOTE 2: The "copyControl" value is not required to be presented to the PoC Users.

- 7. SHALL send the SIP INVITE request towards the PoC Client according to rules and procedures of the SIP/IP Core.

Upon receiving a SIP 180 "Ringing" response to the SIP INVITE request the PoC Server:

- 1. SHALL cache the list of supported SIP methods if received in the Allow header;
- 2. SHALL cache the contact if received in the Contact header;
- 3. SHALL generate a SIP 180 "Ringing" response as specified in subclause 7.3.2.1 "General" if acting as a B2BUA;
- 4. SHALL generate a SIP 180 "Ringing" response according to rules and procedures of [RFC3261] if acting as a SIP proxy; and,
- 5. SHALL send the SIP 180 "Ringing" response towards the PoC Server performing the Controlling PoC Function according to rules and procedures of SIP/IP Core;

Upon receiving a SIP 200 "OK" response to the SIP INVITE request the PoC Server:

- 1. SHALL perform the following actions, if the PoC Server acts as B2BUA

a) cache the list of supported SIP methods if received in the Allow header;

b) cache the contact received in the Contact header;

NOTE 3: If the maximum number of Simultaneous PoC Sessions is exceeded, the PoC Server handles according to the local policy.

c) SHALL perform actions to authorize the requested Local QoE Profile, as specified in subclause 5.8 "*QoE Profiles*" if QoE Profiles are enabled and a QoE Profile attribute is included in the received SDP answer. If the

requested Local QoE Profile is authorized, the PoC Server SHALL assign and cache the requested Local QoE Profile as the Local QoE Profile for PoC User in the PoC Session, and continue with step e. If the QoE Profile is not authorized, the PoC Server:

i. SHALL respond with a SIP 403 "Forbidden" response with the warning text set to '115 <RequestedQoE> QoE Profile not authorized' as specified in subclause 5.6 "*Warning header*" towards the Inviting PoC Client;

ii. SHALL interact with User Plane as specified in [OMA-PoC-UP] "Participating PoC Function procedures at PoC Session release ";

iii. SHALL generate a SIP BYE request according to rules and procedures of [RFC3261]; and,

iv. SHALL send the SIP BYE request towards the Invited PoC Client according to rules and procedures of the SIP/IP Core, and do not continue with the rest of steps;

d) generate a SIP 200 "OK" response as specified in the subclause 7.3.2.1 "General";

e) include in the SIP 200 "OK" response a MIME SDP body as the SDP answer the SDP offer received from the PoC Server in the SIP INVITE request as specified in the subclause 7.3.2.1b "*SDP answer generation in case of On-demand session*"; and,

f) interact with the User Plane as specified in [OMA-PoC-UP] "*Participating PoC Function procedures at PoC Session initialization*".

- 2. SHALL perform the following actions, if the PoC Server acts as a SIP proxy

a) generate a SIP 200 "OK" response according to rules and procedures of [RFC3261]; and,

b) include the same MIME SDP body as the SDP answer received in the SIP 200 "OK" response.

- 3. SHALL include in the Contact header the feature tag '+g.poc.fdcfo', as specified subclause E.2.4 "*FDCFO Proceed Feature Tag*", if the PoC Server supports the FDCFO Proceed feature, and the SIP 200 "OK" response from the PoC Client contains this feature tag;
- 4. SHALL include in the Contact header the feature tag '+g.poc.interworking', as specified subclause E.2.5.6 "*PoC Interworking Service*", if the PoC Server supports the PoC Interworking Service, and the SIP 200 "OK" response from the PoC Client contains this feature tag; and,
- 5. SHALL send the SIP 200 "OK" response to the PoC Server performing the Controlling PoC Function according to rules and procedures of SIP/IP Core.

If the SIP INVITE transaction times out and the PoC Server supports PoC Box functionality, the PoC Server SHALL determine whether to route the SIP INVITE request to a PoC Box as specified in subclause 7.3.2.2.5.2. "*Determination of routing to a NW PoC Box upon failure to receive a valid SIP2xx response*".

The PoC Server SHALL forward any other SIP response that does not contain SDP along the signalling path to the originating network according to rules and procedures of SIP/IP Core.

When the SIP/IP Core corresponds with 3GPP/3GPP2 IMS, the PoC Server SHALL use 3GPP/3GPP2 IMS session establishment mechanisms according to rules and procedures of [3GPP TS 24.229] / [3GPP2 X.S0013.4] with the clarifications given in this subclause.

#### 7.3.2.2.4 Manual-answer using Pre-established Session

NOTE: If the PoC Server determines to route the SIP INVITE request to a UE PoC Box Manual Answer using an Ondemand Session is used.

The PoC Server SHALL act as B2BUA.

Upon receiving an incoming SIP INVITE from the PoC Server performing Controlling PoC function, the PoC Server

- 1. SHALL generate SIP re-INVITE request as described in subclause 7.3.2.1 "General";

- NOTE 1: A SIP re-INVITE request cannot include an Answer-Mode header as specified in [draft-answermode] so Manual Answer is implied with a SIP re-INVITE request within the existing SIP dialog of the Pre-established Session.
  - 2. SHALL set the Request-URI to the PoC Address of the PoC User to be invited;
  - 3. SHALL include Call-ID, From tag and To tag which are provided from Pre-established Session;
  - 4. SHALL include in a Contact header conference URI which identifies Pre-established Session;
  - 5. SHALL include the Referred-By header from the incoming SIP INVITE request if anonymity is not requested by the value 'id' in the Privacy header.
  - 6. SHALL include in the SIP re-INVITE request a MIME SDP body as an SDP offer on the SDP offer in the received SIP INVITE request as specified in the subclause 7.3.2.1a "SDP offer generation";
- 7. SHALL, in the establishment of an Ad-hoc PoC Group Session and 1-1 PoC session, and if the invited parties identity information feature is supported by PoC Service Provider's policy and Invited Parties Identity Information Mode setting is set to 'true';

a) include in the SIP re-INVITE request the MIME resource-lists body according to rules and procedures of [draft-URI-list]; and,

b) perform procedures of [draft-URI-list-capacity] including the addition of the "count" attribute, relying on the "copyControl" and the "anonymize" attribute values in the list.

NOTE 2: If Invited Parties Identity Information Mode setting is set to 'false' or not available in the PoC Server, the PoC Server does not include the identity information in the SIP INVITE request. The URIs without both the "copyControl" and the "anonymize" attributes are interpreted as if their "anonymize" attribute value has been set to 'true'.

NOTE 3: The "copyControl" value is not required to be presented to the PoC Users.

- 8. SHALL send the SIP re-INVITE request toward the terminating PoC Client within the existing SIP dialog according to rules and procedures of the SIP/IP Core.

Upon receiving a SIP 180 "Ringing" response to the SIP re-INVITE request, the PoC Server:

- 1. SHALL store the list of supported SIP methods if received in the Allow header;
- 2. SHALL generate a SIP 180 "Ringing" response as specified in subclause 7.3.2.1 "*General*" if acting as a B2BUA; and,
- 3. SHALL send the SIP 180 "Ringing" response towards the PoC Server performing the Controlling PoC Function according to rules and procedures of SIP/IP Core;

Upon receiving a SIP 200 "OK" response to the SIP re-INVITE request, the PoC Server:

- 1. SHALL interact with the User Plane as specified in [OMA-PoC-UP] "User Plane adaptation" for updating the User Plane with the newly negotiated codecs and Media Parameters from the received SDP answer, if the received SDP answer includes changes in codecs or Media formats or Media Parameters from those earlier accepted;
- 2. SHALL interact with the User Plane as specified in [OMA-PoC-UP] "Participating PoC Function procedures when disconnecting from a Media", if a Media Stream previously negotiated in the Pre-established Session was marked as rejected in the received SDP answer;
- 3. SHALL generate a SIP 200 "OK" response as described in the subclause 7.3.2.1 "General";
- 4. SHALL include in the SIP 200 "OK" response, a MIME SDP body with an SDP answer based on the SDP answer in the received SIP 200 "OK" response, as specified in 7.3.2.1b "SDP answer generation in case of On-demand session";
- 5. SHALL include in the Contact header the feature tag '+g.poc.fdcfo', as specified subclause E.2.4 "*FDCFO Proceed Feature Tag*", if PoC Server supports the FDCFO Proceed feature, and the SIP 200 "OK" response from the PoC Client contains this feature tag;
- 6. SHALL interact with the User Plane as described in [OMA-PoC-UP] "*Participating PoC Function procedures at PoC Session initialization*"; and,

- NOTE 4: The PoC Server sends a MBCP Connect message, in order to give PoC Session Identity to the terminating PoC Client.
- 7. SHALL send the SIP 200 "OK" Response to the SIP INVITE request according to rules and procedures of SIP/IP Core.

If the SIP INVITE transaction times out and the PoC Server supports PoC Box functionality, the PoC Server SHALL determine whether to route the SIP INVITE request to a PoC Box as specified in subclause 7.3.2.2.5.2. "Determination of routing to a NW PoC Box upon failure to receive a valid SIP2xx response".

When the SIP/IP Core corresponds with 3GPP/3GPP2 IMS, the PoC Server SHALL use 3GPP/3GPP2 IMS Session establishment mechanisms according to rules and procedures of [3GPP TS 24.229] / [3GPP2 X.S0013.4] with the clarifications given in this subclause.

#### 7.3.2.2.5 Forward invitation to a PoC Box

#### 7.3.2.2.5.1. Determination of routing to a PoC Box upon an incoming invitation

This subclause specifies how the PoC Server supporting the PoC Box service determines whether to route an incoming SIP request to a NW PoC Box or a UE PoC Box before attempting to route the SIP request to the PoC Client.

Upon receiving an initial SIP INVITE request the PoC Server:

- 1. SHALL determine not to route the SIP INVITE request to a
  - a) NW PoC Box if the SIP INVITE request received from the Inviting PoC Client contains a Reject-Contact header containing the feature tags 'sip.automata' and 'sip.actor' with the value 'msg-taker' along with the parameters 'require' and 'explicit; or,

b) UE PoC Box if the SIP INVITE request received from the Inviting PoC Client contains a Reject-Contact header containing the feature tags 'sip.automata' and 'sip.actor' with the value 'principal' and 'sip.description' with the value "poc recording device" along with the parameters 'require' and 'explicit.

If neither a NW PoC Box nor a UE PoC Box can be routed, do not continue with the rest of the steps.

- 2. SHALL determine not to route the request to a NW PoC Box nor a UE PoC Box if the PoC Service Setting PoC Box Use is set to "unwillingness", and do not continue with the rest of the steps;
- SHALL determine that the incoming SIP INVITE request is to be routed to the UE PoC Box if the PoC Service Setting PoC Box Use is not set to "unwillingness" and the SIP INVITE request received from the Inviting PoC Client contains an Accept-Contact header containing the feature tags 'sip.automata' and 'sip.actor' with the value 'principal' and 'sip.description' with the value "poc recording device" along with the parameters 'require' and 'explicit' , and the <pocbox-type> element is set to "uepocbox" and do not continue with the rest of the steps;
- 4. SHALL determine that the incoming SIP INVITE request is to be routed to the NW PoC Box if the PoC Service Setting PoC Box Use is not set to "unwillingness" and the SIP INVITE request received from the Inviting PoC Client contains an Accept-Contact header containing the feature tags 'sip.automata' and 'sip.actor' with the value 'msg-taker' along with the parameters 'require' and 'explicit', and the cpocbox-type> element is set to "nwpocbox" and do not continue with the rest of the steps;
- 5. SHALL determine that the incoming SIP INVITE request is to be routed to

a) the NW PoC Box if the PoC Service Setting PoC Box Use is set to "unconditional" and if the <pocbox-type> element is set to "nwpocbox"; or,

b) the UE PoC Box if the PoC Service Setting PoC Box Use is set to "unconditional" and if the cpocbox-type> element is set to "uepocbox".

#### 7.3.2.2.5.2. Determination of routing to a NW PoC Box upon failure to receive a valid SIP 2xx response

This subclause specifies how the PoC Server supporting the PoC Box service determines whether to route request to a NW PoC Box after failing to receive a valid SIP 2xx final response from the PoC Client or from the UE PoC Box.

Upon receiving a SIP 302 "Moved Temporarily" response to the SIP INVITE request from the Invited PoC Client the PoC Server:

- 1. SHALL check if the address received in the Contact header corresponds to the NW PoC Box address and if not return a SIP 486 "Busy Here" response and do not continue with the rest of the steps;
- 2. SHALL return a SIP 486 "Busy Here" response if the original SIP INVITE request received from the Inviting PoC Client contains a Reject-Contact header containing the feature tag 'sip.automata' and the feature tag 'sip.actor' with the value of 'msg-taker' along with the parameters 'require' and 'explicit' and do not continue with the rest of the steps; or,
- 3. SHALL route the original Incoming SIP INVITE Request to the NW PoC Box as specified in subclause 7.3.2.2.5.3 "*Forward invitations to a NW PoC Box*" if the PoC Server supports the PoC Box and the Invited PoC User subscribes to the NW PoC Box service.
- NOTE: The SIP INVITE request is forwarded to the NW PoC Box even if the PoC Service Setting PoC Box Use indicates "unwillingness" as this is upon the specific decision of the PoC User.

Upon an expiration of the 'PoC Box Alert User Timer' or upon failing to receive a final response or receiving any SIP 4xx, 5xx or 6xx response to the SIP INVITE request from the PoC Client or UE PoC Box the PoC Server:

- 1. SHALL if the original SIP INVITE request received from the Inviting PoC Client contains a Reject-Contact header containing only the feature tag 'sip.automata' and the feature tag 'sip.actor' with the value of 'msg-taker' along with the parameters 'require' and 'explicit' either
  - a) Forward the SIP 4xx, 5xx or 6xx response, or,
  - b) If no response was received return an appropriate SIP 408 "Request Timeout" response;

and do not continue with the rest of the steps;

- 2. SHALL if the PoC Service Setting PoC Box Use is not set to "unwillingness", and the PoC Server supports the NW PoC Box and the Invited PoC User subscribes to the NW PoC Box service then route the original incoming SIP INVITE request to the NW PoC Box as specified in subclause 7.3.2.2.5.3 "*Forward invitations to a NW PoC Box*" and do not continue with the rest of the steps; or.
- 3. SHALL if the PoC Server determines that the incoming SIP INVITE request is not to be redirected to the NW PoC Box based upon the above steps then the PoC Server either:
  - a) Forward the response received from the PoC Client or UE PoC Box; or
  - b) If no response was received return an appropriate SIP 408 "Request Timeout" response.

When the SIP/IP Core corresponds with 3GPP/3GPP2 IMS, the PoC Server SHALL use 3GPP/3GPP2 IMS mechanisms according to rules and procedures of [3GPP TS 24.229] / [3GPP2 X.S0013.4] with the clarifications given in this subclause.

#### 7.3.2.2.5.3. Forward invitations to a NW PoC Box

When an invitation to a PoC Session is to be forwarded to the NW PoC Box the PoC Server:

- 1. SHALL perform the following steps in case of the unregistered case:

a) MAY reject the SIP INVITE request with a SIP 503 "Service Unavailable" response depending on the value of the requested QoE Profile if QoE Profiles are enabled, the PoC Server is acting as a B2BUA and a risk of congestion exists as specified in [OMA-PoC-UP] "*Procedures at the PoC Server performing the Participating PoC Function*". The PoC Server MAY include a Retry-After header to the 503 "Service Unavailable" response as specified in [RFC3261];

b) SHALL check the presence of the 'isfocus' feature parameter in the URI of the Contact header and if it is not present then the PoC Server SHALL reject the request with a SIP 403 "Forbidden" response with the warning text set to '106 Isfocus not assigned' as specified in subclause 5.6 "*Warning header*". Otherwise continuing the rest of the steps;

c) SHALL check the Invited PoC User's PoC Service Settings associated to the PoC Address received in the Request-URI. If the PoC Service Settings have not been received from the PoC Client yet or if PoC Service Settings expiration timer has expired, the PoC Server SHALL respond with a SIP 480 "Temporarily Unavailable" response. Otherwise continue with the rest of the steps;

d) SHALL check if the Authenticated Originator's PoC Address and the URI of Referred-By header in the initial SIP INVITE request is not 'true' in the <allow-reject-invite> action associated to the Invited PoC User indicated by the Request-URI as described in [OMA-PoC-Document-Mgmt]. If at least one of them is 'true'

then the PoC Server SHALL respond with a SIP 403 "Forbidden" response with the warning text set to '121 Function not allowed due to <detailed reason>' as specified in subclause 5.6 "*Warning header*". Otherwise continue with the rest of the steps

- 2. MAY respond with a SIP 480 "Temporarily Unavailable" response according to local policy, if the MIME message/sipfrag body containing the User-Agent header indicating the Inviting PoC Client compliant only to the PoC version 1.0 specification as specified in subclause E.4.1 "*Release version in User-agent and Server headers*" is included in the received SIP INVITE request and the regional and national regulations require that the Inviting PoC User is informed about recording before being recorded. Otherwise continue with the rest of the steps.
- 3. SHALL generate a SIP INVITE request as specified in subclause 7.3.2.1 "General";
- 4. SHALL include the address of a NW PoC Box along with the called PoC User's PoC Address and the cause for the redirection in the Request-URI according to rules and procedures of [RFC 4458];
- 5. SHALL include a History-Info header as specified in [RFC 4244] giving the condition for forwarding the invitation to the NW PoC Box;
- 6. SHALL include in the SIP INVITE request a MIME SDP body as specified in the subclause 7.3.2.1a "SDP offer generation";
- 7. SHALL include the Answer-Mode header set to 'Manual; Require';
- 8. SHALL include the Referred-By header from the incoming SIP request;
- 9. SHALL continue, for the duration of the SIP Session, acting as a B2BUA according to rules and procedures of [RFC3261]; and,
- 10. SHALL forward the incoming SIP INVITE request towards the NW PoC Box according to rules and procedures of SIP/IP Core.

Upon receiving a SIP 200 "OK" response to the SIP INVITE request the PoC Server:

- 1. SHALL perform the following actions
  - a) cache the list of supported SIP methods if received in the Allow header; and,
  - b) cache the contact received in the Contact header.
- 2. SHALL include in the Contact header the feature tags 'sip.automata', and the feature tag 'sip.actor' with the value of 'msg-taker' if any of these are included in the Contact header of the incoming received SIP response; and,
- 3. SHALL send the SIP 200 "OK" response to the PoC Server performing the Controlling PoC Function according to rules and procedures of SIP/IP Core.

The PoC Server SHALL forward any other SIP response that does not contain SDP along the signalling path to the originating network according to rules and procedures of SIP/IP Core.

When the SIP/IP Core corresponds with 3GPP/3GPP2 IMS, the PoC Server SHALL use 3GPP/3GPP2 IMS session establishment mechanisms according to rules and procedures of [3GPP TS 24.229] / [3GPP2 X.S0013.4] with the clarifications given in this subclause.

#### 7.3.2.2.5.4. Forward invitations to a UE PoC Box

When an invitation to a PoC Session is to be forwarded to the UE PoC Box

The PoC Server:

- 1. SHALL respond with a SIP 480 "Temporarily Unavailable" response, if the MIME message/sipfrag body containing the User-Agent header indicating the Inviting PoC Client compliant only to the PoC version 1.0 specification as specified in subclause E.4.1 "*Release version in User-agent and Server headers*" is included in the received SIP INVITE request and the regional and national regulations require that the Inviting PoC User is informed about recording before being recorded. Otherwise continue with the rest of the steps.
- 2. SHALL generate a SIP INVITE request as specified in subclause 7.3.2.1 "General";
- 3. SHALL include in the SIP INVITE request a MIME SDP body as specified in the subclause 7.3.2.1a "SDP offer generation";
- 4. SHALL set the Request-URI to the PoC Address of the PoC User to be invited;

- 5. SHALL include in the Accept-Contact header the feature tag 'sip.automata' along with the feature tags 'sip.actor' with the value 'principal' and 'sip.description' with the value "poc recording device" and the parameters 'explicit' and 'require';
- 6. SHALL include unmodified any Reject-Contact headers contained in the original SIP INVITE request;
- 7. SHALL include the Answer-Mode header set to 'Manual; Require';
- 8. SHALL include the Referred-By header from the incoming SIP request if anonymity is not requested by the value 'id' in the Privacy header;
- 9. SHALL, in the establishment of an Ad-hoc PoC Group Session and 1-1 PoC session, and if the invited parties identity information feature is supported by PoC Service Provider's policy and Invited Parties Identity Information Mode setting is set to 'true';

a) include in the SIP INVITE request the MIME resource-lists body according to rules and procedures of [draft-URI-list]; and,

b) perform procedures of [draft-URI-list-capacity] including the addition of the "count" attribute, relying on the "copyControl" and the "anonymize" attribute values in the list;

NOTE 1: The URIs without both the "copyControl" and the "anonymize" attributes are interpreted as their "anonymize" attribute value has been set to 'true'.

NOTE 2: The "copyControl" value is not required to be presented to the PoC Users.

- 10. SHALL continue, for the duration of the SIP Session, acting as a B2BUA according to rules and procedures of [RFC3261]; and,
- 11. SHALL send the SIP INVITE request towards the UE PoC Box according to rules and procedures of the SIP/IP Core.

Upon receiving a SIP 200 "OK" response to the SIP INVITE request the PoC Server:

- 1. SHALL perform the following actions:
  - a) cache the list of supported SIP methods if received in the Allow header; and,
  - b) cache the contact received in the Contact header;
- 2. SHALL copy into the Contact header.the feature tags 'sip.automata', 'sip.actor', 'sip.description' with their corresponding value if any of these are included in the Contact header of the incoming received SIP response; and,
- 3. SHALL send the SIP 200 "OK" response to the PoC Server performing the Controlling PoC Function according to rules and procedures of SIP/IP Core.

Upon receiving any SIP 4xx, 5xx or 2xx response or if no final response is received from the UE PoC Box the PoC Server SHALL determine whether to forward the request to a NW PoC Box as specified in subclause 7.3.2.2.5.2 "*Determination of routing to a NW PoC Box upon failure to receive a valid SIP2xx response*".

When the SIP/IP Core corresponds with 3GPP/3GPP2 IMS, the PoC Server SHALL use 3GPP/3GPP2 IMS session establishment mechanisms according to rules and procedures of [3GPP TS 24.229] / [3GPP2 X.S0013.4] with the clarifications given in this subclause.

#### 7.3.2.3 PoC Session modifications

Upon receiving a SIP UPDATE request or a SIP re-INVITE request and when the PoC Server acts as a B2BUA during an ongoing PoC Session the PoC Server:

- 1. SHALL validate that the received SDP offer includes at least one Media Stream for which the Media Parameters
  and at least one codec or Media format is acceptable to the PoC Server and if not reject the request with a SIP 488
  "Not Acceptable Here" response. Otherwise continue with the rest of the steps;
- 2. MAY generate a SIP UPDATE request according to rules and procedures of [RFC3311], if the PoC Server supports the SIP UPDATE request and if
  - a) the PoC Client has indicated support for the SIP UPDATE method;

b) the offered Media Streams and the offered Media-floor Control Entities are used in the PoC Session by the PoC Client; and,

c) the offered Media-floor Control Entity binding of each Media Stream used and offered is the same as used; and SHALL generate a SIP re-INVITE request according to rules and procedures of [RFC3261], if the SIP UPDATE request is not generated;

- 3. SHALL include the PoC Session Identity in a Contact header when the On-demand Session is used and include conference URI which identifies Pre-established Session when the Pre-established Session is used;
- 4. SHALL include in the SIP request a MIME SDP body as an SDP offer as specified in subclause 7.3.2.1a "SDP offer generation";
- 5. SHALL include a Resource-Priority header according to rules and procedures of [RFC4412] that is identical to the one in the incoming SIP UPDATE request or SIP re-INVITE request, if the PoC Server supports 'Official Government Use' QoE Profile and if a Resource-Priority header is included in the incoming SIP UPDATE request or SIP re-INVITE;
- 6. SHALL send the SIP request towards the PoC Client within the existing SIP dialog according to rules and procedures of the SIP/IP Core.

Upon receiving a SIP UPDATE request or a SIP re-INVITE request during an on-going PoC Session and when the PoC Server acts as a SIP proxy the PoC Server SHALL forward the SIP request according to rules and procedures of [RFC3261].

Upon receiving a SIP 180 "Ringing" response to the SIP INVITE request and when the PoC Server acts as a B2BUA, the PoC Server:

- 1. SHALL generate a SIP 180 "Ringing" response as specified in subclause 7.3.2.1 "General"; and,
- 2. SHALL send the SIP 180 "Ringing" response towards the PoC Server performing the Controlling PoC Function according to rules and procedures of SIP/IP Core;

Upon receiving a SIP 200 "OK" response and when the PoC Server acts as a B2BUA the PoC Server:

- 1. SHALL generate a SIP 200 "OK" to the SIP UPDATE request or the SIP re-INVITE request according to rules and procedures of the [RFC3261];
- 2. SHALL include a MIME SDP body in the SIP 200 "OK" response as the SDP answer as specified in subclause 7.3.2.1b "SDP answer generation in case of On-demand session" or as in subclause 7.3.2.1c "SDP answer generation in case of Pre-established Session";
- 3. SHALL interact with the User Plane as specified in [OMA-PoC-UP] "User Plane adaptation" for updating the User Plane with the newly negotiated codecs and Media Parameters from the received SDP answer, if the PoC Server is in the Media path and if the received SDP answer includes changes in codecs or Media formats or Media Parameters from those earlier accepted;
- 4. SHALL interact with the User Plane as specified in [OMA-PoC-UP] "Participating PoC Function procedures when disconnecting from a Media", if the PoC Server is on the Media path and if a Media Stream previously used in the PoC Session was marked as rejected in the received SDP answer or if the PoC Server is in the Media path and if the current Media-floor Control Entity binding of a Media, that is currently used in the PoC Session and accepted in the SDP answer, is not the same as in the received SDP answer;
- 5. SHALL interact with the User Plane as specified in [OMA-PoC-UP] "Participating PoC Function procedures when connecting to a Media", if the PoC Server is in the Media path and if a Media Stream not previously used in the PoC Session was accepted in the received SDP answer or if the PoC Server is in the Media path and if the current Media-floor Control Entity binding of a Media, that is currently used in the PoC Session and accepted in the SDP answer, is not the same as in the received SDP answer; and,
- 6. SHALL send a SIP 200 "OK" response towards the PoC Server performing the Controlling PoC Function according to rules and procedures of SIP/IP Core.

Upon receiving of a SIP 180 "Ringing" response and when the PoC Server acts as a SIP proxy, the PoC Server SHALL forward the SIP 180 "Ringing" response according to rules and procedures of [RFC3261].

Upon receiving a SIP 200 "OK" response and when the PoC Server acts as a SIP proxy the PoC Server SHALL forward the SIP 200 "OK" response according to rules and procedures of [RFC3261].

Upon receiving a SIP final response (with the exception of the SIP 200 "OK" response) to the SIP re-INVITE request or the SIP UPDATE request the PoC Server SHALL forward the SIP final response according to rules and procedures of [RFC3261].

When the SIP/IP Core corresponds with 3GPP/3GPP2 IMS, the PoC Server SHALL use 3GPP/3GPP2 IMS Session mechanisms according to rules and procedures of [3GPP TS 24.229] / [3GPP2 X.S0013.4] with the clarifications given in this subclause.

#### 7.3.2.4 SIP NOTIFY request

If the PoC Server performing the Participating PoC Function receives an incoming SIP NOTIFY request that is part of the same dialog as the previously sent SIP SUBSCRIBE request the PoC Server:

- 1. SHOULD check if a Resource-Priority header is included in the SIP NOTIFY request according to rules and procedures of [RFC4412], if the PoC Server supports 'Official Government Use' QoE Profile, and if included the PoC Server SHALL apply preferential treatment to the SIP NOTIFY request, as specified in [RFC4412];
- 2. SHALL send the SIP NOTIFY request towards the PoC Client along the signalling path; and,
- 3. SHALL forward the response along the signalling path to the originating network when the Invited PoC Client responds and a response is received from the invited PoC Address.

When the SIP/IP Core corresponds with 3GPP/3GPP2 IMS, the PoC Server SHALL use 3GPP/3GPP2 IMS mechanisms and procedures according to rules and procedures of [3GPP TS 24.229] / [3GPP2 X.S0013.4] with the clarifications given in this subclause.

#### 7.3.2.5 SIP CANCEL request

Upon receiving a SIP CANCEL request from the PoC Server performing the Controlling PoC Function, a PoC Server acting as a B2BUA:

- 1. SHALL act as UAS according to rules and procedures of [RFC3261]; and,
- 2. SHALL cancel the SIP INVITE request towards the PoC Client acting as UAC according to rules and procedures of [RFC 3261].

When acting as a SIP proxy the rules and procedures as specified in [RFC3261] SHALL be applied.

When the SIP/IP Core corresponds with 3GPP/3GPP2 IMS, the PoC Server SHALL use 3GPP/3GPP2 IMS mechanisms according to rules and procedures of [3GPP TS 24.229] / [3GPP2 X.S0013.4] with the clarifications given in this subclause.

#### 7.3.2.6 SIP BYE request

# 7.3.2.6.1 SIP BYE request from the Controlling PoC Function – On-demand Session case

Upon receiving a SIP BYE request from the PoC Server performing the Controlling PoC Function a PoC Server acting as a B2BUA:

- 1. SHOULD check if a Resource-Priority header is included in the SIP BYE request according to rules and procedures of [RFC4412], if the PoC Server supports 'Official Government Use' QoE Profile. If included the PoC Server SHALL apply preferential treatment to the request to leave the PoC Session, as specified in [RFC4412];
- 2. SHALL interact with the User Plane as specified in [OMA-PoC-UP] "Participating PoC Function procedures at PoC Session release" for releasing User Plane resource associated with the SIP Session with the PoC Server performing the Controlling PoC Function;
- 3. SHALL generate a SIP 200 "OK" response and send it towards the PoC Server performing the Controlling PoC Function according to rules and procedures of the SIP/IP Core;
- 4. SHALL generate a SIP BYE request according to rules and procedures of [RFC3261];
- 5. SHOULD include a Reason header unmodified according to rules and procedures of [RFC4411], if the incoming SIP BYE request contained a Reason header and if the PoC Server supports the 'Official Government Use' QoE Profile;
- 5. SHALL include a Resource-Priority header unmodified according to rules and procedures of [RFC4412], if the incoming SIP BYE request contained a Resource-Priority header and if the PoC Server supports the 'Official Government Use' QoE Profile; and,
- 6. SHALL send the SIP BYE request to the PoC Client according to rules and procedures of the SIP/IP Core.

Upon receiving a SIP 200 "OK" response to the SIP BYE request the PoC Server SHALL interact with the User Plane as specified in [OMA-PoC-UP] "*Participating PoC Function procedures at PoC Session release*" for releasing User Plane resources associated with the SIP Session with the PoC Client.

When acting as a SIP proxy the rules and procedures as specified in [RFC3261] SHALL be applied.

When the SIP/IP Core corresponds with 3GPP/3GPP2 IMS, the PoC Server SHALL use 3GPP/3GPP2 IMS mechanisms according to rules and procedures of [3GPP TS 24.229] / [3GPP2 X.S0013.4] with the clarifications given in this subclause.

# 7.3.2.6.2 SIP BYE request from the Controlling PoC Function – Pre-established Session case

NOTE: The procedure in this subclause applies when the PoC Session is established by sending a MBCP message to the PoC Client as specified in [OMA-PoC-UP] "*Participating PoC function procedures at PoC Session initialization*".

Upon receiving a SIP BYE request from the Controlling PoC Function the PoC Server:

- SHOULD check if a Resource-Priority header is included in the SIP BYE request according to rules and procedures of [RFC4412], if the PoC Server supports 'Official Government Use' QoE Profile. If included, the PoC Server SHALL apply preferential treatment to the request to leave the PoC Session, as specified in [RFC4412];
- 2. SHALL interact with the User Plane as specified in [OMA-PoC-UP] "*Participating PoC Function procedures at PoC Session release*" for disconnecting the User Plane resources towards the PoC Server performing Controlling PoC Function;
- 3. SHALL send a SIP 200 "OK" response to the Controlling PoC Function;
- 4. SHALL interact with the User Plane as specified in [OMA-PoC-UP] "*Participating PoC Function procedures at PoC Session release*" for disconnecting User Plane resources towards the PoC Client from the User Plane resources towards the Controlling PoC Function; and,
- 5. SHALL maintain the Pre-established Session towards the PoC Client.

When the SIP/IP Core corresponds with 3GPP/3GPP2 IMS, the PoC Server SHALL use 3GPP/3GPP2 IMS mechanisms according to rules and procedures of [3GPP TS 24.229] / [3GPP2 X.S0013.4] with the clarifications given in this subclause.

#### 7.3.2.6.3 Leaving a PoC Session when using Pre-established Session

NOTE: The procedure in this subclause applies when the PoC Session is established within a Pre-established Session as specified in subclause 6.1.3.2.2 "PoC Client initiates an Ad-hoc PoC Group Session and 1-1 PoC Session"; or when the PoC Client releases the proper Pre-established Session as specified in subclause 6.1.3.2.1 "PoC Client initiates a Pre-established Session".

The PoC Server:

- 1. SHALL maintain the Pre-established Session towards the PoC Client; and,
- 2. SHALL interact with the User Plane as specified in [OMA-PoC-UP] "Participating PoC Function procedures at PoC Session release" for disconnecting User Plane resources towards the PoC Client from the User Plane resources towards the Controlling PoC Function;

When the SIP/IP Core corresponds with 3GPP/3GPP2 IMS, the PoC Server SHALL use 3GPP/3GPP2 IMS mechanisms according to rules and procedures of [3GPP TS 24.229] / [3GPP2 X.S0013.4] with the clarifications given in this subclause.

#### 7.3.2.7 Group Advertisement request

Upon receiving a SIP MESSAGE request containing the PoC feature tag '+g.poc.groupad' in the Accept-Contact header and a PoC Address in the Request-URI served by the PoC Server performing the Participating PoC Function the PoC Server:

- 1. SHALL reject the SIP MESSAGE request with a SIP 403 "Forbidden" response with the warning text set to '121 Function not allowed due to <detailed reason>' as specified in subclause 5.6 "*Warning header*", if Group Advertisement is not supported by the PoC Server. Otherwise, continue with the rest of the steps;

- 2. SHALL check if the Authenticated Originator's PoC Address in the initial SIP MESSAGE request associated to the Invited PoC User indicated by the Request-URI is not 'true' in the <allow-reject-invite> action as described in [OMA-PoC-Document-Mgmt]. If it is 'true', the PoC Server SHALL respond with a SIP 403 "Forbidden" response to the originating network with the warning text set to '121 Function not allowed due to <detailed reason>' as specified in subclause 5.6 "*Warning header*". Otherwise, continue with the rest of the steps;
- 3. SHALL check the total size of text content in the Subject header, if Included Text Content is supported by the PoC Server and if Subject header is included, and if the total size exceeds a configurable max size remove the text content;
- 4. SHALL perform the following actions, if Included Media Content is supported by the PoC Server and if media content is included in one or more MIME bodies:

a) check the PoC Service Setting for Included Media Content in a Request Support and if set to 'true' and if at least one Media Type is not allowed according to local policy, based on a Service Provider Policy either,

i. send a SIP 415 "Unsupported Media Type" response, the SIP 415 "Unsupported Media Type" response SHALL include:

1) the Accept header with the acceptable Media-Types that the PoC Server would accept according to rules and procedures of [RFC3261]; or,

2) the Accept-Encoding header with the encoding formats that the PoC Server would accept according to rules and procedures of [RFC3261]; or,

3) both

and do not continue with the rest of the steps; or,

ii. remove all MIME bodies containing not allowed Media Types and continue with the rest of the steps.

b) check the total size of all MIME bodies containing media content and if the total size exceeds a configurable max size, based on a Service Provider Policy either,

i. send a SIP 413 " Request Entity Too Large" response and do not continue with the rest of the steps; or,

ii. remove all MIME bodies containing media content and continue with the rest of the steps.

c) check the PoC Service Setting for Included Media Content in a Request Support and if set to 'false' or not set at all and if media content was not removed, remove all MIME bodies containing media content and continue with the rest of the steps.

- 5. SHALL remove the Subject header;
- 6. MAY remove the Call-Info header;
- NOTE: The reason for removing the Subject header and the reason for removing the Call-Info header may be a local policy in the PoC Server.
- 7. SHALL, if Text Content is supported by the PoC Server and if Subject header was not removed and if text content is included in the Subject header, check the PoC Service Setting for Text Content Included in a Request Support and if set to 'false' or not set at all remove the text content;
- 8. SHALL, if Referenced Media Content is supported by the PoC Server and if Call-Info header was not removed and if referenced media content is included in the Call-Info header, check the PoC Service Setting for Referenced Media Content Included in a Request Support and if set to 'false' or not set at all remove the referenced media content; and,
- 9. SHALL forward the SIP MESSAGE request towards the PoC Client according to rules and procedures of the SIP/IP Core.

Upon receiving a SIP response the PoC Server SHALL forward the SIP response according to rules and procedures of [RFC3261].

When the SIP/IP Core corresponds with 3GPP/3GPP2 IMS, the PoC Server SHALL use 3GPP/3GPP2 IMS mechanisms according to rules and procedures of [3GPP TS 24.229] / [3GPP2 X.S0013.4] with the clarifications given in this subclause.

#### 7.3.2.8 Discrete Media request

Upon receiving a SIP MESSAGE request either

- 1. outside the SIP dialog used for a PoC Session containing the PoC feature tag '+g.poc.discretemedia' in the Accept-Contact header ; or,
- 2. inside the SIP dialog used for the PoC Session,

and a PoC Address in the Request-URI served by the PoC Server performing the Participating PoC Function, the PoC Server:

- 1. SHALL generate the SIP MESSAGE request as specified in [OMA\_IM\_TS\_Endorsement] "Receiving SIP MESSAGE request";
- 2. SHALL check if the Authenticated Originator's PoC Address in the initial SIP MESSAGE request is not 'true' in the <allow-reject-invite> action associated to the Invited PoC User indicated by the Request-URI as described in [OMA-PoC-Document-Mgmt]. If it is 'true', the PoC Server SHALL respond with a SIP 403 "Forbidden" response with the warning text set to '121 Function not allowed due to <detailed reason>' as specified in subclause 5.6 "Warning header" to the originating network. Otherwise, continue with the rest of the steps;
- 3. SHALL include in the Accept-Contact header the PoC feature tag '+g.poc.discretemedia' according to rules and procedures of [RFC3841] if to be sent outside the SIP dialog used for the PoC Session; and,
- 4. SHALL forward the SIP MESSAGE request

a) towards the PoC Boxaccording to rules and procedures of the SIP/IP Core as specified in [OMA\_IM\_TS\_Endorsement] "*Receiving SIP MESSAGE request for Pager mode*" in the SIP dialog used for the PoC Session, if the PoC Session was routed to the PoC Box and if the PoC Box supports Discrete Media; or,

NOTE 1: The selection between the UE PoC Box and the NW PoC Box is made when the PoC Session is established.

b) towards the PoC Client according to rules and procedures of the SIP/IP Core as specified in [OMA\_IM\_TS\_Endorsement] "*Receiving SIP MESSAGE request for Pager mode*", if not routed to the PoC Box;

NOTE 2: Responses for the SIP MESSAGE requests are described in [OMA\_IM\_TS\_Endorsement].

When the SIP/IP Core corresponds with 3GPP/3GPP2 IMS, the PoC Server SHALL use 3GPP/3GPP2 IMS mechanisms according to rules and procedures of [3GPP TS 24.229] / [3GPP2 X.S0013.4] with the clarifications given in this subclause.

#### 7.3.2.9 FDCFO Proceed request

Upon receiving a SIP MESSAGE request containing the PoC feature tag '+g.poc.fdcfo' in the Accept-Contact header and a PoC Address in the Request-URI served by the PoC Server performing the Participating PoC Function, the PoC Server:

- 1. SHALL generate the SIP MESSAGE request according to rules and procedures of [RFC3428];
- 2. SHALL include the Authenticated Originator's PoC Address as specified in subclause 5.2 "*Authenticated Originator's PoC Address*" set to the URI received in the incoming SIP MESSAGE request;
- 3. SHALL include the Privacy header with the value "id" if privacy is requested;
- 4. SHALL include the User-Agent header to indicate the PoC release version as specified in subclause E.4.1 "*Release version in User-agent and Server headers*";
- 5. SHALL include the MIME application/vnd.poc.fdcfo+xml body received in the incoming SIP MESSAGE request; and,
- 6. SHALL forward the SIP MESSAGE request towards the PoC Client inside the SIP dialog used for the PoC Session according to rules and procedures of the SIP/IP Core;

Upon receiving a SIP final response other than SIP 2xx final response the PoC Server SHALL forward the SIP final response along the signalling path towards the originating PoC Client according to rules and procedures of [RFC3261].

Upon receiving a SIP 2xx final response the PoC Server:

- SHALL generate a SIP final response of the same status code as the received SIP response according to rules and procedures of [RFC3428];
- 2. SHALL include the Server header to indicate the PoC release version as specified in subclause E.4.1 "*Release version in User-agent and Server headers*"; and,

- 3. SHALL forward the SIP final response along the signalling path towards the originating PoC Client according to rules and procedures of [RFC3261].

When the SIP/IP Core corresponds with 3GPP/3GPP2 IMS, the PoC Server SHALL use 3GPP/3GPP2 IMS mechanisms according to rules and procedures of [TS24.229] / [3GPP2 X.S0013.4] with the clarifications given in this subclause.

#### 7.3.2.10 PoC Server Releases a PoC Session

If the PoC Session to be released uses the On-demand Session, and the PoC Server acts as a B2BUA, then the PoC Server:

- 1. SHALL interact with the User Plane as specified in [OMA-PoC-UP] "Participating PoC Function procedures at PoC Session release" for releasing the User Plane resources towards the PoC Client;
- 2. SHALL generate a SIP BYE request according to rules and procedures of [RFC3261];
- 3. SHOULD include a Reason header with text '*Preemption ;cause=1 ; text="UA preemption*", according to [RFC 4411], if the PoC Server supports the 'Official Government Use' QoE Profile and the PoC Session is released due to the arrival of another PoC Session with 'Official Government Use' QoE Profile. The PoC Server SHOULD choose language of the reason-text in the Reason header depending on the preferred language indicated in Accept-Language header received from the PoC Client in the SIP INVITE request or SIP 200 "OK" response to the SIP INVITE request, if the language is supported;
- 4. SHALL include a Resource-Priority header according to rules and procedures of [RFC4412] that is identical to the one used to establish the PoC Session, if the PoC Session was established with an 'Official Government Use' QoE Profile, and if the PoC Server supports the 'Official Government Use' QoE Profile;
- 5. SHALL send the SIP BYE request to the PoC Client according to rules and procedures of the SIP/IP Core;
- 6. SHALL generate a SIP BYE request according to rules and procedures of [RFC3261];
- 7. SHOULD include a Reason header with text '*Preemption ;cause=1 ; text="UA preemption"*, according to [RFC 4411], if the PoC Server supports the 'Official Government Use' QoE Profile and the PoC Session is released due to the arrival of another PoC Session with 'Official Government Use' QoE Profile. The PoC Server SHOULD choose language of the reason-text in the Reason header depending on the preferred language indicated in Accept-Language header received from the PoC Client in the SIP INVITE request or SIP 200 "OK" response to the SIP INVITE request, if the language is supported;
- 8. SHALL include a Resource-Priority header according to rules and procedures of [RFC4412] that is identical to the one used to establish the PoC Session, if the PoC Session was established with an 'Official Government Use' QoE Profile, and if the PoC Server supports the 'Official Government Use' QoE Profile;and,
- 9. SHALL send the SIP BYE request to the PoC Server performing the Controlling PoC Function according to rules and procedures of the SIP/IP Core;

Upon receiving a SIP 200 "OK" response to the SIP BYE request from the PoC Client, the PoC Server SHALL interact with the User Plane as specified in [OMA-PoC-UP] "Participating PoC Function procedures at PoC Session release" for releasing the User Plane resources towards the PoC Client.

Upon receiving a SIP 200 "OK" response to the SIP BYE request from the PoC Server performing the Controlling PoC Function, the PoC Server SHALL interact with the User Plane as specified in [OMA-PoC-UP] "Participating PoC Function procedures at PoC Session release" for releasing the User Plane resources towards the PoC Server performing the Controlling PoC Function.

If the PoC Session to be released uses Pre-established Session, the PoC Server performing the Participating PoC Function:

- 1. SHALL interact with the User Plane as specified in [OMA-PoC-UP] "Participating PoC Function procedures at PoC Session release" for releasing the User Plane resources towards the PoC Client;
- 2. SHALL generate a SIP BYE request according to rules and procedures of [RFC3261];
- 3. SHOULD include a Reason header with text 'Preemption ;cause=1 ; text="UA preemption", according to [RFC 4411], if the PoC Server supports the 'Official Government Use' QoE Profile and the PoC Session is released due to the arrival of another PoC Session with 'Official Government Use' QoE Profile. The PoC Server SHOULD choose language of the reason-text in the Reason header depending on the preferred language indicated in Accept-Language header received from the PoC Client in the SIP INVITE request or SIP 200 "OK" response to the SIP INVITE request, if the language is supported;

- 4. SHALL include a Resource-Priority header according to rules and procedures of [RFC4412] that is identical to the one used to establish the PoC Session, if the PoC Session was established with an 'Official Government Use' QoE Profile, and if the PoC Server supports the 'Official Government Use' QoE Profile;
- 5. SHALL send the SIP BYE request to the PoC Server performing the Controlling PoC Function according to rules and procedures of the SIP/IP Core;
- 6. SHALL interact with the User Plane as specified in [OMA-PoC-UP] "Participating PoC Function procedures at PoC Session release" for disconnecting User Plane resources towards the PoC Client; and,
- 7. SHALL maintain the Pre-established Session towards the PoC Client.

Upon receiving a SIP 200 "OK" response to the SIP BYE request from the PoC Server performing the Controlling PoC Function, the PoC Server SHALL interact with the User Plane as specified in [OMA-PoC-UP] "Participating PoC Function procedures at PoC Session release" for releasing the User Plane resources towards the PoC Server performing the Controlling PoC Function.

#### 7.3.2.11 Querying for capabilities

Upon receiving a SIP OPTIONS request, the PoC Server:

- 1. SHALL handle the SIP OPTIONS request as an SIP INVITE request as specified in the subclause 7.3.2.2 "*PoC Session invitation request*" modified as follows:

a) any procedure checking the offered Media Types, offered the Media-floor Control Entities or the offered Media-floor Control Entity bindings are executed as if a MIME SDP body containing MBCP with bound PoC Speech was received;

b) the interactions with the User Plane are not performed;

c) the SIP OPTIONS request is sent instead of the SIP INVITE request;

d) the SIP OPTIONS request does not establish a PoC Session; and,

e) if the SIP 200 "OK" response is generated and if the PoC Server acts as B2BUA, the PoC Server additionally:

i. SHOULD include in the SIP response an Allow header with the supported SIP methods according to rules and procedures of [RFC3261];

ii. SHOULD include in the SIP response an Accept header with the supported MIME body Media Types according to rules and procedures of [RFC3261];

iii. SHOULD include in the SIP response an Accept-Encoding header with the supported encoding formats according to rules and procedures of [RFC3261];

iv. SHOULD copy into the SIP response the Accept-Language header from the received 200 "OK" SIP response according to rules and procedures of [RFC3261];

v. SHOULD copy into the SIP response the Supported header from the received 200 "OK" SIP response according to rules and procedures of [RFC3261];

vi. SHALL either remove the Contact header from the SIP response or SHALL replace the Contact header value in the SIP response with the Contact header value of the received SIP response according to rules and procedures of [RFC3261]; and,

vii. SHALL either remove the MIME SDP body from the SIP response or SHALL replace the MIME SDP body in the SIP response with the MIME SDP body of the received SIP response to rules and procedures of [RFC3261].

NOTE: The MIME SDP body included in the SIP 200 "OK" response to the SIP OPTIONS request is not an SDP answer.

When the SIP/IP Core corresponds with 3GPP/3GPP2 IMS, the PoC Server SHALL use 3GPP/3GPP2 IMS Session establishment mechanisms according to rules and procedures of [3GPP TS 24.229] / [3GPP2 X.S0013.4] with the clarifications given in this subclause.

### 7.3.3 Requests initiated by the PoC Server performing the Participating PoC Function

#### 7.3.3.1 Subscribing to Participant Information

The PoC Server performing the Participating PoC Function MAY subscribe to the conference state event package to obtain information of the Participants of a PoC Session, e.g. for charging purposes.

When subscribing to the conference state event package, the PoC Server:

- 1. SHALL generate a SIP SUBSCRIBE request, using a new SIP-dialog when initiating a new subscription, according to rules and procedures of [RFC3265] and [RFC4575];
- 2. SHALL set the Request-URI of the SIP SUBSCRIBE request to PoC Session Identity;
- 3. SHOULD set the 'Expires' header to a value greater than zero.
- 4. SHALL include an Accept-Contact header with the PoC feature tag '+g.poc.talkburst' along with 'require' and 'explicit' parameters according to rules and procedures of [RFC3841] in an initial SIP SUBSCRIBE request;

NOTE: When refreshing the subscription the parameters are specified here and in [RFC3265].

- 5. SHALL include a User-Agent header to indicate the PoC release version as specified in subclause E.4.1 "*Release version in User-agent and Server headers*";
- 6. SHALL include the PoC feature tag '+g.poc.talkburst' in the Contact header;
- 7. SHALL include an Authenticated Originator's PoC Address with the address of the PoC Server;
- 8. SHALL include a Target-Dialog header as specified in [RFC4538]; and,
- 9. SHALL send the SIP SUBSCRIBE request towards the PoC Server performing the Controlling PoC Function according to rules and procedures of the SIP/IP Core.

Upon receiving a SIP 200 "OK" or a SIP 202 "Accepted" response to the SIP SUBSCRIBE request the PoC Server:

- 1. SHALL handle the request according to rules and procedures of [RFC3261].

Upon receiving an incoming SIP NOTIFY request that is part of the same SIP dialog as the previously sent SIP SUBSCRIBE request the PoC Server:

- 1. SHALL handle the request according to rules and procedures of [RFC3265] and [RFC4575].

When needed the PoC Server SHALL terminate the subscription and indicate it terminated according to rules and procedures of [RFC3265].

The contents of the SIP NOTIFY request body is specified in subclause 7.2.1.11.2 "Generating a SIP NOTIFY request".

When the SIP/IP Core corresponds with 3GPP/3GPP2 IMS, the PoC Server SHALL use 3GPP/3GPP2 IMS mechanisms according to rules and procedures of [TS24.229] / [3GPP2 X.S0013.4] with the clarifications given in this subclause.

## 7.4 Handling of requests unrelated to PoC Sessions

#### 7.4.1 Instant Personal Alert

#### 7.4.1.1 Instant Personal Alert procedure at Originating PoC Server

Upon receiving a SIP MESSAGE request containing the PoC feature tag '+g.poc.talkburst' in the Accept-Contact header, the PoC Server:

- 1. SHALL return a SIP 403 "Forbidden" response with the warning text set to '119 Anonymity not allowed' as specified in subclause 5.6 "*Warning header*", if anonymity is requested. Otherwise, continue with the rest of the steps;
- 2. SHALL perform actions to verify the Authenticated Originator's PoC Address of the PoC User and authorize the request according to local policy, and if not authorized the PoC Server SHALL respond with a SIP 403 "Forbidden"

response with the warning text set to '121 Function not allowed due to <detailed reason>' as specified in subclause 5.6 "*Warning header*" to the PoC Client. Otherwise, continue with the rest of the steps; and,

- 3. SHALL forward the SIP MESSAGE request to the SIP/IP Core.

Upon receiving a SIP final response PoC Server SHALL forward the SIP final response along the signalling path towards the originating PoC Client according to rules and procedures of [RFC3261].

When the SIP/IP Core corresponds with 3GPP/3GPP2 IMS, the PoC Client SHALL use 3GPP/3GPP2 IMS mechanisms, according to rules and procedures of [3GPP TS 24.229] / [3GPP2 X.S0013.4] with the clarifications given in this subclause.

#### 7.4.1.2 Instant Personal Alert procedure at terminating PoC Server

Upon receiving a SIP MESSAGE request containing the PoC feature tag '+g.poc.talkburst' in the Accept-Contact header and the request includes a PoC Address in the Request-URI that is served by the PoC Server then, the PoC Server:

- 1. SHALL check if the Authenticated Originator's PoC Address in the initial SIP MESSAGE request is not 'true' in the <allow-reject-invite> action associated to the Invited PoC User indicated by the Request-URI as described in [OMA-PoC-Document-Mgmt]. If it is 'true', the PoC Server SHALL respond with a SIP 403 "Forbidden" response with the warning text set to '121 Function not allowed due to <detailed reason>' as specified in subclause 5.6 "Warning header" to the originating network. Otherwise, continue with the rest of the steps;
- 2. SHALL check the terminating PoC User's Incoming Instant Personal Alert Barring setting associated to the PoC Address received in the Request-URI. If the Incoming Instant Personal Alert Barring is activated the PoC Server performing the Participating PoC Function SHALL respond with a SIP 480 "Temporarily Unavailable" response to the originating network. The response is sent along the signalling path. Otherwise, continue with the rest of the steps; and,
- 3. SHALL forward the SIP MESSAGE request towards the PoC Client of the terminating PoC User according to rules and procedures of the SIP/IP Core.

Upon receiving a SIP final response PoC Server SHALL forward the SIP final response along the signalling path towards the originating PoC Client according to rules and procedures of [RFC3261].

When the SIP/IP Core corresponds with 3GPP/3GPP2 IMS, the PoC Server SHALL use 3GPP/3GPP2 IMS mechanisms, according to rules and procedures of [3GPP TS 24.229] / [3GPP2 X.S0013.4] with the clarifications given in this subclause.

## 7.5 Error Handling

### 7.5.1 Conference-factory URI does not exist

Upon receiving a request that includes as the Request-URI a Conference-factory-URI that is not allocated in the PoC Server, the PoC Server SHALL return a SIP 404 "Not found" response.

### 7.5.2 Conference URI does not exist

Upon receiving a SIP INVITE request that includes as the Request-URI a Conference URI that is not allocated in the PoC Server performing the Controlling PoC Function, the PoC Server SHALL return a SIP 404 "Not found" response.

## 8. PoC Box

This subclause describes the action in the NW PoC Box and the UE PoC Box.

## 8.1 Common PoC Box procedures

### 8.1.1 General

NOTE 1: This subclause provides common procedures for other subclauses and is not meant to be applied unless referenced.

Upon receiving an initial SIP INVITE request the PoC Box:

- 1. SHALL validate that at least one Media Stream and Media Parameters and at least one codec or Media format offered in the SIP INVITE request are acceptable to the PoC Box and if not, reject the request with a SIP 488 "Not Acceptable Here" response. Otherwise, continue with the rest of the steps;
- 2. MAY reject the SIP INVITE request with an appropriate reject code as specified in [RFC3261] e.g.
  - a) when the PoC Box determines that there is not enough resources to handle the PoC Session; or,
    - b) any other reason outside the scope of this specification.
- 3. SHALL cache the list of supported SIP methods if received in the Allow header;
- 4. SHALL cache as the PoC Session Identity the content of the Contact header;
- 5. SHALL store the PoC Address of the Inviting PoC User obtained from the Authenticated Originator's PoC Address in case of 1-1 PoC Session and Ad-hoc PoC Group Session or from the Referred-By header in case of Pre-arranged PoC Group Session;
- 6. SHALL store the PoC Group Identity obtained from the Authenticated Originator's PoC Address in case of Prearranged PoC Group Session;
- 7. SHALL store the Session Type information based on the information received in the Session-Type uri-parameter in the Contact header;
- 8. SHALL discard the MIME bodies containing Included Media Content if included in the SIP INVITE request;
- 9. MAY store the Subject header if Included Text Content is supported and if the Subject header is included in the SIP INVITE request; and,
- 10. SHALL discard references in the Alert-Info header or in the Call-Info header or both, if the Alert-Info header and the Call-Info header are included in the SIP INVITE request.

When generating SIP responses other than the SIP 100 "Trying" to the received initial SIP request the PoC Box:

- 1. SHALL generate SIP responses according to rules and procedures of [RFC3261];

NOTE 2: The use of the option tag 'precondition', as specified in [RFC3312], and the option tag '100rel', as specified in [RFC3262], is not defined for the PoC-11 reference point.

- 2. SHALL include Server header to indicate the PoC release version as specified in subclause E.4.1 "*Release version in User-agent and Server headers*";
- 3. SHALL include the option tag 'timer' in a Require header;
- 4. SHOULD include an Allow header with the SIP methods supported in this SIP dialog according to rules and procedures of [RFC3261];
- 5. SHALL include the Session-Expires header and start the SIP Session timer according to rules and procedures specified in [RFC4028], "UAS Behavior". The 'refresher' parameter in the Session-Expires header SHALL be set to 'uas';
- 6. SHALL include the PoC Address of the PoC User as the Authenticated Originator's PoC Address as specified in subclause 5.2 "*Authenticated Originator's PoC Address*";
- 7. SHALL include the PoC feature tag '+g.poc.talkburst' in the Contact header;

- 8. SHALL include the PoC feature tag '+g.poc.discretemedia' in the Contact header, if the PoC Box supports Discrete Media and isconfigured to accept Discrete Media;

NOTE 3: Configuration of PoC Box is out of scope of this specification.

- 9. SHALL include a the warning text set to '108 Media in INVITE discarded' as specified in subclause 5.6 "*Warning header*", if at least one MIME body with media was removed or if the Subject header was removed or if the Alert-Info header was removed or if the Call-Info header was removed as specified in this subclause.

When the SIP/IP Core corresponds with 3GPP/3GPP2 IMS, the PoC Box SHALL use 3GPP/3GPP2 IMS mechanisms according to rules and procedures of [3GPP TS24.229] / [3GPP2 X.S0013.4] with the clarifications given in this subclause.

#### 8.1.2 PoC Box SDP answer generation

When composing an SDP answer according to rules and procedures of [RFC3264] and [RFC4566] the PoC Box:

- 1. SHALL set the IP address of the PoC Box for each accepted Media Stream from the received SDP offer and for each accepted Media-floor Control Entity from the received SDP offer;
- 2. SHALL include the media-level section for each accepted Media Stream from the received SDP offer consisting of:

a) the port number for the Media Stream selected as specified in [OMA-PoC-UP] "Port numbers";

b) the codec(s) and Media Parameters acceptable by the PoC Box for the PoC Service selected from those in the SDP offer contained in the incoming SIP INVITE request;

NOTE: The Media Parameters of the Discrete Media are defined in [OMA\_IM\_TS\_Endorsement].

c) the "a=label" attribute with a unique value as specified in [RFC4574], if the Media Stream is to be connected to a Media-floor Control Entity and except when only PoC Speech with TBCP is accepted; and,

d) the IP address of the PoC Box and port number to be used for RTCP selected as specified in [OMA-PoC-UP] "*Port numbers*", according to rules and procedures of [RFC3605], if the Media Stream uses the RTCP protocol and other than the default IP address or port number specified by the [RFC3550] is to be used.

- 3. SHALL include for any Media-floor Control Entity, that is offered in the SDP offer and accepted in the SDP answer, the media-level section of each offered Media-floor Control Entity consisting of:

a) the format list field for the Media-floor Control Entity is set to "TBCP";

b) the Media-floor Control Entity parameters selected from those in the SDP offer contained in the SIP INVITE request, including if needed, the TBCP MIME parameter "multimedia" with the appropriated value as specified in E.3 "*SDP Extensions*";

c) the port number for Media-floor Control Entity as specified in [OMA-POC-UP] "Port numbers"; and,

d) the "a=floorid:0 mstrm" attribute with value(s) referencing the Media Stream as specified in [RFC4583] intended to be connected the Media-floor Control Entity except when only PoC Speech with Talk Burst Control Protocol as specified in [OMA-POC-1-UP] is accepted;

- 4. SHALL mark as rejected according to rules and procedures of [RFC3264] the Media-floor Control Entity and all the Media Stream bound to the rejected Media-floor Control Entity, if the Media-floor Control Entity is either rejected or not supported;
- 5. SHALL mark the Media Stream as rejected according to rules and procedures of [RFC3264], if Media Stream is rejected or not supported.

When composing an SDP answer, the PoC Box:

- 1. SHALL bind the media-level section that identifies PoC Speech to the corresponding Media-floor Control Entity as in the SDP offer, if PoC Speech is accepted;
- 2. SHALL bind the media-level section that identifies Video to the corresponding Media-floor Control Entity as in the SDP offer, if Video is accepted;
- 3. SHALL bind the media-level section that identifies Audio to the corresponding Media-floor Control Entity as in the SDP offer, if Audio is accepted; and

- 4. SHALL bind the media-level section that identifies Discrete Media to corresponding Media-floor Control Entity as in the SDP offer, if Discrete Media is accepted and bound to a Media-floor Control Entity.

When the SIP/IP Core corresponds with 3GPP/3GPP2 IMS, the PoC Box SHALL use 3GPP/3GPP2 IMS mechanisms according to rules and procedures of [3GPP TS24.229] / [3GPP2 X.S0013.4] with the clarifications given in this subclause.

### 8.1.3 PoC Box receiving a request for User plane adaptation

When validating the SIP UPDATE request or the SIP re-INVITE request the PoC Box:

- 1. SHALL validate that the Media Parameters and at least one codec or Media Format are acceptable to the PoC Box, and if not, send a SIP 488 "Not Acceptable Here" response and do not continue with the rest of the steps.

When sending the SIP 200 OK response to the SIP UPDATE request or to the SIP re-INVITE request the PoC Box:

- 1. SHALL generate a SIP 200 "OK" according to rules and procedures of [RFC3261];
- 2. SHALL include the Session-Expires header in the SIP 200 "OK" response to the SIP UPDATE or SIP re-INVITE request and re-start the SIP Session timer according to rules and procedures specified in [RFC4028], "UAS Behavior". The "refresher" parameter in the Session-Expires header SHALL be set to 'uas';
- 3. SHALL include the option tag 'timer' in the Require header;
- 4. SHALL include the accepted Media Parameters in a MIME SDP body as the SDP answer to the SDP offer in the SIP UPDATE or SIP re-INVITE request as specified in the subclause 8.1.2 "*PoC Box SDP answer generation*".

When the SIP/IP Core corresponds with 3GPP/3GPP2 IMS, the PoC Box SHALL use 3GPP/3GPP2 IMS mechanisms according to rules and procedures of [3GPP TS 24.229] / [3GPP2 X.S0013.4] with the clarifications given in this subclause.

### 8.1.4 PoC Box receiving a request to add and disconnect Media Streams

When validating the received SDP offer in a SIP UPDATE request or a SIP re-INVITE request the PoC Box:

- 1. SHALL validate that the offered Media Streams are supported by the PoC Box, and mark the not supported Media Streams as rejected in the SDP offer according to rules and procedures of [RFC3264];
- 2. SHALL, for each offered Media Stream not yet rejected, validate that at least one offered codec or Media format is supported by the PoC Box, and if not, reject the particular Media Stream in the SDP offer according to rules and procedures of [RFC3264];
- 3. SHALL, for each offered Media Stream not yet rejected, validate that the Media Parameters are acceptable for the PoC Box and if not, reject the particular Media Stream in the SDP offer according to rules and procedures of [RFC3264];
- 4. SHALL reject the request with a SIP 488 "Not Acceptable Here" response towards the PoC Server according to rules and procedures of SIP/IP Core, if all offered Media Streams are rejected and do not continue with the rest of the steps;
- 5. SHALL, for the offered Media Stream, which were not yet rejected and which are not used currently or if the current Media-floor Control Entity binding of a Media used by the PoC Box and offered to the PoC Box is not the same as in the received SDP offer the PoC Box, either
  - a) reject the Media Streams in the SDP offer according to rules and procedure of [RFC3264]; or,
  - b) accept the Media Streams;

When sending a SIP 200 "OK" response to the SIP UPDATE request or to the SIP re-INVITE request the PoC Box:

- 1. SHALL generate SIP 200 "OK" response according to rules and procedures of [RFC3261]; and,
- 2. SHALL include in the SIP 200 "OK" response an SDP answer to the SDP offer as specified in subclause 8.1.2 "*PoC Box SDP answer generation*".

When the SIP/IP Core corresponds to 3GPP/3GPP2 IMS, the UE PoC Box SHALL use 3GPP/3GPP2 IMS mechanisms according to rules and procedures of [3GPP TS 24.229] / [3GPP2 X.S0013.4] with the clarifications given in this subclause.

## 8.2 NW PoC Box specific procedures

### 8.2.1 NW PoC Box invited to PoC Session

Upon receiving a SIP INVITE request the NW PoC Box:

- 1. SHALL reject the request with a SIP 480 "Temporarily Unavailable" response, if the MIME message/sipfrag body containing the User-Agent header indicating the Inviting PoC Client compliant only to the PoC version 1.0 specification as specified in subclause E.4.1 "*Release version in User-agent and Server headers*" is included in the received SIP INVITE request and the NW PoC Box does not support PoC Sessions initiated by Inviting PoC Client compliant only to PoC version 1.0 specification. Otherwise continue with the rest of the steps;
- 2. SHALL check by using the identity in the Request-URI if the PoC User has a PoC Box subscription if not the NW PoC Box SHALL return a SIP 403 "Forbidden" response with the warning text set to '121 Function not allowed due to <detailed reason>' as specified in subclause 5.6 "*Warning header*". Otherwise, continue with the rest of the steps;
- 3. SHALL check whether there is a Reject-Contact header containing the feature tag 'sip.automata' and the feature tag 'sip.actor' set to 'msg-taker', and if it is then the NW PoC Box SHALL return a SIP 403 "Forbidden" response with the warning text set to '121 Function not allowed due to <detailed reason>' as specified in subclause 5.6 "Warning header". Otherwise continue with the rest of the steps;
- 4. SHALL check whether the Session Type uri parameter is "session=1-1" or if the SIP INVITE request includes a Accept-Contact header with the feature tag "sip.automata" and the feature tag 'sip.actor' set to 'msg-taker' along with the parameters 'explicit' and 'required', if it is not then the NW PoC Box SHALL return a SIP 403 "Forbidden" response with the warning text set to '121 Function not allowed due to <detailed reason>' as specified in subclause 5.6 "*Warning header*". Otherwise continue with the rest of the steps;
- 5. SHALL perform the procedures for receiving an initial SIP INVITE request as specified in 8.1.1 "General".
- 6. SHALL accept the request and generate a SIP 200 "OK" response as specified in the subclause 8.1.1 "*General*" towards the PoC Server;
- 7. SHALL include in the SIP 200 "OK" response the feature tag 'sip.automata' and the feature tag 'sip.actor' with the value of 'msg-taker' in the Contact header along with the Contact Address of the NW PoC Box;
- NOTE 1: The NW PoC Box sends the Media informing the Inviting PoC User about recording, if the MIME message/sipfrag body containing the User-Agent header indicating the Inviting PoC Client compliant only to PoC version 1.0 specification as specified in subclause E.4.1 "*Release version in User-agent and Server headers*" was included in the received SIP INVITE request.
- 8. SHALL include in the SIP 200 "OK" response a MIME SDP body as an SDP answer to the SDP offer in the incoming SIP INVITE request as specified in the subclause 8.1.2 *"PoC Box SDP answer generation"*;
- 9. SHALL interact with the User Plane as specified in [OMA-PoC-UP] "*NW PoC Box procedures at PoC Session initialization*"; and,

NOTE 2: Resulting User Plane processing is completed before the next step is performed.

- 10. SHALL send the SIP 200 "OK" response towards the PoC Server according to rules and procedures of the SIP/IP Core.

When the SIP/IP Core corresponds with 3GPP/3GPP2 IMS, the NW PoC Box SHALL use 3GPP/3GPP2 IMS Session establishment mechanisms according to rules and procedures of [3GPP TS 24.229] / [3GPP2 X.S0013.4] with the clarifications given in this subclause.

### 8.2.2 NW PoC Box PoC Session release request

Upon receiving a SIP BYE request, the NW PoC Box:

- 1. SHALL send SIP 200 "OK" response towards PoC Server according to rules and procedures of the SIP/IP Core; and,
- 2. SHALL interact with the User Plane as specified in [OMA-PoC-UP] "*NW PoC Box procedures at PoC Session release*".

When the SIP/IP Core corresponds with 3GPP/3GPP2 IMS, the NW PoC Box SHALL use 3GPP/3GPP2 IMS mechanisms according to rules and procedures of [3GPP TS 24.229] / [3GPP2 X.S0013.4] with the clarifications given in this subclause.

### 8.2.3 NW PoC Box leaving a PoC Session - On-demand Session case

When the NW PoC Box wants to leave the PoC Session that has been established the NW PoC Box:

- 1. SHALL interact with the User Plane as specified in [OMA-PoC-UP] "*NW PoC Box procedures at PoC Session release*";
- 2. SHALL generate a SIP BYE request according to rules and procedures of [RFC3261];
- 3. SHALL set the Request-URI to the PoC Session Identity of the PoC Session to leave; and,
- 4. SHALL send a SIP BYE request towards PoC Server according to rules and procedures of SIP/IP Core.

Upon receiving a SIP 200 "OK" response to the SIP BYE request, the NW PoC Box SHALL interact with the User Plane as specified in [OMA-PoC-UP] "NW PoC Box procedures at PoC Session release".

When the SIP/IP Core corresponds with 3GPP/3GPP2 IMS, the PoC Box SHALL use 3GPP/3GPP2 IMS Session establishment mechanisms according to rules and procedures of [3GPP TS 24.229] / [3GPP2 X.S0013.4] with the clarifications given in this subclause.

### 8.2.4 NW PoC Box receiving capability query

NOTE 1: Only the terminating side capability query procedures are described since any entity can send the SIP OPTIONS request

Upon receiving a SIP OPTIONS request, the NW PoC Box:

- 1. SHALL handle the SIP OPTIONS request as an SIP INVITE request as specified in the subclause 8.2.1 "*NW PoC Box invited to PoC Session*" modified as follows:

a) any procedure checking the offered Media Types, offered the Media-floor Control Entities or the offered Media-floor Control Entity bindings are executed as if a MIME SDP body containing MBCP with bound PoC Speech was received;

- b) the interactions with the User Plane are not performed; and,
- c) if generating the SIP 200 "OK" response the NW PoC Box additionally:

i. SHOULD include in the SIP response an Allow header with the supported SIP methods according to rules and procedures of [RFC3261];

ii. SHOULD include in the SIP response an Accept header with the supported MIME body Media Types according to rules and procedures of [RFC3261];

iii. SHOULD include in the SIP response an Accept-Encoding header with the supported encoding formats according to rules and procedures of [RFC3261];

iv. SHOULD include in the SIP response a Supported header with an option tag 'timer' according to rules and procedures of [RFC3261];

v. SHALL either remove the Contact header from the SIP response or SHALL replace the Contact header value in the SIP response with the PoC Address of the PoC User according to rules and procedures of [RFC3261]; and,

vi. SHALL either remove the MIME SDP body from the SIP response or SHALL replace the MIME SDP body in the SIP response with a MIME SDP body containing the Media Types, the Media-floor Control Entities and the Media-floor Control Entity bindings supported by the NW PoC Box according to rules and procedures of [RFC3261].

NOTE 2: The MIME SDP body included in the SIP 200 "OK" response to the SIP OPTIONS request is not an SDP answer.

When the SIP/IP Core corresponds with 3GPP/3GPP2 IMS, the NW PoC Box SHALL use 3GPP/3GPP2 IMS Session establishment mechanisms according to rules and procedures of [3GPP TS 24.229] / [3GPP2 X.S0013.4] with the clarifications given in this subclause.

### 8.2.5 NW PoC Box receiving a request for User plane adaptation

Upon receiving a SIP UPDATE request, or a SIP re-INVITE request with a MIME SDP body including a new SDP offer as specified by [RFC3264] and [RFC4566], the NW PoC Box:

- 1. SHALL perform actions to validate the received SDP answer as specified in 8.1.3 "*PoC Box receiving a request User Plane adaptation*" and if not successful, do not continue with the rest of the steps;
- 2. SHALL generate a SIP 200 "OK" response to the SIP UPDATE request or to the SIP re-INVITE request as specified in 8.1.3 "*PoC Box receiving a request for User plane adaptation*";
- 3. SHALL interact with User Plane
  - a) as specified in [OMA-PoC-UP] "NW PoC Box procedures at PoC Session modification", if the SDP answer contains changes in the Media Parameters, Media formats or codecs compared to the previously agreed SDP and if the PoC Box is the NW PoC Box; or,

b) as specified in [OMA-PoC-UP] "*NW PoC Box procedures at PoC Session modification*", if the SDP answer contains a Media Stream, that is currently used by the NW PoC Box, marked as rejected or if the current Media-floor Control Entity binding of a Media used by the NW PoC Box and offered to the NW PoC Box is not the same as in the received SDP offer; or,

c) as specified in [OMA-PoC-UP] "*NW PoC Box procedures at PoC Session modification*", if the SDP answer contains an accepted Media which is not currently used by the NW PoC Box in the PoC Session or if the current Media-floor Control Entity binding of a Media used by the NW PoC Box and offered to the NW PoC Box is not the same as in the received SDP offer;

 4. SHALL send the SIP 200 "OK" response towards the PoC Server according to rules and procedures of SIP/IP Core.

When the SIP/IP Core corresponds to 3GPP/3GPP2 IMS, the NW PoC Box SHALL use 3GPP/3GPP2 IMS mechanisms according to rules and procedures of [3GPP TS 24.229] / [3GPP2 X.S0013.4] with the clarifications given in this subclause.

### 8.2.6 NW PoC Box receiving a request to add and disconnect Media Streams

When the NW PoC Box receives a request to add a new Media Stream to the existing PoC Session, to remove the currently used Media Stream from the PoC Session, to change the Media-floor Control Entity binding of a used Media in the PoC Session or a combination of these, the NW PoC Box:

- 1. SHALL perform actions to validate the received SDP answer as specified in 8.1.4 "*PoC Box receiving a request to add and disconnect Media Streams*" and if not successful do not continue with the rest of the steps;
- 2. SHALL interact with User Plane as specified in [OMA-PoC-UP] "NW PoC Box procedures at PoC Session modification", if the SDP answer contains changes in the Media Parameters, Media formats or codecs compared to the previously agreed SDP;
- 3. SHALL interact with User Plane

a) as specified in [OMA-PoC-UP] "NW PoC Box procedures at PoC Session modification", if the SDP answer contains a Media Stream, that is currently used by the NW PoC Box, marked as rejected or if the current Media-floor Control Entity binding of a Media used by the NW PoC Box and offered to the NW PoC Box is not the same as in the received SDP offer; or,

b) as specified in [OMA-PoC-UP] "*NW PoC Box procedures at PoC Session modification*", if the SDP answer contains an accepted Media which is not currently used by the NW PoC Box in the PoC Session or if the current Media-floor Control Entity binding of a Media used by the NW PoC Box and offered to the NW PoC Box is not the same as in the received SDP offer; or,

- 4. SHALL generate a SIP 200 "OK" response as specified in subclause 8.1.4 "PoC Box receiving a request to add and disconnect Media Streams"; and,
- 5. SHALL send the SIP 200 "OK" response towards the PoC Server according to rules and procedures of SIP/IP Core.

When the SIP/IP Core corresponds to 3GPP/3GPP2 IMS, the NW PoC Box SHALL use 3GPP/3GPP2 IMS mechanisms according to rules and procedures of [3GPP TS 24.229] / [3GPP2 X.S0013.4] with the clarifications given in this subclause.

### 8.2.7 NW PoC Box receiving a Discrete Media in a SIP MESSAGE request

If the NW PoC Box supports receiving and storing Discrete Media and receives a SIP MESSAGE request in the SIP dialog used for the recorded PoC Session, the NW PoC Box:

- 1. SHALL perform the actions specified in [OMA\_IM\_TS\_Endorsement] "PoC Client receives SIP MESSAGE";
- 2. SHALL generate SIP 200 "OK" response as described in [OMA\_IM\_TS\_Endorsement] "*PoC Client receives SIP MESSAGE*".
- 3. SHOULD store the received content of the SIP MESSAGE request; and,
- 4. SHALL store the PoC Address or Nick Name or both retrieved from the message/cpim From header in the SIP MESSAGE request body, if the corresponding Media is stored.

When the SIP/IP Core corresponds with 3GPP/3GPP2 IMS, the NW PoC Box SHALL use 3GPP/3GPP2 IMS Session establishment mechanisms according to rules and procedures of [3GPP TS 24.229] / [3GPP2 X.S0013.4] with the clarifications given in this subclause.

## 8.3 UE PoC Box specific procedures

### 8.3.1 UE PoC Box invited to a PoC Session

Upon receiving a SIP INVITE request the UE PoC Box:

- 1. SHALL check whether there is a Reject-Contact header containing the feature tag 'sip.automata' and the feature tag 'sip.actor' set to 'principal' and the feature tag 'sip.description' with the value "poc recording device", and if it is then the UE PoC Box SHALL return a SIP 403 "Forbidden" response with the warning text set to '121 Function not allowed due to <detailed reason>' as specified in subclause 5.6 "*Warning header*". Otherwise continue with the rest of the steps;
- 2. SHALL check whether the Session Type uri parameter is "session=1-1" or if the SIP INVITE request includes an Accept-Contact header with the feature tag "sip.automata" and the feature tag 'sip.actor' set to 'principal' and the feature tag 'sip.description' with the value "poc recording device" along with the parameters 'explicit' and 'required', if it is not then the UE PoC Box SHALL return a SIP 403 "Forbidden" response with the warning text set to '121 Function not allowed due to <detailed reason>' as specified in subclause 5.6 "*Warning header*". Otherwise continue with the rest of the steps;
- 3. SHALL perform the procedures for receiving an initial SIP INVITE request as specified in 8.1.1 "General".
- 4. SHALL accept the request and generate a SIP 200 "OK" response using the procedures specified for the PoC Client as specified in the subclause 8.1.1 "*General*" towards the PoC Server;
- 5. SHALL include in the SIP 200 "OK" response the feature tag 'sip.automata' and the feature tag 'sip.actor' with the value 'principal' and the feature tag 'sip.description' with the value "poc recording device" in the Contact header along with the contact address of the UE PoC Box;
- 6. SHALL include in the SIP 200 "OK" response a MIME SDP body as an SDP answer to the SDP offer in the incoming SIP INVITE request as specified in the subclause 8.1.2 *"PoC Box SDP answer generation"*;
- 7. SHALL interact with the User Plane as specified in [OMA-PoC-UP] "UE PoC Box procedures at PoC Session initialization"; and,

NOTE: Resulting User Plane processing is completed before the next step is performed.

8. SHALL send the SIP 200 "OK" response towards the PoC Server according to rules and procedures of the SIP/IP Core;

When the SIP/IP Core corresponds with 3GPP/3GPP2 IMS, the UE PoC Box SHALL use 3GPP/3GPP2 IMS Session establishment mechanisms according to rules and procedures of [3GPP TS 24.229] / [3GPP2 X.S0013.4] with the clarifications given in this subclause.

### 8.3.2 UE PoC Box PoC Session release request

Upon receiving a SIP BYE request, the UE PoC Box:

- 1. SHALL interact with the User Plane as specified in [OMA-PoC-UP] "UE PoC Box procedures at PoC Session release"; and,
- 2. SHALL send SIP 200 "OK" response towards PoC Server according to rules and procedures of the SIP/IP Core.

When the SIP/IP Core corresponds with 3GPP/3GPP2 IMS, the UE PoC Box SHALL use 3GPP/3GPP2 IMS mechanisms according to rules and procedures of [3GPP TS 24.229] / [3GPP2 X.S0013.4] with the clarifications given in this subclause.

#### 8.3.3 UE PoC Box Leaving a PoC Session - On-demand Session case

When the PoC Box needs to leave the PoC Session that has been established the PoC Box:

- 1. SHALL interact with the User Plane as specified in [OMA-PoC-UP] "UE PoC Box procedures at PoC Session release";
- 2. SHALL generate a SIP BYE request according to rules and procedures of [RFC3261];
- 3. SHALL set the Request-URI to the PoC Session Identity of the PoC Session to leave; and,
- 4. SHALL send a SIP BYE request towards PoC Server according to rules and procedures of SIP/IP Core.

Upon receiving a SIP 200 "OK" response to the SIP BYE request, the UE PoC Box SHALL interact with the User Plane as specified in [OMA-PoC-UP] "UE PoC Box procedures at PoC Session release";

When the SIP/IP Core corresponds with 3GPP/3GPP2 IMS, the UE PoC Box SHALL use 3GPP/3GPP2 IMS Session establishment mechanisms according to rules and procedures of [3GPP TS 24.229] / [3GPP2 X.S0013.4] with the clarifications given in this subclause.

#### 8.3.4 UE PoC Box receiving capability query

NOTE 1: Only the terminating side capability query procedures are described since any entity can send the SIP OPTIONS request

Upon receiving a SIP OPTIONS request, the UE PoC Box:

- 1. SHALL handle the SIP OPTIONS request as an SIP INVITE request as specified in the subclause 8.2.1 "*NW PoC Box invited to PoC Session*" modified as follows:

a) any procedure checking the offered Media Types, offered the Media-floor Control Entities or the offered Media-floor Control Entity bindings are executed as if a MIME SDP body containing MBCP with bound PoC Speech was received;

b) the interactions with the User Plane are not performed; and,

c) if generating the SIP 200 "OK" response, the UE PoC Box additionally:

i. SHOULD include in the SIP response an Allow header with the supported SIP methods according to rules and procedures of [RFC3261];

ii. SHOULD include in the SIP response an Accept header with the supported MIME body Media Types according to rules and procedures of [RFC3261];

iii. SHOULD include in the SIP response an Accept-Encoding header with the supported encoding formats according to rules and procedures of [RFC3261];

iv. SHOULD include in the SIP response a Supported header with an option tag 'timer' according to rules and procedures of [RFC3261];

v. SHALL either remove the Contact header from the SIP response or SHALL replace the Contact header value in the SIP response with the PoC Address of the PoC User according to rules and procedures of [RFC3261]; and,

vi. SHALL either remove the MIME SDP body from the SIP response or SHALL replace the MIME SDP body in the SIP response with a MIME SDP body containing the Media Types, the Media-floor Control Entities and the Media-floor Control Entity bindings supported by the UE PoC Box according to rules and procedures of [RFC3261].

NOTE 2: The MIME SDP body included in the SIP 200 "OK" response to the SIP OPTIONS request is not an SDP answer.

When the SIP/IP Core corresponds with 3GPP/3GPP2 IMS, the UE PoC Box SHALL use 3GPP/3GPP2 IMS Session establishment mechanisms according to rules and procedures of [3GPP TS 24.229] / [3GPP2 X.S0013.4] with the clarifications given in this subclause.

### 8.3.5 UE PoC Box receiving a request for User plane adaptation

Upon receiving a SIP UPDATE request, or a SIP re-INVITE request with a MIME SDP body including a new SDP offer as specified by [RFC3264] and [RFC4566], the UE PoC Box:

- 1. SHALL perform actions to validate the received SDP answer as specified in 8.1.3 "*PoC Box receiving a request User Plane adaptation*" and if not successful, do not continue with the rest of the steps;
- 2. SHALL generate a SIP 200 "OK" response to the SIP UPDATE request or to the SIP re-INVITE request as specified in 8.1.3 "*PoC Box receiving a request for User plane adaptation*";
- 3. SHALL interact with User Plane

a) as specified in [OMA-PoC-UP] "*UE PoC Box procedures at PoC Session modification*", if the SDP answer contains changes in the Media Parameters, Media formats or codecs compared to the previously agreed SDP and if the PoC Box is the UE PoC Box; or,

b) as specified in [OMA-PoC-UP] "*UE PoC Box procedures at PoC Session modification*", if the SDP answer contains a Media Stream, that is currently used by the UE PoC Box, marked as rejected or if the current Media-floor Control Entity binding of a Media used by the UE PoC Box and offered to the UE PoC Box is not the same as in the received SDP offer; or,

c) as specified in [OMA-PoC-UP] "*UE PoC Box procedures at PoC Session modification*", if the SDP answer contains an accepted Media which is not currently used by the UE PoC Box in the PoC Session or if the current Media-floor Control Entity binding of a Media used by the UE PoC Box and offered to the UE PoC Box is not the same as in the received SDP offer;

- 4. SHALL send the SIP 200 "OK" response towards the PoC Server according to rules and procedures of SIP/IP Core.

When the SIP/IP Core corresponds to 3GPP/3GPP2 IMS, the UE PoC Box SHALL use 3GPP/3GPP2 IMS mechanisms according to rules and procedures of [3GPP TS 24.229] / [3GPP2 X.S0013.4] with the clarifications given in this subclause.

### 8.3.6 UE PoC Box receiving a request to add and disconnect Media Streams

When the UE PoC Box receives a request to add a new Media Stream to the existing PoC Session, to remove the currently used Media Stream from the PoC Session, to change the Media-floor Control Entity binding of a used Media in the PoC Session or a combination of these, the UE PoC Box:

- 1. SHALL perform actions to validate the received SDP answer as specified in 8.1.4 "*PoC Box receiving a request to add and disconnect Media Streams*" and if not successful do not continue with the rest of the steps;
- 2. SHALL interact with User Plane as specified in [OMA-PoC-UP] "UE PoC Box procedures at PoC Session modification", if the SDP answer contains changes in the Media Parameters, Media formats or codecs compared to the previously agreed SDP;
- 3. SHALL interact with User Plane

a) as specified in [OMA-PoC-UP] "*UE PoC Box procedures at PoC Session modification*", if the SDP answer contains a Media Stream, that is currently used by the UE PoC Box, marked as rejected or if the current Media-floor Control Entity binding of a Media used by the UE PoC Box and offered to the UE PoC Box is not the same as in the received SDP offer; or,

b) as specified in [OMA-PoC-UP] "*UE PoC Box procedures at PoC Session modification*", if the SDP answer contains an accepted Media which is not currently used by the UE PoC Box in the PoC Session or if the current Media-floor Control Entity binding of a Media used by the UE PoC Box and offered to the UE PoC Box is not the same as in the received SDP offer; or,

- 4. SHALL generate a SIP 200 "OK" response as specified in subclause 8.1.4 "PoC Box receiving a request to add and disconnect Media Streams"; and,
- 5. SHALL send the SIP 200 "OK" response towards the PoC Server according to rules and procedures of SIP/IP Core.

When the SIP/IP Core corresponds to 3GPP/3GPP2 IMS, the UE PoC Box SHALL use 3GPP/3GPP2 IMS mechanisms according to rules and procedures of [3GPP TS 24.229] / [3GPP2 X.S0013.4] with the clarifications given in this subclause.

### 8.3.7 UE PoC Box receiving a Discrete Media in a SIP MESSAGE request

If the UE PoC Box supports receiving and storing Discrete Media, and receives a SIP MESSAGE request n the SIP dialog used for the recorded PoC Session, the PoC Box:

- 1. SHALL perform the actions specified in [OMA\_IM\_TS\_Endorsement] "PoC Client receives SIP MESSAGE";
- 2. SHALL generate SIP 200 "OK" response as described in [OMA\_IM\_TS\_Endorsement] "*PoC Client receives SIP MESSAGE*".
- 3. SHOULD store the received content of the SIP MESSAGE request; and,
- 4. SHALL store the PoC Address or Nick Name or both retrieved from the message/cpim From header in the SIP MESSAGE request body, if the corresponding Media is stored.
- NOTE: The SIP MESSAGE carrying Discrete Media is not delivered to the UE PoC Box if UE PoC Box has not registered the feature tag.

When the SIP/IP Core corresponds with 3GPP/3GPP2 IMS, the UE PoC Box SHALL use 3GPP/3GPP2 IMS Session establishment mechanisms according to rules and procedures of [3GPP TS 24.229] / [3GPP2 X.S0013.4] with the clarifications given in this subclause.

## Appendix A. Static Conformance Requirements (SCR) (Normative)

Annex A defines the MANDATORY (M) and OPTIONAL (O) PoC Control Plane (CP) functionality static conformance requirements (SCR). Mandatory Group Management Service Enabler (GMSE) and optional Presence Service Enabler (PRSE) functions, as required for the PoC enabler, are also referenced in these tables.

The SCRs defined in the following tables include SCR for:

- PoC Client;
- PoC Server performing the Participating PoC Function; and,
- PoC Server performing the Controlling PoC Function.

The SCRs are defined as described in [OMA\_SCR\_Rules].

Each SCR table identifies a list of supported features as:

- · Item: Identifier for a feature. It MUST be of type ScrItem.
- Function: Short description of the feature.
- Reference: Section(s) of the specification(s) with more details on the feature.
- Requirement: Other features required by this feature, independent of whether those other features are mandatory or optional. The notation in the dependency grammar MUST be used for this column when other features are required; else the column MUST be left empty.

Dependency grammar used in this section is specified in [OMA\_SCR\_Rules]:

```
TerminalExpression = ScrReference
/ NOT TerminalExpression
/ TerminalExpression LogicalOperator TerminalExpression
/ " (" TerminalExpression ")"
```

ScrReference = ScrItem / ScrGroup

ScrItem = SpecScrName "-" GroupType "-" DeviceType "-" NumericId "-" Status / SpecScrName "-" DeviceType "-" NumericId "-" Status

ScrGroup = SpecScrName ":" FeatureType / SpecScrName "-" GroupType "-" DeviceType "-" FeatureType

SpecScrName = 1\*Character;

GroupType = 1\*Character;

DeviceType = "C" / "S"; C – client, S – server

NumericId = Number Number Number

Status = "M" / "O"; M - Mandatory, O - Optional

LogicalOperator = "AND" / "OR"; AND has higher precedence than OR and OR is inclusive

FeatureType = "MCF" / "OCF" / "MSF" / "OSF";

Character = %x41-5A;

Note: The following convention applies for the labels regarding the PoC version:

- PoCv1.0 SCR Item that is the same in PoCv2.0 as it is in PoCv1.0
- PoCv2.0 SCR Item that is new in PoCv2.0
- PoCv1.0mod SCR Item that exists in PoCv1.0, but modifications in PoCv2.0

## A.1 General High level external dependencies (GEN)

## A.1.1 PoC Client

Item	Function	Reference	Requirement
PoC_CP-GEN-C-001-M	Backward compatibility with the mandatory client functions PoCv2.0	6.1A, [OMA-POC- 1-CP]	[OMA-POC-1-CP]:MCF
PoC_CP-GEN-C-002-O	Backward compatibility with the optional client functions PoCv2.0	6.1A [OMA-POC- 1-CP]	[OMA-POC-1-CP]:OCF

### A.1.2 PoC Server

Item	Function	Reference	Requirement
PoC_CP-GEN-S-001-M	Backward compatibility with the mandatory server functions PoCv2.0	7.2.2a 7.3.1a, 7.3.2a, [OMA-POC- 1-CP]	[OMA-POC-1-CP]:MSF
PoC_CP-GEN-S-002-O	Backward compatibility with the optional server functions PoCv2.0	7.2.2a 7.3.1a, 7.3.2a, [OMA-POC- 1-CP]	[OMA-POC-1-CP]:OSF

## A.2 **PoC service registration (REG)**

### A.2.1 PoC Client

Item	Function	Reference	Requirement
POC_CP-REG-C-001-M	PoC service registration with SIP/IP Core	6.1.1.1	POC_CP-REG-C-002-O OR POC_CP-REG-C-003-O
	PoCv1.0mod		
POC_CP-REG-C-002-O	PoC service registration per 3GPP IMS	6.1.1.1	
	PoCv1.0mod		
POC_CP-REG-C-003-O	PoC service registration per 3GPP2 IMS	6.1.1.1	
	PoCv1.0mod		
POC_CP-REG C-004-M	PoC service re- registration.	6.1.1.1	POC_CP-REG-C-002-O OR POC_CP-REG-C-003-O
	PoCv1.0mod		

POC CP-REG C-005-M	PoC service deregistration	6.1.1.2
100_01-KE0 0-005-W	-	0.1.1.2
	PoCv1.0mod	
POC_CP-REG-C-006-M	PoC Client: PoC Service	6.1.1.1, 6.1.2
	Setting procedure –	
	initiation of SIP	
	PUBLISH request for	
	initial setting of PoC	
	Service Settings	
	PoCV1.0mod	
POC_CP-REG-C-007-M	PoC Client: Inclusion of	6.1.1.1, 6.1.2
	mandatory PoC Service	
	Settings in initial PUBL	
	ISH request: answer	
	mode, ISB, IAB, SSS	
	PoCV2.0	
		(12)
POC_CP-REG-C-008-O	PoC Client: Indication of	6.1.2
	setting results after	
	receiving SIP 200 "OK"	
	response to PUBLISH	
	request for initial setting	
	of PoC Service Settings	
	PoCV1.0	

### A.2.2 PoC Server

Item	Function	Reference	Requirement
POC_CP-REG-S-001-M	Participating PoC Function: setting of PoC Service Setting procedure (processing the initial SIP PUBLISH requests) PoCV1.0	7.3.1.14	

## A.3 PoC Session Initiation, Joining, Release (SJR)

## A.3.1 PoC Client

Item	Function	Reference	Requirement
Session Initiation, Joining			
Originating Client Procedures			
POC_CP-SJR-C-001-M	General Initiation – SIP INVITE request PoCV1.0mod	6.1.3.1 6.1.3.1.a	
POC_CP-SJR-C-002-O	General Initiation: Includes a Nick Name in the Authenticated Originator's PoC Address. PoCV1.0	6.1.3.1, 5.4	

POC_CP-SJR-C-003-O	General Initiation: Includes media content in one or more MIME types PoCV2.0	6.1.3.1
POC_CP-SJR-C-004-O	General Initiation: Includes text content in subject header PoCV2.0	6.1.3.1
POC_CP-SJR-C-005-O	General Initiation: Includes reference to media content PoCV2.0	6.1.3.1
POC_CP-SJR-C-006-M	On-demand Session establishment: PoCV1.0mod	6.1.3.3 6.1.3.1 6.1.3.1.a
POC_CP-SJR-C-007-M	PoC Client sending SIP INVITE request: On- demand Session establishment, Ad-hoc PoC Group Session, Confirmed Indication, Invited PoC Client: Automatic Answer Mode. PoCV1.0mod	6.1.3.1 6.1.3.1.a 6.1.3.3.1 6.2.1.2
POC_CP-SJR-C-008-M	PoC Client sending SIP INVITE request: On- demand Session establishment, 1-1 PoC Session, Confirmed Indication, Invited PoC Client: Automatic Answer Mode. PoCV1.0mod	6.1.3.1 6.1.3.1.a 6.1.3.3.1 6.2.1.2
POC_CP-SJR-C-009-O	PoC Client receiving SIP 180 "Ringing" response to initiation of On- demand Session, Ad-hoc PoC Group Session and 1-1 PoC Session PoCV1.0mod	6.1.3.1 6.1.3.1.a 6.1.3.3.1
POC_CP-SJR-C-010-M	PoC Client receiving SIP 200 "OK" response to initiation of On-demand Session, Ad-hoc PoC Group Session and 1-1 PoC Session PoCV1.0mod	6.1.3.1 6.1.3.1.a 6.1.3.3.1
POC_CP-SJR-C-011-O	On-demand Session establishment: Notify Media Burst Control Scheme PoCV1.0mod	6.1.3.1 6.1.3.1.a 6.1.3.3.1

POC_CP-SJR-C-012-O	On-demand Session	6.1.3.1	
	establishment: Ad-hoc	6.1.3.1.a	
	PoC Group Session and	6.1.3.3.1	
	1-1 PoC Session setup for	0.1.3.3.1	
	Unconfirmed Indication		
	PoCV1.0mod		
POC CP-SJR-C-013-M	On-demand Session	6.1.3.1	
_	establishment: Pre-	6.1.3.1.a	
	arranged PoC Group	6.1.3.3.2,	
	Session - Confirmed	6.2.1.2	
	Indication,	0.2.1.2	
	Invited PoC Client:		
	Automatic Answer Mode.		
	PoCV1.0mod		
POC_CP-SJR-C-014-M	On-demand Session	6.1.3.1	
	establishment: Ad-hoc	6.1.3.1.a	
	PoC Group Session,	6.1.3.3.1,	
	Invited PoC Client:	6.2.1.3	
	Manual Answer Mode.		
	PoCV1.0mod		
POC_CP-SJR-C-015-M	On-demand Session	6.1.3.1	
	establishment: 1-1 PoC	6.1.3.1.a	
	Session	6.1.3.3.1,	
	Invited PoC Client	6.2.1.3	
	Manual Answer Mode.		
	PoCV1.0mod		
POC_CP-SJR-C-016-M	On-demand Session	6.1.3.1	
	establishment: Pre-	6.1.3.1.a	
	arranged PoC Group	6.1.3.3.2	
	Session - Invited PoC	6.2.1.3	
	Client Manual Answer Mode.		
	PoCV1.0mod		
DOC OD SID C 017 M	On-demand Session	6.1.3.1	
POC_CP-SJR-C-017-M	establishment: joining a		
	Chat PoC Group Session	6.1.3.1.a	
	PoCV1.0mod	6.1.3.3.2	
POC CP-SJR-C-018-M	On-demand Session	6.1.3.1	
	establishment: PoC Client		
	re-joining a PoC Session	6.1.3.1.a	
	PoCV1.0mod	6.1.5.1	
POC_CP-SJR-C-019-O		6.1.3.1	
	Pre-established Session establishment		
	establishment	6.1.3.1.a	
		6.1.3.1.a 6.1.3.2	
	establishment PoCV1.0mod	6.1.3.1.a 6.1.3.2 6.1.3.2.1	
POC_CP-SJR-C-020-O	establishment PoCV1.0mod Pre-established Session :	6.1.3.1.a 6.1.3.2	POC_CP-SJR-C-019-O
	establishment PoCV1.0mod Pre-established Session : Ad-hoc PoC Group	6.1.3.1.a 6.1.3.2 6.1.3.2.1	POC_CP-SJR-C-019-O
	establishment PoCV1.0mod Pre-established Session : Ad-hoc PoC Group Session initiation (PoC	6.1.3.1.a 6.1.3.2 6.1.3.2.1	POC_CP-SJR-C-019-O
	establishment PoCV1.0mod Pre-established Session : Ad-hoc PoC Group Session initiation (PoC Client sending SIP	6.1.3.1.a 6.1.3.2 6.1.3.2.1	POC_CP-SJR-C-019-O
	establishment PoCV1.0mod Pre-established Session : Ad-hoc PoC Group Session initiation (PoC Client sending SIP REFER request)	6.1.3.1.a 6.1.3.2 6.1.3.2.1	POC_CP-SJR-C-019-O
	establishment PoCV1.0mod Pre-established Session : Ad-hoc PoC Group Session initiation (PoC Client sending SIP	6.1.3.1.a 6.1.3.2 6.1.3.2.1	POC_CP-SJR-C-019-O POC_CP-SJR-C-019-O

	(PoC Client sending SIP REFER request)		
POC_CP-SJR-C-022-O	PoCV1.0modPre-established Session:Display of indication toPoC User ofacceptance/rejection ofPoC SessionPoCV1.0mod	6.1.3.2.2 6.1.3.2.3	POC_CP-SJR-C-0192-O AND POC_CP-SJR-C-020- O OR POC_CP-SJR-C-021-O OR POC_CP-SJR-C-023-O
POC_CP-SJR-C-023-O	Pre-established Session: PoC Client initiates Pre- arranged PoC Group Session, or joins Chat PoC Group Session (sending SIP REFER request) PoCV1.0mod	6.1.3.2.3	POC_CP-SJR-C-019-O
POC_CP-SJR-C-024-O	Pre-established Session: PoC Client releases a Pre- established Session PoCV1.0mod	6.1.3.2.4	POC_CP-SJR-C-019-O
POC_CP-SJR-C-025-O	Pre-established Session: Re-joining a PoC Session PoCV1.0mod	6.1.5.2	POC_CP-SJR-C-019-O
<b>Terminating Client Procedures</b>			
POC_CP-SJR-C-026-M	PoC Client invited to a PoC Session: General INVITE procedure	6.2.1.1 5.4	POC_CP-SJR-C-027-O OR POC_CP-SJR-C-028-O POC_CP
POC_CP-SJR-C-027-O	PoCV1.0mod PoC Client invited to a PoC Session: Automatic Answer Mode PoCV1.0mod	6.2.1.2 6.2.1.1.a	
POC_CP-SJR-C-028-O	PoC Client invited to a PoC Session: Manual Answer Mode PoCV1.0mod	6.2.1.3 6.2.1.1.a	
POC_CP-SJR-C-029-O	PoC Client invited to a PoC Session: Manual Answer Override PoCV1.0mod	6.2.1.2 6.2.1.1.a	
Releasing/ Leaving a Session	1	<u>.</u>	
Originating Client Procedures			
POC_CP-SJR-C-030-M	On Demand Session: Leaving a PoC Session: Release the floor PoCV1.0	6.1.6.1	
POC_CP-SJR-C-031-M	On Demand Session: Leaving a PoC Session SIP BYE PoCV1.0	6.1.6.1	
POC_CP-SJR-C-032-O	Pre-established Session:	6.1.6.2	

	Leaving a PoC Session: Generate SIP REFER PoCV1.0		
POC_CP-SJR-C-033-O	Proc V1.0 Pre-established Session: Leaving a PoC Session - receive SIP NOTIFY PoCV1.0	6.1.6.2	
POC_CP-SJR-C-034-O	Pre-established Session: Leaving a PoC Session – display information contained in SIP NOTIFY	6.1.6.2	POC_CP-SJR-C-033-O
	PoCV1.0		
POC_CP-SJR-C-035-O	On-demand Session: Releasing a PoC Session: Release the floor PoCV1.0	6.1.16.1	
POC_CP-SJR-C-036-M	On Demand Session: Releasing a PoC Session PoCV1.0	6.1.16.1	POC_CP-SJR-C-035-O
POC_CP-SJR-C-037-O	Pre-established Session: Releasing a PoC Session PoCV1.0	6.1.16.2	POC_CP-SJR-C-035-O
POC_CP-SJR-C-038-O	Pre-established Session: Releasing a PoC Session - receive SIP NOTIFY PoCV1.0	6.1.16.2	POC_CP-SJR-C-035-O
POC_CP-SJR-C-039-O	Pre-established Session: Releasing a PoC Session – display information contained in SIP NOTIFY	6.1.16.2	POC_CP-SJR-C-035-O AND POC_CP-SJR-C-038- O
	PoCV1.0		
Terminating Client Procedures         POC_CP-SJR-C-040-M	PoC Client receiving a PoC Session Release Request: On-demand case PoCV1.0	6.2.3.1	
POC_CP-SJR-C-041-O	PoC Client receiving a PoC Session Release Request: Pre-established case PoCV1.0	6.2.3.2	POC_CP-SJR-C-037-O
Cancel a PoC Session			
POC_CP-SJR-C-042-M	Originating PoC Client canceling a PoC Session initiation - on-demand case PoCV1.0	6.1.11.1	
POC_CP-SJR-C-043-M	Terminating PoC Client support of reception of the SIP CANCEL	6.2.6.1	

request: On-demand case	
PoCV1.0	

### A.3.2 PoC Server

Item	Function	Reference	Requirement
Participating PoC Function			
Processing requests initiated by Serve		1	
POC_CP-SJR-S-001-M	General process for SIP INVITE requests and SIP 200 "OK" responses during PoC Session initiation PoCV1.0mod	7.3.1.1	POC_CP-SJR-S-002-M OR POC_CP-SJR-S-003-O
POC_CP-SJR-S-002-M	SDP offer generation: on demand case PoCV2.0	7.3.1.1a	
POC_CP-SJR-S-003-O	SDP offer generation: pre-established case PoCV2.0	7.3.1.1b	POC_CP-SJR-S-006-O OR POC_CP-SJR-S-011-O
POC_CP-SJR-S-004-M	SDP answer generation PoCV2.0	7.3.1.1c	POC_CP-SJR-S-007-O OR POC_CP-SJR-S-008-O OR POC_CP-SJR-S-009-O
POC_CP-SJR-S-005-O	Includes the Nick Name in the Authenticated Originator's PoC Address PoCV1.0	7.3.1.1, 7.3.2.1	
POC_CP-SJR-S-006-O	Pre-established Session initiation requests PoCV1.0mod	7.3.1.2 7.3.1.1.b	POC_CP-SJR-S-007-O OR POC_CP-SJR-S-008-O
POC_CP-SJR-S-007-O	Respond to Pre- established Session requests with SIP 403 "Forbidden" response if feature is not supported PoCV1.0	7.3.1.2	
POC_CP-SJR-S-008-O	Respond to Pre- established Session requests for case where feature is supported PoCV1.0	7.3.1.2	
POC_CP-SJR-S-009-O	Pre-established Session modification request to change media capabilities while not in a PoC Session PoCV2.0	7.3.1.3	POC_CP-SJR-S-006-O AND POC_CP-SJR-S-007- O
POC_CP-SJR-S-010-M	PoC Session initiation using On-demand Session PoCV1.0mod	7.3.1.4 7.3.1.1.a	

POC_CP-SJR-S-011-O	PoC Session Initiation Using Pre-established Session	7.3.1.5 7.3.1.1.b	
	PoCV1.0mod		
Processing requests terminated		1	
POC_CP-SJR-S-013-M	SDP offer generation	7.3.2.1a	POC_CP-SJR-S-014-M OR
	PoCV1.0	E3	POC_CP-SJR-S-015-O
POC_CP-SJR-S-014-M	SDP answer generation in on demand case PoCV1.0	7.3.2.1b E3	POC_CP-SJR-S-018-O OR POC_CP-SJR-S-020-M
POC_CP-SJR-S-015-O	SDP answer generation in pre-established case PoCV1.0mod	7.3.2.1c E3	POC_CP-SJR-S-019-O OR POC_CP-SJR-S-021-O
POC_CP-SJR-S-016-M	PoC Session invitation	7.3.2.1	
	request	7.3.2.1.a	
	PoCV1.0mod	7.3.2.2	
POC_CP-SJR-S-017-O	PoC Session Invitation	7.3.2.1	
	request respecting QoE	7.3.2.1.a	
	profiles	7.3.2.2	
	PoCV1.0mod	E.3.2	
		5.8	
POC_CP-SJR-S-018-O	Automatic answer (On-	7.3.2.1	
	demand Session)	7.3.2.1.b	
	PoCV1.0mod	7.3.2.2.1	
POC_CP-SJR-S-019-O	Automatic answer (Pre-	7.3.2.1	
	established Session)	7.3.2.1.c	
	PoCV1.0mod	7.3.2.2.2	
POC_CP-SJR-S-020-M	Manual answer (On-	7.3.2.1	
	demand Session)	7.3.2.1.a	
	PoCV1.0mod	7.3.2.2.3	
POC_CP-SJR-S-021-O	Manual answer using Pre-	7.3.2.1	
	established Session	7.3.2.1.c	
	PoCV1.0mod	7.3.2.2.4	
<b>Controlling PoC Function</b>			
Requests terminated by the Con	ntrolling PoC Function	•	
POC_CP-SJR-S-024-M	General - Server behavior on receipt of SIP INVITE	7.2.1.1 7.2.1.1.a	
	PoCV1.0mod	7011	
POC_CP-SJR-S-025-O	General - Inclusion of supported SIP methods in	7.2.1.1	
	the SIP 200 "OK" response	7.2.1.1.a	
	PoCV1.0mod		
POC CP-SJR-S-026-O	General – inclusion of	7.2.1.1	
	media parameter in the MIME SDP body when sending SIP 488 "not acceptable here"	7.2.1.1.a	
	PoCV1.0mod		

POC_CP-SJR-S-027-M	Ad-hoc PoC Group and 1-1 PoC Session setup	7.2.1.1 7.2.1.1.a
	request	7.2.1.2
	PoCV1.0mod	1.2.1.2
POC_CP-SJR-S-028-M	Ad-hoc PoC Group and	7.2.1.1
	1-1 PoC Session setup	7.2.1.1.a
	request with Confirmed	7.2.1.2
	Indication	
	PoCV1.0mod	
POC_CP-SJR-S-029-O	Ad-hoc PoC Group and	7.2.1.1
	1-1 PoC Session setup	7.2.1.1.a
	request with Unconfirmed	7.2.1.2
	Indication	7.2.1.1.a
	PoCV1.0mod	
POC_CP-SJR-S-030-M	Pre-arranged PoC Group	7.2.1.1
	Session setup request	7.2.1.1.a
	PoCV1.0mod	7.2.1.3
		7.2.1.3.1
POC_CP-SJR-S-031-M	Pre-arranged PoC Group	7.2.1.1
	Session setup request	7.2.1.1.a
	with Confirmed	7.2.1.3
	Indication in General	7.2.1.3.1
	PoCV1.0mod	
POC_CP-SJR-S-032-O	Pre-arranged PoC Group	7.2.1.1
	Session setup request	7.2.1.1.a
	with Unconfirmed	7.2.1.3
	Indication in General	7.2.1.3.1
	PoCV1.0mod	7.2.1.4
POC_CP-SJR-S-033-M	Rejoining PoC Session	7.2.1.4
	request	
	PoCV1.0	
POC_CP-SJR-S-035-M	Joining Chat PoC Group	7.2.1.5
	Session	
	PoCV1.0	
Requests originated by the Controlling	,	
POC_CP-SJR-S-037-M	General - PoC Server	7.2.2.1
	behavior when generating	7.2.2.2
	a SIP request: PoC Session invitation request	7.2.2.1.a
	and SDP offer generation	
	PoCV1.0mod	
POC_CP-SJR-S-038-M	PoC Session invitation	7.2.2.1
	request with Confirmed	7.2.2.1.a
	Indication	7.2.2.1.a 7.2.2.2
	PoCV1.0mod	1.2.2.2
POC CP-SJR-S-039-0	PoC Session invitation	7.2.2.1
	request with Unconfirmed	7.2.2.1.a
	Indication	7.2.2.1.a 7.2.2.2
	PoCV1.0mod	1.2.2.2
	PoCV1.0mod	

POC_CP-SJR-S-040-O	PoC Session invitation request: Alternative IP address or port number indication	7.2.2.1 7.2.2.1.a 7.2.2.2	
	PoCV1.0mod		
POC_CP-SJR-S-041-M	PoC Session invitation request: PoC Session from Inviting PoC Client compliant only to the PoC version 1.0 specification PoCV2.0	7.2.2.1	
Delessing/Lessing a Service	F0C V2.0		
Releasing/ Leaving a Session Participating PoC Function			
Processing requests initiated by	Sarvad Usar		
POC CP-SJR-S-041-M		7.3.1.10.1	
POC_CP-SJK-S-041-M	SIP BYE request (On- demand Session) PoCV1.0	7.3.1.10.1	
POC_CP-SJR-S-042-O	SIP REFER with method set to BYE (Pre- established Session) PoCV1.0	7.3.1.10.2	
POC_CP-SJR-S-043-O	SIP REFER BYE request (Pre-established Session) PoCV1.0	7.3.1.10.3	
POC_CP-SJR-S-044-O	Pre-established Session: Procedures of PoC Session release from User Plane PoCV1.0	7.3.1.15	
Processing requests terminated			
POC_CP-SJR-S-045-M	SIP BYE request (On- demand Session) PoCV1.0	7.3.2.6.1	
POC_CP-SJR-S-046-O	SIP BYE Request (Pre- established Session) PoCV1.0	7.3.2.6.2	
POC_CP-SJR-S-047-O	Leaving a PoC Session when using a Pre- established Session PoCV1.0	7.3.2.6.3	POC_CP-SJR-C-037-O
Controlling PoC Function	1	1	
Requests terminated by the Con	trolling PoC Function		
POC_CP-SJR-S-048-M	Leaving PoC Session request using SIP BYE PoCV1.0	7.2.1.9.1	
POC_CP-SJR-S-049-O	Processing requests for leaving a PoC Session (for Pre-established Session case) using SIP REFER PoCV1.0	7.2.1.9.2	POC_CP-SJR-C-037-O

POC_CP_SJR-S-050-O	Processing requests for leaving a PoC Session (within Pre-established Session case) using SIP BYE PoCV2.0	7.2.1.9.3	POC_CP-SJR-C-037-O
Cancel a PoC Session			
POC_CP-SJR-S-051-M	Participating PoC Server processing requests initiated by served PoC User sending SIP CANCEL request PoCV1.0	7.3.1.9	
POC_CP-SJR-S-052-M	Participating PoC Server processing requests terminated by served PoC User sending SIP CANCEL request PoCV1.0	7.3.2.5	
POC_CP-SJR-S-053-M	Requests terminated by the Controlling PoC Function: Cancel PoC Session setup request PoCV1.0	7.2.1.10	
POC_CP-SJR-S-054-M	Requests initiated by the Controlling PoC Function: Cancel of PoC Session invitation request PoCV1.0	7.2.2.4	

# A.4 PoC Session-related Features (SRF)

#### A.4.1 PoC Client

Item	Function	Reference	Requirement
Session Modification			
POC_CP-SRF-C-001-M	PoC Session modification: General procedures: INVITE request PoCV1.0	6.1.4.1	
POC_CP-SRF-C-002-O	PoC Session modification: General procedures – SIP UPDATE request PoCV1.0	6.1.4.1	
POC_CP-SRF-C-003-O	PoC Session modification: PoC Client placing Media on hold PoCV1.0mod	6.1.4.2	POC_CP-SRF-C-004-O

POC_CP-SRF-C-004-O	PoC Session modification: PoC Client placing Media off hold PoCV1.0mod	6.1.4.3	POC_CP-SRF-C-003-O
POC_CP-SRF-C-005-O	PoC Session modification: User Plane adaptation: Modifying Media capabilities during an ongoing PoC Session PoCV1.0mod	6.1.4.4	
POC_CP-SRF-C-006-M	PoC Session modification: SIP Session refresh (receiving 2000K) PoCV1.0	6.1.4.5	
POC_CP-SRF-C-007-O	PoC Session modification: SIP Session expiration PoCV1.0	6.1.4.5	
POC_CP-SRF-C-008-O	PoC Session modification: Adding and disconnecting Media PoCV2.0	6.1.4.6	
POC_CP-SRF-C-009-O	PoC Session modification: Adding and disconnecting Media (receiving 2000K) PoCV2.0	6.1.4.6	POC_CP-SRF-C-008-O
Originating Client Procedure		•	
POC_CP-SRF-C-010-M	PoC Session modification: Adding PoC User to PoC Session: Invited PoC User in Manual Answer Mode (sending REFER message and receiving NOTIFY request sharing REFER's dialog) PoCV1.0mod	6.1.7	
POC_CP-SRF-C-011-M	PoC Session modification: Adding a PoC User to PoC Session: Invited PoC User in Automatic Answer Mode (sending REFER message and receiving NOTIFY request sharing REFER's dialog) PoCV1.0mod	6.1.7	

POC_CP-SRF-C-012-O	Adding a PoC User - notification to the PoC User about the information received in the body of the NOTIFY request: in Ad-hoc PoC Group, Pre-arranged PoC Group. PoCV1.0mod	6.1.7	
Terminating Client Procedures		Т	
POC_CP-SRF -C-013-M	PoC Client receiving a PoC Session modification request (send SIP 200 OK after receiving SIP UPDATE or SIP re- INVITE)	6.2.2, 6.2.2.a	
	PoCV1.0		
POC_CP-SRF -C-014-M	PoC Client receiving a PoC Session modification request (user plane adaptation) PoCV1.0	6.2.2.b, 6.2.1.1.a	POC_CP-SRF -C-013-O
POC_CP-SRF -C-015-O	PoC Client receiving request to add and disconnect media (send SIP 200 OK) PoCV1.0	6.2.2.c, 6.2.1.1.a	POC_CP-SRF -C-013-O
Sending Discrete Media			
POC_CP-SRF-C-016-O	Originating PoC Client sending a Discrete Media as a SIP MESSAGE PoCV2.0	6.1.15 [OMA-IM- TS]	[OMA-IM-TS]: ERELD:MSF Section "pager mode"
POC_CP-SRF-C-017-O	Terminating PoC Client receiving Discrete Media in SIP MESSAGE PoCV2.0	6.2.8 [OMA-IM- TS]	[OMA-IM-TS]: ERELD:MSF Section "pager mode"

## A.4.2 PoC Server

Item	Function	Reference	Requirement
Session Modification			
Participating PoC Function			
Processing requests initiated by Served	l User		
POC_CP-SRF-S-001M	PoC Session modification request during an ongoing PoC Session PoCV1.0mod	7.3.1.6	POC_CP-SRF-S-002-O OR POC_CP-SRF-S-003-O

POC_CP-SRF-S-002-O	PoC Session modification request during an ongoing PoC Session if feature is not supported PoCV1.0mod	7.3.1.6
POC_CP-SRF-S-003-O	PoC Session modification request during an ongoing Poc Session if feature is supported PoCV1.0mod	7.3.1.6
POC_CP-SRF-S-004-M	SIP SUBSCRIBE requests containing URIs not owned by this PoC Server PoCV1.0	7.3.1.7
POC_CP-SRF-S-005-M	SIP REFER request containing URIs not owned by this PoC Server PoCV2.0	7.3.1.8
POC_CP-SRF-S-006-O	Responding to SIP REFER requests when Pre-established Session is supported PoCV1.0	7.3.1.8
Processing requests terminated by Se	erved User	· · ·
POC CP-SRF-S-007-M	PoC Session Modification	7.3.2.3
_	PoCV1.0	
POC_CP-SRF-S-008-M	SIP NOTIFY request PoCV1.0	7.3.2.4
Controlling PoC Function		
Requests terminated by the Controlli	ing PoC Function	
POC CP-SRF-S-009-M	PoC Session modification	7.2.1.7
_	(changes to media	7.2.2.5
	capabilities) PoCV1.0mod	7.2.1.1a
POC_CP-SRF-S-010-O	Updating of media	7.2.1.7
	capabilities according to	7.2.2.5
	local policy PoCV1.0mod	7.2.1.1a
POC_CP-SRF-S-011-M	Adding Participants to PoC Session	7.2.1.8
	PoCV1.0mod	7.2.1.9
POC_CP-SRF-S-012-O	PoC Server terminating the implicit subscription and indicating to the PoC Client PoCV1.0mod	7.2.1.8 7.2.1.17

Sending Discrete Media			
POC_CP-SRF-S-013-M	PoC Server roles establishment: Discrete Media request PoCV2.0	7.2.1.23 [OMA-IM- TS]	[OMA-IM-TS]: ERELD:MSF Section "pager mode"
POC_CP-SRF-S-014-M	Participating PoC Function- Processing requests initiated by the served PoC User: Discrete Media request PoCV2.0	7.3.1.16 [OMA-IM- TS]	[OMA-IM- TS]:ERELD:MSF Section "pager mode"
POC_CP-SRF-S-015-M	Participating PoC Function- Processing requests terminated by the served PoC User: Discrete Media PoCV2.0	7.3.2.8 [OMA-IM- TS]	[OMA-IM-TS]:ERELD- MSF Section "pager mode"
POC_CP-SRF-S-016-M	Requests initiated by Controlling PoC Function: Discrete Media request PoCV2.0	7.2.2.3 [OMA-IM- TS]	[OMA-IM-TS]:ERELD- MSF Section "pager mode"
POC_CP-SRF-S-017-M	Requests received by Controlling PoC Function: Discrete Media request PoCV2.0	7.2.2.7 [OMA-IM- TS]	[OMA-IM-TS]:ERELD- MSF Section "pager mode"
PoC Server Role Establishment			
POC_CP-SRF-S-018-M	Determination of PoC Server role as a Participating and/or Controlling PoC Function PoCV1.0	7.1	
POC_CP-SRF-S-019-M	Reception of initial SIP INVITE request – mobile initiating trigger detection point PoCV1.0	7.1.1 7.3.2.1 7.3.1.4	
POC_CP-SRF-S-020-O	Replace warning text with text in specified language PoCV2.0	7.2.1.1b 5.6	
POC_CP-SRF-S-021-M	PoC Server role establishment: Reception of initial SIP INVITE request – Controlling PoC Function PoCV1.0	7.1.1 7.2.1.1b 7.2.1.3 7.2.1.4 7.2.1.5	
POC_CP-SRF-S-022-M	PoC Server role establishment: Reception of initial SIP INVITE request – Participating PoC Function PoCV1.0	7.1.1 7.3.2.2	

	1		11
POC_CP-SRF-S-023-M	PoC Server role establishment: Reception of initial SIP INVITE request – SIP URI unknown, send SIP 404 PoCV1.0	7.1.1	
POC_CP-SRF-S-024-O	PoC Server role establishment: Forward to PoC Box if Unconditional forward invitations is set to true PoCV1.0	7.1.1 7.3.2.2.5.1	POC_CP-PBO-C-005-O
POC_CP-SRF-S-025-M	PoC Server role establishment: Reception of SIP REFER request, if originating PoC service trigger PoCV1.0	7.1.2 7.3.1.8	
POC_CP-SRF-S-026-M	PoC Server role establishment: Reception of SIP REFER request, if terminating PoC service trigger PoCV1.0	7.1.2 7.2.1.x 7.2.1.8 7.2.1.9.2 7.2.1.9.4	
POC_CP-SRF-S-027-M	PoC Server role establishment: Reception of SIP MESSAGE request PoCV1.0mod	7.1.3 7.3.1.16 7.3.2.8 7.2.1.23 7.3.1.4 7.3.1.5 7.3.2.2	POC_CP-SRF-S-013-O OR POC_CP-FDC-C-002-O
POC_CP-SRF-S-028-M	PoC Server role establishment: Reception of SIP SUBSCRIBE request PoCV1.0mod	7.1.4 7.3.1.7	
Session Policy Control Procedures	·	•	
POC_CP-SRF-S-029-M	PoC Session joining policy PoCV1.0	7.2.1.6	
POC_CP-SRF-S-030-M	PoC Session initiation policy PoCV1.0	7.2.1.14	
POC_CP-SRF-S-031-M	PoC Session initiation policy for Pre-arranged PoC Group Session PoCV1.0	7.2.1.14.1	
POC_CP-SRF-S-034-M	PoC Session adding policy PoCV2.0	7.2.1.15	
POC_CP-SRF-S-035-M	PoC Session release policy	7.2.1.16	

	PoCV2.0		
POC_CP-SRF-S-037-M	PoC Session Participant information policy PoCV2.0	7.2.1.18	
POC_CP-SRF-S-039-O	Group Advertisement policy PoCV2.0	7.2.1.20	
POC_CP-SRF-S-040-M	Adding Media to a PoC Session policy PoCV2.0	7.2.1.21	
POC_CP-SRF-S-041-M	Remove Media from a PoC Session policy PoCV2.0	7.2.1.22	
SIP Session Timer			
POC_CP-SRF-S-045-M	Processing of SIP Session timer expiry PoCV1.0	7.3.1.13	
Subscribing to Participant Information	n		
POC_CP-SRF-S-046-O	Requests initiated by the PoC Server performing the Participating PoC Function: Subscribing to Participant information PoCv2.0	7.3.3.1	

## A.5 Session-unrelated Features (SUF)

## A.5.1 PoC Client

Item	Function	Reference	Requirement
POC_CP-SUF-C-001-M	Originating PoC Client Privacy requested by PoC User PoCV1.0	6.1.3.1	
POC_CP-SUF-C-002-O	Originating PoC Client subscription to the conference state event package (sending SIP SUBSCRIBE request) for Pre-established Session PoCV1.0	6.1.10	
POC_CP-SUF-C-003-O	Originating PoC ClientsSubscription to the conference state event package (sending SIP SUBSCRIBE request) for On-demand Session PoCV1.0	6.1.10	

Group Advertisement			
POC_CP-SUF-C-004-O	PoC Client Receiving a Group Advertisement PoCV1.0	6.2.5	
POC_CP-SUF-C-005-O	PoC Client Sending a Group Advertisement (sending SIP MESSAGE) PoCV1.0	6.1.9	
Instant Personal Alert			
POC_CP-SUF-C-006-O	Originating PoC Client Sending an Instant Personal Alert (sending SIP MESSAGE) PoCV1.0	6.1.8	
POC_CP-SUF-C-007-M	Terminating PoC Client receiving an Instant Personal Alert: receiving SIP MESSAGE PoCV1.0	6.2.4	POC_CP-SUF-C-0016-O OR POC_CP-SUF-C-0017- O
POC_CP-SUF-C-0016-O	Terminating PoC Client receiving an Instant Personal Alert: rejecting received MESSAGE message. PoCV1.0	6.2.4	
POC_CP-SUF-C-0017-O	Terminating PoC Client receiving an Instant Personal Alert: sending 200 OK response to received MESSAGE message. PoCV1.0	6.2.4	
POC_CP-SUF-C-008-O	Terminating PoC Client receiving an Instant Personal Alert: initiating 1-1 PoC Session PoCV1.0	6.2.4	
PoC Service Settings	1		1
POC_CP-SUF-C-009-O	PoC Client: PoC Service Setting procedure – initiation of SIP PUBLISH request (PUBLISH for update, removal, or refresh of PoC Service Settings) PoCV1.0mod	6.1.2	

POC_CP-SUF-C-010-O	PoC Client: Indication of setting results after receiving SIP 200 "OK" response to PUBLISH for update, removal, or refresh of PoC Service Settings PoCV1.0	6.1.2	
POC_CP-SUF-C-016-O	Setting of the "Privacy" PoC Service Setting. PoCV2.0	6.1.1.1, 6.1.2	
Presence		·	
POC_CP-SUF-C-013-O	Presence procedures PoCV1.0	C.3	POC_CP-SUF-C-014-O OR POC_CP-SUF-C-018-O
POC_CP-SUF-C-014-O	The PoC Client collaborates with the presence source and watcher entities when residing in the same UE. PoCV1.0	C.3	POC_CP-SUF-C-013-O
POC_CP-SUF-C-015-O	Only when the PoC Server is not enabled to publish presence information on behalf of the PoC User, then the Presence Source residing in the same UE as the PoC Client publishes the presence information for the elements specified in subclause C.1 "Availability for PoC- Session Service". PoCV1.0	C.3	POC_CP-SUF-C-013-O

#### A.5.2 PoC Server

Item	Function	Reference	Requirement
POC_CP-SUF-S-001-M	Controlling PoC Function: PoC Session Participant information requests	7.2.1.11 7.2.1.11.1 7.2.1.11.2	
	PoCV1.0	7.2.1.18	
POC_CP-SUF-S-002-M	Controlling PoC Function: Terminate subscriptions for terminated PoC Sessions PoCV1.0	7.2.1.11.3	

DOC OD SLIE S 002 O	Controlling D. C.F.	7 2 1 1 1 1	1
POC_CP-SUF-S-003-O	Controlling PoC Function: Sending of SIP NOTIFY when subscribed state changes PoCV1.0	7.2.1.11.1	
POC_CP-SUF-S-004-O	Controlling PoC Function: Limiting rate of SIP NOTIFY requests PoCV1.0	7.2.1.11.2	POC_CP-SUF-S-003-O
POC_CP-SUF-S-005-O	Controlling PoC Function: PoC Server should avoid sending SIP Notify to a PoC Client at the same time as a Talk Burst is sent or received from same PoC Client PoCV1.0	7.2.1.11.2	
POC_CP-SUF-S-006-M	Requests terminated by Controlling PoC Function: SIP Session refresh procedure PoCV1.0	7.2.1.13	
POC_CP-SUF-S-007-M	Requests initiated by Controlling PoC Function: Removal of Participant from PoC Session PoCV1.0	7.2.2.4	
POC_CP-SUF-S-008-O	Requests initiated by Controlling PoC Function: PoC Session modification of media capabilities for one SIP Session in an ongoing PoC Session PoCV1.0	7.2.2.5	
Group Advertisement		•	•
POC_CP-SUF-S-009-O	Participating PoC Function processing requests initiated by the served PoC User: Group Advertisement request PoCV1.0	7.3.1.11	
POC_CP-SUF-S-010-O	Participating PoC Function processing requests terminated by the Served PoCUser: Group Advertisement requests (receive SIP MESSAGE) PoCV1.0	7.3.2.7	POC_CP-SUF-S-011-O OR POC_CP-SUF-S-012-O

DOC CD SUE S A11 O	Dertisinating DeC	7227	
POC_CP-SUF-S-011-O PoCV1.0	Participating PoC Function processing requests terminated by the Served PoC User: Group Advertisement request reject when not supported by the PoC Server PoCV1.0	7.3.2.7	
POC_CP-SUF-S-012-O	Participating PoC Function processing requests terminated by the served PoCUser: Group Advertisement request procedure when feature is supported PoCV1.0	7.3.2.7	
POC_CP-SUF-S-013-O	Participating PoC Function processing requests terminated by the served PoC User: Group Advertisement respecting privacy PoCV1.0	7.3.2.7	
POC_CP-SUF-S-014-O	Requests terminated by Controling PoC Function: Group Advertisement requests (SIP MESSAGE request) PoCV1.0	7.2.1.12	POC_CP-SUF-S-015-O OR POC_CP-SUF-S-016-O
POC_CP-SUF-S-015-O	Requests terminated by Controling PoC Function: Group Advertisement request reject when not supported by the PoC Server PoCV1.0	7.2.1.12	
POC_CP-SUF-S-016-O	Requests terminated by Controling PoC Function: Group Advertisement request procedure when feature is supported PoCV1.0	7.2.1.12	
POC_CP-SUF-S-017-O PoCV1.0	Requests initiated by Controling PoC Function: Group Advertisement request sending	7.2.2.7	
Instant Personal Alert		1	
POC_CP-SUF-S-018-M	Instant Personal Alert procedure at originating PoC Server PoCV1.0	7.4.1.1	

POC_CP-SUF-S-019-M	Instant Personal Alert procedure at terminating PoC Server PoCV1.0	7.4.1.2	
PoC Service Settings			
POC_CP-SUF-S-020-M	Participating PoC Function: update, removal, or refresh PoC Service Setting procedure (processing SIP PUBLISH requests) PoCV1.0	7.3.1.14	
POC_CP-SUF-S-028-O	Acceptance procedures for the "Privacy" PoC Service Setting. PoCV2.0	7.3.1.14	
Conference URI	· · ·		
POC_CP-SUF-S-021-M	Handling of a request URI of a Conference-Factory- URI that is not allocated on the PoC Server PoCV1.0	7.5.1	
POC_CP-SUF-S-022-M	Handling of a SIP INVITE with a request URI of a Conference URI that is not allocated on the PoC Server performing the Controlling PoC Function PoCV1.0	7.5.2	
Presence			I
POC_CP-SUF-S-023-O	PoC Server acting as a presence source PoCV1.0	C.2.1	POC_CP-SUF-S-024-O AND POC_CP-SUF-S-025- O AND POC_CP-SUF-S- 026-O
POC_CP-SUF-S-024-O	PoC Server acting as a presence source for PoC Registration and de- registration PoCV1.0	C.2.1.1	POC_CP-SUF-S-023-O
POC_CP-SUF-S-025-O	PoC Server sets the "PoC- Session participation" presence information element to the value of "closed" (as defined in subclause C.1.5 "PoC Session participation") at registration and de- registration. PoCV1.0	C.2.1.1	POC_CP-SUF-S-024-O

POC_CP-SUF-S-026-O	PoC Server acting as a presence source for Incoming PoC Session Barring (ISB) PoCV1.0	C.2.1.2	POC_CP-SUF-S-023-O
POC_CP-SUF-S-027-O	PoC Server acting as a presence source for Incoming Instant Personal Alert Barring (IAB) PoCV1.0	C.2.1.3	POC_CP-SUF-S-023-O

## A.6 PoC Box (PBO)

## A.6.1 UE PoC Box (client functionality)

Item	Function	Reference	Requirement
POC_CP-PBO-C-001-O	Register with UE PoC Box feature tag s and the contact address of the UE PoC Box. PoCV2.0	6.1.1.1	POC_CP-REG-C-001-M
POC_CP-PBO-C-002-O	Setting of "PoC Box use" PoC Service Setting. PoCV2.0	6.1.2	
POC_CP-PBO-C-003-O	De-Register with UE PoC Box feature tag PoCV2.0	6.1.1.2	POC_CP-REG C-005-M
POC_CP-PBO-C-004-O	Reject routing to recipient's PoC Box PoCV2.0	6.1.3.3.1 6.1.3.3.2	
POC_CP-PBO-C-005-O	Enforce routing to recipient's PoC Box PoCV2.0	6.1.3.3.1 6.1.3.3.2	POC_CP-PBO-C-006-O
POC_CP-PBO-C-006-O	Notification of PoC Session establishment with PoC Box in 200OK response for feature tag 'sip.automata' PoCV2.0	6.1.3.3.1 6.1.3.3.2	POC_CP-PBO-C-005-O
POC_CP-PBO-C-007-O	Notification of PoC Session establishment with UE PoC Box in 200OK response for feature tag 'sip.actor' with the value 'principal' along with the feature tag 'sip.automata' PoCV2.0	6.1.3.3.1 6.1.3.3.2	POC_CP-PBO-C-005-O
POC_CP-PBO-C-008-O	PoC Session decline with forward to UE PoC Box PoCV2.0	6.2.3.1	

POC_CP-PBO-C-009-O	UE PoC Box – Invited to PoC Session PoCV2.0	8.1 8.1.1 8.1.2 8.3 8.3.1	
POC_CP-PBO-C-0010-O	UE PoC Box – PoC Session release PoCV2.0	8.3.2	POC_CP-PBO-S-010-O
POC_CP-PBO-C-011-O	Procedures initiated by UE PoC Box – Leaving a PoC Session (on demand case) PoCV2.0	8.3.3	

## A.6.2 NW PoC Box (server functionality)

Item	Function	Reference	Requirement
POC_CP-PBO-S-001-O	Network PoC Box –	8.1	POC_CP-PBO-S-009-O
	Invited to PoC Session	8.1.1	
	PoCV2.0	8.1.2	
		8.1.3	
		8.2.1	
POC_CP-PBO-S-002-O	Network PoC Box – PoC Session release PoCV2.0	8.2.2	
POC_CP-PBO-S-003-O	Procedures initiated by NW PoC Box – Leaving a PoC Session (on demand case) PoCV2.0	8.2.3	POC_CP-PBO-S-003-O
POC_CP-PBO-S-004-O	Network PoC Box – Acceptance of the PoC Session invitation initiated by the Inviting PoC Client compliant only to the PoC version 1.0 specification PoCV2.0	8.1.3.1	

#### A.6.3 PoC Server

Item	Function	Reference	Requirement
POC_CP-PBO-S-004-O	Reject PoC Box from entering a Chat PoC Group Session	7.2.1.1b	
	PoCV2.0		
POC_CP-PBO-S-005-O	Controlling PoC Server: PoC Session Initiation procedures for PoC Box	7.2.2.2.	
	PoCV2.0		

POC_CP-PBO-S-006-O	Participating Poc Server: PoC Session initiation procedures for PoC Box	7.3.2.2	
	PoCV2.0		
POC_CP-PBO-S-007-O	Forward Invitation to a Poc Box: Determination of routing to a PoC Box upon an incoming invitation PoCV2.0	7.3.2.2.5 7.3.2.2.5.1	POC_CP-PBO-S-005-O AND POC_CP-PBO-S-006- O
POC_CP-PBO-S-008-O	Forward Invitation to a PoC Box: Determination of routing to a NW PoC Box upon failure to receive a valid SIP2xx response PoCV2.0	7.3.2.2.5 7.3.2.2.5.2	POC_CP-PBO-S-011-O
POC_CP-PBO-S-009-O	Forward Invitation to a PoC Box: Forward Invitation to a NW PoC Box: PoCV2.0	7.3.2.2.5 7.3.2.2.5.3	POC_CP-PBO-S-007-O OR POC_CP-PBO-S-008-O
POC_CP-PBO-S-010-O	Forward Invitation to a PoC Box: Forward Invitation to a UE PoC Box: PoCV2.0	7.3.2.2.5 7.3.2.2.5.4	POC_CP-PBO-S-007-O
POC_CP-PBO-S-011-O	Acceptance procedures for "PoC Box use" PoC Service Setting. PoCV2.0	7.3.1.14	
POC_CP-PBO-S-012-O	Forward Invitation to a PoC Box: Forward Invitation from Inviting PoC Client compliant only to the PoC version 1.0 specification to a NW PoC Box: PoCV2.0	7.3.2.1 7.3.2.2.5.3	POC_CP-PBO-S-009-O
POC_CP-PBO-S-013-O	Participating PoC Function: PoC Server indicates the anonymity of Invited PoC User(s) in the invitation to Ad-hoc PoC Group Session and 1-1 PoC Session; Forwarding the invitation to a UE PoC Box PoCV2.0	7.3.1.1 7.3.2.2.5.4	
POC_CP-PBO-S-014-O	Including a Warning header with appropriate warning text in the generated error response PoCV2.0	8.1.1 5.6	

# A.7 PoC Dispatcher (DIS)

## A.7.1 PoC Client

Item	Function	Reference	Requirement
POC_CP-DIS-C-001-O	Register with PoC Dispatcher feature tag PoCV2.0	6.1.1.1	POC_CP-REG-C-002-O OR POC_CP-REG-C-003-O
POC_CP-DIS-C-002-O	PoC Client On-demand Session establishment: Initiation of Dispatch PoC Session PoCV2.0	6.1.3.3.2.1	
POC_CP-DIS-C-003-O	PoC Client Pre-established Session: Initiation of Dispatch PoC Session PoCV2.0	6.1.3.2.1 6.1.3.2.3.1	POC_CP-SJR-C-019-O
POC_CP-DIS-C-004-O	PoC Client acting as PoC Dispatcher transferring Dispatcher Role PoCV2.0	6.1.14	
POC_CP-DIS-C-005-O	PoC Dispatcher or PoC Fleet Member invited to a Dispatch PoC Session in case of Automatic Answer Mode PoCV2.0	6.2.1.2	
POC_CP-DIS-C-006-O	PoC Dispatcher or PoC Fleet Member invited to a Dispatch PoC Session in case of Manual Answer Mode PoCV2.0	6.2.1.3	
POC_CP-DIS-C-007-O	PoC Dispatcher expels another Participant(s) from a Dispatch PoC Session PoCV2.0	6.1.13	

#### A.7.2 PoC Server

Item	Function	Reference	Requirement
POC_CP-DIS-S-001-O	PoC Server - PoC Dispatcher role transfer request PoCV2.0	7.2.1.24	
POC_CP-DIS-S-002-O	Requests terminated by the Controlling PoC Function: PoC Session setup request from PoC Dispatcher PoCV2.0	7.2.1.3.1 7.2.1.3.2 5.6	

POC CP-DIS-S-003-O	Requests terminated by the	7.2.1.3.1
	Controlling PoC Function:	7.2.1.3.3
	Session setup request from	5.6
	PoC Fleet member	
	PoCV2.0	
POC_CP-DIS-S-004-O	Requests initiated by the	7.2.2.2
	Controlling PoC Function:	7.2.1.3.1
	PoC Session invitation	7.2.1.3.2
	request as Dispatch PoC Session	7.2.1.3.3
		7.2.1.24
	PoCV2.0	
POC_CP-DIS-S-005-O	Requests received by the Controlling PoC Function:	7.2.1.4
	Rejoining a Dispatch PoC	5.6
	Session	5.8
	PoCV2.0	5.8.1
		5.8.2
POC_CP-DIS-S-006-O	Participating PoC Server:	7.3.1.1
	PoC Session initiation	7.3.1.2
	procedures:	7.3.2.2.2
	Automatic Answer Mode,	
	Pre-established Session for	
	Dispatch PoC Session	
	PoCV2.0	
Dispatch PoC Session Policy Control		
POC_CP-DIS-S-007-O	PoC Session initiation	7.2.1.14.2
	policy for Dispatch PoC	
	Session for PoC	
	Dispatcher	
	PoCV2.0	
POC_CP-DIS-S-008-O	PoC Session initiation	7.2.1.14.3
	policy for Dispatch PoC Session for PoC Fleet	
	Member	
	PoCV2.0	
POC CP-DIS-S-009-O	PoC Dispatcher role	7.2.1.19
	transfer policy	1.2.1.17
	PoCV2.0	
	10012.0	

# A.8 Quality of Experience (QOE)

## A.8.1 PoC Client

Item	Function	Reference	Requirement
POC_CP-QOE-C-001-O	PoC Client informs PoC Server (Controlling PoC Function) about achieved Local QoE profile when it is not able to achieve the negotiated Local QoE profile	6.2.1.2, 6.2.1.3 5.8	POC_CP-SJR-C-006-M OR POC_CP-SJR-C-019-O

	PoCV2.0		
POC_CP-QOE-C-002-O	Inviting PoC Client - Generating PoC Session establishment requests respecting QoE profiles. PoCV2.0	6.1.3.1 6.1.3.2 6.1.3.3	POC_CP-SJR-C-006-M OR POC_CP-SJR-C-019-O
POC_CP-QOE-C-003-M	PoC Client is provisioned via DM with the authorized QoE profiles and the associated QoS parameters. PoCV2.0	B.1, B.3	
POC_CP-QOE-C-004-O	Invited PoC Client – Generating Session establishment responses respecting QoE Profiles.	6.2.1.1a 6.2.1.2 6.2.1.3	POC_CP-SJR-C-027-O OR POC_CP-SJR-C-028-O

#### A.8.2 PoC Server

Item	Function	Reference	Requirement
POC_CP-QOE -S-001-O	Participating PoC Function – processing requests initiated by served user: Respond to Pre-established Session initiation requests respecting QoE Profiles PoCV2.0	7.3.1.2 e.3.2 5.8 5.8.1	POC_CP-SJR-S-006-O
POC_CP-QOE -S-002-O	Participating PoC Function – processing requests initiated by served user: Pre-established Session modification request to change media capabilities while not in a PoC Session respecting QoE Profiles PoCV2.0	7.3.1.3 E.3.2 5.8 5.8.1	POC_CP-SJR-S-006-O AND POC_CP-SJR-S-009- O
POC_CP-QOE -S-003-M	Participating PoC Function – processing requests initiated by served user: PoC Session initiation using On-demand Session respecting QoE Profiles PoCV2.0	7.3.1.4 E.3.2 5.8 5.8.1	
POC_CP-QOE -S-004-O	Participating PoC Function – processing requests initiated by served user: PoC Session initiation using Pre-established Session respecting QoE Profiles PoCV2.0	7.3.1.5 E.3.2 5.8 5.8.1	POC_CP-SJR-S-006-O

POC_CP-QOE -S-005-M POC_CP-QOE -S-006-O	Participating PoC Function – processing requests initiated by served user: PoC Session modification request during an ongoing PoC Session respecting QoE Profiles PoCV2.0 Participating PoC Function – processing requests	7.3.1.6 E.3.2 5.8 5.8.1 7.3.1.7 E.3.2	POC_CP-SRF-S-003-O
	initiated by served user: SIP SUBSCRIBE requests respecting the use of Resource-Priority header. PoCV2.0	E.3.2 5.8 5.8.1	
POC_CP-QOE -S-007-O	Participating PoC Function – processing requests initiated by served user: SIP session release respecting the use of Resource-Priority header. PoCV2.0	7.3.1.10.1 7.3.1.10.2 7.3.1.10.3 E.3.2 5.8 5.8.1	POC_CP-SJR-S-0941-M OR POC_CP-SJR-S-042-O OR POC_CP-SJR-S-043-O
POC_CP-QOE -S-008-O	<ul> <li>Participating PoC Function <ul> <li>processing requests</li> <li>initiated by served user:</li> </ul> </li> <li>Simultaneous PoC Sessions <ul> <li>control procedures</li> <li>respecting the use of</li> <li>Resource-Priority header.</li> </ul> </li> <li>PoCV2.0</li> </ul>	7.3.1.12.2 7.3.1.12.3 E.3.2, 5.8, 5.8.1	POC_CP-SRF-S-042-O AND POC_CP-SRF-S-043- O OR POC_CP-SRF-S-044- O
POC_CP-QOE -S-009-O	<ul> <li>Participating PoC Function <ul> <li>processing requests</li> <li>initiated by served user:</li> </ul> </li> <li>PoC Service Setting <ul> <li>procedure (processing SIP</li> <li>PUBLISH requests)</li> <li>respecting the use of</li> <li>Resource-Priority header.</li> <li>PoCV2.0</li> </ul> </li> </ul>	7.3.1.14 E.3.2, 5.8 5.8.1	
POC_CP-QOE -S-010-O	Participating PoC Function – processing requests terminated by served user: SIP BYE request respecting the use of Resource-Priority header. PoCV2.0	7.3.2.6.1 7.3.2.6.2 E.3.2, 5.8 5.8.1	POC_CP-SJR-S-045-M OR POC_CP-SJR-S-046-O OR POC_CP-SJR-S-047-M
POC_CP-QOE -S-011-M	Requests terminated by the Controlling PoC Function: Session setup based on QoE Profiles PoCV2.0	7.2.1.2 7.2.1.3.1 E.3.2 5.8 5.8.1	POC_CP-SJR-S-038-M OR POC_CP-SJR-S-039-O OR POC_CP-SJR-S-040-O

POC_CP-QOE -S-012-M	Requests terminated by the Controlling PoC Function: Adding Participants to PoC Session request respecting QoE Profiles PoCV2.0	7.2.1.8 E.3.2 5.8 5.8.1	POC_CP-SRF-S-011-M
POC_CP-QOE -S-013-O	Requests terminated by the Controlling PoC Function: Leaving PoC Session request using SIP BYE respecting use of Resource- Priority header PoCV2.0	7.2.1.9.1 7.2.1.9.2 7.2.1.9.3 E.3.2 5.8 5.8.1	POC_CP-SJR-S-049-O OR POC_CP-SJR-S-050-O
POC_CP-QOE -S-014-O	Requests terminated by the Controlling PoC Function: PoC Session Participant information requests respecting use of Resource- Priority header PoCV2.0	7.2.1.11 7.2.1.11.1 7.2.1.11.2 E.3.2 5.8 5.8.1	
POC_CP-QOE -S-015-O	Priority and pre-emption: prioritizing of signalling based on QoE Profile use PoCV2.0	5.8.2 5.8.1	
POC_CP-QOE -S-016-M	Requests terminated by the Controlling PoC Function: Re-joining a PoC Session respecting QoE Profiles PoCV2.0	7.2.1.4 5.8 5.8.1	POC_CP-SJR-S-033-M
POC_CP-QOE -S-017-M	Requests terminated by the Controlling PoC Function: joining a Chat PoC Group Session requests respecting QoE Profiles PoCV2.0	7.2.1.5 E.3.2 5.8 5.8.1	POC_CP-SJR-S-035-M

# A.9 Full-Duplex Follow On Call (FDC)

## A.9.1 PoC Client

Item	Function	Reference	Requirement
POC_CP-FDC-C-001-O	Register with FDCFO	6.1.1.1	POC_CP-REG-C-002-O
	feature tag		OR
	PoCV2.0		POC_CP-REG-C-003-O
POC_CP-FDC-C-002-O	PoC Session initiation with	6.1.3.1	POC_CP-FDC-C-001-O
	FDCFO feature tag	6.2.1.1	
	PoCV2.0		

POC_CP-FDC-C-003-O	PoC Client sending an FDCFO SIP MESSAGE PoCV2.0	6.1.17	POC_CP-FDC-C-002-O
POC_CP-FDC-C-004-O	PoC Client receiving a FDCFO SIP MESSAGE PoCV2.0	6.2.9	POC_CP-FDC-C-002-O
POC_CP-FDC-C-005-O	PoC Client receiving an FDCFO SIP MESSAGE: rejecting the FDCFO request.	6.2.9	POC_CP-FDC-C-004-O
POC_CP-FDC-C-006-O	PoC Client receiving an FDCFO SIP MESSAGE: accepting the FDCFO request.	6.2.9	POC_CP-FDC-C-004-O
POC_CP-FDC-C-007-O	Release PoC Session when FDCFO accepted PoCV2.0	6.2.9 6.1.17	POC_CP-FDC-C-003-O OR POC_CP-FDC-C-006-O

## A.9.2 PoC Server

Item	Function	Reference	Requirement
POC_CP-FDC-S-001-O	Controlling PoC Server: FDCFO request procedure PoCV2.0	7.2.1.25 7.2.2.8	
POC_CP-FDC-S-002-O	Controlling PoC Server: Providing the information of FDCFO support at the participating PoC Clients PoCV2.0	7.2.1.11.2	POC_CP-FDC-S-001-O
POC_CP-FDC-S-003-O	Participating PoC Function – processing FDCFO requests initiated by served user: PoC Session initiation or re-join using On-demand Session PoCV2.0	7.3.1.4 E.3.2 5.8 5.8.1	
POC_CP-FDC-S-004-O	Participating PoC Function – processing FDCFO requests initiated by served user: PoC Session initiation using Pre- established Session PoCV2.0	7.3.1.5 E.3.2 5.8 5.8.1	POC_CP-SJR-S-011-O
POC_CP-FDC-S-005-O	Participating PoC Server: FDCFO request procedure PoCV2.0	7.3.1.17 7.3.2.9	
POC_CP-FDC-S-006-O	Participating PoC Server: PoC Session initiation procedures Automatic Answer Mode,	7.3.2.2.1	

	On-demand Session PoCV2.0	
POC_CP-FDC-S-007-O	Participating PoC Server: PoC Session initiation procedures	7.3.2.2.2
	Automatic Answer Mode, Pre-established Session PoCV2.0	
POC_CP-FDC-S-008-O	Participating PoC Server: PoC Session initiation procedures Manual-AnswerMode, On- demand Session PoCV2.0	7.3.2.2.3
POC_CP-FDC-S-009-O	Participating PoC Server: PoC Session initiation procedures Manual Answer Mode, Pre-established Session PoCV2.0	7.3.2.2.4

## A.10 Multiple PoC groups (MPG)

#### A.10.1 PoC Client

Item	Function	Reference	Requirement
POC_CP-MPG-C-001-O	PoC Client initiates Ad- hoc PoC Group Session with multiple PoC Groups;	6.1.3.2.2	
	Pre-established Session		
	PoCV2.0		
POC_CP-MPG-C-002-O	PoC Client initiates Ad- hoc PoC Group with multiple PoC Groups;	6.1.3.3.1	
	On-demand Session		
	PoCV2.0		
POC_CP-MPG-C-003-O	PoC Client to add participants to multiple PoC Group Session PoCV2.0	6.1.7	

## A.10.2 PoC Server

Item	Function	Reference	Requirement
POC_CP-MPG-S-001-O	Participating PoC Server:	7.3.2.2.1	
	PoC Session invitation	7.3.2.2.3	
	request for multiple groups	7.3.2.2.4	

	PoCV2.0		
POC_CP-MPG-S-002-O	Removal of participants Pre-established Session for multiple groups PoCV2.0	7.2.1.9.2 7.2.1.9.4	

# A.11 Request with Media Content (RMC)

## A.11.1 PoC Client

Item	Function	Reference	Requirement
POC_CP-RMC-C-001-O	Setting of "Included Media Content in a Request Support" PoC Service Setting. PoCV2.0	6.1.1.1, 6.1.2	
POC_CP-RMC-C-002-O	Setting of "Referenced Media Content in a Request Support" PoC Service Setting. PoCV2.0	6.1.1.1, 6.1.2	
POC_CP-RMC-C-003-O	Setting of "Text Content in a Request Support" PoC Service Setting. PoCV2.0	6.1.1.1, 6.1.2	

#### A.11.2 PoC Server

Item	Function	Reference	Requirement
POC_CP-RMC-S-001-O	Acceptance procedures for "Included Media Content in a Request Support" PoC Service Setting. PoCV2.0	7.3.1.14	
POC_CP-RMC-S-002-O	Acceptance procedures for "Referenced Media Content in a Request Support" PoC Service Setting. PoCV2.0	7.3.1.14	
POC_CP-RMC-S-003-O	Acceptance procedures for "Text Content in a Request Support" PoC Service Setting. PoCV2.0	7.3.1.14	
POC_CP-RMC-S-004-O	PoC Session invitation requests on Participaiting PoC Function for requests terminated by served user for PoC Session invitation	7.3.2.1 7.3.2.2 7.2.1.2	

	with included Media content PoCV2.0	
POC_CP-RMC-S-005-O	Requests terminating at Controlling PoC Server: for PoC Session invitations with included Media content PoCV2.0	7.2.1.3         7.2.1.3.1         7.2.1.3.2         7.2.1.3.3

## A.12 Operator specified warning message (OWM)

## A.12.1 PoC Client

Item	Function	Reference	Requirement
POC_CP-OWM-C-001-O	PoC Client presenting the Warning header to the user (PoC Session initiation) – originating PoC Client PoCV2.0	6.1.3.1 5.6	
POC_CP-OWM-C-002-O	PoC Client indicating the preferred language for warning text PoCV2.0	5.6	

#### A.12.2 PoC Server

Item	Function	Reference	Requirement
POC_CP-OWM-S-001-O	PoC Server for PoC Session establishment – error detected during determination of PoC Server role: including a Warning header with appropriate warning text in the generated error response PoCV2.0	7.2.1.1b 5.6	
POC_CP-OWM-S-002-O	PoC Server – Controlling PoC Function: including a Warning header with appropriate warning text in the generated error response PoCV2.0	7.2.1.1 7.2.1.2 7.2.1.3.1 7.2.1.3.2 7.2.1.3.3 7.2.1.4 7.2.1.5 7.2.1.8 7.2.1.24 7.2.1.24 7.2.2.2	

		5.6
POC_CP-OWM-S-003-O	PoC Server – Participating PoC Function: including a Warning header with appropriate warning text in the generated error response PoCV2.0	7.3.1.2         7.3.1.3         7.3.1.4         7.3.1.5         7.3.1.6         7.3.1.7         7.3.1.14         7.3.2.1         7.3.2.2         5.6
POC_CP-OWM-S-004-O	PoC Server: including a text string and translating its explanatory text to the PoC Client's preferred language in a Warning header PoCV2.0	5.6

# A.13 PoC Media Traffic Optimisation (TOP)

#### A.13.1 PoC Client

n/a

#### A.13.2 PoC Server

Item	Function	Reference	Requirement
POC_CP-TOP-S-001-O	Controlling PoC Function:	7.2.2.1a	
	PoC Media Traffic Optimisation	7.2.2.5	
	PoCV2.0		
POC_CP-TOP-S-002-O	Participating PoC Function:	7.3.2.1b	
	PoC Media Traffic	7.3.2.1c	
	Optimisation		
	PoCV2.0		

## A.14 Simultaneous PoC Sessions (SPS)

#### A.14.1 PoC Client

Item	Function	Reference	Requirement
POC_CP-SPS-C-001-O	Originating PoC Client	6.1.12.1	
PoCV1.0	setting session priority indicating with SDP attribute		

	PoCV1.0		
POC_CP-SPS-C-002-O	Simultaneous PoC Session control: PoC Client handling for PoC Session locking in a particular PoC Session PoCV1.0	6.1.12.2	
POC_CP-SPS-C-003-O	Terminating PoC Client setting the PoC Session priority in SDP payload PoCV1.0	6.2.7	
POC_CP-SPS-C-004-O	PoC Client handling for PoC Session locking in a particular PoC Session PoCV1.0	6.2.7	

#### A.14.2 PoC Server

Item	Function	Reference	Requirement
POC_CP-SPS-S-001-O	Participating PoC Function: Simultaneous PoC Sessions control procedures PoCV1.0	7.3.1.12.1	
POC_CP-SPS-S-002-O	Participating PoC Function: Simultaneous PoC Sessions control - session priority requests PoCV1.0	7.3.1.12.2	
POC_CP-SPS-S-003-O	Participating PoC Function: Simultaneous PoC Sessions control - processing session locking requests PoCV1.0	7.3.1.12.3	

## A.15 Invited parties identity information (IPI)

#### A.15.1 PoC Client

Item	Function	Reference	Requirement
POC_CP-IPI-C-001-O	Setting of IPIIM PoC	6.1.1.1, 6.1.2	
	Service Setting.		
	PoCV2.0		
POC_CP-IPI-C-002-O	Inviting PoC User	6.1.3.2.2	
	indicating the anonymity		
	of Invited PoC User(s) in		
	the initiation of Ad-hoc		
	PoC Group Session and 1-		

	1 PoC Session: Pre-established Session PoCV2.0		
POC_CP-IPI-C-003-O	Inviting PoC User indicating the anonymity of Invited PoC User(s) in the initiation of Ad-hoc PoC Group Session and 1- 1 PoC Session: On-demand Session PoCV2.0	6.1.3.3.1	
POC_CP-IPI-C-004-O	PoC User indicating the anonymity of added PoC User(s) in adding PoC User(s) to a PoC Session PoC V2.0	6.1.7	
POC_CP-IPI-C-005-O	Invited PoC Client rendering to the Invited PoC User(s) the identities of the Invited PoC User(s) indicated to be shown and the total number of the Invited PoC User(s) whose identities indicated to be hidden in the initiation of Ad-hoc PoC Group Session and 1-1 PoC Session PoC V2.0	6.2.1.1	

## A.15.2 PoC Server

Item	Function	Reference	Requirement
POC_CP-IPI-S-001-O	Acceptance procedures for IPIIM PoC Service Setting. PoCV2.0	7.3.1.14	
POC_CP-IPI-S-002-O	Controlling PoC Function:	7.2.2.2	
	PoC Server indicates the anonymity of Invited PoC User(s) in the establishment of Ad-hoc PoC Group Session and 1- 1 PoC Session;		
	PoC Server indicates the anonymity of added and already participating PoC User(s) when adding PoC User(s) to a PoC Session PoCV2.0		
POC_CP-IPI-S-003-O	Participating PoC	7.3.1.1	

	Function: PoC Server indicates the anonymity of Invited PoC User(s) in the invitation to Ad-hoc PoC Group Session and 1-1 PoC Session: Automatic-answer using On-demand Session PoCV2.0	7.3.2.2.1	
POC_CP-IPI-S-004-O	Participating PoC Function: PoC Server indicates the anonymity of Invited PoC User(s) in the invitation to Ad-hoc PoC Group Session and 1-1 PoC Session: Manual-answer using On- demand Session PoCV2.0	7.3.1.1 7.3.2.2.3	
POC_CP-IPI-S-005-O	Participating PoC Function: PoC Server indicates the anonymity of Invited PoC User(s) in the invitation to Ad-hoc PoC Group Session and 1-1 PoC Session: Manual-answer using Pre- established Session PoCV2.0	7.3.1.1 7.3.2.2.4	

# A.16 Querying for capabilities (CFC)

#### A.16.1 PoC Client

Item	Function	Reference	Requirement
POC_CP-CFC-C-001-M	Provides the query for the	6.2.10	
	capabilities.		
	PoCV2.0		

#### A.16.2 UE PoC Box (client functionality)

Item	Function	Reference	Requirement
POC_CP-CFC-C-002-M	Provides the query for the	8.3.4	
	capabilities.		
	PoCV2.0		

#### A.16.3 NW PoC Box (server functionality)

Item	Function	Reference	Requirement
POC_CP-CFC-C-001-M	Provides the query for the	8.2.4	
	capabilities.		
	PoCV2.0		

#### A.16.4 PoC Server

Item	Function	Reference	Requirement
POC_CP-CFC-S-002-M	Controlling PoC Function - provides the query for the capabilities. PoCV2.0	7.2.1.26	
POC_CP-CFC-S-003-M	Participating PoC Function – resends the query for capabilities. PoCV2.0	7.3.2.11, 7.3.1.18	

# Appendix B. The parameters to be provisioned for PoC service (Normative)

## **B.1 OMA PoC Device Management general**

This Appendix describes the parameters that are needed for initiation of PoC service, as well as continuous provisioning by service provider. These parameters are specified in Client Provisioning Application Characteristics document (AC file) and Device Management Management Object (DM MOs). The bootstrap function specified in [Provisioning Bootstrap] and [OMA DM] SHALL be used to enforce the security of provisioning. Existing parameters in [Provisioning Content] and [OMA DM] are re-used; those without corresponding parameters are defined in present specification and to be registered in OMNA through OMA official registration procedures.

- 1. APPID (Application ID): The application characteristics name for this application, to be used by DM Client to uniquely identify the application.
- 2. NAME: Application name. To be displayed in equipment, it's specific for each service provider.
- 3. PROVIDER-ID: provides an identifier for the application service access point described by an APPLICATION characteristic.
- 4. TO-NAPID: This parameter allows an application to refer to a network access point with a matching NAPID parameter. It is only possible to refer to network access points defined within the same provisioning document.
- 5. TO-APPREF: The TO-APPREF parameter links the APPLICATION characteristics to another secondary APPLICATION characteristic with a matching APPREF parameter.
- 6. Pre-established Session support: A flag to inform whether the PoC Server supports the Pre-established Session functionality
- 7. Support for Simultaneous PoC Sessions: Maximum number of Simultaneous PoC Sessions supported for this PoC User. The value 0 is used to indicate that Simultaneous PoC Sessions are not supported.
- 8. Max Ad-hoc Group size: Maximum number of Participants allowed for an Ad-hoc PoC Group PoC Session.
- 9. Conference-Factory-URI: A SIP URI used for setting up an Ad-hoc PoC Group or 1-1 PoC Session.
- 10. Exploder-URI: A SIP URI used for sending SIP MESSAGE e.g. Group Advertisement to an URI-list.
- 11. Conference-URI Template: A URI template used by the XDM Client to propose a Conference URI when creating a PoC Group document as specified in [XDM-Core] "*Provisioned XDMC Parameters*".
- NOTE 1: The Conference-URI Template parameter value is used by the collocated XDM Client when the PoC Client is compliant only to the PoC version 1.0 specification or when the Version number parameter is equal 1.0 or is not present. The Conference-URI Template provisioned by an XDM specific provisioning parameter is used by the collocated XDM Client in other cases.
- 12. T10 (Talk Burst Release) timer: This parameter indicates the value of the T10 (Talk Burst Release) timer in milliseconds
- 13. T11 (Talk Burst Request) timer: This parameter indicates the value of the T11 (Talk Burst Request) timer in milliseconds
- 14. T13 (End of RTP Media) timer: This parameter indicates the value of the T13 (End of RTP Media) timer in milliseconds
- 15. PoC Server Presence support: This parameter indicates the Presence publish capability of the PoC Server, the PoC status on behalf of a PoC Client.

NOTE 2: The parameters 12 - 14 are parameters needed for OMA PoC UP procedures.

- 16. Version number: This parameter indicates the Home PoC Server release number.
- 17. Max size of media content in requests: This parameter gives the total size of media content contained in MIME bodies.
- 18. Max size of text content in requests: This parameter gives the maximum size of text content allowed to be included in the Subject header of the SIP request.

- 19. QoE-Use: This node and the inherited nodes and parameters indicate the supported QoE Profiles according to the PoC User subscription, and the set of QoS Parameters associated to each Media Type, for each QoE Profile.

The parameters from 6 - 15 are defined in the present specification for PoC service. They are to be registered in OMNA.

These parameters SHALL be obtained via the DM-1 reference point, from the data which is provisioned to the DM Client as specified in [Provisioning Content] and [OMA DM].

## **B.2 OMA PoC Application Characteristics file**

OMA PoC has defined a client provisioning file called Application characteristics (AC) file based on [OMA ClientProvisioning]. It MAY be used for initial provisioning of PoC service configuration to the User Equipment.

The file is specified in [OMA-PoC-AC]. Additionally, this file is registered in OMNA at web page:

http://member.openmobilealliance.org/ftp/OPS/Test/test-OMNA-DM APPID-registry.htm

NOTE: This link needs to be updated after OP/DM WGs finalized the OMNA registration procedure work.

# B.3 OMA PoC Device Management Management Object (MO) file

This subclause defines the mobile device Management Object (MO) for OMA PoC. The MO MAY be used for initial provisioning of parameters when the DM Profile is to be used (as specified on [OMA-DM]), and the MO SHOULD be used for later provisioning of parameters according to [OMA-DM], if required by the service provider to update service configurations.

The OMA PoC Management Object consists of relevant parameters required by the [OMA PoC Enabler]. It is compatible with OMA Device Management protocol specification [OMA-DM], and is defined using the OMA DM Device Description Framework as described in [DMTND] and [DMSTDOBJ].

The Management Object Identifier is: org.openmobilealliance/2.0/PoC.

Protocol compatibility: This MO is compatible with OMA DM 1.2.

Management object name: OMA PoC.

#### B.3.1 OMA PoC Management Object tree

The Figure 1: The OMA PoC Management Object and the Figure 2: The OMA PoC Management Object - QoE Profiles information show interior nodes and leaf objects defined under the OMA\_PoC node:

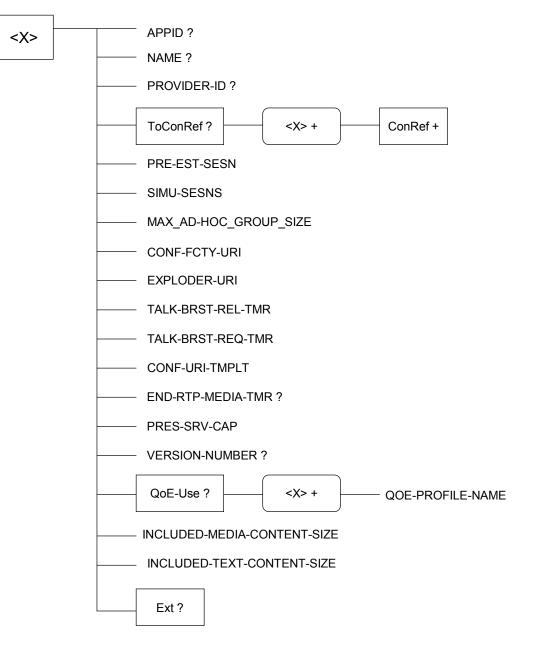


Figure 1: The OMA PoC Management Object

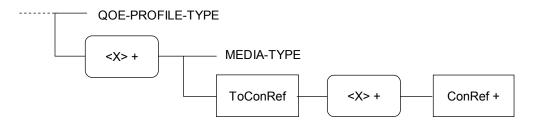


Figure 2: The OMA PoC Management Object – QoE Profiles information

#### **B.3.2 Management Object parameters**

This clause describes the parameters for the OMA PoC Management Object.

NOTE 1: The "Occurrence" set to 'One' or 'OneOrMore' indicates that a parameter is mandatory. The "Occurrence" set to 'ZeroOrOne' indicates that the parameter is optional.

#### 1. Node: /<X>

This interior node acts as a placeholder for one or more accounts for a fixed node. The interior node is mandatory if the UE supports OMA PoC.

- Occurrence: OneOrMore
- Format: Node
- Access Types: Get
- Values: xx

#### 2. /<X>/APPID/

The APPID is the identity of the application service available at the described application service access point. The value is expected to be globally unique.

- Occurrence: ZeroOrOne
- Format: chr
- Access Types: Get
- Values: <Globally unique value>

#### 3. /<X>/NAME/

The Name leaf is the application name, which is to be displayed in user's equipment, it's specific for each service provider.

- Occurrence: ZeroOrOne
- Format: chr
- Access Types: Get

• Values: <User displayable name>

#### 4. /<X>/PROVIDER-ID/

This parameter provides an identifier for the application service access point described by an APPLICATION characteristic.

- Occurrence: ZeroOrOne
- Format: chr
- Access Types: Get
- Values: < Provider identifier>

#### 5. /<X>/ToConRef

The ToConRef interior node is used to allow application to refer to a collection of connectivity definitions. Several connectivity parameters may be listed for a give application under this interior node.

- Occurrence: ZeroOrOne
- Format: node
- Access Types: Get
- Values: N/A

#### 6. /<X>/ToConRef/<X>

This run-time node acts as a placeholder for one or more connectivity parameters.

- Occurrence: OneOrMore
- Format: Node
- Access Type: Get
- Value: N/A

#### 7. /<X>/ToConRef/<X>/ConRef

The ConRef indicates the linkage to connectivity parameters. This parameter points to the right connectivity identity, NAP ID and the SIP/IP Core.

- Occurrence: OneOrMore
- Format: chr
- Access Types: Get
- Values: N/A

#### 8. /<X>/PRE-EST-SESN/

This is a flag to inform whether the PoC Server supports the Pre-established Session functionality.

- Occurrence: One
- Format: chr
- Access Types: Get
- Values: 0, 1

0 – Indicates that the home operator's network has NO support for Pre-established Session.

1 - Indicates that the home operator's network has support for Pre-established Session.

### 9. /<X>/SIMU-SESNS/

This parameter defines the maximum number of Simultaneous PoC Sessions allowed for the PoC User. The value is defined by each service provider.

- Occurrence: One
- Format: chr
- Access Types: Get
- Values: <Integer>
  - 0 Indicates that the home operator's network has NO support for Simultaneous PoC Sessions.
  - > 0 Indicates the maximum number of Simultaneous PoC Sessions supported for the POC User.

## 10. /<X>/MAX\_AD-HOC\_ GROUP\_SIZE/

This parameter defines the Maximum number of Participants allowed for an Ad-hoc PoC Group Session. The value is defined by each service provider.

- Occurrence: One
- Format: chr
- Access Types: Get
- Values: <Integer>

### 11. /<X>/CONF-FCTY-URI/

A SIP URI used for setting up an Ad-hoc PoC Group or 1-1 PoC Session.

- Occurrence: One
- Format: chr
- Access Types: Get
- Values: <A SIP URI>

### 12. /<X>/EXPLODER-URI/

A SIP Exploder-URI used for PoC Client to send SIP MESSAGE, e.g. for Group Advertisement.

- Occurrence: ZeroOrOne
- Format: chr
- Access Types: Get
- Values: <A SIP URI>

### 13. /<X>/TALK-BRST-REL-TMR/

This parameter indicates the value of the T10 (Talk Burst Release) timer in milliseconds

- Occurrence: One
- Format: chr
- Access Types: Get
- Values: <A time length in millisecond>

### 14. /<X>/TALK-BRST-REQ-TMR/

This parameter indicates the value of the T11 (Talk Burst Request) timer in milliseconds

- Occurrence: One
- Format: chr
- Access Types: Get
- Values: <A time length in millisecond>

### 15. /<X>/END-RTP-MEDIA-TMR/

This parameter indicates the value of the T13 (End of RTP Media) timer in milliseconds

- Occurrence: ZeroOrOne
- Format: chr
- Access Types: Get
- Values: <A time length in millisecond>

### 16. /<X>/CONF-URI-TMPLT/

A URI template used by the XDM Client to propose a Conference URI when creating a PoC Group document as specified in [XDM-Core] "*Provisioned XDMC Parameters*".

- NOTE 2: The Conference-URI Template parameter value is used by the collocated XDM Client when the PoC Client is compliant only to the PoC version 1.0 specification or when the Version number parameter is equal 1.0 or is not present. The Conference-URI Template provisioned by an XDM specific provisioning parameter is used by the collocated XDM Client in other cases.
- Occurrence: One
- Format: chr
- Access Types: Get
- Values: <A SIP URI>

### 17. /<X>/PRES-SRV-CAP/

A binary flag used for PoC Server to indicate the Presence publish capability of the PoC Server, the PoC status on behalf of a PoC Client. The flag must be given in sequence order according to the list of parameters below:

bit1: "Application-specific (PoC) Availability for sessions"

bit2: "Application-specific (PoC) Availability for alerts"

bit3: "Session Participation"

bit 4-8 for future extension.

- Occurrence: One
- Format: bin
- Access Types: Get
- Values: <A binary, b1b2b3xxxxx>

bit 1-3 have 2 values:

0 means no support by the PoC Server and

1 means the support is available.

### 18. /<X>/VERSION-NUMBER/

This parameter defines the release version of the Home PoC Server.

If the parameter is not present the PoC Client assumes the value indicates PoC 1.0.

- Occurrence: ZeroOrOne
- Format: chr
- Access Types: Get
- Values: 1.0 or higher.

#### 19. /<X>/NW-POC-BOX-URI/

A SIP URI of the NW PoC Box of the PoC Subscriber.

- Occurrence: ZeroOrOne
- Format: chr
- Access Types: Get
- Values: <A SIP URI>

### 20. /<X>/INCLUDED-MEDIA-CONTENT-SIZE/

This parameter defines the total maximum size of media content included in one or more MIME bodies of a SIP INVITE request or SIP MESSAGE request. The value is defined by each service provider.

If the parameter is not present the PoC Client assumes the value zero.

- Occurrence: ZeroOrOne
- Format: chr
- Access Types: Get
- Values: <Integer>

### 21. /<X>/INCLUDED-TEXT-CONTENT-SIZE/

This parameter defines the maximum size of text content included in a SIP INVITE request or SIP MESSAGE request. The value is defined by each service provider.

If the parameter is not present the PoC Client assumes the value zero.

- Occurrence: ZeroOrOne
- Format: chr
- Access Types: Get
- Values: <Integer>

#### 22. /<X>/QoE-Use/

This interior node specifies the use of the QoE Profiles and acts as a placeholder of the supported QoE Profiles.

If the parameter is not present, QoE Profiles are not enabled by the Service Provider.

- Occurrence: ZeroOrOne
- Format: Node
- Access Types: Get
- Values: N/A

### 23. /<X>/QoE-Use/<X>/

This interior node acts as a placeholder for one or more QoE Profiles. It appears once per authorized QoE Profile according to the PoC User subscription.

- Occurrence: OneOrMore
- Format: Node
- Access Types: Get
- Values: N/A

### 24. /<X>/QoE-Use/<X>/QOE-PROFILE-NAME/

This parameter defines the name of the QoE Profile, as specified in subclause 5.8 "QoE Profiles".

- Occurrence: One
- Format: Chr
- Access Types: Get
- Values: Basic, Premium, Professional, Official Government Use

### 25. /<X>/QoE-Use/<X>/<X>/

This interior node acts as a placeholder for one or more Media Types and the associated QoS parameters. It appears once per Media Type.

- Occurrence: OneOrMore
- Format: Node
- Access Types: Get
- Values: N/A

### 26. /<X>/QoE-Use/<X>/<X>/MEDIA-TYPE

This parameter defines the Media Type the QoS Parameters will be applied to. The possible values are 'discrete', grouping any the discrete media types, 'speech', 'audio' or 'video'.

- Occurrence: One
- Format: Chr
- Access Types: Get
- Values: audio, speech, video, discrete.

## 27. /<X>/QoE-Use/<X>/<X>/ToConRef

This interior node acts as a placeholder for one or more references to collection of connectivity definitions for the underlying PS networks.

- Occurrence: One
- Format: Node
- Access Types: Get
- Values: N/A

### 28. /<X>/QoE-Use/<X>/<X>/ToConRef/<X>

This run-time node acts as a placeholder for one or more references to connectivity parameters.

- Occurrence: OneOrMore
- Format: Node
- Access Type: Get
- Value: N/A

### 29. /<X>/QoE-Use/<X>/<X>/ToConRef/<X>/ConRef

This ConRef indicates the linkage to connectivity parameters of the underlying PS Access Network. This parameter points to the right Access Network parameters.

- Occurrence: OneOrMore
- Format: Chr
- Access Types: Get
- Values: [OMA-DM-3GPPPS-CONNMO], <token>
- NOTE 3: Token is used to indicate that any other references can be included. This references will point to Connectivity Management Objects defined by OMA DM WG for any other PS Access Network.

NOTE 4: The values of 3GPP parameters are supposed to be recommended by 3GPP.

### 30. /<X>/Ext/

The Ext is an interior node for where the vendor specific information about the OMA\_PoC MO is being placed (vendor meaning application vendor, device vendor etc.). Usually the vendor extension is identified by vendor specific name under the ext node. The tree structure under the vendor identified is not defined and can therefore include un-standardized sub-tree.

- Occurrence: ZeroOrOne
- Format: node
- Access Types: Get
- Values: N/A

# Appendix C. Presence information elements and procedures(Normative)

This Appendix defines the PoC specific presence information elements and the presence procedures, which the PoC functional entities follow in order to perform presence related actions.

# C.1 PoC specific presence information elements overview

OMA PoC RD specifies a set of presence elements allowing to express the PoC User's Presence status. This subclause describes these PoC specific presence information elements and how they fit into the overall presence data model as described in [OMA-Pres-Spec].

Table 2 contains the presence element mapping to the respective presence information elements.

Presence element	Presence information elements as specified in [OMA-Pres-Spec]	Description
Willingness for PoC Session Service (see C.1.3)	"Application-specific Willingness for PoC- session"	Indicates whether the PoC User is currently willing to accept new incoming PoC Sessions (Yes/No)
Willingness for PoC Alert Service (see C.1.4)	"Application-specific Willingness for PoC- alert"	Indicates whether the PoC User is currently willing to accept incoming Instant Personal Alerts (Yes/No)
Availability for PoC Session Service (see C.1.1) (Able to accept new incoming PoC Session)	"Application-specific Availability for PoC- session"	Indicates whether the PoC User is able to accept a new incoming PoC Session (True/False)
Availability for PoC Alert Service (see C.1.2) (Able to accept incoming Instant Personal Alerts)	"Application-specific Availability for PoC- alert"	Indicates whether the PoC User is able to accept incoming Instant Personal Alerts (True/False)
PoC Session Participation (see C.1.5) (Currently in at least one PoC Session)	"Session Participation"	Indicates whether the PoC User is currently engaged in one or more PoC Sessions or the PoC User has reached his/her maximum number of Simultaneous PoC Sessions (True/False/Max)
PoC Client Automatic Answer Mode(see C.1.6)	"session-answermode"	Indicates whether the PoC Client is currently in Automatic Answer Mode or not (automatic/manual).

 Table 2: PoC specific Presence states

# C.1.1 Availability for PoC Session Service

The "Availability for PoC Session Service" SHALL be mapped to the "Application-specific Availability" presence information element as specified in [OMA-Pres-Spec] pertaining to the "PoC-session" service:

<tuple>  $\rightarrow$  <status>  $\rightarrow$  <basic>  $\rightarrow$  open/closed

 $\rightarrow <\!\! \text{service-description} \!\! \rightarrow <\!\! \text{service-id} \!\! \rightarrow \! \text{org.openmobilealliance:PoC-session}$ 

 $\rightarrow$ <version> $\rightarrow$ 1.0

- $\rightarrow$  <registration-state > $\rightarrow$  active/terminated
- $\rightarrow$  <br/>barring-state >  $\rightarrow$  active/terminated

The "Availability for PoC Session Service" presence information element SHALL be mapped to:

- a mandatory <status> element with <basic> subelement with the value "open"; and
- an optional <registration-state> element with the value "active"; and
- an optional <barring-state> element with the value "terminated"

if the presentity is available for incoming PoC Sessions. This happens when the PoC User is registered, ISB is not activated and the maximum number of Simultaneous PoC Sessions is not reached.

The "Availability for PoC Session Service" presence information element SHALL be mapped to a mandatory <status> element with a <br/>
basic> subelement with the value "closed" and

- an optional <registration-state> element with the value "terminated"; or
- an optional <barring-state> element with the value "active"; or
- an optional <registration-state> element with the value "active" and an optional <barring-state> element with the value "terminated"

if the presentity is unavailable for incoming PoC Sessions. This happens when:

- the PoC User is not registered; or
- ISB is activated; or
- the maximum number of Simultaneous PoC Sessions is reached.

# C.1.2 Availability for PoC Alert Service

The "Availability for PoC Alert Service" SHALL be mapped to the "Application-specific Availability" presence information element as specified in [OMA-Pres-Spec] pertaining to a "PoC-alert" service:

<tuple>

 $\rightarrow$  <status> $\rightarrow$  <basic> $\rightarrow$  open/closed

 $\rightarrow$  <service-description  $\rightarrow$  <service-id  $\rightarrow$  org.openmobilealliance:PoC-alert

 $\rightarrow$  <version > $\rightarrow$ 1.0

 $\rightarrow$  <registration-state>active/terminated

 $\rightarrow$  <br/>barring-state >  $\rightarrow$  active/terminated

The "Availability for PoC Alert Service" presence information element element SHALL be mapped to:

- a mandatory <status> element with a <basic> subelement with the value "open"; and
- an optional <registration-state> element with the value "active"; and
- an optional <barring-state> element with the value "terminated"

if the presentity is available for incoming PoC Instant Personal Alerts. This happens when the PoC User is registered and Instant Personal Alerts Barring (IAB) is not activated.

The "Availability for PoC Alert Service" presence information element SHALL be mapped to a madatory <status> element with a <br/>basic> subelement with the value "closed" and

- an optional <registration-state> element with the value "terminated"; or
- an optional <barring-state> element with the value "active"

if the presentity is unavailable for incoming PoC Instant Personal Alerts. This happens when the PoC User is not registered or Instant Personal Alerts Barring (IAB) is activated.

# C.1.3 Willingness for PoC Session Service

The "Willingness for PoC Session Service" SHALL be mapped to the "Application-specific Willingness" presence information element as specified in [OMA-Pres-Spec] pertaining to a "PoC-session" service:

<tuple>  $\rightarrow$  <willingness>  $\rightarrow$  <basic>  $\rightarrow$  open/closed

 $\rightarrow$  <service-description > $\rightarrow$  <service-id > $\rightarrow$  org.openmobilealliance:PoC-session

 $\rightarrow$  <version > $\rightarrow$ 1.0

The "Willingness for PoC Session Service" presence information element SHALL be mapped to a <willingness> element with a <basic> subelement with the value "open" if the presentity is willing to accept incoming PoC Session requests. This presence information element MAY be expressed by the Presence Source residing in the same UE as the PoC Client publishing the willingness (see C.3).

The "Willingness for PoC Session Service" presence information element SHALL be mapped to a <willingness> element with a <basic> subelement with the value "closed" if the presentity is not willing to accept incoming PoC Session requests. This presence information element MAY be expressed by the Presence Source residing in the same UE as the PoC Client publishing the unwillingness (see C.3).

# C.1.4 Willingness for PoC Alerts Service

The "Willingness for PoC Alert Service" SHALL be mapped to the "Application-specific Willingness" presence information element as specified in [OMA-Pres-Spec] pertaining to a "PoC Alerts" service:

<tuple>  $\rightarrow$  <willingness>  $\rightarrow$  <basic>  $\rightarrow$  open/closed

 $\rightarrow$  <service-description > $\rightarrow$  <service-id > $\rightarrow$  org.openmobilealliance:PoC-alert

 $\rightarrow$ <version> $\rightarrow$ 1.0

The "Willingness for PoC Alert Service" presence information element SHALL be mapped to a <willingness> element with a <basic> sub-element with the value "open" if the presentity is willing to accept incoming Instant Personal Alerts requests. This presence information element MAY be expressed by the Presence Source residing in the same UE as the PoC Client publishing the willingness (see C.3).

The "Willingness for PoC Alert Service" presence information element SHALL be mapped to a <willingness> element with a <basic> subelement with the value "closed" if the presentity is not willing to accept incoming Instant Personal Alerts. This presence information element MAY be expressed by the Presence Source residing in the same UE as the PoC Client publishing the unwillingness (see C.3).

# C.1.5 PoC Session Participation

The "PoC Session Participation" SHALL be mapped to the "Session Participation" presence information element as specified in [OMA-Pres-Spec] pertaining to a "PoC Session" service:

<tuple >  $\rightarrow$  <session-participation >  $\rightarrow$  <basic >  $\rightarrow$  open/closed

→<max>

 $\rightarrow$  <service-description > $\rightarrow$  <service-id > $\rightarrow$  org.openmobilealliance:PoC-session

 $\rightarrow$ <version> $\rightarrow$ 1.0

The "PoC Session Participation" presence information element SHALL be mapped to a <session-participation> element with a <basic> sub-element with the value "open" if the presentity is participating in at least one PoC Session but the maximum number of allowed Simultaneous PoC Sessions has not been reached.

The "PoC Session Participation" presence information element SHALL be mapped to a mandatory <session-participation> element with a <br/>basic> sub-element with the value "open" and an optional <max> sub-element if the presentity has reached the maximum number of allowed Simultaneous PoC Sessions.

The "PoC Session Participation" presence information element including a <session-participation> element with a <basic> sub-element with the value "closed" indicates that the presentity is not participating in any PoC Session.

# C.1.6 Automatic Answer Mode

The "PoC Client Automatic Answer Mode" SHALL be mapped to the "session-answermode" presence information element as specified in [XDM-Pres-EXT] pertaining to a "PoC Session" service:

<tuple>  $\rightarrow$  <session-answermode>  $\rightarrow$  <automatic>/<manual>

 $\rightarrow$  <service-description > $\rightarrow$  <service-id > $\rightarrow$  org.openmobilealliance:PoC-automatic-answer-mode

 $\rightarrow$  <version > $\rightarrow$ 1.0

The "PoC Client Automatic Answer Mode" presence information element SHALL be mapped to a <session-answermode> element with the element <automatic>to indicate automatic answer mode . This presence information element MAY be expressed by the Presence Source residing in the PoC Server based on the value received in the PoC Service Settings (see subclause C.2.1.4 "*Automatic Answer-mode*").

The "PoC Client Automatic Answer Mode" presence information element SHALL be mapped to a <session-answermode> element with the element <manual> to indicate manual answer mode. This presence information element MAY be expressed by the Presence Source residing in the PoC Server based on the value received in the PoC Service Settings (see subclause C.2.1.4 "*Automatic Answer-mode*").

The Presence Authorization Rules SHOULD be set appropriately by the Presentity to provide a tuple that represents the dynamic status of the Answer Mode Indication of the PoC Client only to those watchers authorized by the <allow-auto-answermode> action as described in [OMA-PoC-Document-Mgmt]. For those watchers not authorized by the <allow-auto-answermode> action as described in [OMA-PoC-Document-Mgmt], a tuple that represents the polite blocking status of the Answer Mode Indication of the PoC Client SHOULD be provided

# **C.2 PoC Server Procedures**

This subclause outlines the mapping between PoC procedures and the presence information elements as given in subclause C.1.

If the PoC Server performing the Participating PoC Function in the PoC User's Home PoC Network supports publishing Presence Information on behalf of the PoC Client, the PoC Server SHALL publish the presence information elements indicated in the 'PRES-SRV-CAP' provisioning parameter sent to the PoC Client (see Appendix B).

Table 3 defines the changes of the presence information elements, as specified in [OMA-Pres-Spec], which the PoC Server may publish as a result of the PoC procedures.

PoC procedure	Presence information elements as specified in [OMA- Pres-Spec]	Presence information element value
General Procedures		

Registration	"Application-specific Availability for PoC-session"	<ul> <li>basic: open (mandatory)</li> <li>registration-state: active (optional)</li> <li>barring-state: terminated (optional)</li> </ul>
	"Application-specific Availability for PoC-alert"	<ul> <li>basic: open (mandatory)</li> <li>registration-state: active (optional)</li> <li>barring-state: terminated (optional)</li> </ul>
De-registration	"Application-specific Availability for PoC-session"	<ul> <li>basic: closed</li> <li>(mandatory)</li> <li>registration-state:</li> <li>terminated (optional)</li> <li>barring-state:</li> <li>terminated (optional)</li> </ul>
	"Application-specific Availability for PoC-alert"	<ul> <li>basic: closed</li> <li>(mandatory)</li> <li>registration-state:</li> <li>terminated (optional)</li> <li>barring-state:</li> <li>terminated (optional)</li> </ul>
IAB activated	"Application-specific Availability for PoC-alert"	<ul> <li>basic: closed</li> <li>(mandatory)</li> <li>registration-state: active</li> <li>(optional)</li> <li>barring-state: active</li> <li>(optional)</li> </ul>
IAB de-activated	"Application-specific Availability for PoC-alert"	<ul> <li>basic: open (mandatory)</li> <li>registration-state: active (optional)</li> <li>barring-state: terminated (optional)</li> </ul>
ISB de-activated	"Application-specific Availability for PoC-session"	<ul> <li>basic: open (mandatory)</li> <li>barring-state:</li> <li>terminated (optional)</li> </ul>
ISB activated	"Application-specific Availability for PoC-session"	<ul> <li>basic: closed</li> <li>(mandatory)</li> <li>barring-state: active</li> <li>(optional)</li> </ul>
Automatic Answer activated	"Application-specific Availability for Automatic Answer Mode"	session-answermode: automatic (optional)
Automatic Answer de- activated	"Application-specific Availability for Automatic Answer Mode"	session-answermode: manual (optional)

#### Table 3: Definition of changes of presence attributes depending on PoC procedure

# C.2.1 Acting as a Presence Source

The PoC Server MAY act as a Presence Source as specified in [PoC-AD] and [OMA-Pres-Spec] and publish certain sets of presence information on behalf of the PoC Client.

If the PoC Server published presence information on behalf of the PoC Client and if the PoC Server is informed about the PoC Client registration and de-registration state, the PoC Server MAY refresh the published presence information as defined in [OMA-Pres-Spec] until the PoC Server becomes aware of PoC client de-registration state.

NOTE: It is beyond the scope of the present specification to determine how the PoC Server becomes aware of registration/de-registration state.

All the following procedures SHALL apply when the PoC Server acts as a Presence Source and supports the publication of presence information elements as specified in Table 3.

When the SIP/IP Core corresponds with 3GPP/3GPP2 IMS, the PoC Server SHALL use the procedures of "*AS acting as originating User Agent*" defined in [TS24.229] / [3GPP2 X.S0013.4] section 5.7.3, when acting as a Presence Source.

## C.2.1.1 PoC registration and de-registration

Upon accepting a registration request from a PoC User as specified in subclause 6.1.1.1 "*PoC service registration and reregistration*" the PoC Server MAY act as a Presence Source. In that case, the PoC Server SHALL perform the publication of presence information as defined in [OMA-Pres-Spec] "*Publication of presence information*". The PoC Server:

- SHALL set the value of "Availability for PoC Session Service" presence information element to available (as defined in subclause C.1.1 "Availability for PoC Session Service") and Table 3;
- SHALL set the value of "Availability for PoC Alert Service" presence information element to available (as defined in subclause C.1.2 "Availability for PoC Alert Service" and Table 3);
- SHALL set the <entity> element of the presence information document as defined in [OMA-Pres-Spec] to the value of the authenticated identity of the PoC User that has registered to the PoC service (e.g. to the value of the P-Asserted-Identity header field of the REGISTER request); and,
- MAY set the "PoC Session participation" presence information element to closed (as defined in subclause C.1.5 "*PoC Session participation*" and Table 3).
- NOTE 1: Other Presence information elements might be published with the appropriate values at the same time.

Upon accepting a de-registration request from a PoC User as specified in subclause 6.1.1.3 "*PoC service de-registration*" MAY act as a Presence Source. In that case, the PoC Server SHALL perform the publication of Presence information as defined in [OMA-Pres-Spec] "*Publication of presence information*". The PoC Server:

- SHALL set the value of the "Availability for PoC Session Service" presence information element to unavailable (as defined in subclause C.1.1 "*Availability for PoC Session Service*" and Table 3)
- SHALL set the "Availability for PoC Alert Service" presence information element to unavailable (as defined in subclause C.1.2 "Availability for PoC Alert Service" and Table 3);
- SHALL set the <entity> element of Presence information document as defined in [OMA-Pres-Spec] to the value of the authenticated identity of the PoC User that has de-registered from the PoC service (e.g. to the value of the P-Asserted-Identity header field of the REGISTER request) ); and,
- MAY set the "PoC Session participation" presence information element to closed (as defined in subclause C.1.5 "*PoC Session Participation*" and Table 3)
- NOTE 2: Other Presence information elements might be published with the appropriate values at the same time.
- NOTE 3: It is beyond the scope of the present specification to determine how the PoC Server becomes aware of registration/de-registration state.

## C.2.1.2 Incoming PoC Session Barring (ISB)

Upon accepting a request from a PoC User to activate Incoming PoC Session Barring (ISB) as specified in subclause 6.1.2 "*PoC Service Settings procedure*" the PoC Server MAY act as a Presence Source. In that case, the PoC Server SHALL perform the publication of presence information as specified in [OMA-Pres-Spec] "*Publication of presence information*". The PoC Server:

- SHALL set the value of "Availability for PoC Session Service" presence information element to unavailable (as specified in C.1.1 "Availability for PoC Session Service" and Table 3);
- SHALL set the <entity> element of the presence information document as specified in [OMA-Pres-Spec] to
  the value of the authenticated identity of the PoC User publishing the ISB (e.g. to the value of the P-AssertedIdentity header field of the PUBLISH request);

Upon accepting a request from a PoC User to de-activate Incoming PoC Session Barring (ISB) as specified in subclause 6.1.1.1 "*PoC service registration and re-registration*" MAY act as a Presence Source. In that case, the PoC Server SHALL perform the publication of presence information as specified in [OMA-Pres-Spec] "*Publication of presence information*". The PoC Server:

- SHALL set the value of "Availability for PoC Session Service" presence information element to available (as specified in C.1.1 "Availability for PoC Session Service" and Table 3);
- SHALL set the <entity> element of the presence information document as specified in [OMA-Pres-Spec] to the value of the authenticated identity of the PoC User publishing the ISB (e.g. to the value of the P-Asserted-Identity header field of the PUBLISH request);

## C.2.1.3 Incoming Instant Personal Alert Barring (IAB)

Upon accepting a request from a PoC User to activate Incoming Instant Personal Alert Barring (IAB) the PoC Server MAY act as a presence source. In that case, the PoC Server SHALL perform the publication of presence information as defined in [OMA-Pres-Spec] "*Publication of presence information*". The PoC Server:

- SHALL set the value of "Availability for PoC Alert Service" presence information element to unavailable (as specified in C.1.2 "*Availability for PoC Alert Service*" and Table 3);
- SHALL set the <entity> element of presence information document as defined in [OMA-Pres-Spec] to the value of the authenticated identity of the PoC User publishing the IAB (e.g. to the value of the P-Asserted-Identity header field of the PUBLISH request);

Upon accepting a request from a PoC User to de-activate Incoming Personal Alerts Barring (IAB) and acting as a presence source, the PoC Server SHALL perform the publication of Presence information as defined in [OMA-Pres-Spec] section 5.1.1. The PoC Server:

- SHALL set the value of "Availability for PoC Alert Service" presence information element to available (as specified in C.1.2 "Availability for PoC Alert Service" and Table 3);
- SHALL set the <entity> element of presence information document as defined in [OMA-Pres-Spec] to the value of the authenticated identity of the PoC User publishing the IAB (e.g. to the value of the P-Asserted-Identity header field of the PUBLISH request).

## C.2.1.4 Automatic Answer-mode

If the PoC Server supports publishing the "PoC Client Automatic Answer Mode" the PoC Server SHALL act as a Presence Source and publish two tuples for the "PoC Client Automatic Answer Mode". One tuple represents the dynamic status of the Answer Mode Indication of the PoC Client and the other tuple represents the polite blocking status of the Answer Mode Indication of the PoC Client and has the <Session-AnswerMode> element always with the value "manual".

The tuple that represents the dynamic status of the Answer Mode Indication of the PoC Client SHALL contain a <class> element containing the value "org.openmobilealliance:PoC-answer-mode-dynamic-status".

The tuple that represents the polite blocking status of the Answer Mode of the PoC Client SHALL contain a <class> element containing the value "org.openmobilealliance:PoC-answer-mode-polite-blocking-status"

Upon accepting an indication from a PoC Client that the Answer-Mode Indication of the PoC Client is Auto-Answer as specified in subclause 6.1.2 "*PoC Service Settings procedure*" the PoC Server MAY act as a Presence Source. In that case, the PoC Server SHALL perform the publication of presence information as specified in [OMA-Pres-Spec] "*Publication of presence information*". The PoC Server:

- SHOULD set the value of "Automatic Answer-Mode" presence information element to automatic (as specified in C.1.6 "*Automatic Answer-Mode*" and Table 2) for the tuple representing the dynamic status of the Answer Mode Indication of the PoC Client;
- SHOULD set the value of "Automatic Answer-Mode" presence information element to "manual" (as specified in C.1.6 "*Automatic Answer-Mode*" and Table 2) for the tuple representing the polite blocking status of the Answer Mode Indication of the PoC Client;
- SHOULD set the <entity> element of the presence information document as specified in [OMA-Pres-Spec] to the value of the authenticated identity of the PoC User publishing the Answer-Mode (e.g. to the value of the P-Asserted-Identity header field of the PUBLISH request);

Upon accepting an indication from a PoC Client that the Answer-Mode Indication of the PoC Client is Manual-Answer as specified in subclause 6.1.2 "*PoC Service Settings procedure*" the PoC Server MAY act as a Presence Source. In that case, the PoC Server SHALL perform the publication of presence information as specified in [OMA-Pres-Spec] "*Publication of presence information*". The PoC Server:

- SHOULD set the value of "Automatic Answer-Mode" presence information element to manual (as specified in C.1.6 "*Automatic Answer-Mode*" and Table 2) for the tuple representing the dynamic status of the Answer Mode Indication of the PoC Client;
- SHOULD set the value of "Automatic Answer-Mode" presence information element to "manual" (as specified in C.1.6 "*Automatic Answer-Mode*" and Table 2) for the tuple representing the polite blocking status of the Answer Mode Indication of the PoC Client;
- SHOULD set the <entity> element of the presence information document as specified in [OMA-Pres-Spec] to the value of the authenticated identity of the PoC User publishing the Answer-Mode (e.g. to the value of the P-Asserted-Identity header field of the PUBLISH request).

## C.2.2 Acting as watcher

The PoC Server MAY act as a watcher as specified in [PoC-AD] and [OMA-Pres-Spec].

When the SIP/IP Core corresponds with 3GPP/3GPP2 IMS, the PoC Server SHALL use the procedures of "AS acting as originating User Agent" specified in [TS24.229] / [3GPP2 X.S0013.4] section 5.7.3.

The exact procedures determining the behaviour of the PoC Server acting as watcher is beyond the scope of the present specification.

# C.3 PoC Client

The PoC Client SHOULD collaborate with the Presence Source and watcher entities when residing in the same UE.

The Presence Source residing in the same UE with the PoC Client, MAY publish the presence information for the elements specified in subclauses C.1.3 "*Willingness for PoC Session Service*" and C.1.4 "*Willingness for PoC Alert Service*", and additionally any other presence information element described in [OMA-Pres-Spec].

When the PoC Server is not enabled to publish presence information on behalf of the PoC User, then the Presence Source residing in the same UE as the PoC Client SHOULD publish the presence information elements in the provisioning parameter 'PRES-SRV-CAP'.

The exact procedures determining the collaboration between the PoC Client, the watcher and the Presence Source in the UE are beyond the scope of the present specification.

# C.4 PoC specific presence values

The OMNA SHALL register the following new values for the <service-description> presence information element defined in [OMA-Pres-Spec] related to PoC:

<service-id>: org.openmobilealliance:PoC-session, org.openmobilealliance:PoC-alert,org.openmobilealliance:PoC-automatic-answer-mode

<version>: 1.0

# Appendix D. Initial Filter Criteria

# D.1 General

The 3GPP/3GPP2 IMS uses initial Filter Criteria to determine the routing of initial SIP requests between the home network SIP/IP Core and Application Servers such as the PoC Server. The initial Filter Criteria is part of the PoC User subscription information and represent the provisioned subscription of a PoC User to an application(s). This clause is only informative because it is likely that the PoC service needs to be integrated with other SIP based services potentially hosted on different platforms from the PoC Server. In this case the initial Filter Criteria for the PoC service needs to be integrated with initial Filter Criteria for the other applications.

If some other SIP/IP Core than 3GPP/3GPP2 IMS that does not use initial Filter Criteria is used to deploy the PoC service then the logic identified here needs to be implemented by the SIP/IP Core to route the PoC related SIP requests to the PoC Server.

Further details on initial Filter Criteria are specified in [TS23.218] and [TS29.228].

# D.2 Originating Filter Criteria

NOTE: Originating Filter Criteria is indexed on the P-Asserted-Identity header.

CASE method="INVITE" AND header="Accept-Contact" = "+g.poc.talkburst"

THEN: ROUTE request to the specified PoC Server Originating Port Address

CASE method="OPTIONS" AND header="Accept-Contact" = "+g.poc.talkburst"

THEN: ROUTE request to the specified PoC Server Originating Port Address

CASE method="MESSAGE" AND header="Accept-Contact" = "+g.poc.talkburst"

THEN: ROUTE request to the specified PoC Server Originating Port Address

CASE method="MESSAGE" AND header="Accept-Contact" = "+g.poc.groupad"

THEN: ROUTE request to the specified PoC Server Originating Port Address

CASE method="MESSAGE" AND header="Accept-Contact" = "+g.poc.discretemedia"

THEN: ROUTE request to the specified PoC Server Originating Port Address

CASE method="MESSAGE" AND header="Accept-Contact" = "+g.poc.fdcfo"

THEN: ROUTE request to the specified PoC Server Originating Port Address

CASE method="SUBSCRIBE" AND header="Accept-Contact" = "+g.poc.talkburst"

THEN: ROUTE request to the specified PoC Server Originating Port Address

CASE method="PUBLISH" AND header="Accept-Contact" = "+g.poc.talkburst"

THEN: ROUTE request to the specified PoC Server Originating Port Address.

CASE method="REFER" AND header="Accept-Contact" = "+g.poc.talkburst"

THEN: ROUTE request to the specified PoC Server Originating Port Address.

# (Informative)

# **D.3** Terminating Filter Criteria

# D.3.1 Terminating Filter Criteria for PoC Address when a PoC Client is registered

NOTE: Terminating Filter Criteria is indexed based on the Request-URI.

The following terminating filter criteria apply when the Request-URI contains the PoC Address and a PoC Client identified by the Request-URI is registered (SessionCase = "TERMINATING\_REGISTERED").

CASE method="INVITE" AND header="Accept-Contact" = "+g.poc.talkburst"

THEN: ROUTE request to the specified PoC Server Terminating Port Address

CASE method="OPTIONS" AND header="Accept-Contact" = "+g.poc.talkburst"

THEN: ROUTE request to the specified PoC Server Terminating Port Address

CASE method="MESSAGE" AND header="Accept-Contact" = "+g.poc.talkburst"

THEN: ROUTE request to the specified PoC Server Terminating Port Address

CASE method="MESSAGE" AND header="Accept-Contact" = "+g.poc.groupad"

THEN: ROUTE request to the specified PoC Server Terminating Port Address

CASE method="MESSAGE" AND header="Accept-Contact" = "+g.poc.discretemedia"

THEN: ROUTE request to the specified PoC Server Terminating Port Address

CASE method="MESSAGE" AND header="Accept-Contact" = "+g.poc.fdcfo"

THEN: ROUTE request to the specified PoC Server Terminating Port Address

# D.3.2 Terminating Filter Criteria for PoC Address when no PoC Client is registered

NOTE: Terminating Filter Criteria is indexed based on the Request-URI.

The following terminating filter criteria apply when the Request-URI contains the PoC Address and no PoC Client identified by the Request-URI is registered (SessionCase = "TERMINATING\_UNREGISTERED").

CASE method="INVITE" AND header="Accept-Contact" = "+g.poc.talkburst"

THEN: ROUTE request to the specified PoC Server Terminating Port Address

CASE method="OPTIONS" AND header="Accept-Contact" = "+g.poc.talkburst"

THEN: ROUTE request to the specified PoC Server Terminating Port Address

# D.3.3 Terminating Filter Criteria for PoC Group Identity or PoC Session Identity

NOTE 1: Terminating Filter Criteria is indexed based on the Request-URI.

The following terminating filter criteria apply when the Request-URI contains the PoC Group Identity or the PoC Session Identity and the SIP/IP Core uses the initial Filter Criteria to determine the routing of the SIP request.

NOTE 2: Depending on the Request-URI structure, the SIP/IP Core can route the SIP request to the PoC Server without considering the initial Filter Criteria.

CASE method="INVITE" AND header="Accept-Contact" = "+g.poc.talkburst"

THEN: ROUTE request to the specified PoC Server Terminating Port Address

CASE method="OPTIONS" AND header="Accept-Contact" = "+g.poc.talkburst"

THEN: ROUTE request to the specified PoC Server Terminating Port Address

CASE method="MESSAGE" AND header="Accept-Contact" = "+g.poc.groupad"

THEN: ROUTE request to the specified PoC Server Terminating Port Address

CASE method="MESSAGE" AND header="Accept-Contact" = "+g.poc.discretemedia"

THEN: ROUTE request to the specified PoC Server Terminating Port Address

CASE method="MESSAGE" AND header="Accept-Contact" = "+g.poc.fdcfo"

THEN: ROUTE request to the specified PoC Server Terminating Port Address

CASE method="SUBSCRIBE" AND header="Accept-Contact" = "+g.poc.talkburst"

THEN: ROUTE request to the specified PoC Server Terminating Port Address

# Appendix E. Documentation of SIP, SDP and XML extensions(Informative)

# E.1 PoC content types

This subclause describes the PoC specific content types.

# E.1.1 Group Advertisement

The Group Advertisement document is described in [OMA-PoC-Document-Mgmt] "Group Advertisement" and "PoC extensions to Group Advertisement".

# E.1.2 Participant information indications

The participant information indications extend the XML schema specified in [RFC4575].

The following PoC attributes are defined:

- The "LocalQoE" attribute appears in the <endpoint> element of participant notifications, and indicates the negotiated Local QoE Profile for the user for the PoC Session. The "LocalQoE" attribute can take the value of 'Basic', 'Premium', 'Professional', or the optional 'Official Government Use'.
- The "FDCFOSupported" attribute appears in the <endpoint> element of participant notifications, and indicates whether or not the PoC Client has indicated support for the "FDCFO Proceed" feature. The "FDCFOSupported" attribute may take the value of either "true" or "false".

## E.1.2.1 Example of the participant information indications

<?xml version="1.0" encoding="UTF-8"?>

<conference xmlns="urn:ietf:params:xml:ns:conference-info"

xmlns:xsi="http://www.w3.org/2001/XMLSchema-instance"

xmlns:piind="urn:oma:xml:poc:participant-info-ind"

xsi:schemaLocation="urn:ietf:params:xml:ns:conference-info">

```
<conference-info entity= "sip:OMA-Golf-buddies@networkX.net " state="full" version="1">
```

<users>

<user entity="sip:PoC-UserB@networkB.net" state="full">

<display-text>PoC User B</display-text>

<endpoint entity="sip: PoC-ClientB@networkB.net" piind:LocalQoE="Basic"
piind:FDCFOSupported="true">

<status>connected</status>

</endpoint>

</user>

<user entity="sip:PoC-UserC@networkC.net" state="full">

```
<display-text>PoC User C</display-text>
```

```
<endpoint entity="sip: PoC-ClientC@networkC.net"
piind:LocalQoE="Premium" piind:FDCFOSupported="false">
```

```
<status>connected</status>
```

```
</endpoint>
```

</user>

<users>

</conference-info>

## E.1.2.2 XML Schema for a participant information indications

The participant information indications SHALL conform to the XML schema described in [OMA-POC-PARTICIPANTINFOIND].

The following XML namespace prefix SHALL be used, when generating participant information indications:

xmlns:piind="urn:oma:xml:poc:participant-info-ind"

# E.1.3 FDCFO Proceed document

### E.1.3.1 Structure of a FDCFO Proceed document

A FDCFO document is an XML document that must be well-formed and has to be valid. FDCFO Proceed documents are based on XML 1.0 and uses UTF-8 encoding. This specification makes use of XML namespaces for identifying FDCFO Proceed documents and document fragments. The FDCFO Proceed documents are based on the extended XML schema "urn:ietf:params:xml:ns:resource-lists". The namespace URI for extension elements defined by this specification is a URN, using the namespace identifier 'oma'. This URN is:

urn:oma:xml:poc:fdcfo

A FDCFO Proceed document begins with the root <resource-list> element as specified in "urn:ietf:params:xml:ns:resource-lists". It consists of single <list> element, which contains list of <entry> elements. The <list> can contain the "name" attribute indicating the name of the full duplex voice call. Each <entry> contains attribute "uri", which contains SIP or TEL URI indicating the full duplex voice call address. The <entry> element can contain <postd> element, which contains a post dial string to be dialed after the full duplex voice call is set up, e.g., a conference call participant code. Multiple <entry> elements can be provided only if they identify the same full duplex voice call.

Usage of <entry-ref>,<external> is not defined for FDCFO document and if included in FDCFO document, they are ignored. Single <list> element can be included in <resource-list>.

The following XML namespace prefix SHALL be used, when generating FDCFO document:

xmlns:fdcfo="urn:oma:xml:poc:fdcfo"

A FDCFO Proceed document shall be identified with the MIME content type "application/vnd.poc.fdcfo+xml".

## E.1.3.2 Example of a FDCFO Proceed XML document

## E.1.3.3 XML Schema for a FDCFO Proceed XML document

The following XML namespace prefix SHALL be used, when generating PoC Service Settings document:

xmlns:fdcfo="urn:oma:xml:ns:poc:fdcfo"

```
The Full Duplex Call Follow On proceed postd element SHALL conform to the XML schema described in [OMA-POC-FDCFO].
```

# E.2 PoC feature tags

This subclause describes the PoC feature tags.

## E.2.1 Talk Burst

Media feature tag name: g.poc.talkburst.

ASN.1 Identifier: New assignment by IANA.

Summary of the media feature indicated by this tag: This feature tag indicates that the device supports OMA Push to talk over Cellular (PoC) Talk Burst Control.

Values appropriate for use with this feature tag: Boolean.

The feature tag is intended primarily for use in the following applications, protocols, services, or negotiation mechanisms:

This feature tag is most useful in a communications application, for describing the capabilities of a device, such as a phone or PDA.

Examples of typical use: Routing a call to a mobile phone that can support Push to talk over Cellular (PoC) service.

Related standards or documents: OMA-TS-PoC\_ControlPlane-V2\_0 published at http://www.openmobilealliance.org/.

Security Considerations: Security considerations for this media feature tag are discussed in Section 11.1 of [RFC3840].

Name(s) & email address(es) of person(s) to contact for further information:

- 1. Name : OMA Push to Talk over Cellular (POC) Working Group
- 2. Email : technical-comments@mail.openmobilealliance.org

Intended usage: Common

Author/Change controller: The OMA PoC specifications are a work item of the OMA Push to Talk over Cellular (POC) Working Group. The Open Mobile Alliance has change control over these specifications, with mailing list address technical-comments@mail.openmobilealliance.org.

## E.2.2 Group Advertisement

Media feature tag name: g.poc.groupad.

ASN.1 Identifier: New assignment by IANA.

Summary of the media feature indicated by this tag: This feature tag indicates that the device supports OMA Push to talk over Cellular (PoC) Group Advertisement.

Values appropriate for use with this feature tag: Boolean.

The feature tag is intended primarily for use in the following applications, protocols, services, or negotiation mechanisms:

This feature tag is most useful in a communications application, for describing the capabilities of a device, such as a phone or PDA.

Examples of typical use: Routing a Group Advertisement message to a mobile phone that can support PoC Group Advertisements.

Related standards or documents:OMA-TS-PoC\_ControlPlane-V2\_0 published at http://www.openmobilealliance.org/.

Security Considerations: Security considerations for this media feature tag are discussed in Section 11.1of [RFC3840].

Name(s) & email address(es) of person(s) to contact for further information:

- 1. Name : OMA Push to Talk over Cellular (POC) Working Group
- 2. Email : technical-comments@mail.openmobilealliance.org

Intended usage: Common

Author/Change controller: The OMA PoC specifications are a work item of the OMA Push to Talk over Cellular (POC) Working Group. The Open Mobile Alliance has change control over these specifications, with mailing list address technical-comments@mail.openmobilealliance.org

## E.2.3 Discrete Media

Media feature tag name: g.poc.discretemedia.

ASN.1 Identifier: New assignment by IANA.

Summary of the media feature indicated by this tag: This feature tag indicates that the device supports OMA Push to talk over Cellular (PoC) Discrete Media transfer.

Values appropriate for use with this feature tag: Boolean.

The feature tag is intended primarily for use in the following applications, protocols, services, or negotiation mechanisms:

This feature tag is most useful in a communications application, for describing the capabilities of a device, such as a phone or PDA.

Examples of typical use: Routing a Discrete Media message to a mobile phone that can support PoC Discrete Media.

Related standards or documents: OMA-TS-PoC\_ControlPlane-V2\_0 published at http://www.openmobilealliance.org/.

Security Considerations: Security considerations for this media feature tag are discussed in Section 11.1of [RFC3840].

Name(s) & email address(es) of person(s) to contact for further information:

- 1. Name : OMA Push to Talk over Cellular (POC) Working Group
- 2. Email : technical-comments@mail.openmobilealliance.org

Intended usage: Common

Author/Change controller: The OMA PoC specifications are a work item of the OMA Push to Talk over Cellular (POC) Working Group. The Open Mobile Alliance has change control over these specifications, with mailing list address technical-comments@mail.openmobilealliance.org

## E.2.4 PoC Dispatcher

Media feature tag name: g.poc.dispatcher.

Summary of the media feature indicated by this tag: This feature tag indicates that the device supports OMA Push to talk over Cellular Dispatcher capabilities.

Values appropriate for use with this feature tag: Boolean.

The feature tag is intended primarily for use in the following applications, protocols, services, or negotiation mechanisms:

This feature tag is most useful in a communications application, for describing the capabilities of a device, such as a phone, PDA or laptop.

Examples of typical use:

Routing a Dispatch PoC Session to a mobile phone that supports PoC Dispatcher capabilities, when the PoC Dispatcher role is required.

Communicating PoC Dispatcher capabilities at Dispatch PoC Session establishment.

Related standards or documents: OMA-TS-PoC\_ControlPlane-V2\_0 published at http://www.openmobilealliance.org/.

Security Considerations: Security considerations for this media feature tag are discussed in Section 11.1of [RFC3840].

Name(s) & email address(es) of person(s) to contact for further information:

- 1. Name : OMA Push to Talk over Cellular (POC) Working Group
- 2. Email : technical-comments@mail.openmobilealliance.org

Intended usage: Common

Author/Change controller: The OMA PoC specifications are a work item of the OMA Push to Talk over Cellular (POC) Working Group. The Open Mobile Alliance has change control over these specifications, with mailing list address technical-comments@mail.openmobilealliance.org

## E.2.5 FDCFO Proceed

Media feature tag name: g.poc.fdcfo.

Summary of the media feature indicated by this tag: This SIP feature tag indicates that the PoC Client supports the OMA Push to talk over Cellular FDCFO Proceed feature.

Values appropriate for use with this feature tag: Boolean.

The SIP feature tag is intended primarily for use in the following applications, protocols, services, or negotiation mechanisms:

This feature tag is most useful in a communications application, for describing the capabilities of a device, such as a phone, PDA or laptop.

Examples of typical use:

Routing a FDCFO Proceed SIP MESSAGE request to a mobile phone that supports FDCFO Proceed feature .

Related standards or documents: OMA-TS-PoC\_ControlPlane-V2\_0 published at http://www.openmobilealliance.org/.

Security considerations: Security considerations for this media feature tag are discussed in Section 11.1 of [RFC3840].

Name(s) & email address(es) of person(s) to contact for further information:

- 1. Name : OMA Push to Talk over Cellular (POC) Working Group
- 2. Email : technical-comments@mail.openmobilealliance.org

Intended usage: Common

Author/Change controller: The OMA PoC specifications are a work item of the OMA Push to Talk over Cellular (POC) Working Group. The Open Mobile Alliance has change control over these specifications, with mailing list address technical-comments@mail.openmobilealliance.org

## E.2.6 PoC Interworking Service

NOTE: The use of the PoC Interworking Service feature tag by the PoC Server (e.g. to be added to charging records) is implementation specific and outside the scope of this specification.

Media feature tag name: g.poc.interworking.

Summary of the media feature indicated by this tag: This SIP feature tag indicates that the network element supports the OMA Push to talk over Cellular (PoC) PoC Interworking Service.

Values appropriate for use with this feature tag: Boolean.

The SIP feature tag is intended primarily for use in the following applications, protocols, services, or negotiation mechanisms:

This feature tag is most useful in a communications application, for describing the capabilities of a network element.

Examples of typical use:

Providing the information about the use of the PoC Interworking Service to the PoC Server to be added to the charging records.

Communicating PoC Interworking Service capabilities at PoC Session establishment involving the PoC Interworking Function or the PoC Interworking Service

Related standards or documents: OMA-TS-PoC\_ControlPlane-V2\_0 published at http://www.openmobilealliance.org/.

Security considerations: Security considerations for this media feature tag are discussed in Section 11.1 of [RFC3840].

Name(s) & email address(es) of person(s) to contact for further information:

1. Name : OMA Push to Talk over Cellular (POC) Working Group

2. Email : technical-comments@mail.openmobilealliance.org

Intended usage: Common

Author/Change controller: The OMA PoC specifications are a work item of the OMA Push to Talk over Cellular (POC) Working Group. The Open Mobile Alliance has change control over these specifications, with mailing list address technical-comments@mail.openmobilealliance.org

# E.3 SDP extensions

# E.3.1 Media Burst Control Protocol MIME registration

This MIME registration covers transport over UDP.

Type name:	Application	
Subtype name:	ТВСР	
Required parameters:	None	
Optional parameters:		
multimedia		This parameter is used to negotiate and indicate that the multimedia MBCP extensions in addition to those for Talk Burst Control Protocol are used. Permissible values are 0 and 1. If multimedia=1 is present in a SDP offer or a SDP answer this indicates support for receiving the multimedia extensions specified in [OMA-POC-UP]. If multimedia=0 or if the multimedia parameter is not present in a SDP offer or a SDP answer this indicates that only the functionality supported in [OMA-POC-1-UP] is to be used. The SDP answer contains either the value lower or equal to the SDP offer version value, or no multimedia parameter at all. multimedia=0 or no multimedia parameter can be used only when the SDP offer or SDP answer contains one PoC Speech with Talk Burst Control Protocol only.
mbc_scheme		This parameter is used to negotiate and indicate the Media Burst Control Scheme to be used in the PoC Session. Permissible values are an ASCII character string with the maximum length of 12 characters. If the PoC Client supports the Media Burst Control Scheme, the PoC Client can include the mbc_scheme parameter in the SDP offer in PoC Session establishment. If the mbc_scheme parameter is present in a SDP offer from the PoC Client for the PoC Session, the PoC Client is indicating the Media Burst Control Scheme to be used in the PoC Session. If the mbc_scheme parameter is present in a SDP offer or SDP answer from the PoC Server hosting the PoC Session, the PoC Server is indicating usage of the Media Burst Control Scheme in the PoC Server can include the mbc_scheme parameter in the SDP answer if the PoC Group definition contains the Media Burst Control Scheme information. The mbc_scheme parameter can only be included if the multimedia parameter is also include with value 1.
queuing:		This parameter is used to negotiate the optional Media Burst Request queuing feature. Permissible values are 0 and 1. If set equal to 1, Media Burst Request queuing operation is supported. If set equal to 0 or if not present, no Media Burst Request queuing operation is employed. If queuing=1 is present in a SDP offer then the offerer is indicating that it supports and is willing to support Media Burst Request queuing operation. The answerer can include the queuing parameter in a SDP answer if it was present in the SDP offer. If the answerer wishes to indicate that it supports and is willing to perform Media Burst Request queuing=1 in the SDP answer. If queuing=0 or no queuing parameter is present in the SDP answer then Media Burst Request queuing operations are not to be performed.
tb_priority:		This parameter is used to negotiate that priority levels can be used in Media Burst Request messages and defines the maximum priority that a PoC Client is allowed to specify. The allowed values for tb_priority are: "0" – receive only – the PoC Client is not authorised to request to send Media.
		$\circ$ = receive only = the role of energy is not authorised to request to selle Media.

timestamp:

"1" – normal priority – the normal priority for Media Burst Requests from PoC Clients and that is granted to PoC Clients that don't support priority queuing.

"2" – high priority – the PoC Client Media Burst Requests are handled with a higher priority than those of the normal priority level.

"3" – preemptive priority – the PoC Client Media Burst Requests pre-empt those in the queue of all other priority levels and any current speaker of a lower priority level Right to Speak is revoked and the PoC Client is granted the Right to Speak immediately.

The offerer can request priority based queuing operation by including the tb\_priority parameter in a SDP offer. The answerer can include the tb\_priority parameter in the SDP answer if it was present in the SDP offer. The answerer may change the value of the tb\_priority parameter to a lower value but does not increase the value. The only exception to this rule is that priority levels and the tb\_priority parameter are not supported and the tb\_priority parameter is not present, Media Burst Request messages from the PoC Client are handled using the normal priority and then the priority level can be effectively promoted from receive only to normal priority.

This parameter is used to negotiate the use of the optional timestamp feature in Media Burst Request messages. Permissible values are 0 and 1. If set equal to 1, then timestamp based queuing is supported and timestamps can be included in the Media Burst Request messages. If set equal to 0 or if not present, timestamp based queuing is not supported. If timestamp=1 is present in a SDP offer then the offerer is indicating that it supports and is willing to support timestamp based queuing operation. The answerer can include the timestamp parameter in a SDP answer if it was present in the SDP offer. If the answerer wishes to indicate that it supports and is willing to perform timestamp based queuing operation it includes timestamp=1 in the SDP answer. If timestamp=0 or no queuing parameter is present in the SDP answer then timestamp based queuing operations are not to be performed and timestamps are not included in Media Burst Request messages. When the timestamp parameter is included in SDP the queuing parameter queuing=1 also has to be included.

tb granted: This optional parameter is used to negotiate and indicate using SDP that permission to send a Media Burst is implicitly granted to the PoC Client. Permissible values are 0 and 1. If tb granted=1 is present in a SDP offer from the PoC Client the PoC Client is indicating support for receiving an indication of Media Burst granted in the SDP answer. If the granted=0 or if the the granted parameter is not present in a SDP offer from the PoC Client the PoC Client is indicating that it does not support receiving an indication of Media Burst granted in the SDP answer. The PoC Server performing the Controlling PoC Function can include a tb granted = 1 in the SDP answer if tb granted=1 was included in the SDP offer. If the SDP answer contains tb granted=1, the PoC Client, behaves as if a MBCP Media Burst Granted message had been received. If tb granted=0 or if no tb granted parameter is present in the SDP answer, the PoC Client behaves as if no MBCP Media Burst Granted message has been received. The PoC Server does not include the tb granted parameter in a SDP offer and the PoC Client does not include the tb granted parameter in a SDP answer, however the PoC Server does forward the tb granted parameter in forwarded requests and responses.

tb\_compfactor:This optional parameter can be used in conjunction with the tb\_bufsize<br/>parameter. tb\_compfactor is used to negotiate and indicate that the PoC Client<br/>will use Media Time Compression if the Media data is buffered by the PoC<br/>Client before sending it to the PoC Server. Permissible values are the<br/>compression factor as a floating number. If tb\_compfactor is present in an SDP

		offer from the PoC Client it indicates the maximum compression factor the PoC Client is willing to use for buffering into its transmit buffer. The PoC Server can only include the tb_compfactor parameter in the SDP answer if a tb_compfactor was included in the SDP offer. If the SDP answer contains a tb_compfactor, the PoC Client time compresses RTP Media data by the value of the answered tb_compfactor into its transmit buffer. If the SDP answer does not contain any tb_compfactor parameter, the PoC Client may not time compress RTP Media data. The "tb_compfactor" parameter can only be included if the "multimedia" parameter with value 1 is also included.
NOTE:	The floating number values o	f tb_compfactor are textually represented according to the ISO 6093 standard.
	tb_seg_preload:	This optional parameter is used to negotiate and indicate using SDP that the PoC Client has Limited Segment Media Buffer Preload capability. Permissible values are non-negative integers. If tb_seg_preload containing a non zero value is present in a SDP offer from the PoC Client, the PoC Client is indicating support for Limited Segment Media Buffer Preload capability. If tb_seg_preload=0 or if the tb_seg_preload parameter is not present in a SDP offer from the PoC Client the PoC Client the PoC Client is indicating that it does not support this.
		The PoC Server can only include the tb_seg_preload parameter in the SDP answer if tb_seg_preload was included in the SDP offer. If the SDP answer contains a nonzero value of tb_seq_preload, the PoC Client has permission to transmit prior to MBCP Media Burst Granted message reception a segment of RTP Media limited to the value of tb_seg_preload contained in the SDP answer in octets. If the SDP answer contains a value of tb_seq_preload=0 or no tb_seq_preload parameter, the PoC Client does not use the Limited Segment Media Buffer Preload. The "tb_seg_preload" parameter can only be included if the "multimedia" parameter with value 1 is also included.
	tb_txbufsize:	This optional parameter is used to negotiate and indicate using SDP that the PoC Client is capable of buffering RTP Media prior to being sent from the PoC Client to the PoC server. Permissible offered values are maximum buffer size, in octets, or "0" if not supported or requested. If tb_txbufsize is present in a SDP offer from the PoC Client with a nonzero value it is indicating the maximum amount of media in octets it is willing to buffer. The PoC Server can only include the tb_txbufsize parameter in the SDP answer if a tb_txbufsize was included in the SDP offer. If the SDP answer contains a nonzero value of tb_txbufsize equal to the SDP offer, the PoC Client is allowed to buffer RTP Media up to the size in octets of the value of tb_txbufsize in the answer until it receives a Media Burst granted . The PoC Client can expect receipt of MBCP Media Burst Granted before the buffer of size indicated in the answer is full. If the SDP answer contains a value of tb_txbufsize parameter, the PoC Client should not expect receipt of the TBCP Talk Burst Granted message before potential buffer overflow. The "tb_txbufsize" parameter can only be included if the "multimedia" parameter with value 1 is also included.
	tb_txbw:	This optional parameter is used to indicate using SDP the bandwidth available to transmit RTP Media from the PoC Client to the PoC Server. Permissible offered values are maximum transmit bandwidth, in kilobits per second. If tb_txbw is present in an SDP offer from the PoC Client with a nonzero value it is indicating the maximum bandwidth available to transmit RTP Media. The tb_txbw is not valid in an SDP answer. The "tb_txbw" parameter can only be included if the "multimedia" parameter with value 1 is also included.
	poc_sess_priority:	This parameter is used to negotiate and indicate that the optional PoC Session priority is used, as it applies to handling of the RTP Media stream. Permissible

	values are 0 and 1. If poc_sess_priority=1, Primary PoC Session priority to this PoC Session. If poc_sess_priority=0 or if the poc_sess_priority parameter is not present in a SDP offer from the PoC Client the PoC Client is indicating that it wishes to assign the Secondary PoC Session priority to this PoC Session. The PoC Server can include a poc_sess_priority parameter in the SDP answer if it was present in the SDP offer from the PoC Client. If poc_sess_priority=1 was present in the SDP offer the PoC Server indicates that it has set the priority of this PoC Session to Primary PoC Session priority by including poc_sess_priority=1 in the answer. If poc_sess_priority=0 was present in the SDP offer the PoC Server indicates that it has set the priority of this PoC Session to Secondary PoC Session priority by including poc_sess_priority=0 in the SDP answer. If no poc_sess_priority parameter is included in the SDP answer then Secondary PoC Session priority is assigned for this PoC Session. The PoC Server does not include the poc_sess_priority parameter in a SDP offer and the PoC Client does not include the poc_sess_priority parameter in a SDP answer, however the PoC Server does forward the poc_sess_priority parameter in forwarded requests and responses.
poc_lock:	This parameter is used to negotiate and indicate the PoC Session locking priority as it applies to the handling of the RTP Media stream during Simultaneous PoC Sessions. Permissible values are 0 and 1. If poc_lock=1 is present in a SDP offer from the PoC Client the PoC Client is indicating support for PoC Session locking priority and that it wishes to lock this PoC Session. If poc_lock= 0 or if the poc_lock parameter is not present in a SDP offer from the PoC Client the PoC Client is indicating that it wishes to unlock this PoC Session. The PoC Server can include a poc_lock parameter in the SDP answer if it was present in the SDP offer from the PoC Client. If poc_lock=1 was present in the SDP offer the PoC Server indicates that it has locked this PoC Session by including poc_lock=1 in the answer. If poc_lock=0 was present in the SDP offer the PoC Server indicates that it has unlocked this PoC Session by including poc_lock=0 in the SDP answer. If no poc_lock parameter is included in the SDP answer then this PoC Session is unlocked. The PoC Server does not include the poc_lock parameter in a SDP offer and the PoC Client does not include the poc_lock parameter in a SDP answer, however the PoC Server does forward the poc_lock parameter in forwarded requests and responses.
local_grant:	This optional parameter is used to negotiate and indicate using SDP whether the PoC Client and the PoC Server have the locally granted Talk Burst capability. Permissible values, if parameter is present, are 0 and 1. If local_grant=1 is present in an SDP offer from the PoC Client or from the PoC Server , the PoC Client or the PoC Server, respectively, is indicating that it supports locally granted Talk Burst mode. If local_grant=0 or if local_grant parameter is not present in the SDP offer from the PoC Client or the PoC Server, the PoC Client or the PoC Server, respectively, indicates that it does not support locally granted Talk Burst. The PoC Client and PoC Server can include a local_grant parameter in the SDP answer if it was present in the received SDP offer. If local_grant=1 is included in the SDP answer, it indicates that PoC Client or PoC Server supports locally granted Talk Burst mode. If local_grant=0 or parameter is not present in the SDP answer, it indicates that locally granted Talk Burst is not supports locally granted Talk Burst mode. If local_grant=0 or parameter is not present in the SDP answer, it indicates that locally granted Talk Burst is not supported by the PoC Server or PoC Client.
imp_mb_req:	This optional parameter is used to negotiate and indicate using SDP that Media Burst is implicitly requested. The permissible values are 0 and 1. This parameter is included under the media level definition of the Media-floor Control Entity where implicit Media Burst is requested. This parameter is not needed for Media-floor Control Entity for which only PoC Speech is bound in case of 1-1 PoC Session, Ad-hoc PoC Group Session or Pre-arranged PoC Group Session is

established.

	If imp_mb_req=1 is included in the SDP offer under the media level definition
	of a Media-floor Control Entity, the PoC Client indicates that it would like to perform an implicit Media Burst request for that Media-floor Control Entity. If
	imp_mb_req=0 or the parameter is not present in the SDP offer from the PoC
	Client, the PoC Client either does not support implicit Media Burst request or
	does not want to perform the implicit Media Burst request for the particular Media-floor Control Entity . The PoC Server performing the Controlling PoC
	Function can include imp mb req=1 in the SDP answer if imp mb req=1 was
	included in the SDP offer from the PoC Client. If the SDP answer from the PoC
	Server contains the imp_mb_req=1, the PoC Server indicates that it supports
	implicit Media Burst request for the particular Media-floor Control Entity and also that PoC Server behaves as if it had received a Media Burst request from
	the PoC Client. If imp_mb_req=0 or parameter is not present in the SDP answer
	from the PoC Server, the PoC Server indicates that the implicit Media Burst request is not supported for that Media-floor Control Entity.
	The receipt of imp_mb_req=1 from the PoC Server does not mean that Media
	Burst is granted, but just that PoC Server behaves as if Media Burst request had been received from the PoC Client.
Encoding considerations:	This type is defined for transfer over UDP and uses the same encoding as RTCP (RFC3550).
Restrictions on usage:	None
Security considerations:	See Section 14 in RFC3550
Interoperability considerations:	None
Published specification:	OMA-CP-PoC-V2_0
Applications which use this media type:	OMA Push to talk over Cellular applications
Additional information:	None
Intended usage:	COMMON

### E.3.1.1 Mapping TBCP MIME parameters into SDP

The information carried in the MIME application type has a specific mapping to fields in SDP and are used in a SDP offer and a SDP answer to negotiate the chosen Media Burst Control Protocol and the Media Burst Control Protocol options.

A MBCP connection SHALL be described by using an SDP m line. According to [RFC2327] the m-line format is the following:

m=<media> <port> <transport> <fmt list>

For TBCP and MBCP:

- The media type field (MIME type) SHALL have a value of "application".
- The port field SHALL include the transport port for the TBCP.
- The transport field SHALL have the value of "udp"
- The format list field (MIME type) SHALL have the value of "TBCP".
- NOTE: TBCP is specified in PoC 1.0 and can be used with PoC Speech in PoC 2.0. MBCP is the only Media Burst Control Protocol specified in this release. Future releases can specify additional Media Burst Control protocols that could be added to the format list.

The following is an example of an m-line for a MBCP connection

m=application 20000 udp TBCP

TBCP options go in the SDP "a=fmtp" attribute by copying them directly from the MIME media type string as a semicolon separated list of parameter=value pairs.

The following is an example of an attribute line for TBCP options.

a=fmtp:TBCP multimedia=1;queuing=1;tb\_priority=2;timestamp=1;tb\_granted=1;poc\_sess\_priority=0;poc\_lock=1

# E.3.2 QoE Profile

The QoE Profile attribute is an SDP attribute and it is used to inform about PoC2.0 QoE Profiles.

The QoE Profile attribute is a 'session-level' attribute, as specified in [RFC 4566], The ABNF for the QoE Profile attribute is defined as follows:

"a=poc-qoe:" qoe-profile SP [strength-tag]

; the presence of the strength-tag is optional

qoe-profile =("basic" / "premium" / "professional" / "government-use"/ token)

; token can be used for new values of qoe-profile to be defined in the future

strength-tag = "mandatory"

The values of the qoe-profile correspond to the QoE Profiles defined by PoC 2.0 as follows:

- "basic": Indicates a 'Basic' QoE Profile.
- "premium": Indicates a 'Premium' QoE Profile.
- "professional": Indicates a 'Professional' QoE Profile.
- "government-use": Indicates 'Official Government Use' QoE Profile.

NOTE: The list of values can be extended in the future,

The qoe-profile indicates the following information for PoC 2.0:

- Provides the QoE Profile assigned to the PoC Session when:
  - It is included in the SDP body of SIP requests initiated by the Controlling PoC Function and sent towards an Invited PoC User.
  - It is included in the SDP body of SIP responses sent from the Controlling Poc Function towards the Inviting PoC User (i.e: SIP Response to a SIP Request sent by the Inviting PoC User).
- Provides the Local QoE Profile of the PoC User when:
  - It is included in the SDP body of SIP requests initiated by the Inviting PoC User and sent towards the Controlling PoC Function. In this case, the Local QoE Profile is the QoE Profile being requested by the Inviting PoC User.
  - It is included in the SDP body of SIP responses sent from an Invited PoC User towards the Controlling PoC Function (i.e: SIP Response to a SIP Request sent by the Controlling PoC Function).

The inclusion of the strength-tag is optional. When present, it informs that the Invited PoC User must support the indicated QoE Profile in order to be included in the PoC Session.

Example 1:

In this example, the Inviting PoC User is requesting 'Premium' QoE Profile for the PoC Session

a=poc-qoe:premium

Example 2:

In this example, the Controlling PoC Function is indicating that support of 'Professional' QoE Profile is mandatory for the PoC Session

a=poc-qoe:professional mandatory

# E.4 General

# E.4.1 Release version in User-agent and Server headers

User-Agent and Server headers are used to indicate the release version and product information of the PoC Clients, PoC Servers and PoC Boxes.

The PoC Client, the PoC Server and the PoC Box shall implement the User-Agent and Server headers, according to rules and procedures of [RFC3261] with the clarifications in this subclause specific for PoC.

The User-Agent and Server headers ABNF are specified in [RFC3261] and extended as follows:

```
Server = "Server" HCOLON server-val *(LWS server-val)
```

User-Agent = "User-Agent" HCOLON server-val \*(LWS server-val)

server-val = product / comment

product = poc-product / token [SLASH product-version]

product-version = token

This specification allows having several server-val tags. The first of those server-val tags shall be encoding according to the following ABNF:

poc-product = "PoC-" poc-device-token (SLASH poc-product-version)

poc-device-token = "client" | "serv" | "nwbox" | "uebox" | token

```
poc-product-version = "OMA2.0"
```

Where

```
client = PoC Client
```

serv = PoC Server

nwbox = NW PoC Box

uebox = UE PoC Box

poc-product-version = OMA PoC release version

```
Example 1:
```

In this example PoC Client acting as UAC and the PoC Server acting as UAS are OMA PoC release version 2.0 products. The PoC Client has inserted its own company and product name and version "Acme-Talk5000/v1.01".

User-Agent: PoC-client/OMA2.0 Acme-Talk5000/v1.01

Server: PoC-serv/OMA2.0

Example 2:

In this example both the PoC Server acting as UAC and the PoC Client acting as UAS are OMA PoC release version 2.0 products.

User-Agent: PoC-serv/OMA2.0

Server: PoC-client/OMA2.0

Example 3:

In this example both the PoC Server acting as a UAC and the UE PoC Box acting as UAS are OMA PoC release version 2.0 products.

User-Agent: PoC-serv/OMA2.0

Server: PoC-uebox/OMA2.0

# E.5 URI parameters

## E.5.1 Session Type uri-parameter

Session Type uri-parameter is used to indicate the type of the PoC Session. The Session Type uri-parameter takes the form:

```
session"="sessiontype
```

```
sessiontype="adhoc" | "prearranged" | "chat" | "1-1"
```

Example 1:

In this example the Controlling PoC Server is inviting a PoC User to a Pre-arranged PoC Group.

session=prearranged

## E.5.2 Dispatch Type uri-parameter

The Dispatch Type uri-parameter is used to indicate the type of Dispatch PoC Session. The Dispatch Type uri-parameter takes the form:

"dispatch="dispatchtype

```
dispatchtype=("entire-group" | "sub-group" | token)
```

The support of the Dispatch Type uri-parameter is optional:

- "dispatch=entire-group" corresponds to a Dispatch PoC Session with the entire Dispatch PoC Group
- "dispatch=sub-group" corresponds to a Dispatch PoC Session with a subset of the Dispatch PoC Group

The values of the Dispatch Type uri-parameter can be extended in the future by using the token considered in the definition Example 1:

In this example the Controlling PoC Server is inviting a PoC User to a Dispatch PoC Session with a subset of the Dispatch PoC Group.

dispatch=sub-group

## E.5.3 Back to back UA uri-parameter

The b2bua uri-parameter is used to indicate if the PoC Server performing the Participating PoC Function acts as a B2BUA and stays on the Media path during the PoC Session.

The support of the b2bua uri-parameter is optional:

"b2bua" corresponds to a case, when Participating PoC Function acts as a B2BUA and stays on the Media path.

## E.5.4 URI Usage Type uri-parameter

URI Usage Type uri-parameter can be used to indicate the usage of the URI in a MIME resource-lists body. The URI Usage Type uri-parameter takes the form:

uriusage"="uriusagetype

uriusagetype ="user" | "group" | token

Example 1:

In this example the URI Usage Type parameters indicates that the Inviting PoC User expects that the URI identifies a Group.

sip:PoC-GroupB@networkB.net;uriusage=group

Example 2:

In this example the URI Usage Type uri-parameter indicates thet the Inviting PoC User expects that the URI identifies a PoC User.

sip:PoC-UserB@networkB.net;uriusage=user

# E.6 XML Schema Extensions

# E.6.1 Extensions to PoC-Settings

### E.6.1.1 Structure

The general PoC Service Settings structure is described in [RFC4354] with the PoC V2.0 specific extensions described in this subclause.

The following elements and attributes extending the <entity> child element of the <poc-settings> element are used by PoC Enabler:

- a) a <ipii-settings> element containing the Invited Parties Identity Information Mode setting;
- b) a <inc-media-settings> element containing the Included Media Content in a Request Support setting;
- c) a <ref-media-settings> element containing the Referenced Media Content in a Request Support setting;
- d) a <text-content-settings> element containing the Text Content in a Request Support setting;
- e) a <pocbox-settings> element containing the PoC Box use setting;
- f) a <privacy-settings> element containing the Privacy setting.

The following elements and attributes of the <ipii-settings> element are used by PoC Enabler:

a) the <invited-party-identity-information> element.

The following elements and attributes of the <inc-media-settings> element are used by PoC Enabler:

a) the <included-media-support> element.

The following elements and attributes of the <ref-media-settings> element are used by PoC Enabler:

a) the <referenced-media-support> element.

The following elements and attributes of the <text-content-settings> element are used by PoC Enabler:

a) the <text-content-support> element.

The following elements and attributes of the pocbox-settings> element are used by PoC Enabler:

a) the <pocbox-use> element.

The following elements and attributes of the <privacy-settings> element are used by PoC Enabler:

a) the <privacy> element.

The following elements and attributes of the <invited-party-identity-information> element are used by PoC Enabler:

a) the "active" attribute.

The following elements and attributes of the <included-media-support> element are used by PoC Enabler:

a) the "active" attribute.

The following elements and attributes of the <referenced-media-support> element are used by PoC Enabler:

a) the "active" attribute.

The following elements and attributes of the <text-content-support> element are used by PoC Enabler:

a) the "active" attribute.

### E.6.1.2 XML Schema

This XML Schema uses the extendable space for other PoC Service Settings in [RFC4354] to define the PoC V2.0 specific Service Settings.

The following XML namespace prefix SHALL be used, when generating PoC Service Settings document:

xmlns:PoC2Set="urn:oma:xml:poc:poc2.0-settings"

The Extended Service Settings SHALL conform to the XML schema described in [OMA-POC-POC2.0-SETTINGS].

### E.6.1.3 Validation Constraints

None.

### E.6.1.4 Data Semantics

The data semantics of the PoC V2.0 specific extensions are specified in this subclause.

The <invited-party-identity-information> element is used to indicate whether the PoC Client supports the Invited Parties Identity Information Mode. The value for the "active" attribute is of Boolean type. The possible values are:

- "false" instructs the Home PoC Server to not deliver the invited parties identity information to the PoC Client for the Served PoC User. This is the default value in absence of the element.
- "true" instructs the Home PoC Server to deliver the invited parties identity information to the PoC Client for the Served PoC User.

The <included-media-support> element is used to indicate whether the PoC Client supports Media Content included in a request. The value for the "active" attribute is of Boolean type. The possible values are:

- "false" instructs the Home PoC Server to remove any Media Content included in the request before forwarding the request to the PoC Client for the Served PoC User. This is the default value in absence of the element.
- "true" instructs the Home PoC Server to forward any Media Content included in the request to the PoC Client for the Served PoC User.

The <referenced-media-support> element is used to indicate whether the PoC Client supports Referenced Media Content included in a request. The value for the "active" attribute is of Boolean type. The possible values are:

- "false" instructs the Home PoC Server to remove any reference to Media Content included in the request before forwarding the request to the PoC Client for the Served PoC User. This is the default value in absence of the element.
- "true" instructs the Home PoC Server to forward any reference to Media Content included in the request to the PoC Client for the Served PoC User.

The <text-content-support> element is used to indicate whether the PoC Client supports Text Content included in a request. The value for the "active" attribute is of Boolean type. The possible values are:

- "false" instructs the Home PoC Server to remove any Text Content included in the request before forwarding the request to the PoC Client for the Served PoC User. This is the default value in absence of the element.
- "true" instructs the Home PoC Server to forward any Text Content included in the request to the PoC Client for the Served PoC User.

The pocbox-use> element is used to indicate whether the PoC Client wants to route the request to a PoC Box or whether the routing to a PoC Box is subject to conditions. The values are of enumerated string type. The possible values are:

"unwilling"	instructs the Home PoC Server to not route the request to the UE PoC Box or NW PoC Box of the Served PoC User. This is the default value in absence of the element.
"unconditional"	instructs the Home PoC Server to route the request to the UE PoC Box or NW PoC Box of the Served PoC User based on the PoC Box access rules for the default PoC Box, i.e. the <pre>cpocbox-type&gt; element, as specified in [OMA-PoC-Document-Mgmt] unconditionally.</pre>
"conditional"	instructs the Home PoC Server to route the request to the UE PoC Box or NW PoC Box of the Served PoC User based on the PoC Box access rules for the default PoC Box , i.e. the <pre>cbox-type&gt;</pre> element, as specified in [OMA-PoC-Document-Mgmt]only conditionally.

The <privacy> element is used to indicate whether the PoC Client wants to be anonymous or not. The values are of enumerated string type. The possible values are:

- "none" instructs the Home PoC Server to allow the identity of the PoC Client for the Served PoC User in responses to requests by including the value in the Privacy header. This is the default value in absence of the element.
- "id" instructs the Home PoC Server to not reveal the identity of the PoC Client for the Served PoC User in responses to requests by including the value in the Privacy header.

### E.6.1.5 XML example of PoC2.0 Service Settings

The following is an example of a PoC-settings document:

```
<?xml version="1.0" encoding="UTF-8"?>
<poc-settings xmlns="urn:oma:params:xml:ns:poc:poc-settings"
   xmlns:PoC2Set="urn:oma:xml:poc:poc2.0-settings">
        <entity id="do39s8zksn2d98x">
            <isb-settings>
```

```
<incoming-session-barring active="true"/>
 </isb-settings>
 <am-settings>
   <answer-mode>automatic</answer-mode>
 </am-settings>
 <ipab-settings>
   <incoming-personal-alert-barring active="false"/>
 </ipab-settings>
 <sss-settings>
   <simultaneous-sessions-support active="true"/>
 </sss-settings>
<PoC2Set:ipii-settings>
  <PoC2Set:invited-party-identity-information active="true"/>
</PoC2Set:ipii-settings>
<PoC2Set:inc-media-settings>
   <PoC2Set:included-media-support active="true"/>
</PoC2Set:inc-media-settings>
<PoC2Set:ref-media-settings>
  <referenced-media-support active="true"/>
</PoC2Set:ref-media-settings>
<PoC2Set:text-content-settings>
  <PoC2Set:text-content-support active="true"/>
</PoC2Set:text-content-settings>
 <PoC2Set:pocbox-settings>
   <PoC2Set:pocbox-use>conditional</PoC2Set:pocbox-use>
 </PoC2Set:pocbox-settings>
 <PoC2Set:privacy-settings>
   <PoC2Set:privacy>none</PoC2Set:privacy>
 </PoC2Set:privacy-settings>
```

</entity> </poc-settings>

# Appendix F. Examples of signalling flows

# (Informative)

NOTE: The signalling flows in this appendix do not yet reflect changes due to new PoC2.0 procedures. Updates of the example flows and the addition of new examples addressing PoC2.0 procedures will occur before the approval of the PoC2.0 Enabler.

This Appendix contains informative example flows for the Control Plane Signaling for the PoC enabler. These flows are informative examples only and the normative part of the specification is what is required to be implemented in order to be compliant with this specification. In the event of any discrepancy between these examples and the normative part of the specification that is to be implemented. The SIP message contents described in these flows are only those headers, parameters and elements that are part of the PoC enabler. Additional headers, parameters and elements will be required by [RFC3261], [RFC2327] and also by the SIP/IP core and these are not shown here. In these flows 3GPP IMS is assumed for the SIP/IP core and the P-Asserted-Identity header is shown for the Authenticated Originator's PoC Address. It is also assumed that all PoC Servers are part of the IMS trust domain.

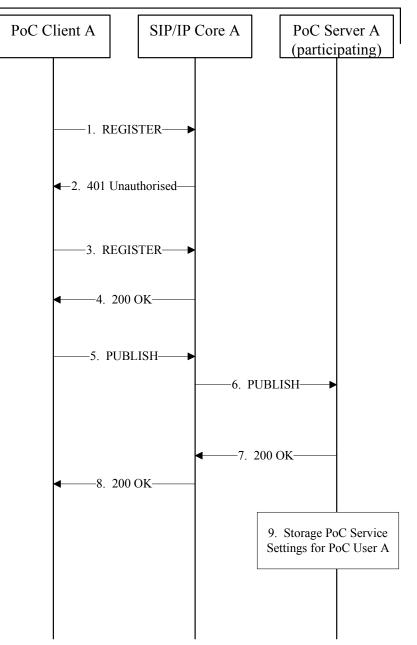
# F.1 SIP registration and publication of PoC Service Settings event

The PoC User A at the PoC Client A registers with SIP/IP Core A. The registration contains contact information about the PoC Client and a UE PoC Box co-located on the UE. The PoC Box is registered with a lower q-value than the PoC Client i.e. when the PoC User is invited to a PoC Session the SIP/IP Core will first send the SIP INVITE request to the PoC Client unless the UE PoC Box is the target.

The flow assumes that the PoC Client registers with the Government Use QoE profile.

When the registration is completed the PoC Client A publishes it's current PoC Service Settings to PoC Server A.

This flow is as shown in Figure 3 "PoC Client A SIP registers with the SIP/IP Core A, and PoC Client A publishes PoC Service Settings".



PoC Client A Home Network

#### Figure 3: PoC Client A SIP registers with the SIP/IP Core A and PoC Client A publishes PoC Service Settings

The IP address and port in the host part of the URI in the Contact header of the SIP REGISTER request and the SIP PUBLISH request is replaced by PoCClientA.networkA.net for readability.

The steps of the flows are as follows:

#### 1. SIP REGISTER request (from PoC Client A to SIP/IP Core A)

The PoC Client A sends a SIP REGISTER request containing the PoC feature tag '+g.poc.talkburst' in the contact header to the SIP/IP Core A.

#### SIP HEADERS

From:	<sip:poc-usera@networka.net>;tag=4fa3</sip:poc-usera@networka.net>	
То:	<sip:poc-usera@networka.net></sip:poc-usera@networka.net>	
User-Agent:	PoC-client/OMA2.0 Acme-Talk5000/v1.01	
Authorization:	Digest username="PoC-UserA-private@networkA.net", realm="registrar.networkA.net", nonce=", uri="sip:registrar.networkA.net"	
Require	pref	
<b>Resource-Priority</b>	wps.2	
Contact:	<sip:poc-clienta@pocclienta.networka.net>; +g.poc.talkburst; +g.poc.groupad; +g.poc.dispatcher; +g.poc.discretemedia; +g.poc.fdcfo;q=1</sip:poc-clienta@pocclienta.networka.net>	
Contact:	<sip:ue-poc-boxa@pocclienta.networka.net>; sip.automata; sip.actor="principal"; sip.description="poc recording device"; +g.poc.talkburst;q=0.5</sip:ue-poc-boxa@pocclienta.networka.net>	

#### 2. SIP 401 "Unauthorized" response (from SIP/IP Core A to PoC Client A)

The SIP/IP Core A requires authentication of the registration of PoC Client A and responds with a SIP 401"Unauthorized" response containing an authentication challenge in the WWW-Authenticate header.

#### 3. SIP REGISTER request (from PoC Client A to SIP/IP Core A)

The PoC Client A sends another SIP REGISTER request containing the PoC feature tag '+g.poc.talkburst' in the contact header and the authentication response in the Authorization header to the SIP/IP Core A.

#### SIP HEADERS

From:	<sip:poc-usera@networka.net>;tag=4fa3</sip:poc-usera@networka.net>	
To:	<sip:poc-usera@networka.net></sip:poc-usera@networka.net>	
User-Agent:	PoC-client/OMA2.0 Acme-Talk5000/v1.01	
Authorization:	Digest username="PoC-UserA-private@networkA.net", realm="registrar.networkA.net", nonce=base64(RAND + AUTN + server specific data), algorithm=AKAv1-MD5, uri="sip:registrar.networkA.net", response="6629fae49393a05397450978507c4ef1"	
Require	pref	
Require Resource-Priority	pref wps.2	
•		

#### 4. SIP 200 "OK" response (from SIP/IP Core A to PoC Client A)

The SIP/IP Core A acknowledges the SIP REGISTER request with a SIP 200 "OK" response to the PoC Client A.

#### 5. SIP PUBLISH request (from PoC Client A to SIP/IP Core A)

The PoC Client A publishes the current PoC Service Settings of PoC Client A by sending a SIP PUBLISH request for the event package "poc-settings" to SIP/IP Core A. This is the normal scenario as the PoC Server has no PoC Service Settings until published by the PoC Client, however in the case that more than one PoC Client is registered for the same PoC User the PoC Client may (possibly through interaction with the PoC User) determine not to override the current PoC Service Settings.

Request-URI	sip:PoC-ClientA@networkA.net	
SIP HEADERS		
<b>P-Preferred-Identity:</b>	"PoC User A" <sip:poc-usera@networka.net></sip:poc-usera@networka.net>	
Accept-Contact:	*;+g.poc.talkburst; require;explicit	
User-Agent:	PoC-client/OMA2.0 Acme-Talk5000/v1.01	
<b>Resource-Priority</b>	wps.2	
Expires:	360000	
Event:	poc-settings	
Content-Type:	application/poc-settings+xml	
XML MIME BODY		
xml version="1.0" encoding="UTF-8"?		
	<pre><poc-settings <="" pre="" xmlns="urn:oma:params:xml:ns:poc:poc-settings"></poc-settings></pre>	
xmlns:xsi="http://www.w3.org/2001/XMLSchema-instance"		
xsi:schemaLocation="urn:oma:params:xml:ns:poc:poc-setting		
xmlns:PoC2Set="urn:oma:xml:poc:poc2.0-settings">		
	<entity id="do39s8zksn2d98x"></entity>	
<isb-settings></isb-settings>		
<incoming-session-barring active="false"></incoming-session-barring>		
	<am-settings></am-settings>	
	<answer-mode>automatic</answer-mode>	
	<ipab-settings></ipab-settings>	
	<incoming-personal-alert-barring active="false"></incoming-personal-alert-barring>	

</ipab-settings>

<sss-settings>

<simultaneous-sessions-support active="true"/>

</sss-settings>

<PoC2Set:ipii-settings>

<PoC2Set:invited-party-identity-information active="true"/>

</PoC2Set:ipii-settings>

<PoC2Set:ims-settings>

<PoC2Set:included-media-support active="true"/>

</PoC2Set:ims-settings>

<PoC2Set:rms-settings>

<PoC2Set:referenced-media-support active="true"/>

</PoC2Set:rms-settings>

<PoC2Set:tcs-settings>

<PoC2Set:text-content-support active="true"/>

</PoC2Set:tcs-settings>

<PoC2Set:pocbox-settings>

<PoC2Set:pocbox-use>conditional</PoC2Set:pocbox-use>

</PoC2Set:pocbox-settings>

<PoC2Set:privacy-settings>

<PoC2Set:privacy>none</PoC2Set:privacy>

</PoC2Set:privacy-settings>

</entity>

</poc-settings>

#### 6. SIP PUBLISH request (from SIP/IP Core A to PoC Server A)

The SIP/IP Core A forwards the SIP PUBLISH request to the PoC Server A.

Request-URI sip:PoC-ClientA@networkA.net

#### SIP HEADERS

P-Asserted-Identity: "PoC User A" <sip:PoC-UserA@networkA.net>

Accept-Contact:	*;+g.poc.talkburst; require;explicit	
User-Agent:	ser-Agent: PoC-client/OMA2.0 Acme-Talk5000/v1.01	
<b>Resource-Priority</b> wps.2		
Expires: 360000		
Event:	ent: poc-settings	
Content-Type: application/poc-settings+xml		
XML MIME BODY	xml version="1.0" encoding="UTF-8"?	
	<poc-settings <="" th="" xmlns="urn:oma:params:xml:ns:poc:poc-settings"></poc-settings>	
xmlns:xsi="http://www.w3.org/2001/XMLSchema-instance"		
xsi:schemaLocation="urn:oma:params:xml:ns:poc:poc-settin		
xmlns:PoC2Set="urn:oma:xml:poc:poc2.0-settings">		
<entity id="do39s8zksn2d98x"></entity>		
<isb-settings></isb-settings>		
<incoming-session-barring active="false"></incoming-session-barring>		
<am-settings></am-settings>		
<answer-mode>automatic</answer-mode>		
<ipab-settings></ipab-settings>		
<incoming-personal-alert-barring active="false"></incoming-personal-alert-barring>		
	<sss-settings></sss-settings>	
	<simultaneous-sessions-support active="true"></simultaneous-sessions-support>	
	<poc2set:ipii-settings></poc2set:ipii-settings>	
	<poc2set:invited-party-identity-information active="true"></poc2set:invited-party-identity-information>	
	<poc2set:ims-settings></poc2set:ims-settings>	
	<poc2set:included-media-support active="true"></poc2set:included-media-support>	

</PoC2Set:ims-settings>

<PoC2Set:rms-settings>

<PoC2Set:referenced-media-support active="true"/>

</PoC2Set:rms-settings>

<PoC2Set:tcs-settings>

<PoC2Set:text-content-support active="true"/>

</PoC2Set:tcs-settings>

<PoC2Set:pocbox-settings>

<PoC2Set:pocbox-use>conditional</PoC2Set:pocbox-use>

</PoC2Set:pocbox-settings>

<PoC2Set:privacy-settings>

<PoC2Set:privacy>none</PoC2Set:privacy>

</PoC2Set:privacy-settings>

</entity>

</poc-settings>

#### 7. SIP 200 "OK" response (from PoC Server A to SIP/IP Core A)

The PoC Client A acknowledges the SIP PUBLISH request with a SIP 200 "OK" response to the SIP/IP Core A.

#### SIP HEADERS

Server: PoC-serv/OMA2.0

#### 8. SIP 200 "OK" response (from SIP/IP Core A to PoC Client A)

The SIP/IP Core A forwards the SIP 200 "OK" response to the PoC Client A.

SIP HEADERS

Server: PoC-serv/OMA2.0

#### 9. PoC Server A stores the PoC Service Settings for PoC User A

PoC Server A stores the PoC Service Settings for PoC User A from the body of the SIP PUBLISH request from step 6.

# F.2 PoC Client initiates a Pre-established Session

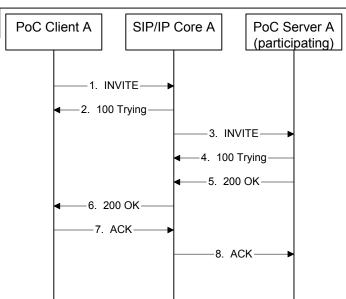
PoC Client A initiates a Pre-established Session by sending a SIP INVITE request to a PoC Server performing the Participating PoC Function via SIP/IP Core A.

The Pre-established Session contains PoC Speech and Video bound to the same Media-floor Control Entity and Discrete Media not bound to any Media-floor Control Entity.

The PoC Client A supports the Dispatcher capability and FDCFO.

QoE Profiles feature is used in this flow and PoC Client A requests Premium QoE Profile.

This flow is shown as in Figure 4 "PoC Client A initiates a Pre-established Session".



PoC Client A Home Network

Figure 4: PoC Client A initiates a Pre-established Session

The steps of the flows are as follows:

#### 1. SIP INVITE request (from PoC Client A to SIP/IP Core A)

The PoC Client A sends a SIP INVITE request with the Conference-factory-URI for the PoC service as the Request-URI to the SIP/IP Core A. The SIP INVITE request contains an SDP offer including necessary media parameters (e.g. PoC Client IP address, port number(s), supported codecs) and the Talk Burst Control Protocol.

If the PoC Client is not able or willing to receive media streams immediately then the PoC Client A sets the Media Stream to "inactive" when generating the SDP offer.

Request-URI sip:PoCConferenceFactoryURI.networkA.net

#### SIP HEADERS

<b>P-Preferred-Identity:</b>	"PoC User A" <sip:poc-usera@networka.net></sip:poc-usera@networka.net>
Accept-Contact:	*;+g.poc.talkburst;require;explicit

User-Agent:	PoC-client/OMA2.0 Acme-Talk5000/v1.01	
Contact:	$<\!$	
Supported:	Timer	
Session-Expires:	1800;refresher=uac	
Allow:	INVITE,ACK,CANCEL,BYE,REFER, SUBSCRIBE,NOTIFY, OPTIONS	
Accept-Language:	en	

#### **SDP PARAMETERS**

c=	IN IP6 5555::aaa:bbb:ccc:ddd
a=	poc-qoe:premium
m=	audio 3456 RTP/AVP 97
a=	rtpmap:97 AMR
a=	rtcp:5560
i=	speech
b=	AS:25.4
a=	label:aa
m=	application 2000 udp TBCP
a=	fmtp:TBCP queuing=1;tb_priority=2;timestamp=1;multimedia=1;local_grant=1;imp_mb_req=1
a=	floorid:0 mstrm:aa bb
m=	video 5678 RTP/AVP 99
a=	rtpmap:99 MP4V-ES
b=	AS:75
a=	label:bb
m=	message 12345 TCP/MSRP *
a=	accept-types:message/cpim application/vnd.oma.poc.final-report+xml application/vnd.oma.poc.detailed-progress-report+xml application/vnd.oma.poc.optimized-progress-report+xml
a=	accept-wrap-types:text/plain
a=	path:msrp://[5555::aaa:bbb:ccc:ddd]:12345/kjhd37s2s20w2a;tcp
a=	max-size:10000

#### 2. SIP 100 "Trying" response (from SIP/IP Core A to PoC Client A)

The SIP/IP Core A indicates that it has received the SIP INVITE request by sending a 100 "Trying" provisional response.

#### 3. SIP INVITE request (from SIP/IP Core A to PoC Server A)

The SIP/IP Core A forwards the SIP INVITE request to the PoC Server A performing the Participating PoC Function for PoC Client A according to the SIP/IP Core A routing principles.

<b>Request-URI</b>	sip:PoCConferenceFactoryURI.networkA.net	
SIP HEADERS		
P-Asserted-Identity:	"PoC User A" <sip:poc-usera@networka.net></sip:poc-usera@networka.net>	
Accept-Contact:	*;+g.poc.talkburst;require;explicit	
User-Agent:	PoC-client/OMA2.0 Acme-Talk5000/v1.01	
Contact:	$<\!$	
Supported:	Timer	
Session-Expires:	1800;refresher=uac	
Allow:	INVITE,ACK,CANCEL,BYE,REFER, SUBSCRIBE,NOTIFY, OPTIONS	
Accept-Language:	en	

c=	IN IP6 5555::aaa:bbb:ccc:ddd
a=	poc-qoe:premium
m=	audio 3456 RTP/AVP 97
a=	rtpmap:97 AMR
a=	rtcp:5560
j=	speech
b=	AS:25.4
a=	label:aa
m=	application 2000 udp TBCP
a=	fmtp:TBCP queuing=1;tb_priority=2;timestamp=1;multimedia=1;local_grant=1;imp_mb_req=1
a=	floorid:0 mstrm:aa bb
m=	video 5678 RTP/AVP 99
a=	rtpmap:99 MP4V-ES

b=	AS:75
a=	label:bb
m=	message 12345 TCP/MSRP *
a=	accept-types:message/cpim application/vnd.oma.poc.final-report+xml application/vnd.oma.poc.detailed-progress-report+xml application/vnd.oma.poc.optimized-progress-report+xml
a=	accept-wrap-types:text/plain
a=	path:msrp://[5555::aaa:bbb:ccc:ddd]:12345/kjhd37s2s20w2a;tcp
a=	max-size:10000

#### 4. SIP 100 "Trying" response (from PoC Server A to SIP/IP Core A)

The PoC Server A indicates that it has received the SIP INVITE request by sending a SIP 100"Trying" provisional response.

#### 5. SIP 200 "OK" response (from PoC Server A to SIP/IP Core A)

The PoC Server A sends a SIP 200 "OK" as the final response to the SIP INVITE request via the SIP/IP Core A towards the PoC Client A to answer to the SDP offer. The SIP 200 "OK" response contains an SDP answer including the accepted media parameters (e.g. Codecs, PoC Server IP address, port number(s), supported codecs) and the accepted Talk Burst Control Protocol.

#### SIP HEADERS

<b>P-Asserted-Identity:</b>	<sip:pocconferencefactoryuri.networka.net></sip:pocconferencefactoryuri.networka.net>	
Server:	PoC-serv/OMA2.0	
Contact	<sip:pre-establishedsessionidentitya@poc- ServerA.networkA.net&gt;;+g.poc.talkburst;isfocus;+g.poc.dispatcher</sip:pre-establishedsessionidentitya@poc- 	
Require:	Timer	
Session-Expires:	1800;refresher=uac	
Allow:	INVITE,ACK,CANCEL,BYE,PRACK,REFER, SUBSCRIBE, NOTIFY, OPTIONS	
Supported:	norefersub	

c=	IN IP6 57777::eee:fff:aaa:bbb
a=	poc-qoe:premium
m=	audio 57787 RTP/AVP 97
i=	speech
a=	label:xxx

a=rtcp:57000m=application 57790 udp TBCPa=fmtp:TBCP queuing=1;tb_priority=2;timestamp=1;multimedia=1;local_grant=1;imp_mb_req=1a=floorid:0 mstrm:xxx yyym=video 23456 RTP/AVP 99a=rtpmap:99 MP4V-ESa=label:yyym=ccept-types:message/cpim application/vnd.oma.poc.final-report+xml application/vnd.oma.poc.detailed-progress-report+xml application/vnd.oma.poc.detailed-progress-report+xmla=accept-types:message/cpim application/vnd.oma.poc.detailed-progress-report+xml	a=	rtpmap:97 AMR
a=fmtp:TBCP queuing=1;tb_priority=2;timestamp=1;multimedia=1;local_grant=1;imp_mb_req=1a=floorid:0 mstrm:xxx yyym=video 23456 RTP/AVP 99a=rtpmap:99 MP4V-ESa=label:yyym=essage 34567 TCP/MSRP *a=accept-types:message/cpim application/vnd.oma.poc.final-report+xml application/vnd.oma.poc.optimized-progress-report+xml application/vnd.oma.poc.optimized-progress-report+xmla=accept-wrap-types:text/plain	a=	rtcp:57000
queuing=1;tb_priority=2;timestamp=1;multimedia=1;local_grant=1;imp_mb_req=1a=floorid:0 mstrm:xxx yyym=video 23456 RTP/AVP 99a=rtpmap:99 MP4V-ESa=label:yyym=message 34567 TCP/MSRP *a=accept-types:message/cpim application/vnd.oma.poc.final-report+xml application/vnd.oma.poc.optimized-progress-report+xmla=accept-wrap-types:text/plain	m=	application 57790 udp TBCP
m=video 23456 RTP/AVP 99a=rtpmap:99 MP4V-ESa=label:yyym=message 34567 TCP/MSRP *a=accept-types:message/cpim application/vnd.oma.poc.final-report+xml application/vnd.oma.poc.optimized-progress-report+xmla=accept-wrap-types:text/plain	a=	
a=rtpmap:99 MP4V-ESa=label:yyym=message 34567 TCP/MSRP *a=accept-types:message/cpim application/vnd.oma.poc.final-report+xml application/vnd.oma.poc.optimized-progress-report+xmla=accept-types:text/plain	a=	floorid:0 mstrm:xxx yyy
a=label:yyym=message 34567 TCP/MSRP *a=accept-types:message/cpim application/vnd.oma.poc.final-report+xml application/vnd.oma.poc.detailed-progress-report+xml application/vnd.oma.poc.optimized-progress-report+xmla=accept-wrap-types:text/plain	m=	video 23456 RTP/AVP 99
m= message 34567 TCP/MSRP * a= accept-types:message/cpim application/vnd.oma.poc.final-report+xml application/vnd.oma.poc.detailed-progress-report+xml application/vnd.oma.poc.optimized-progress-report+xml a= accept-wrap-types:text/plain	a=	rtpmap:99 MP4V-ES
a= accept-types:message/cpim application/vnd.oma.poc.final-report+xml application/vnd.oma.poc.detailed-progress-report+xml application/vnd.oma.poc.optimized-progress-report+xml a= accept-wrap-types:text/plain	a=	label:yyy
application/vnd.oma.poc.detailed-progress-report+xml application/vnd.oma.poc.optimized-progress-report+xml accept-wrap-types:text/plain	m=	message 34567 TCP/MSRP *
	a=	application/vnd.oma.poc.detailed-progress-report+xml
a= path:msrp://[57777::eee:fff:aaa:bbb]:12345/jshA7weztas;tcp	a=	accept-wrap-types:text/plain
	a=	path:msrp://[57777::eee:fff:aaa:bbb]:12345/jshA7weztas;tcp

#### 6. SIP 200 (OK) response (from SIP/IP Core A to PoC Client A)

The SIP/IP Core A forwards the SIP 200 "OK" to the PoC Client A. The PoC Client A stores the content of the Contact header as the PoC Session Identity.

#### SIP HEADERS

P-Asserted-Identity:	<sip:pocconferencefactoryuri.networka.net></sip:pocconferencefactoryuri.networka.net>
Server:	PoC-serv/OMA2.0
Contact	<sip:pre-establishedsessionidentitya@poc- ServerA.networkA.net&gt;;+g.poc.talkburst;isfocus;+g.poc.dispatcher</sip:pre-establishedsessionidentitya@poc- 
Require:	Timer
Session-Expires:	1800;refresher=uac
Allow:	INVITE,ACK,CANCEL,BYE,PRACK,REFER, OPTIONS
Supported:	norefersub

c=	IN IP6 57777::eee:fff:aaa:bbb
a=	poc-qoe:premium
m=	audio 57787 RTP/AVP 97

a=	rtpmap:97 AMR
a=	rtcp:57000
i=	speech
a=	label:xxx
m=	application 57790 udp TBCP
a=	<pre>fmtp:TBCP queuing=1; tb_priority=2; timestamp=1;multimedia=1;local_grant=1;imp_mb_req=1</pre>
a=	floorid:0 mstrm:xxx yyy
m=	video 23456 RTP/AVP 99
a=	rtpmap:99 MP4V-ES
a=	label:yyy
m=	message 34567 TCP/MSRP *
a=	accept-types:message/cpim application/vnd.oma.poc.final-report+xml application/vnd.oma.poc.detailed-progress-report+xml application/vnd.oma.poc.optimized-progress-report+xml
a=	accept-wrap-types:text/plain
a=	path:msrp://[57777::eee:fff:aaa:bbb]:12345/jshA7weztas;tcp

#### 7. SIP ACK request (from PoC Client A to SIP/IP Core A)

The PoC Client A acknowledges the SIP 200 "OK" response with a SIP ACK request sent to the SIP/IP Core A.

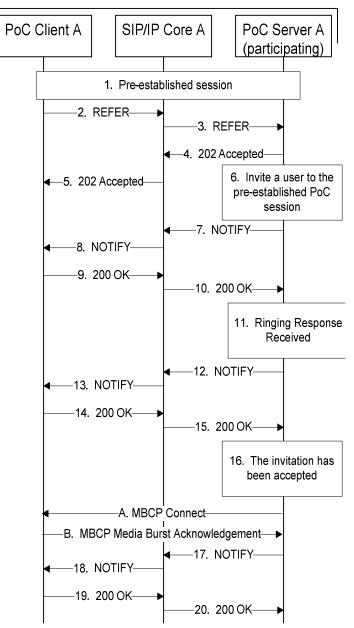
#### 8. SIP ACK request (from SIP/IP Core A to PoC Server A)

The SIP/IP Core A forwards the SIP ACK request to the PoC Server A.

# F.3 Pre-established Session

# F.3.1 Originating flow – Confirmed Indication

PoC Client A invites PoC Client B to a PoC Session by sending a SIP REFER request to the PoC Server. PoC Client A has created a Pre-established Session by using the mechanisms as shown in Figure 4 "*PoC Client A initiates a Pre-established Session*", and the PoC Client A has learned the URI that identifies this Session. This flow is as shown in Figure 5: "*PoC Client A invites another user to a Pre-established Session by sending a SIP REFER request to PoC Server A confirmed case*".



PoC Client A Home Network

# Figure 5: PoC Client A invites another user to a Pre-established Session by sending a SIP REFER request to PoC Server A confirmed case

The steps of the flows are as follows:

#### 1. PoC Client A creates a Pre-established Session

PoC Client A creates a Pre-established Session and learns its URI as shown in Figure 4 "PoC Client A initates a Preestablished Session".

#### 2. SIP REFER request (from PoC Client A to SIP/IP Core A)

The PoC Client A invites the PoC Client B to the Pre-established Session.

<b>Request-URI</b>	sip: Pre-established Session Identity A @ PoC-Server A.network A.net
SIP HEADERS	
Refer-To:	<sip:poc-userb@networkb.net?reject- Contact=sip.automata%3bsip.actor%3dmsg- taker%3brequire%3bexplicit&amp;Reject- Contact=sip.automata%3bsip.actor%3dprincipal%3bsip.description%3d%22poc %20recording%20device%22%3brequire%3bexplicit&amp;Subject=Let's%20talk&amp;Al ert-Info=%3chttp://publicweb.networkB.net/users/PoC- UserA%40networkA.net/myFavouriteRingingTone.wav%3e&amp;Call- Info=%3chttp://publicweb.networkB.net/users/PoC- UserA%40networkA.net/myOwnPicture.jpg%3e%3bpurpose%3dicon&gt;</sip:poc-userb@networkb.net?reject- 
Privacy:	Id
Content-Type:	text/directory;profile="vcard";charset=UTF-8
	begin:vcard
	fn:John P. Smith
	n:Smith;John;Peter;Dr.;MBA
	EMAIL:TYPE=internet:POC-UserB@networkA.net
	version:3.0
	end:vcard

NOTE: For a 1-1 PoC Session the SIP REFER request does not contain a body.

#### 3. SIP REFER request (from SIP/IP Core A to PoC Server A)

The SIP/IP Core A forwards the SIP REFER request to the PoC Server A performing the Participating PoC Function of the PoC Client A according to the SIP/IP Core A routing principles.

<b>Request-URI</b>	sip:Pre-establishedSessionIdentityA@PoC-ServerA.networkA.net	
SIP HEADERS		
Refer-To:	<sip:poc-userb@networkb.net?reject- Contact=sip.automata%3bsip.actor%3dmsg- taker%3brequire%3bexplicit&amp;Reject- Contact=sip.automata%3bsip.actor%3dprincipal%3bsip.description%3d%22poc %20recording%20device%22%3brequire%3bexplicit&amp;Subject=Let's%20talk&amp;Al ert-Info=%3chttp://publicweb.networkB.net/users/PoC- UserA%40networkA.net/myFavouriteRingingTone.wav%3e&amp;Call- Info=%3chttp://publicweb.networkB.net/users/PoC- UserA%40networkA.net/myFavouriteRingingTone.wav%3e&amp;Call- Info=%3chttp://publicweb.networkB.net/users/PoC- UserA%40networkA.net/myOwnPicture.jpg%3e%3bpurpose%3dicon&gt;</sip:poc-userb@networkb.net?reject- 	

Id

Privacy:

**Content-Type:** 

text/directory;profile="vcard";charset=UTF-8

begin:vcard fn:John P. Smith n:Smith;John;Peter;Dr.;MBA EMAIL:TYPE=internet:POC-UserB@networkA.net version:3.0 end:vcard

#### 4. SIP 202 "Accepted" response (from PoC Server A to SIP/IP Core A)

The PoC Server A indicates that it has received the SIP REFER request by sending a SIP 202 "Accepted" response. This means that the PoC Server A has accepted the SIP REFER request and has started to process the request. This does not mean, however, that the PoC Client B (the referred-to resource) has been contacted.

#### 5. SIP 202 "Accepted" response (from SIP/IP Core A to PoC Client A)

The SIP/IP Core A forwards the response to the PoC Client A.

#### 6. SIP INVITE request (from PoC Server A towards PoC Client B)

The PoC Server A invites the PoC User, who is indicated in the Refer-To header of the received SIP REFER request.

Request-URI sip:PoC-UserB@networkB.net

#### SIP HEADERS

P-Asserted-Identity:	"PoC User A" <sip:poc-usera@networka.net></sip:poc-usera@networka.net>
Privacy	Id
Accept-Contact:	*;+g.poc.talkburst;require;explicit
User-Agent:	PoC-serv/OMA2.0
Referred-By:	"PoC User A" <sip:poc-usera@networka.net></sip:poc-usera@networka.net>
Contact:	<sip:sessionabcdef@ poc-servera.networka.net;session1-<br="">1&gt;;+g.poc.talkburst;isfocus</sip:sessionabcdef@>
Supported:	100rel,timer,norefersub
Session-Expires:	1800
Allow:	INVITE,ACK,CANCEL,BYE,PRACK,UPDATE,REFER,MESSAGE,OPTIONS
<b>Reject-Contact:</b>	sip.automata;sip.actor=msg-taker;require;explicit
<b>Reject-Contact:</b>	sip.automata;sip.actor=principal;sip.description="poc recording

	device";require;explicit
Content-Type:	multipart/mixed
Subject:	Let's talk
Alert-Info:	<http: poc-<br="" publicweb.networkb.net="" users="">UserA@networkA.net/myFavouriteRingingTone.wav&gt;</http:>
Call-Info:	<http: poc-<br="" publicweb.networkb.net="" users="">UserA@networkA.net/myOwnPicture.jpg&gt;;purpose=icon</http:>

Content-Type:	application/sdp
<b>c</b> =	IN IP6 50555::ecc:ddd:aaa:bbb
a=	poc-qoe:premium
m=	audio 53456 RTP/AVP 97 98
a=	rtpmap:97 AMR
a=	rtpmap:98 EVRC/8000
a=	rtcp:53080
i=	speech
a=	label:11
a=	a=upcc:0
m=	Application 50000 udp TBCP
a=	<pre>fmtp:TBCP queuing=1; tb_priority=2; timestamp=1;multimedia=1;local_grant=1</pre>
a=	floorid:0 mstrm:ll kk
m=	video 7566 RTP/AVP 99
a=	rtpmap:99 MP4V-ES
b=	AS:75
a=	label:kk
a=	a=upcc:0
m=	message 54321 TCP/MSRP *
a=	accept-types:message/cpim application/vnd.oma.poc.final-report+xml application/vnd.oma.poc.detailed-progress-report+xml application/vnd.oma.poc.optimized-progress-report+xml
a=	accept-wrapped-types:text/plain
a=	path:msrp://[50555::ccc:ddd:aaa:bbb]:54321/ksdgfjhafdga45sdf2a;tcp

a= max-size:100000000 Content-Type: text/directory;profile="vcard";charset=UTF-8 begin:vcard fn:John P. Smith n:Smith;John;Peter;Dr.;MBA EMAIL:TYPE=internet:POC-UserB@networkA.net version:3.0 end:vcard

#### 7. SIP NOTIFY request (from PoC Server A to SIP/IP Core A)

The PoC Server A sends a SIP NOTIFY request via the SIP/IP Core A towards the PoC Client A to inform about the progress of the SIP REFER request processing. The body of the SIP NOTIFY request contains a fragment of the response as received by the notifying PoC Server A for the request that was initiated due to the SIP REFER request.

Request-URI	sip:PoC-ClientA.networkA.net

#### SIP HEADERS

Event:	refer
Subscription-State:	active;expires=60
Content-Type:	message/sipfrag

#### MIME BODY

```
SIP/2.0 100 TRYING
```

To: <sip:PoC-UserB@networkB.net>

#### 8. SIP NOTIFY request (from SIP/IP Core A to PoC Client A)

The SIP/IP Core A forwards the SIP NOTIFY request to the PoC Client A.

Request-URI sip:PoC-ClientA.networkA.net

SIP	HEADERS	

Event: refer

**Subscription-State:** active;expires=60

Content-Type: message/sipfrag

#### MIME BODY

SIP/2.0 100 Trying

To: <sip:PoC-UserB@networkB.net>

#### 9. SIP 200 "OK" response (from PoC Client A to SIP/IP Core A)

The PoC Client A acknowledges the SIP NOTIFY request with a SIP 200 "OK" response to the SIP/IP Core A.

#### 10. SIP 200 "OK" response (from SIP/IP Core A to PoC Server A)

The SIP/IP Core A forwards the SIP 200 "OK" response to PoC Server A.

#### 11. PoC Server A Receives Ringing Indication

PoC Server A receives a SIP 180 "Ringing" response.

#### 12. SIP NOTIFY request (from PoC Server A to SIP/IP Core A)

The PoC Server A sends a SIP NOTIFY request that indicates that the PoC Client B is being alerted.

#### SIP HEADERS

Event:	refer
Subscription-State:	active;expires=60
<b>Content-Type:</b>	message/sipfrag

#### MIME BODY

SIP/2.0 180 Ringing	
To:	<sip:poc-userb@networkb.net></sip:poc-userb@networkb.net>
P-Asserted-Identity:	"PoC User B" <sip:poc-userb@networkb.net></sip:poc-userb@networkb.net>
Contact:	<sip:poc-serverb.networkb.net;b2bua>;+g.poc.talkburst;+g.poc.fdcfo</sip:poc-serverb.networkb.net;b2bua>

#### 13. SIP NOTIFY request (from SIP/IP Core A to PoC Client A)

The SIP/IP Core A forwards the SIP NOTIFY request to the PoC Client A.

Request-URI sip:PoC-ClientA.networkA.net

#### SIP HEADERS

Event:	refer
Subscription-State:	active;expires=60
Content-Type:	message/sipfrag

#### MIME BODY

SIP/2.0 180 Ringing	
To:	<sip:poc-userb@networkb.net></sip:poc-userb@networkb.net>
P-Asserted-Identity:	"PoC User B" <sip:poc-userb@networkb.net></sip:poc-userb@networkb.net>
Contact:	<sip:poc-serverb.networkb.net;b2bua>;+g.poc.talkburst;+g.poc.fdcfo</sip:poc-serverb.networkb.net;b2bua>

#### 14. SIP 200 "OK" response (from PoC Client A to SIP/IP Core A)

The PoC Client A acknowledges the SIP NOTIFY request with a SIP 200 "OK" response to the SIP/IP Core A.

#### 15. SIP 200 "OK" response (from SIP/IP Core A to PoC Server A)

The SIP/IP Core A forwards the SIP 200 "OK" response to the PoC Server A.

#### 16. Referred PoC User accepts the invitation to the PoC Session

The invitation sent towards the referred PoC User has been accepted and the PoC Client B has joined the PoC Session.

#### A. MBCP Connect message (PoC Server A to PoC Client A)

In order to inform e.g PoC Session Identity of the established PoC Session the PoC Server A sends the MBCP Connect message to the PoC Client A.

#### B MBCP Media Burst Acknowledgement (PoC Client A to PoC Server A)

The PoC Client A acknowledges the reception of the MBCP Connect message.

#### 17. SIP NOTIFY request (from PoC Server A to SIP/IP Core A)

The PoC Server A sends a SIP NOTIFY request that indicates that the PoC Client B is available and capable of receiving Media Streams.

Request-URI sip:PoC-ClientA.networkA.net

SIP HEADERS	
Event:	refer
Subscription-State:	terminated
Content-Type:	message/sipfrag

#### MIME BODY

SIP/2.0 200 OK	
To:	<sip:poc-userb@networkb.net></sip:poc-userb@networkb.net>
P-Asserted-Identity:	"PoC User B" <sip:poc-userb@networkb.net></sip:poc-userb@networkb.net>
Contact:	<sip:poc-serverb.networkb.net;b2bua>;+g.poc.talkburst;+g.poc.fdcfo</sip:poc-serverb.networkb.net;b2bua>

#### 18. SIP NOTIFY request (from SIP/IP Core A to PoC Client A)

The SIP/IP Core A forwards the SIP NOTIFY request to the PoC Client A.

Request-URI	sip:PoC-ClientA.networkA.net
SIP HEADERS	
Event:	refer
Subscription-State:	terminated
Content-Type:	message/sipfrag
MIME BODY	
SIP/2.0 200 OK	
To:	<sip:poc-userb@networkb.net></sip:poc-userb@networkb.net>
P-Asserted-Identity:	"PoC User B" <sip:poc-userb@networkb.net></sip:poc-userb@networkb.net>
Contact:	<sip:poc-serverb.networkb.net;b2bua>;+g.poc.talkburst;+g.poc.fdcfo</sip:poc-serverb.networkb.net;b2bua>

#### 19. SIP 200 "OK" response (from PoC Client A to SIP/IP Core A)

The PoC Client A acknowledges the SIP NOTIFY request with a SIP 200 "OK" response to the SIP/IP Core A.

#### 20. SIP 200 "OK" response (from SIP/IP Core A to PoC Server A)

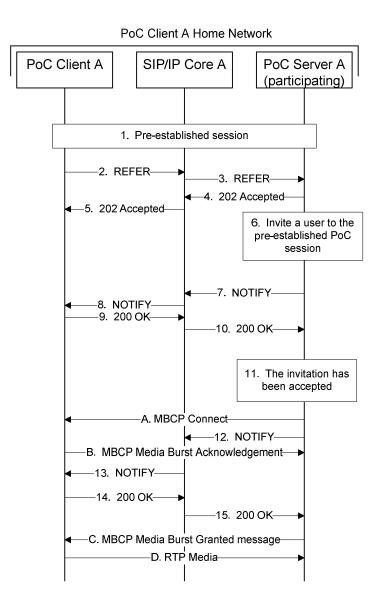
The SIP/IP Core A forwards the SIP 200 "OK" response to the PoC Server A.

## F.3.2 Terminating flow

NOTE: Manual answer using a Pre-established Session is not supported in this version of the PoC Enabler. Manual answer using an On-demand Session is described in the subclause F.5.1 "*Terminating flow – Manual Answer*".

# F.3.3 Originating flow - Unconfirmed Indication

PoC Client A invites PoC Client B to a PoC Session by sending a SIP REFER request to the PoC Server. PoC Client A has created a Pre-established Session as shown in Figure 4 "*PoC Client initates a Pre-established Session*", and the PoC Client A has learned the URI that identifies this Session. This flow is as shown in Figure 6 "*PoC Client A invites another PoC user to a Pre-established Session by sending a SIP REFER request to PoC Server A unconfirmed case*".



# Figure 6: PoC Client A invites another PoC User to a Pre-established Session by sending a SIP REFER request to PoC Server A unconfirmed case

The steps of the flows are as follows:

#### 1. PoC Client A creates a Pre-established Session

PoC Client A creates a Pre-established Session and learns its URI as shown in Figure 4 "PoC Client initates a Preestablished Session".

#### 2. SIP REFER request (from PoC Client A to SIP/IP Core A)

The PoC Client A invites the PoC Client B to the Pre-established Session.

<b>Request-URI</b>	sip: Pre-established Session Identity A @ PoC-Server A.net work A.net
SIP HEADERS	
Refer-To:	<sip:poc-userb@networkb.net?reject- Contact=sip.automata%3bsip.actor%3dmsg- taker%3brequire%3bexplicit&amp;Reject- Contact=sip.automata%3bsip.actor%3dprincipal%3bsip.description%3d%22poc %20recording%20device%22%3brequire%3bexplicit&amp;Priv-Answer- Mode=Auto&gt;</sip:poc-userb@networkb.net?reject- 
Privacy:	id

NOTE: For a 1-1 PoC Session the SIP REFER request does not contain a body.

#### 3. SIP REFER request (from SIP/IP Core A to PoC Server A)

The SIP/IP Core A forwards the SIP REFER request to the PoC Server A performing the Participating PoC Function of the PoC Client A according to the SIP/IP Core A routing principles.

Request-URI	sip:Pre-establishedSessionIdentityA@PoC-ServerA.networkA.net
-------------	--

#### SIP HEADERS

Refer-To:	<sip:poc-userb@networkb.net?reject- Contact=sip.automata%3bsip.actor%3dmsg- taker%3brequire%3bexplicit&amp;Reject- Contact=sip.automata%3bsip.actor%3dprincipal%3bsip.description%3d%22poc %20recording%20device%22%3brequire%3bexplicit&amp;Priv-Answer- Mode=Auto&gt;</sip:poc-userb@networkb.net?reject- 
Privacy:	id

#### 4. SIP 202 "Accepted" response (from PoC Server A to SIP/IP Core A)

The PoC Server A indicates that it has received the SIP REFER request by sending a SIP 202 "Accepted" response. This means that the PoC Server A has accepted the SIP REFER request and has started to process the request. This does not mean, however, that the PoC Client B (the referred-to resource) has been contacted.

#### 5. SIP 202 "Accepted" response (from SIP/IP Core A to PoC Client A)

The SIP/IP Core A forwards the response to the PoC Client A.

#### 6. SIP INVITE request (from PoC Server A towards PoC Client B)

The PoC Server A invites the PoC User, who is indicated in the Refer-To header of the received SIP REFER request.

Request-URI sip:PoC-UserB@networkB.net

P-Asserted-Identity:	"PoC User A" <sip:poc-usera@networka.net></sip:poc-usera@networka.net>
Accept-Contact:	*;+g.poc.talkburst;require;explicit
User-Agent:	PoC-serv/OMA2.0
Privacy:	id
<b>Referred-By:</b>	"PoC User A" <sip:poc-usera@networka.net></sip:poc-usera@networka.net>
Contact:	<sip:poc-sessionabcdef@poc-servera.networka.net;session=1- 1&gt;;+g.poc.talkburst;isfocus</sip:poc-sessionabcdef@poc-servera.networka.net;session=1- 
Supported:	100rel,timer,norefersub
Session-Expires:	1800
Allow:	INVITE,ACK,CANCEL,BYE,PRACK,UPDATE,REFER,MESSAGE,OPTIONS
Priv-Answer-Mode:	Auto
<b>Reject-Contact:</b>	sip.automata;sip.actor=msg-taker;require;explicit
Reject-Contact:	sip.automata;sip.actor=principal;sip.description="poc recording device";require;explicit
Content-Type:	application/sdp

#### SIP HEADERS

<b>c</b> =	IN IP6 50555::ecc:ddd:aaa:bbb
a=	poc-qoe:premium
m=	audio 53456 RTP/AVP 97 98
a=	rtpmap:97 AMR
a=	rtpmap:98 EVRC/8000
a=	rtcp:53080
i=	speech
a=	label:11
a=	a=upec:0
m=	Application 50000 udp TBCP
a=	<pre>fmtp:TBCP queuing=1; tb_priority=2; timestamp=1;multimedia=1;local_grant=1</pre>
a=	floorid:0 mstrm:ll kk
m=	video 17566 RTP/AVP 99
a=	rtpmap:99 MP4V-ES
b=	AS:75

a=	label:kk
a=	a=upcc:0
m=	message 4321 TCP/MSRP *
a=	accept-types:message/cpim application/vnd.oma.poc.final-report+xml application/vnd.oma.poc.detailed-progress-report+xml application/vnd.oma.poc.optimized-progress-report+xml
a=	accept-wrapped-types:text/plain
a=	path:msrp://[50555::ccc:ddd:aaa:bbb]:4321/ksdgfjhafdga45sdf2a;tcp
a=	max-size:100000000

#### 7. SIP NOTIFY request (from PoC Server A to SIP/IP Core A)

The PoC Server A sends a SIP NOTIFY request via the SIP/IP Core A towards the PoC Client A to inform about the progress of the SIP REFER request processing. The body of the SIP NOTIFY request contains a fragment of the response as received by the notifying PoC Server A for the request that was initiated due to the SIP REFER request.

	Request-URI	sip:PoC-ClientA.networkA.net
	SIP HEADERS	
	Event:	refer
	Subscription-State:	active;expires=60
	Content-Type:	message/sipfrag
	MIME BODY	
	SIP/2.0 100 TRYING	
	To:	<sip:poc-userb@networkb.net></sip:poc-userb@networkb.net>
8.	3. SIP NOTIFY request (from SIP/IP Core A to PoC Client A)	
	The SIP/IP Core A forwards the SIP NOTIFY request to the PoC Client A	
	<b>Request-URI</b>	sip:PoC-ClientA.networkA.net
	SIP HEADERS	
	Event:	refer
	Subscription-State:	active;expires=60

Content-Type: message/sipfrag

#### MIME BODY

SIP/2.0 100 TRYING

To: <sip:PoC-UserB@networkB.net>

#### 9. SIP 200 "OK" response (from PoC Client A to SIP/IP Core A)

The PoC Client A acknowledges the SIP NOTIFY request with a SIP 200 "OK" response to the SIP/IP Core A.

#### 10. SIP 200 "OK" response (from SIP/IP Core A to PoC Server A)

The SIP/IP Core A forwards the SIP 200 "OK" response to PoC Server A.

#### 11. Invited PoC User accepts the invitation to the PoC Session

The invitation sent towards the referred PoC User has been accepted and the PoC Client B has joined the PoC Session.

#### A. MBCP Connect message (PoC Server A to PoC Client A)

The PoC A Server sends the MBCP Connect message to the PoC Client A.

#### 12. SIP NOTIFY request (from PoC Server A to SIP/IP Core A)

The PoC Server A sends a SIP NOTIFY request that indicates that the PoC Client B is available and capable of receiving Media Streams.

<b>Request-URI</b>	sip:PoC-ClientA.networkA.net

#### SIP HEADERS

Event:	refer
Subscription-State:	terminated
Content-Type:	message/sipfrag

#### MIME BODY

SIP/2.0 200 OK	
To:	<sip:poc-userb@networkb.net></sip:poc-userb@networkb.net>
P-Asserted-Identity	"PoC User B" <sip:poc-userb@networkb.net></sip:poc-userb@networkb.net>
Contact:	<sip:poc-serverb.networkb.net;b2bua>;+g.poc.talkburst;+g.poc.fdcfo</sip:poc-serverb.networkb.net;b2bua>
P-Answer-State:	Unconfirmed

#### **B. MBCP Media Burst Acknowledgement ( PoC Client A to PoC Server A)**

The PoC Client A acknowledges the reception of the MBCP Connect message.

#### 13. SIP NOTIFY request (from SIP/IP Core A to PoC Client A)

The SIP/IP Core A forwards the SIP NOTIFY request to the PoC Client A.

#### SIP HEADERS

Event:	refer
Subscription-State:	terminated
Content-Type:	message/sipfrag

#### MIME BODY

SIP/2.0 200 OK	
To:	<sip:poc-userb@networkb.net></sip:poc-userb@networkb.net>
P-Asserted-Identity	"PoC User B" <sip:poc-userb@networkb.net></sip:poc-userb@networkb.net>
Contact:	$<\!$
P-Answer-State:	Unconfirmed

#### 14. SIP 200 "OK" response (from PoC Client A to SIP/IP Core A)

The PoC Client A acknowledges the SIP NOTIFY request with a SIP 200 "OK" response to the SIP/IP Core A.

#### 15. SIP 200 "OK" response (from SIP/IP Core A to PoC Server A)

The SIP/IP Core A forwards the SIP 200 "OK" response to the PoC Server A.

#### C. MBCP Media Burst Granted message (from PoC Server A to PoC Client A)

The PoC Server X sends a MBCP Media Burst Granted message to the PoC Server A.

#### D. RTP Media from PoC Client A to PoC Server A

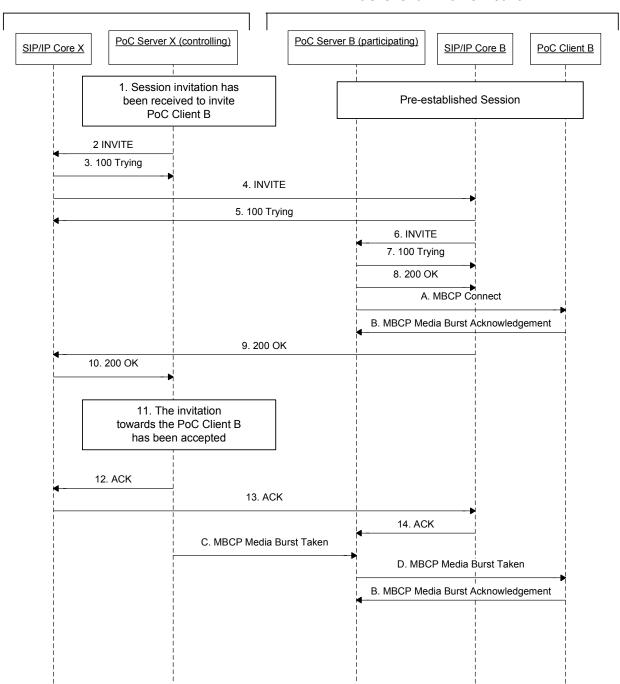
The PoC Client A sends the RTP Media to the PoC Server A.

## F.3.4 Terminating flow – Unconfirmed Indication

PoC Server X invites the PoC Client B to a PoC Session by sending a SIP INVITE request to the terminating SIP/IP Core. The PoC Client B has created a Pre-established Session as shown in Figure 4"PoC Client A initates a Pre-established Session".

QoE Profiles feature is used in this flow. Premium QoE Profile is assigned to the PoC Session and PoC Client B also created the Pre-established Session using Premium QoE Profile. PoC Client B participates in the PoC Session with Premium Local QoE Profile.

PoC Client A Home Network



PoC Client B Home Network

Figure 7: PoC Session invitation with automatic answer – Pre-established Session case.

This flow shows a PoC Server X inviting a PoC User to a PoC Session. The flow is as shown in Figure 7 "PoC Session invitation with automatic answer – Pre-established Session case". The invitation may be as a result of another PoC User sending a SIP REFER request to the PoC Server X as shown in Figure 6 "PoC Client A invites another user to a Pre-established Session by sending a SIP REFER request to PoC Server A unconfirmed case". Note that the PoC Server A as shown in Figure 6 "PoC Client A invites another user to PoC Server A as shown in Figure 6 "PoC Client A invites another user to a Pre-established Session by sending a SIP REFER request to PoC Server A unconfirmed case" has changed its role and acts as the PoC Server X in this flow.

The steps of the flows are as follows:

#### 1. Session Invitation has been received to invite PoC Client B

#### 2. SIP INVITE request (PoC Server X to SIP/IP Core X)

The PoC Server X invites the PoC Client B to a PoC Session. This may happen as a result of another PoC User referring the PoC Client B to the PoC Server X. The PoC Server X sends a SIP INVITE request via the SIP/IP Core X to the PoC Client B home network. The SIP INVITE request contains an SDP offer with the media information (e.g IP address and port number(s)) of the PoC Server X) and the Media Burst Control Protocol. In this example PoC Server X supports and offers both the AMR and EVRC codecs.

<b>Request-URI</b>	sip:PoC-UserB@networkB.net	
SIP HEADERS		
P-Asserted-Identity:	"PoC User A" <sip:poc-usera@networka.net></sip:poc-usera@networka.net>	
Accept-Contact:	*;+g.poc.talkburst; require;explicit	
User-Agent:	PoC-serv/OMA2.0	
Privacy:	id	
Referred-By:	"PoC User A" <sip:poc-usera@networka.net></sip:poc-usera@networka.net>	
Contact:	<sip: poc-sessionabcdef@poc-serverx.networkx.net;="" session="1-&lt;br">1&gt;;+g.poc.talkburst;isfocus</sip:>	
Supported:	100rel,norefersub,timer	
Session-Expires:	1800	
Allow:	INVITE,ACK,CANCEL,BYE,PRACK,UPDATE,REFER,MESSAGE,OPTIONS	
Priv-Answer-Mode:	Auto	
<b>Reject-Contact:</b>	sip.automata;sip.actor=msg-taker;require;explicit	
Reject-Contact:	sip.automata;sip.actor=principal;sip.description="poc recording device";require;explicit	
Content-Type:	application/sdp	

c=	IN IP6 50555::ccc:ddd:aaa:bbb
a=	poc-qoe:premium

m=	audio 53456 RTP/AVP 97 98
a=	rtpmap:97 AMR
a=	rtpmap:98 EVRC/8000
a=	rtep:53080
i=	speech
a=	label:ll
a=	a=upcc:0
m=	Application 50000 udp TBCP
a=	<pre>fmtp:TBCP queuing=1; tb_priority=2; timestamp=1;multimedia=1;local_grant=1</pre>
a=	floorid:0 mstrm:ll kk
m=	video 17566 RTP/AVP 99
a=	rtpmap:99 MP4V-ES
b=	AS:75
a=	label:kk
a=	a=upcc:0
m=	message 4321 TCP/MSRP *
a=	accept-types:message/cpim application/vnd.oma.poc.final-report+xml application/vnd.oma.poc.detailed-progress-report+xml application/vnd.oma.poc.optimized-progress-report+xml
a=	accept-wrapped-types:text/plain
a=	path:msrp://[50555::ccc:ddd:aaa:bbb]:4321/ksdgfjhafdga45sdf2a;tcp
a=	max-size:100000000

#### 3. SIP 100 "Trying" response (SIP/IP Core X to PoC Server X)

The SIP/IP Core X responds to the SIP INVITE request with a SIP 100 "Trying" provisional response.

#### 4. SIP INVITE request (SIP/IP Core X to SIP/IP Core B)

The SIP/IP Core X resolves the SIP/IP Core B address of the PoC Client B and forwards the SIP INVITE request to the SIP/IP Core B. The SIP INVITE request contains the same PoC specific elements as the SIP INVITE request sent by PoC Server X to SIP/IP Core X.

#### 5. SIP 100 "Trying" response (SIP/IP Core B to SIP/IP Core X)

The SIP/IP Core B responds to the SIP INVITE request with a SIP 100 "Trying" provisional response.

#### 6. SIP INVITE request (SIP/IP Core B to PoC Server B)

The SIP/IP Core B forwards the SIP INVITE request to the PoC Server B. The SIP INVITE request contains the same PoC specific elements as the SIP INVITE request sent by PoC Server X to SIP/IP Core X.

#### 7. SIP 100 "Trying" response (PoC Server B to SIP/IP Core B)

The PoC Server B responds to the SIP INVITE request with a SIP 100 "Trying" provisional response.

#### 8. SIP 200 "OK" response (PoC Server B to SIP/IP Core B)

The PoC Server B receives the SIP INVITE request, identifies that auto answer is defined for the PoC Client B and that the PoC Client B has already a Pre-established Session established. Therefore the PoC Server B sends a SIP 200 "OK" final response to the SIP INVITE request to the SIP/IP Core B. The SIP 200 "OK" response is sent along the signalling path. The SIP 200 "OK" response contains the SDP answer including the accepted media information (e.g. Codecs, IP address and port number(s) of the PoC Server B) and accepted Media Burst Control Protocol. In this example PoC Server B knows that PoC Client B only supports the EVRC codec and so only returns EVRC in the SDP answer and PoC Server B uses the same port for RTCP and the Media Burst Control Protocol.

#### SIP HEADERS

P-Asserted-Identity:	"PoC User B" <sip:poc-userb.networkb.net></sip:poc-userb.networkb.net>
Require:	timer
Server:	PoC-serv/OMA2.0
Contact:	$<\!\!sip:\!PoC-ServerB@networkB.net;\!b2bua>;\!+g.poc.talkburst;\!+g.poc.fdcfo$
Session-Expires:	1800;refresher=uas
P-Answer-State:	Unconfirmed
Allow:	INVITE,ACK,CANCEL,BYE,PRACK,UPDATE,MESSAGE,OPTIONS
Accept-Language:	en
Content-Type:	application/sdp

c=	IN IP6 99055::fff:aaa:eee:bbb
a=	poc-qoe:premium
m=	audio 59006 RTP/AVP 98
a=	rtpmap:98 EVRC/8000
a=	rtcp:50000
i=	speech
a=	label:uu
a=	a=upcc:0
m=	application 50000 udp TBCP
a=	<pre>fmtp:TBCP queuing=1; tb_priority=2; timestamp=1;multimedia=1;local_grant=1</pre>
a=	floorid:0 mstrm:uu vv
m=	video 17566 RTP/AVP 99

a=	rtpmap:99 MP4V-ES
b=	AS:75
a=	label:vv
a=	a=upcc:0
m=	message 43821 TCP/MSRP *
a=	accept-types:message/cpim application/vnd.oma.poc.final-report+xml application/vnd.oma.poc.detailed-progress-report+xml application/vnd.oma.poc.optimized-progress-report+xml
a=	accept-wrapped-types:text/plain
a=	path:msrp://[99055::fff:aaa:eee:bbb]:43821/xk83a45;tcp
a=	max-size:10000

#### A. MBCP Connect message (PoC Server B to PoC Client B)

In order to inform about the invitation to a PoC Session the PoC Server B sends the MBCP Connect to the PoC Client B. The message includes the PoC Session Identity.

#### B. MBCP Media Burst Acknowledgement (PoC Client B to PoC Server)

The PoC Client B acknowledges the reception of the MBCP Connect message.

#### 9. SIP 200 "OK" response (SIP/IP Core B to SIP/IP Core X)

The SIP/IP Core B forwards the SIP 200 "OK" final response to the SIP/IP Core X. The SIP 200 "OK" response contains the same PoC specific elements as the SIP 200 "OK" response sent by PoC Server B to SIP/IP Core B.

#### 10. SIP 200 "OK" response (SIP/IP Core X to PoC Server X)

The SIP/IP Core X forwards the SIP 200 "OK" response to the PoC Server X. The SIP 200 "OK" response contains the same PoC specific elements as the SIP 200 "OK" response sent by PoC Server B to SIP/IP Core B.

#### 11. The invitation towards the PoC Client B has been accepted

The PoC Server X sends a notification towards the PoC Client A that the Invited PoC User is available and capable of receiving the Media Streams.

#### 12. SIP ACK request (PoC Server X to SIP/IP Core X)

The PoC Server X acknowledges the SIP 200 "OK" response with a SIP ACK request sent to the SIP/IP Core X.

#### 13. SIP ACK request (SIP/IP Core X to SIP/IP Core B)

The SIP/IP Core X forwards the SIP ACK request to the SIP/IP Core B.

#### 14. SIP ACK request (SIP/IP Core B to PoC Server B)

The SIP/IP Core B forwards the SIP ACK request to the PoC Server B.

#### C. MBCP Media Burst Taken (PoC Server X to PoC Server B)

The PoC Server X sends the MBCP Media Burst Taken to the PoC Server B. Unless privacy is required the MBCP Media Burst Taken message includes the Sender Identity.

#### D. MBCP Media Burst Taken (PoC Server B to PoC Client B)

The PoC Server B sends the MBCP Media Burst Taken to the PoC Client B. Unless privacy is required the MBCP Media Burst Taken message includes the Sender Identity The PoC Server B includes a request to acknowledge the message.

#### E. MBCP Media Burst Acknowledgement message (PoC Client B to PoC Server B)

The PoC Client B acknowledges the reception of the MBCP Media Burst Taken message.

# F.4 Ad-hoc and 1-1 PoC Session establishment On-demand Session

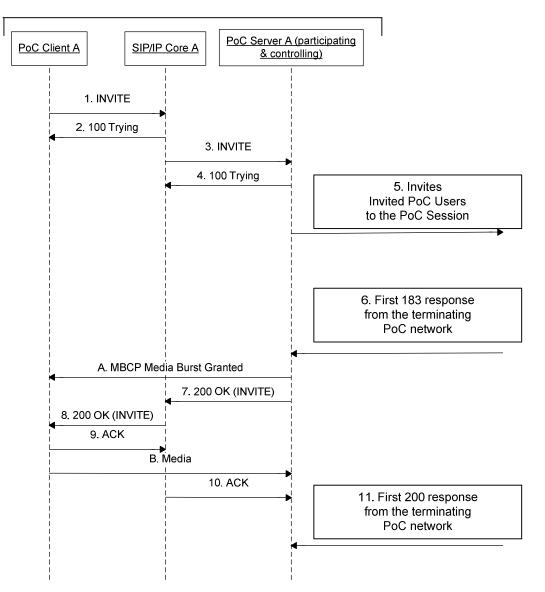
## F.4.1 Originating flow – Unconfirmed Indication

The signaling sequences in this subclause show the establishment of the Ad-hoc PoC Session using on-demand signaling in the originating side. As a prerequisite for the on-demand signaling, PoC Client needs to be registered.

This flow shows the signaling sequence for the unconfirmed case. In this case a SIP 183 "Session Progress" response is received from the terminating side before a SIP 200 "OK" response is sent, PoC Server performing the Controlling PoC Function sends a SIP 200 "OK" response to the PoC Client. In this flow the media buffering is supported and the MBCP Media Burst Granted is sent after the SIP 183 "Session Progress" is received. If buffering is not supported the MBCP Media Burst Granted is sent after the SIP 200 "OK" is received.

QoE Profiles feature is used in this flow. PoC Client A requests Premium QoE Profile for the PoC Session and for his Local QoE Profile.

The flow is as shown in Figure 8 "Ad-hoc PoC Session establishment on the originating side using on-demand signaling, unconfirmed case".





#### Figure 8: Ad-hoc PoC Session establishment on the originating side using on-demand signaling, unconfirmed case

The steps of the flow are as follows:

#### 1. SIP INVITE request (from PoC Client A to SIP/IP Core A)

The PoC Client A sends a SIP INVITE request to the SIP/IP Core A.

Request-URI sip:PoCConferenceFactoryURI.networkA.net

SIP HEADERS

P-Preferred-Identity:	"PoC User A" <sip:poc-usera@networka.net></sip:poc-usera@networka.net>
Accept-Contact:	*;+g.poc.talkburst; require;explicit
User-Agent:	PoC-client/OMA2.0 Acme-Talk5000/v1.01
Privacy:	id
Contact:	<sip:poc- ClientA.networkA.net&gt;;+g.poc.talkburst;+g.poc.fdcfo;+g.poc.discretemedia</sip:poc- 
Supported:	timer
Session-Expires:	1800
Allow:	INVITE,ACK,CANCEL,BYE,REFER,OPTIONS,MESSAGE
Content-Type:	multipart/mixed
Require:	recipient-list-invite
Priv-Answer-Mode:	Auto
Accept-Language:	en
Subject:	Let's talk
Alert-Info:	<http: poc-<br="" publicweb.networkb.net="" users="">UserA@networkA.net/myFavouriteRingingTone.wav&gt;</http:>
Call-Info:	<http: poc-<br="" publicweb.networkb.net="" users="">UserA@networkA.net/myOwnPicture.jpg&gt;;purpose=icon</http:>
<b>Reject-Contact:</b>	sip.automata;sip.actor=msg-taker;require;explicit
Reject-Contact:	sip.automata;sip.actor=principal;sip.description="poc recording device";require;explicit

#### **SDP PARAMETERS**

Content-Type: application/sdp

c=	IN IP6 5555::aaa:bbb:ccc:ddd
a=	poc-qoe:premium
m=	audio 3456 RTP/AVP 97
a=	rtpmap:97 AMR
a=	rtcp:5560
i=	speech
b=	AS:25.4
a=	label:aa

m=	application 2000 udp TBCP
a=	<pre>fmtp:TBCP queuing=1; tb_priority=2; timestamp=1;multimedia=1;local_grant=1;imp_mb_req=1</pre>
a=	floorid:0 mstrm:aa bb
m=	video 5678 RTP/AVP 99
a=	rtpmap:99 MP4V-ES
b=	AS:75
a=	label:bb
m=	message 12345 TCP/MSRP *
a=	accept-types:message/cpim application/vnd.oma.poc.final-report+xml application/vnd.oma.poc.detailed-progress-report+xml application/vnd.oma.poc.optimized-progress-report+xml
a=	accept-wrapped-types:text/plain
a=	path:msrp://[5555::aaa:bbb:ccc:ddd]:12345/kjhd37s2s20w2a;tcp
a=	max-size:10000
XML MIME BODY Content-Type:	application/resource-lists+xml
Content-Disposition:	recipient-list
	xml version="1.0" encoding="UTF-8"?
	<resource-lists <="" th="" xmlns="urn:ietf:params:xml:ns:resource-lists"></resource-lists>
	xmlns:xsi="http://www.w3.org/2001/XMLSchema-instance"
	xmlns:cc="urn:ietf:params:xml:ns:copycontrol"
	>
	<list></list>
	<pre><entry cc:anonymize="true" cc:copycontrol="to" uri="sip:PoC-UserB@networkB.com"></entry></pre>
	<pre><entry cc:anonymize="true" cc:copycontrol="to" uri="sip:PoC-UserC@networkC.com;uriusage=user"></entry></pre>

<entry uri="sip:PoC-UserD@networkD.com" cc:copyControl="to"

cc:anonymize="false"/> </list>

</resource-lists>

#### Included media content

Content-Type:	text/directory;profile="vcard";charset=UTF-8

begin:vcard fn:John P. Smith n:Smith;John;Peter;Dr.;MBA EMAIL:TYPE=internet:POC-UserB@networkA.net version:3.0 end:vcard

#### 2. SIP 100 "Trying" response (from SIP/IP Core A to PoC Client A)

The SIP/IP Core A returns a SIP 100 "Trying" response.

#### 3. SIP INVITE request (from SIP/IP Core A to PoC Server A)

The SIP/IP Core A forwards the SIP INVITE request to the PoC Server A.

SIP	HEADERS
-----	---------

P-Asserted-Identity:	"PoC User A" <sip:poc-usera@networka.net></sip:poc-usera@networka.net>
Accept-Contact:	*;+g.poc.talkburst; require;explicit
User-Agent:	PoC-client/OMA2.0 Acme-Talk5000/v1.01
Privacy:	id
Contact:	<sip:poc- ClientA.networkA.net&gt;;+g.poc.talkburst;+g.poc.fdcfo;+g.poc.discretemedia</sip:poc- 
Supported:	timer
Session-Expires:	1800
Allow:	INVITE,ACK,CANCEL,BYE,REFER,OPTIONS,MESSAGE
Content-Type:	multipart/mixed
Require:	recipient-list-invite

Priv-Answer-Mode:	Auto
Accept-Language:	en
Subject:	Let's talk
Alert-Info:	<http: poc-<br="" publicweb.networkb.net="" users="">UserA@networkA.net/myFavouriteRingingTone.wav&gt;</http:>
Call-Info:	<http: poc-<br="" publicweb.networkb.net="" users="">UserA@networkA.net/myOwnPicture.jpg&gt;;purpose=icon</http:>
<b>Reject-Contact:</b>	sip.automata;sip.actor=msg-taker;require;explicit
Reject-Contact:	sip.automata;sip.actor=principal;sip.description="poc recording device";require;explicit

# **SDP PARAMETERS**

**Content-Type:** application/sdp

c=	IN IP6 5555::aaa:bbb:ccc:ddd
a=	poc-qoe:premium
m=	audio 3456 RTP/AVP 97
a=	rtpmap:97 AMR
a=	rtcp:5560
i=	speech
b=	AS:25.4
a=	label:aa
m=	application 2000 udp TBCP
a=	<pre>fmtp:TBCP queuing=1; tb_priority=2; timestamp=1;multimedia=1;local_grant=1;imp_mb_req=1</pre>
a=	floorid:0 mstrm:aa bb
m=	video 5678 RTP/AVP 99
a=	rtpmap:99 MP4V-ES
b=	AS:75
a=	label:bb
m=	message 12345 TCP/MSRP *
a=	accept-types:message/cpim application/vnd.oma.poc.final-report+xml application/vnd.oma.poc.detailed-progress-report+xml

	application/vnd.oma.poc.optimized-progress-report+xml
a=	accept-wrapped-types:text/plain
a=	path:msrp://[5555::aaa:bbb:ccc:ddd]:12345/kjhd37s2s20w2a;tcp
a=	max-size:10000
XML MIME BODY	
Content-Type:	application/resource-lists+xml
Content-Disposition:	recipient-list
	xml version="1.0" encoding="UTF-8"?
	<resource-lists <="" th="" xmlns="urn:ietf:params:xml:ns:resource-lists"></resource-lists>
	xmlns:xsi="http://www.w3.org/2001/XMLSchema-instance"
	xmlns:cc="urn:ietf:params:xml:ns:copycontrol"
	>
	<list></list>
	<pre><entry cc:anonymize="true" cc:copycontrol="to" uri="sip:PoC-UserB@networkB.com"></entry></pre>
	<pre><entry cc:anonymize="true" cc:copycontrol="to" uri="sip:PoC-UserC@networkC.com;uriusage=user"></entry></pre>
	<entry <br="" cc:copycontrol="to" uri="sip:PoC-UserD@networkD.com">cc:anonymize="false"/&gt;</entry>
Included media content	
Content-Type:	text/directory;profile="vcard";charset=UTF-8
	begin:vcard
	fn:John P. Smith
	n:Smith;John;Peter;Dr.;MBA

EMAIL:TYPE=internet:POC-UserB@networkA.net

version:3.0 end:vcard

# 4. SIP 100 "Trying" response (from PoC Server A to SIP/IP Core A)

The PoC Server A sends a SIP 100 "Trying" response to the SIP/IP Core A.

# 5. PoC Server A sends SIP INVITE requests towards the Invited PoC Clients

The PoC Server A sends SIP INVITE requests to the Invited PoC Clients as shown in Figure 11 "PoC Session invitation with automatic answer".

Request-URI	sip:PoC-UserB@networkB.net

## SIP HEADERS

P-Asserted-Identity:	"PoC User A" <sip:poc-usera@networka.net></sip:poc-usera@networka.net>
Accept-Contact:	*;+g.poc.talkburst; require;explicit
User-Agent:	PoC-serv/OMA2.0
<b>Referred-By:</b>	"PoC User A" <sip:poc-usera@networka.net></sip:poc-usera@networka.net>
Privacy:	id
Contact:	<sip:poc-sessionabcdef@poc- ServerA.networkA.net;session=adhoc&gt;;+g.poc.talkburst;isfocus;+g.poc.discretemedia</sip:poc-sessionabcdef@poc- 
Supported:	100rel,timer,norefersub
Session-Expires:	1800
Allow:	INVITE,ACK,CANCEL,BYE,PRACK,UPDATE,REFER,MESSAGE,OPTIONS
Priv-Answer-Mode:	Auto
Subject:	Let's talk
Alert-Info:	<http: poc-<br="" publicweb.networkb.net="" users="">UserA@networkA.net/myFavouriteRingingTone.wav&gt;</http:>
Call-Info:	<http: poc-<br="" publicweb.networkb.net="" users="">UserA@networkA.net/myOwnPicture.jpg&gt;;purpose=icon</http:>
<b>Reject-Contact:</b>	sip.automata;sip.actor=msg-taker;require;explicit
Reject-Contact:	sip.automata;sip.actor=principal;sip.description="poc recording device";require;explicit

Content-Type:	application/sdp
<b>c</b> =	IN IP6 50555::ccc:ddd:aaa:bbb
a=	poc-qoe:premium
m=	audio 53456 RTP/AVP 97 98
a=	rtpmap:97 AMR
a=	rtpmap:98 EVRC/8000
a=	rtcp:53080
i=	speech
a=	label:11
a=	a=upcc:0
m=	Application 50000 udp TBCP
a=	<pre>fmtp:TBCP queuing=1; tb_priority=2; timestamp=1;multimedia=1;local_grant=1</pre>
a=	floorid:0 mstrm:ll kk
m=	video 7566 RTP/AVP 99
a=	rtpmap:99 MP4V-ES
a=	label:kk
a=	a=upcc:0
m=	message 54321 TCP/MSRP *
a=	accept-types:message/cpim application/vnd.oma.poc.final-report+xml application/vnd.oma.poc.detailed-progress-report+xml application/vnd.oma.poc.optimized-progress-report+xml
a=	accept-wrapped-types:text/plain
a=	path:msrp://[50555::ccc:ddd:aaa:bbb]:54321/ksdgfjhafdga45sdf2a;tcp
a=	max-size:100000000
Included media content Content-Type:	text/directory;profile="vcard";charset=UTF-8
Content Type	text directory, prome vedia , endiser 011 0
	begin:vcard
	fn:John P. Smith
	n:Smith;John;Peter;Dr.;MBA

	EMAIL:TYPE=internet:POC-UserB@networkA.net
	version:3.0
	end:vcard
Invited parties identity information	
<b>Content-Disposition:</b>	recipient-list-history;handling="optional"
Content-Type:	application/resource-lists+xml
	xml version="1.0" encoding="UTF-8"?
	<resource-lists< th=""></resource-lists<>
	xmlns="urn:ietf:params:xml:ns:resource-lists"
	xmlns:cc="urn:ietf:params:xml:ns:copycontrol"
	>
	<li>list&gt;</li>
	<pre><entry cc:anonymize="true" cc:copycontrol="to" uri="sip:PoC-UserB@networkB.com"></entry></pre>
	<pre><entry cc:anonymize="true" cc:copycontrol="to" uri="sip:PoC-UserC@networkC.com;uriusage=user"></entry></pre>
	<pre><entry cc:anonymize="false" cc:copycontrol="to" uri="sip:PoC-UserD@networkD.com"></entry></pre>

# 6. PoC Server A receives SIP 183 "Session Progress" response

The PoC Server A receives the first SIP 183 "Session Progress" response as shown in Figure 11 "PoC Session invitation with automatic answer".

SIP HEADERS	
P-Asserted-Identity:	"PoC User B" <sip:poc-userb@networkb.net></sip:poc-userb@networkb.net>
Server:	PoC-serv/OMA2.0
Contact:	<sip:poc-serverb@networkbpoc-sessionabcdef@poc- ServerB.networkB.net&gt;;+g.poc.talkburst</sip:poc-serverb@networkbpoc-sessionabcdef@poc- 
P-Answer-State:	Unconfirmed
Allow:	INVITE,ACK,CANCEL,BYE,PRACK,UPDATE,MESSAGE,OPTIONS

Require: 100rel

## A. MBCP Media Burst Granted (PoC Server A to PoC Client A)

The PoC Server A sends MBCP Media Burst Granted message to PoC Client A. This step may occur before SIP ACK request or SIP 200 "OK,", because the SIP 200 "OK" response travels through the SIP IP/Core, and the MBCP packet is sent directly from the PoC Server to the PoC Client.

# 7. SIP 200 "OK" response (from PoC Server A to SIP/IP Core A)

The PoC Server A sends a SIP 200 "OK" to SIP/IP Core A. (Optionally PoC Server A inserts Media Burst granted indication into the SIP 200 "OK" response).

# SIP HEADERS

<b>P-Asserted-Identity:</b>	<sip:pocconferencefactoryuri.networka.net></sip:pocconferencefactoryuri.networka.net>
Server:	PoC-serv/OMA2.0
Contact:	<sip:poc-sessionabcdef@poc- ServerA.networkA.net;session=adhoc&gt;;+g.poc.talkburst;isfocus</sip:poc-sessionabcdef@poc- 
Require:	timer
Session-Expires:	1800;refresher=uac
P-Answer-State:	Unconfirmed
Allow:	INVITE,ACK,CANCEL,BYE,PRACK,UPDATE,REFER,MESSAGE,OPTIONS
Supported:	norefersub
Content-Type:	application/sdp

c=	IN IP6 57777::eee:fff:aaa:bbb
a=	poc-qoe:premium
m=	audio 57787 RTP/AVP 97
i=	speech
a=	label:xxx
a=	rtpmap:97 AMR
a=	rtcp:57000
m=	application 57790 udp TBCP
a=	fmtp:TBCP queuing=1; tb_priority=2; timestamp=1;multimedia=1;local_grant=1;imp_mb_req=1
a=	floorid:0 mstrm:xxx yyy

m=	video 23456 RTP/AVP 99
a=	rtpmap:99 MP4V-ES
a=	label:yyy
m=	message 34567 TCP/MSRP *
a=	accept-types:message/cpim application/vnd.oma.poc.final-report+xml application/vnd.oma.poc.detailed-progress-report+xml application/vnd.oma.poc.optimized-progress-report+xml
a=	accept-wrapped-types:text/plain
a=	path:msrp://[57777::eee:fff:aaa:bbb]:12345/jshA7weztas;tcp

# 8. SIP 200 "OK" response (from SIP/IP Core A to PoC Client A)

The SIP/IP Core A forwards the 200 "OK" response to PoC Client A

# SIP HEADERS

P-Asserted-Identity:	<sip:pocconferencefactoryuri.networka.net></sip:pocconferencefactoryuri.networka.net>
Server:	PoC-serv/OMA2.0
Contact:	<sip:poc-sessionabcdef@poc- ServerA.networkA.net;session=adhoc&gt;;+g.poc.talkburst;isfocus</sip:poc-sessionabcdef@poc- 
Require:	timer
Session-Expires:	1800;refresher=uac
P-Answer-State:	Unconfirmed
Allow:	INVITE,ACK,CANCEL,BYE,PRACK,UPDATE,REFER,MESSAGE,OPTIONS
Supported:	norefersub
Content-Type:	application/sdp

c=	IN IP6 57777::eee:fff:aaa:bbb
a=	poc-qoe:premium
m=	audio 57787 RTP/AVP 97
i=	speech
a=	label:xxx
a=	rtpmap:97 AMR
a=	rtcp:57000
m=	application 57790 udp TBCP

a=	<pre>fmtp:TBCP queuing=1; tb_priority=2; timestamp=1;multimedia=1;local_grant=1;imp_mb_req=1</pre>
a=	floorid:0 mstrm:xxx yyy
m=	video 23456 RTP/AVP 99
a=	rtpmap:99 MP4V-ES
a=	label:yyy
m=	message 34567 TCP/MSRP *
a=	accept-types:message/cpim application/vnd.oma.poc.final-report+xml application/vnd.oma.poc.detailed-progress-report+xml application/vnd.oma.poc.optimized-progress-report+xml
a=	accept-wrapped-types:text/plain
a=	path:msrp://[57777::eee:fff:aaa:bbb]:12345/jshA7weztas;tcp

# 9. SIP ACK request (from PoC Client A to SIP/IP Core A)

The PoC Client A sends a SIP ACK request to SIP/IP Core A

## 10. SIP ACK request (from SIP/IP Core A to PoC Server A)

The SIP/IP Core A forwards the SIP ACK request to PoC Server A

### B. PoC Client sends RTP Media to PoC Server A

The PoC Client A sends RTP Media packets to PoC Server A

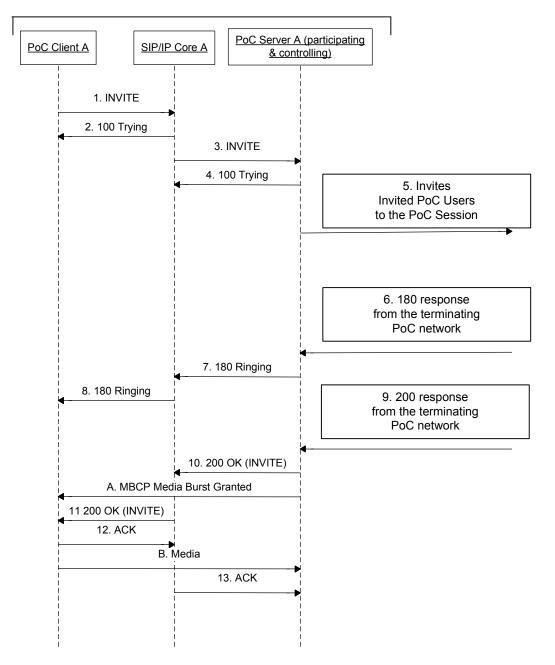
# F.4.2 Originating flow – Confirmed Indication with manual answer

The signaling sequences in this subclause show the establishment of the 1-1 PoC Session using on-demand signaling in the originating side. As a prerequisite for the on-demand signaling, PoC Client needs to be registered.

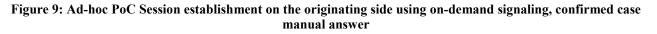
This flow shows the signaling sequence for the Confirmed indication case when the terminating side answers manually and SIP 200 "OK" is not sent before the SIP 200 "OK" from the terminating side is received.

QoE Profiles feature is used in this flow. PoC Client A requests Professional QoE Profile for the PoC Session and for his Local QoE Profile.

The flow is as shown in Figure 9 "Ad-hoc PoC Session establishment on the originating side using on-demand signaling, confirmed case manual answer ".



PoC Client A Home Network



The steps of the flow are as follows:

# 1. SIP INVITE request (from PoC Client A to SIP/IP Core A)

The PoC Client A sends a SIP INVITE request to SIP/IP Core A.

# Request-URI sip:PoCConferenceFactoryURI.networkA.net

P-Preferred-Identity:	"PoC User A" <sip:poc-usera@networka.net></sip:poc-usera@networka.net>
Accept-Contact:	*;+g.poc.talkburst; require;explicit
User-Agent:	PoC-client/OMA2.0 Acme-Talk5000/v1.01
Privacy:	id
Contact:	<sip:poc- ClientA.networkA.net&gt;;+g.poc.talkburst;+g.poc.fdcfo;+g.poc.discretemed</sip:poc- 
Supported:	Timer
Session-Expires:	1800
Allow:	INVITE,ACK,CANCEL,BYE,REFER,OPTIONS,MESSAGE
Require:	recipient-list-invite
Content-Type:	multipart/mixed
Accept-Language:	en
Subject:	Let's talk
Alert-Info:	<http: poc-<br="" publicweb.networkb.net="" users="">UserA@networkA.net/myFavouriteRingingTone.wav&gt;</http:>
Call-Info:	<http: poc-<br="" publicweb.networkb.net="" users="">UserA@networkA.net/myOwnPicture.jpg&gt;;purpose=icon</http:>
Reject-Contact:	sip.automata;sip.actor=msg-taker;require;explicit
Reject-Contact:	sip.automata;sip.actor=principal;sip.description="poc recording device";require;explicit

## **SDP PARAMETERS**

Content-Type: application/sdp

c=	IN IP6 5555::aaa:bbb:ccc:ddd
m=	audio 3456 RTP/AVP 97
a=	poc-qoe: professional
a=	rtpmap:97 AMR
a=	rtcp:5560
i=	speech

b=	AS:25.4
a=	label:aa
m=	application 2000 udp TBCP
a=	<pre>fmtp:TBCP queuing=1; tb_priority=2; timestamp=1;multimedia=1;local_grant=1;imp_mb_req=1</pre>
a=	floorid:0 mstrm:aa bb
m=	video 5678 RTP/AVP 99
a=	rtpmap:99 MP4V-ES
b=	AS:75
a=	label:bb
m=	message 12345 TCP/MSRP *
a=	accept-types:message/cpim application/vnd.oma.poc.final-report+xml application/vnd.oma.poc.detailed-progress-report+xml application/vnd.oma.poc.optimized-progress-report+xml
a=	accept-wrapped-types:text/plain
a=	path:msrp://[5555::aaa:bbb:ccc:ddd]:12345/kjhd37s2s20w2a;tcp
a=	max-size:10000
XML MIME BODY	
Content-Type:	application/resource-lists+xml
Content-Disposition:	recipient-list
	xml version="1.0" encoding="UTF-8"?
	<resource-lists <="" th="" xmlns="urn:ietf:params:xml:ns:resource-lists"></resource-lists>
	xmlns:xsi="http://www.w3.org/2001/XMLSchema-instance"
	xmlns:cc="urn:ietf:params:xml:ns:copycontrol"
	>
	<list></list>

<entry uri="sip:PoC-UserB@networkB.com" cc:copyControl="to"
cc:anonymize="true"/>

</list>

</resource-lists>

#### Included media content

Content-Type:	text/directory;profile="vcard";charset=UTF-8
	begin:vcard
	fn:John P. Smith
	n:Smith;John;Peter;Dr.;MBA
	EMAIL:TYPE=internet:POC-UserB@networkA.net
	version:3.0
	end:vcard

# 2. SIP 100 "Trying" response (from SIP/IP Core A to PoC Client A)

The SIP/IP Core A sends a SIP 100 "Trying" response to PoC Client A.

# 3. SIP INVITE request (from SIP/IP Core A to PoC Server A)

The SIP/IP Core A forwards the SIP INVITE request to the PoC Server A.

Request-URI	sip:PoCConferenceFactoryURI.networkA.net
-------------	--

SIP HEADERS	
P-Asserted-Identity:	"PoC User A" <sip:poc-usera@networka.net></sip:poc-usera@networka.net>
Accept-Contact:	*;+g.poc.talkburst; require;explicit
User-Agent:	PoC-client/OMA2.0 Acme-Talk5000/v1.01
Privacy:	id
Contact:	<sip:poc- ClientA.networkA.net&gt;;+g.poc.talkburst;+g.poc.fdcfo;+g.poc.discretemedia</sip:poc- 
Supported:	timer
Session-Expires:	1800
Allow:	INVITE,ACK,CANCEL,BYE,REFER,OPTIONS,MESSAGE
Require:	recipient-list-invite
Content-Type:	multipart/mixed
Accept-Language:	en

Subject:	Let's talk
Alert-Info:	<http: poc-<br="" publicweb.networkb.net="" users="">UserA@networkA.net/myFavouriteRingingTone.wav&gt;</http:>
Call-Info:	<http: poc-<br="" publicweb.networkb.net="" users="">UserA@networkA.net/myOwnPicture.jpg&gt;;purpose=icon</http:>
<b>Reject-Contact:</b>	sip.automata;sip.actor=msg-taker;require;explicit
Reject-Contact:	sip.automata;sip.actor=principal;sip.description="poc recording device";require;explicit

# **SDP PARAMETERS**

Content-Type: application/sdp

c=	IN IP6 5555::aaa:bbb:ccc:ddd
a=	poc-qoe:professional
m=	audio 3456 RTP/AVP 97
a=	rtpmap:97 AMR
a=	rtcp:5560
i=	speech
b=	AS:25.4
a=	label:aa
m=	application 2000 udp TBCP
a=	<pre>fmtp:TBCP queuing=1; tb_priority=2; timestamp=1;multimedia=1;local_grant=1;imp_mb_req=1</pre>
a=	floorid:0 mstrm:aa bb
m=	video 5678 RTP/AVP 99
a=	rtpmap:99 MP4V-ES
b=	AS:75
a=	label:bb
m=	message 12345 TCP/MSRP *
a=	accept-types:message/cpim application/vnd.oma.poc.final-report+xml application/vnd.oma.poc.detailed-progress-report+xml application/vnd.oma.poc.optimized-progress-report+xml
a=	accept-wrapped-types:text/plain

a=	path:msrp://[5555::aaa:bbb:ccc:ddd]:12345/kjhd37s2s20w2a;tcp
a=	max-size:10000
XML MIME BODY	
Content-Type:	application/resource-lists+xml
Content-Disposition:	recipient-list
	xml version="1.0" encoding="UTF-8"?
	<resource-lists <="" th="" xmlns="urn:ietf:params:xml:ns:resource-lists"></resource-lists>
	xmlns:xsi="http://www.w3.org/2001/XMLSchema-instance"
	xmlns:cc="urn:ietf:params:xml:ns:copycontrol"
	>
	<list></list>
	<pre><entry cc:anonymize="true" cc:copycontrol="to" uri="sip:PoC-UserB@networkB.com"></entry></pre>
Included media content	
Content-Type:	text/directory;profile="vcard";charset=UTF-8
	begin:vcard
	fn:John P. Smith
	n:Smith;John;Peter;Dr.;MBA
	EMAIL:TYPE=internet:POC-UserB@networkA.net
	version:3.0
	end:vcard

# 4. SIP 100 "Trying" response (from PoC Server A to SIP/IP Core A)

The PoC Server A sends a SIP 100 "Trying" response to the SIP/IP Core A.

# 5. PoC Server A sends SIP INVITE requests towards the Invited PoC Clients

The PoC Server A sends SIP INVITE requests to the Invited PoC Client.

Request-URI sip:PoC-UserB@networkB.net

# SIP HEADERS

P-Asserted-Identity:	"PoC User A" <sip:poc-usera@networka.net></sip:poc-usera@networka.net>
Accept-Contact:	*;+g.poc.talkburst; require;explicit
User-Agent:	PoC-serv/OMA2.0
<b>Referred-By:</b>	"PoC User A" <sip:poc-usera@networka.net></sip:poc-usera@networka.net>
Privacy:	id
Contact:	<sip:poc-sessionabcdef@poc-servera.networka.net;session=1- 1&gt;;+g.poc.talkburst;isfocus;+g.poc.discretemedia</sip:poc-sessionabcdef@poc-servera.networka.net;session=1- 
Supported:	100rel,timer,norefersub
Session-Expires:	1800
Allow:	INVITE,ACK,CANCEL,BYE,PRACK,UPDATE,REFER,MESSAGE,OPTIONS
Subject:	Let's talk
Alert-Info:	<http: poc-<br="" publicweb.networkb.net="" users="">UserA@networkA.net/myFavouriteRingingTone.wav&gt;</http:>
Call-Info:	<http: poc-<br="" publicweb.networkb.net="" users="">UserA@networkA.net/myOwnPicture.jpg&gt;;purpose=icon</http:>
<b>Reject-Contact:</b>	sip.automata;sip.actor=msg-taker;require;explicit
Reject-Contact:	sip.automata;sip.actor=principal;sip.description="poc recording device";require;explicit

# **SDP PARAMETERS**

Content-Type:

application/sdp

c=	IN IP6 50555::ccc:ddd:aaa:bbb
a=	poc-qoe:professional
m=	audio 53456 RTP/AVP 97 98
a=	rtpmap:97 AMR
a=	rtpmap:98 EVRC/8000
a=	rtcp:53080

i=	speech
a=	label:11
a=	a=upcc:0
m=	Application 50000 udp TBCP
a=	<pre>fmtp:TBCP queuing=1; tb_priority=2; timestamp=1;multimedia=1;local_grant=1</pre>
a=	floorid:0 mstrm:ll kk
m=	video 7566 RTP/AVP 99
a=	rtpmap:99 MP4V-ES
a=	label:kk
a=	a=upcc:0
m=	message 54321 TCP/MSRP *
a=	accept-types:message/cpim application/vnd.oma.poc.final-report+xml application/vnd.oma.poc.detailed-progress-report+xml application/vnd.oma.poc.optimized-progress-report+xml
a=	accept-wrapped-types:text/plain
a=	path:msrp://[50555::ccc:ddd:aaa:bbb]:54321/ksdgfjhafdga45sdf2a;tcp
a=	max-size:100000000
Included media content	
Included media content Content-Type:	text/directory;profile="vcard";charset=UTF-8
	text/directory;profile="vcard";charset=UTF-8
	text/directory;profile="vcard";charset=UTF-8 begin:vcard
	begin:vcard
	begin:vcard fn:John P. Smith
	begin:vcard fn:John P. Smith n:Smith;John;Peter;Dr.;MBA
	begin:vcard fn:John P. Smith n:Smith;John;Peter;Dr.;MBA EMAIL:TYPE=internet:POC-UserB@networkA.net
	begin:vcard fn:John P. Smith n:Smith;John;Peter;Dr.;MBA EMAIL:TYPE=internet:POC-UserB@networkA.net version:3.0
	begin:vcard fn:John P. Smith n:Smith;John;Peter;Dr.;MBA EMAIL:TYPE=internet:POC-UserB@networkA.net version:3.0
Content-Type:	begin:vcard fn:John P. Smith n:Smith;John;Peter;Dr.;MBA EMAIL:TYPE=internet:POC-UserB@networkA.net version:3.0

<?xml version="1.0" encoding="UTF-8"?>

<resource-lists

xmlns="urn:ietf:params:xml:ns:resource-lists"

xmlns:cc="urn:ietf:params:xml:ns:copycontrol"

>

<list>

<entry uri="sip:PoC-UserB@networkB.com" cc:copyControl="to" cc:anonymize="true"/>

</list>

</resource-lists>

# 6. PoC Server A receives SIP 180 "Ringing" response

The PoC Server A receives the SIP 180 "Ringing" response.

P-Asserted-Identity:	"PoC User B" <sip:poc-userb@networkb.net></sip:poc-userb@networkb.net>
Privacy:	id
Server:	PoC-serv/OMA2.0
Contact:	<sip:poc-sessionabcdef@poc- ServerB.networkB.net&gt;;+g.poc.talkburst;+g.poc.fdcfo</sip:poc-sessionabcdef@poc- 
Allow:	INVITE,ACK,CANCEL,BYE,PRACK, REFER,UPDATE,MESSAGE,OPTIONS

# 7. SIP 180 "Ringing" response (from PoC Server A to SIP/IP Core A)

The PoC Server A sends the SIP 180 "Ringing" response to the SIP/IP Core A.

<sip:pocconferencefactoryuri.networka.net></sip:pocconferencefactoryuri.networka.net>
PoC-serv/OMA2.0
<sip:poc-sessionabcdef@poc-servera.networka.net;session=1- 1&gt;;+g.poc.talkburst;isfocus</sip:poc-sessionabcdef@poc-servera.networka.net;session=1- 
INVITE,ACK,CANCEL,BYE,PRACK,UPDATE,REFER,MESSAGE,OPTIONS

## 8. SIP 180 "Ringing" response (from SIP/IP Core A to PoC Client A)

The SIP/IP Core A forwards the SIP 180 "Ringing" response to PoC Client A.

SIP HEADERS	
P-Asserted-Identity:	<sip:pocconferencefactoryuri.networka.net></sip:pocconferencefactoryuri.networka.net>
Server:	PoC-serv/OMA2.0
Contact:	<sip:poc-sessionabcdef@poc-servera.networka.net;session=1- 1&gt;;+g.poc.talkburst;isfocus</sip:poc-sessionabcdef@poc-servera.networka.net;session=1- 
Allow:	INVITE,ACK,CANCEL,BYE,PRACK,UPDATE,REFER,MESSAGE,OPTIONS

# 9. PoC Server A receives SIP 200 "OK" response

The first SIP 200 "OK" response is received from the terminating PoC Network.

# SIP HEADERS

P-Asserted-Identity:	"PoC User B" <sip:poc-userb@networkb.net></sip:poc-userb@networkb.net>
Privacy:	id
Require:	timer
Server:	PoC-serv/OMA2.0
Session-Expires:	1800;refresher=uas
Contact:	<sip:poc-sessionabcdef@poc- ServerB.networkB.net;b2bua&gt;;+g.poc.talkburst;+g.poc.fdcfo</sip:poc-sessionabcdef@poc- 
Accept-Language:	en
Content-Type:	application/sdp

c=	IN IP6 99055::fff:aaa:eee:bbb
a=	poc-qoe:premium
m=	audio 59006 RTP/AVP 97
a=	rtpmap:97 AMR
a=	Rtcp:50000
i=	speech
b=	AS:25.4
a=	label:uu
a=	a=upcc:0
m=	application 50000 udp TBCP

a=	<pre>fmtp:TBCP queuing=1; tb_priority=2;timestamp=1;multimedia=1;local_grant=1</pre>
a=	floorid:0 mstrm:uu vv
m=	video 17566 RTP/AVP 99
a=	rtpmap:99 MP4V-ES
b=	AS:75
a=	label:vv
a=	a=upcc:0
m=	message 43821 TCP/MSRP *
a=	accept-types:message/cpim application/vnd.oma.poc.final-report+xml application/vnd.oma.poc.detailed-progress-report+xml application/vnd.oma.poc.optimized-progress-report+xml
a=	accept-wrapped-types:text/plain
a=	path:msrp://[99055::fff:aaa:eee:bbb]:43821/xk83a45;tcp
a=	max-size:10000

# 10. SIP 200 "OK" response (from PoC Server A to SIP/IP Core A)

The PoC Server A sends a SIP 200 "OK" response to SIP/IP Core A.

# SIP HEADERS

<b>P-Asserted-Identity:</b>	<sip:pocconferencefactoryuri.networka.net></sip:pocconferencefactoryuri.networka.net>
Require:	timer
Server:	PoC-serv/OMA2.0
Session-Expires:	1800;refresher=uac
Contact:	<sip:poc-sessionabcdef@poc-servera.networka.net;session=1- 1&gt;;+g.poc.talkburst;isfocus</sip:poc-sessionabcdef@poc-servera.networka.net;session=1- 
Allow:	INVITE,ACK,CANCEL,BYE,PRACK,UPDATE, REFER,MESSAGE,OPTIONS
Supported:	norefersub

c=	IN IP6 57777::eee:fff:aaa:bbb
a=	poc-qoe:professional
m=	audio 57787 RTP/AVP 97
i=	speech

a=	label:xxx
a=	rtpmap:97 AMR
a=	Rtcp:57000
m=	application 57790 udp TBCP
a=	<pre>fmtp:TBCP queuing=1; tb_priority=2; timestamp=1;multimedia=1;local_grant=1;imp_mb_req=1</pre>
a=	floorid:0 mstrm:xxx yyy
m=	video 23456 RTP/AVP 99
a=	rtpmap:99 MP4V-ES
a=	label:yyy
m=	message 34567 TCP/MSRP *
a=	accept-types:message/cpim application/vnd.oma.poc.final-report+xml application/vnd.oma.poc.detailed-progress-report+xml application/vnd.oma.poc.optimized-progress-report+xml
a=	accept-wrapped-types:text/plain
a=	path:msrp://[57777::eee:fff:aaa:bbb]:12345/jshA7weztas;tcp

# A. MBCP Media Burst Granted (PoC Server A to PoC Client A)

The PoC Server A sends MBCP Media Burst Granted message to PoC Client A.

# 11. SIP 200 "OK" response (from SIP/IP Core A to PoC Client A)

The SIP/IP Core A forwards the SIP 200 "OK" response to PoC Client A.

# SIP HEADERS

P-Asserted-Identity:	<sip:pocconferencefactoryuri.networka.net></sip:pocconferencefactoryuri.networka.net>
Require:	timer
Server:	PoC-serv/OMA2.0
Session-Expires:	1800;refresher=uac
Contact:	<sip:poc-sessionabcdef@poc-servera.networka.net;session=1- 1&gt;;+g.poc.talkburst;isfocus</sip:poc-sessionabcdef@poc-servera.networka.net;session=1- 
Allow:	INVITE,ACK,CANCEL,BYE,PRACK,UPDATE, REFER,MESSAGE,OPTIONS
Supported:	norefersub

c=	IN IP6 57777::eee:fff:aaa:bbb
a=	poc-qoe:professional
m=	audio 57787 RTP/AVP 97
i=	speech
a=	label:xxx
a=	rtpmap:97 AMR
a=	Rtcp:57000
m=	application 57790 udp TBCP
a=	<pre>fmtp:TBCP queuing=1; tb_priority=2; timestamp=1;multimedia=1;local_grant=1;imp_mb_req=1</pre>
a=	floorid:0 mstrm:xxx yyy
m=	video 23456 RTP/AVP 99
a=	rtpmap:99 MP4V-ES
a=	label:yyy
m=	message 34567 TCP/MSRP *
a=	accept-types:message/cpim application/vnd.oma.poc.final-report+xml application/vnd.oma.poc.detailed-progress-report+xml application/vnd.oma.poc.optimized-progress-report+xml
a=	accept-wrapped-types:text/plain
a=	path:msrp://[57777::eee:fff:aaa:bbb]:12345/jshA7weztas;tcp

# 12. SIP ACK request (from PoC Client A to SIP/IP Core A)

The PoC Client A sends a SIP ACK request to SIP/IP Core A.

# B. PoC Client sends RTP Media to PoC Server A

The PoC Client A sends RTP Media packets to PoC Server A.

# 13. SIP ACK request (from SIP/IP Core A to PoC Server A)

The SIP/IP Core A forwards the SIP ACK request to PoC Server A.

# F.5 Ad-hoc and 1-1 PoC Session establishment On-demand Session

# F.5.1 Terminating flow – Manual Answer

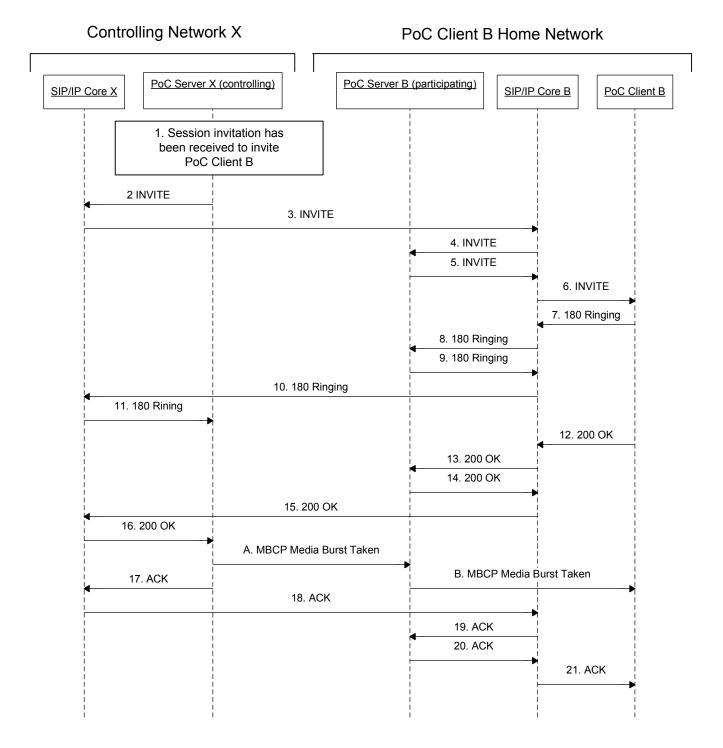
PoC Server X invites the PoC Client B to a PoC Session by sending a SIP INVITE request to the terminating SIP/IP Core.

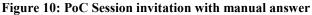
The signaling sequences in this subclause show the establishment of the Ad-hoc or 1-1 PoC Session using on-demand signaling in the terminating side. As a prerequisite for the on-demand signaling, the PoC Client needs to be registered.

This scenario applies for the On-demand Session case.

QoE Profiles feature is used in this flow, QoE Profile assigned to the PoC Session is Professional QoE Profile and PoC Client B is subscribed and selects Premium as Local QoE Profile.

This flow shows the signaling sequence for the manual answer case. The flow is as shown in Figure 10 "PoC Session invitation with manual answer".





The steps of the flow are as follows:

- 1. Session invitation has been received to invite PoC Client
- 2. SIP INVITE request (from the PoC Server X to SIP/IP Core X)

PoC Server X sends the SIP INVITE request to SIP/IP Core X.

### SIP HEADERS

P-Asserted-Identity:	"PoC User A" <sip:poc-usera@networka.net></sip:poc-usera@networka.net>
Accept-Contact:	*;+g.poc.talkburst; require;explicit
User-Agent:	PoC-serv/OMA2.0
<b>Referred-By:</b>	"PoC User A" <sip:poc-usera@networka.net></sip:poc-usera@networka.net>
Privacy:	id
Contact:	<sip:poc-sessionabcdef@poc-serverx.networkx.net;session=1- 1&gt;;+g.poc.talkbust; isfocus;+g.poc.discretemedia</sip:poc-sessionabcdef@poc-serverx.networkx.net;session=1- 
Supported:	100rel,norefersub,timer
Session-Expires:	1800
Allow:	INVITE,ACK,CANCEL,BYE,PRACK,UPDATE,REFER,MESSAGE,OPTIONS
Subject:	Let's talk
Alert-Info:	<http: poc-<br="" publicweb.networkb.net="" users="">UserA@networkA.net/myFavouriteRingingTone.wav&gt;</http:>
Call-Info:	<http: poc-<br="" publicweb.networkb.net="" users="">UserA@networkA.net/myOwnPicture.jpg&gt;;purpose=icon</http:>
<b>Reject-Contact:</b>	sip.automata;sip.actor=msg-taker;require;explicit
Reject-Contact:	sip.automata;sip.actor=principal;sip.description="poc recording device";require;explicit
SDP PARAMETERS	
Content-Type:	application/sdp
<b>c</b> =	IN IP6 50555::ccc:ddd:aaa:bbb
a=	poc-qoe:professsional
m=	audio 53456 RTP/AVP 97 98

a= rtpmap:97 AMR

a=	rtpmap:98 EVRC/8000
a=	rtcp:53080
i=	speech
a=	label:ll
a=	a=upcc:0
m=	Application 50000 udp TBCP
a=	<pre>fmtp:TBCP queuing=1; tb_priority=2; timestamp=1;multimedia=1;local_grant=1</pre>
a=	floorid:0 mstrm:11 kk
m=	video 7566 RTP/AVP 99
a=	rtpmap:99 MP4V-ES
a=	label:kk
a=	a=upcc:0
m=	message 54321 TCP/MSRP *
a=	accept-types:message/cpim application/vnd.oma.poc.final-report+xml application/vnd.oma.poc.detailed-progress-report+xml application/vnd.oma.poc.optimized-progress-report+xml
a=	accept-wrapped-types:text/plain
a=	path:msrp://[50555::ccc:ddd:aaa:bbb]:54321/ksdgfjhafdga45sdf2a;tcp
a=	max-size:100000000
Included media content	
Content-Type:	text/directory;profile="vcard";charset=UTF-8
	begin:vcard
	fn:John P. Smith
	n:Smith;John;Peter;Dr.;MBA
	EMAIL:TYPE=internet:POC-UserB@networkA.net
	version:3.0
	end:vcard
Invited parties identity information	

Content-Disposition: recipient-list-history;handling="optional"

Content-Type:

application/resource-lists+xml

<?xml version="1.0" encoding="UTF-8"?>

<resource-lists

xmlns="urn:ietf:params:xml:ns:resource-lists"

xmlns:cc="urn:ietf:params:xml:ns:copycontrol"

>

<list>

<entry uri="sip:PoC-UserB@networkB.com" cc:copyControl="to" cc:anonymize="true"/>

</list>

</resource-lists>

# 3. SIP INVITE request (from SIP/IP Core X to SIP/IP Core B)

SIP/IP Core X forwards the SIP INVITE request to SIP/IP Core B.

Request-URI sip:PoC-UserB@networkB.net

## SIP HEADERS

P-Asserted-Identity:	"PoC User A" <sip:poc-usera@networka.net></sip:poc-usera@networka.net>
Accept-Contact:	*;+g.poc.talkburst; require;explicit
User-Agent:	PoC-serv/OMA2.0
<b>Referred-By:</b>	"PoC User A" <sip:poc-usera@networka.net></sip:poc-usera@networka.net>
Privacy:	id
Contact:	<sip:poc-sessionabcdef@poc-serverx.networkx.net;session=1- 1&gt;;+g.poc.talkburst;isfocus;+g.poc.discretemedia</sip:poc-sessionabcdef@poc-serverx.networkx.net;session=1- 
Supported:	100rel,norefersub,timer
Session-Expires:	1800
Allow:	INVITE,ACK,CANCEL,BYE,PRACK,UPDATE,REFER,MESSAGE,OPTIONS
Subject:	Let's talk
Alert-Info:	<http: poc-<br="" publicweb.networkb.net="" users="">UserA@networkA.net/myFavouriteRingingTone.wav&gt;</http:>
Call-Info:	<http: poc-<br="" publicweb.networkb.net="" users="">UserA@networkA.net/myOwnPicture.jpg&gt;;purpose=icon</http:>

<b>Reject-Contact:</b>	sip.automata;sip.actor=msg-taker;require;explicit

**Reject-Contact:** sip.automata;sip.actor=principal;sip.description="poc recording device";require;explicit

## **SDP PARAMETERS**

Content-Type:	application/sdp
<b>c</b> =	IN IP6 50555::ccc:ddd:aaa:bbb
a=	poc-qoe:professsional
m=	audio 53456 RTP/AVP 97 98
a=	rtpmap:97 AMR
a=	rtpmap:98 EVRC/8000
a=	rtcp:53080
i=	speech
a=	label:11
a=	a=upcc:0
m=	Application 50000 udp TBCP
a=	<pre>fmtp:TBCP queuing=1; tb_priority=2; timestamp=1;multimedia=1;local_grant=1</pre>
a=	floorid:0 mstrm:1l kk
m=	video 7566 RTP/AVP 99
a=	rtpmap:99 MP4V-ES
a=	label:kk
a=	a=upcc:0
m=	message 54321 TCP/MSRP *
a=	accept-types:message/cpim application/vnd.oma.poc.final-report+xml application/vnd.oma.poc.detailed-progress-report+xml application/vnd.oma.poc.optimized-progress-report+xml
a=	accept-wrapped-types:text/plain
a=	path:msrp://[50555::ccc:ddd:aaa:bbb]:54321/ksdgfjhafdga45sdf2a;tcp
a=	max-size:100000000
Included media content	

text/directory;profile="vcard";charset=UTF-8

	begin:vcard
	fn:John P. Smith
	n:Smith;John;Peter;Dr.;MBA
	EMAIL:TYPE=internet:POC-UserB@networkA.net
	version:3.0
	end:vcard
Invited parties identity information	
<b>Content-Disposition:</b>	recipient-list-history;handling="optional"
Content-Type:	application/resource-lists+xml
	xml version="1.0" encoding="UTF-8"?
	<resource-lists< th=""></resource-lists<>
	xmlns="urn:ietf:params:xml:ns:resource-lists"
	xmlns:cc="urn:ietf:params:xml:ns:copycontrol"
	>
	<list></list>
	<pre><entry cc:anonymize="true" cc:copycontrol="to" uri="sip:PoC-UserB@networkB.com"></entry></pre>

# 4. SIP INVITE request (from SIP/IP Core B to PoC Server B)

SIP/IP Core B forwards the SIP INVITE request to PoC Server B.

Request-URI sip:PoC-UserB@networkB.net

SIP HEADERS

P-Asserted-Identity:	"PoC User A" <sip:poc-usera@networka.net></sip:poc-usera@networka.net>
Accept-Contact:	*;+g.poc.talkburst; require;explicit
User-Agent:	PoC-serv/OMA2.0

<b>Referred-By:</b>	"PoC User A" <sip:poc-usera@networka.net></sip:poc-usera@networka.net>
Privacy:	id
Contact:	<sip:poc-sessionabcdef@poc-serverx.networkx.net;session=1- 1&gt;;+g.poc.talkburst;isfocus;+g.poc.discretemedia</sip:poc-sessionabcdef@poc-serverx.networkx.net;session=1- 
Supported:	100rel,norefersub,timer
Session-Expires:	1800
Allow:	INVITE,ACK,CANCEL,BYE,PRACK,UPDATE,REFER,MESSAGE,OPTIONS
Subject:	Let's talk
Alert-Info:	<http: poc-<br="" publicweb.networkb.net="" users="">UserA@networkA.net/myFavouriteRingingTone.wav&gt;</http:>
Call-Info:	<http: poc-<br="" publicweb.networkb.net="" users="">UserA@networkA.net/myOwnPicture.jpg&gt;;purpose=icon</http:>
<b>Reject-Contact:</b>	sip.automata;sip.actor=msg-taker;require;explicit
Reject-Contact:	sip.automata;sip.actor=principal;sip.description="poc recording device";require;explicit

Content-Type:	application/sdp
c=	IN IP6 50555::ccc:ddd:aaa:bbb
m=	audio 53456 RTP/AVP 97 98
a=	poc-qoe:professional
a=	rtpmap:97 AMR
a=	rtpmap:98 EVRC/8000
a=	rtcp:53080
i=	speech
a=	label:11
a=	a=upcc:0
m=	Application 50000 udp TBCP
a=	<pre>fmtp:TBCP queuing=1; tb_priority=2; timestamp=1;multimedia=1;local_grant=1</pre>
a=	floorid:0 mstrm:ll kk
m=	video 7566 RTP/AVP 99
a=	rtpmap:99 MP4V-ES
a=	label:kk

a=	a=upcc:0
m=	message 54321 TCP/MSRP *
a=	accept-types:message/cpim application/vnd.oma.poc.final-report+xml application/vnd.oma.poc.detailed-progress-report+xml application/vnd.oma.poc.optimized-progress-report+xml
a=	accept-wrapped-types:text/plain
a=	path:msrp://[50555::ccc:ddd:aaa:bbb]:54321/ksdgfjhafdga45sdf2a;tcp
a=	max-size:100000000
Included media content	
Content-Type:	text/directory;profile="vcard";charset=UTF-8
	begin:vcard
	fn:John P. Smith
	n:Smith;John;Peter;Dr.;MBA
	EMAIL:TYPE=internet:POC-UserB@networkA.net
	version:3.0
	end:vcard
Invited parties identity information	
Content-Disposition:	recipient-list-history;handling="optional"
Content-Type:	application/resource-lists+xml
	xml version="1.0" encoding="UTF-8"?
	<resource-lists< th=""></resource-lists<>
	xmlns="urn:ietf:params:xml:ns:resource-lists"
	xmlns:cc="urn:ietf:params:xml:ns:copycontrol"
	>
	<list></list>
	<pre><entry cc:anonymize="true" cc:copycontrol="to" uri="sip:PoC-UserB@networkB.com"></entry></pre>

# 5. SIP INVITE request (from PoC Server B to SIP/IP Core B)

PoC Server B sends a SIP INVITE request to SIP/IP Core B.

Request-URI sip:PoC-UserB@networkB.net

# SIP HEADERS

P-Asserted-Identity:	"PoC User A" <sip:poc-usera@networka.net></sip:poc-usera@networka.net>
Accept-Contact:	*;+g.poc.talkburst; require;explicit
User-Agent:	PoC-serv/OMA2.0
Privacy:	id
Contact:	<sip:poc-sessionabcdef@poc_serverb.networkb.net;session=1- 1&gt;;+g.poc.talkburst;isfocus;+g.poc.discretemedia</sip:poc-sessionabcdef@poc_serverb.networkb.net;session=1- 
Supported:	norefersub,timer
Session-Expires:	1800
Answer-Mode:	Manual;Require
Allow:	INVITE,ACK,CANCEL,BYE,PRACK,UPDATE,REFER,MESSAGE,OPTIONS
Subject:	Let's talk
Alert-Info:	<http: poc-<br="" publicweb.networkb.net="" users="">UserA@networkA.net/myFavouriteRingingTone.wav&gt;</http:>
Call-Info:	<http: poc-<br="" publicweb.networkb.net="" users="">UserA@networkA.net/myOwnPicture.jpg&gt;;purpose=icon</http:>
<b>Reject-Contact:</b>	sip.automata;sip.actor=msg-taker;require;explicit
Reject-Contact:	sip.automata;sip.actor=principal;sip.description="poc recording device";require;explicit

<b>c</b> =	IN IP6 60333::ddd: ccc:aaa:bbb
a=	poc-qoe:professional
m=	audio 63776 RTP/AVP 98
a=	rtpmap:98 EVRC/8000
a=	rtcp:63090
i=	speech
a=	label:al

m=	Application 60000 udp TBCP
a=	<pre>fmtp:TBCP queuing=1; tb_priority=2; timestamp=1;multimedia=1;local_grant=1</pre>
a=	floorid:0 mstrm:al ak
m=	video 47566 RTP/AVP 99
a=	rtpmap:99 MP4V-ES
a=	label:ak
a=	a=upcc:0
m=	message 44321 TCP/MSRP *
a=	accept-types:message/cpim application/vnd.oma.poc.final-report+xml application/vnd.oma.poc.detailed-progress-report+xml application/vnd.oma.poc.optimized-progress-report+xml
a=	accept-wrapped-types:text/plain
a=	path:msrp://[60333::ddd: ccc:aaa:bbb]:44321/gsgsdfg4;tcp
a=	max-size:100000000
Included media content	
Content-Type:	text/directory;profile="vcard";charset=UTF-8
Content-Type:	text/directory;profile="vcard";charset=UTF-8 begin:vcard
Content-Type:	
Content-Type:	begin:vcard
Content-Type:	begin:vcard fn:John P. Smith
Content-Type:	begin:vcard fn:John P. Smith n:Smith;John;Peter;Dr.;MBA
Content-Type:	begin:vcard fn:John P. Smith n:Smith;John;Peter;Dr.;MBA EMAIL:TYPE=internet:POC-UserB@networkA.net
Content-Type:	begin:vcard fn:John P. Smith n:Smith;John;Peter;Dr.;MBA EMAIL:TYPE=internet:POC-UserB@networkA.net version:3.0
Content-Type: Invited parties identity information	begin:vcard fn:John P. Smith n:Smith;John;Peter;Dr.;MBA EMAIL:TYPE=internet:POC-UserB@networkA.net version:3.0
Invited parties identity	begin:vcard fn:John P. Smith n:Smith;John;Peter;Dr.;MBA EMAIL:TYPE=internet:POC-UserB@networkA.net version:3.0

<?xml version="1.0" encoding="UTF-8"?>

<resource-lists

xmlns="urn:ietf:params:xml:ns:resource-lists"

xmlns:cc="urn:ietf:params:xml:ns:copycontrol"

>

<list>

<entry uri="sip:anonymous@anonymous.invalid" cc:copyControl="to"
cc:count="2"/>

</list>

</resource-lists>

# 6. SIP INVITE request (from SIP/IP Core B to PoC Client B)

SIP/IP Core B forwards the SIP INVITE request to PoC Client B.

<b>Request-URI</b>	sip:PoC-UserB@networkB.net
SIP HEADERS	
Accept-Contact:	*;+g.poc.talkburst; require;explicit
User-Agent:	PoC-serv/OMA2.0
Contact:	<sip:poc-sessionabcdef@poc_serverb.networkb.net;session=1-1>; +g.poc.talkburst;isfocus;+g.poc.discretemedia</sip:poc-sessionabcdef@poc_serverb.networkb.net;session=1-1>
Supported:	norefersub,timer
Session-Expires:	1800
Answer-Mode:	Manual;Require
Allow:	INVITE,ACK,CANCEL,BYE,PRACK,UPDATE,REFER,MESSAGE,OPTIONS
Subject:	Let's talk
Alert-Info:	<http: poc-<br="" publicweb.networkb.net="" users="">UserA@networkA.net/myFavouriteRingingTone.wav&gt;</http:>
Call-Info:	<http: poc-<br="" publicweb.networkb.net="" users="">UserA@networkA.net/myOwnPicture.jpg&gt;;purpose=icon</http:>
<b>Reject-Contact:</b>	sip.automata;sip.actor=msg-taker;require;explicit
Reject-Contact:	sip.automata;sip.actor=principal;sip.description="poc recording device";require;explicit

<b>c</b> =	IN IP6 60333::ddd: ccc:aaa:bbb
a=	poc-qoe:professional

m=	audio 63776 RTP/AVP 98
a=	rtpmap:98 EVRC/8000
a=	rtcp:63090
i=	speech
a=	label:al
m=	Application 60000 udp TBCP
a=	<pre>fmtp:TBCP queuing=1; tb_priority=2; timestamp=1;multimedia=1;local_grant=1</pre>
a=	floorid:0 mstrm:al ak
m=	video 47566 RTP/AVP 99
a=	rtpmap:99 MP4V-ES
a=	label:ak
a=	a=upcc:0
m=	message 44321 TCP/MSRP *
a=	accept-types:message/cpim application/vnd.oma.poc.final-report+xml application/vnd.oma.poc.detailed-progress-report+xml application/vnd.oma.poc.optimized-progress-report+xml
a=	accept-wrapped-types:text/plain
a=	path:msrp://[60333::ddd: ccc:aaa:bbb]:44321/gsgsdfg4;tcp
a=	max-size:100000000
Included media content	
Content-Type:	text/directory;profile="vcard";charset=UTF-8
	begin:vcard
	fn:John P. Smith
	n:Smith;John;Peter;Dr.;MBA
	EMAIL:TYPE=internet:POC-UserB@networkA.net
	version:3.0
	end:vcard
Invited parties identity information	
Content-Disposition:	recipient-list-history;handling="optional"

**Content-Type:** 

```
application/resource-lists+xml
```

<?xml version="1.0" encoding="UTF-8"?>

<resource-lists

xmlns="urn:ietf:params:xml:ns:resource-lists"

xmlns:cc="urn:ietf:params:xml:ns:copycontrol"

>

<list>

<entry uri="sip:anonymous@anonymous.invalid" cc:copyControl="to"
cc:count="2"/>

</list>

</resource-lists>

## 7. SIP 180 "Ringing" response (from PoC Client B to SIP/IP Core B)

PoC Client B sends a SIP 180 "Ringing" response to SIP/IP Core B.

## SIP HEADERS

<b>P-Preferred-Identity:</b>	"PoC User B" <sip:poc-userb@networkb.net></sip:poc-userb@networkb.net>
Privacy:	id
Require:	timer
Server:	PoC-client/OMA2.0 Acme-Talk5000/v1.01
Contact:	$<\!$
Allow:	INVITE,ACK,CANCEL,BYE,REFER,MESSAGE,OPTIONS
Accept-Language:	en

### 8. SIP 180 "Ringing" response (from SIP/IP Core B to PoC Server B)

SIP/IP Core B forwards the SIP 180 "Ringing" response to PoC Server B.

# SIP HEADERS

P-Asserted-Identity:	"PoC User B" <sip:poc-userb@networkb.net></sip:poc-userb@networkb.net>
Privacy:	id
Require:	timer
Server:	PoC-client/OMA2.0 Acme-Talk5000/v1.01

Contact: <sip:PoC-ClientB.@networkB.net>; +g.poc.talkburst;+g.poc.fdcfo

Allow: INVITE,ACK,CANCEL,BYE,REFER,MESSAGE,OPTIONS

Accept-Language: en

# 9. SIP 180 "Ringing" response (from PoC Server B to SIP/IP Core B)

PoC Server B sends a SIP 180 "Ringing" response to SIP/IP Core B.

## SIP HEADERS

P-Asserted-Identity:	"PoC User B" <sip:poc-userb@networkb.net></sip:poc-userb@networkb.net>
Privacy:	id
Server:	PoC-serv/OMA2.0
Contact:	<sip:poc-sessionabcdef@poc- ServerB.networkB.net;b2bua&gt;;+g.poc.talkburst;+g.poc.fdcfo</sip:poc-sessionabcdef@poc- 
Allow:	INVITE,ACK,CANCEL,BYE,REFER,PRACK, UPDATE,MESSAGE,OPTIONS

# 10. SIP 180 "Ringing" response (from SIP/IP Core B to SIP/IP Core X)

SIP/IP Core B forwards the SIP 180 "Ringing" response to SIP/IP Core X.

SIP HEADERS	
P-Asserted-Identity:	"PoC User B" <sip:poc-userb@networkb.net></sip:poc-userb@networkb.net>
Privacy:	id
Server:	PoC-serv/OMA2.0
Contact:	<sip:poc-sessionabcdef@poc- ServerB.networkB.net&gt;;+g.poc.talkburst;+g.poc.fdcfo</sip:poc-sessionabcdef@poc- 
Allow:	INVITE,ACK,CANCEL,BYE,REFER,PRACK,UPDATE,MESSAGE,OPTIONS

# 11. SIP 180 "Ringing" response (from SIP/IP Core X to PoC Server X)

SIP/IP Core X forwards the SIP 180 "Ringing" response to PoC Server X.

# SIP HEADERS

P-Asserted-Identity:	"PoC User B" <sip:poc-userb@networkb.net></sip:poc-userb@networkb.net>
Privacy:	id
Server:	PoC-serv/OMA2.0
Contact:	<sip:poc-sessionabcdef@poc-< th=""></sip:poc-sessionabcdef@poc-<>

ServerB.networkB.net>;+g.poc.talkburst;+g.poc.fdcfo

Allow: INVITE,ACK,CANCEL,BYE,REFER,PRACK,UPDATE,MESSAGE,OPTIONS

# 12. SIP 200 "OK" response (from PoC Client B to SIP/IP Core B)

PoC Client B sends a SIP 200 "OK" response to SIP/IP Core B. PoC User B is not allowed to use Professional QoE Profile because he is subscribed to Premium QoE Profile.

### SIP HEADERS

<b>P-Preferred-Identity:</b>	"PoC User B" <sip:poc-userb@networkb.net></sip:poc-userb@networkb.net>
Privacy:	id
Require:	timer
Server:	PoC-client/OMA2.0 Acme-Talk5000/v1.01
Session-Expires:	1800;refresher=uas
Contact:	<sip:poc- ClientB.networkB.net&gt;;+g.poc.talkburst;+g.poc.fdcfo;+g.poc.discretemedia</sip:poc- 
Allow:	INVITE,ACK,CANCEL,BYE,REFER,MESSAGE,OPTIONS
Accept-Language:	en

c=	IN IP6 75555::eee:aaa:fff:bbb
a=	poc-qoe:premium
m=	audio 75575 RTP/AVP 98
a=	rtpmap:98 EVRC/8000
a=	rtcp:75000
i=	speech
a=	label:bl
b=	AS:25.4
m=	application 75590 udp TBCP
a=	<pre>fmtp:TBCP queuing=1; tb_priority=2;timestamp=1;multimedia=1;local_grant=1</pre>
a=	floorid:0 mstrm:bl bk
m=	video 47888 RTP/AVP 99
a=	rtpmap:99 MP4V-ES
a=	label:bk

a=	a=upcc:0
m=	message 22335 TCP/MSRP *
a=	accept-types:message/cpim application/vnd.oma.poc.final-report+xml application/vnd.oma.poc.detailed-progress-report+xml application/vnd.oma.poc.optimized-progress-report+xml
a=	accept-wrapped-types:text/plain
a=	path:msrp://[75555::eee:aaa:fff:bbb]:22335/45yzxcasd;tcp
a=	max-size:20000

# 13. SIP 200 "OK" response (from SIP/IP Core B to PoC Server B)

SIP/IP Core B forwards the SIP 200 "OK" response to PoC Server B.

### SIP HEADERS

P-Asserted-Identity:	"PoC User B" <sip:poc-userb@networkb.net></sip:poc-userb@networkb.net>
Privacy:	id
Require:	timer
Server:	PoC-client/OMA2.0 Acme-Talk5000/v1.01
Session-Expires:	1800;refresher=uas
Contact:	<sip:poc- ClientB.networkB.net&gt;;+g.poc.talkburst;+g.poc.fdcfo;+g.poc.discretemedia</sip:poc- 
Allow:	INVITE,ACK,CANCEL,BYE,REFER,MESSAGE,OPTIONS
Accept-Language:	en

c=	IN IP6 75555::eee:aaa:fff:bbb
a=	poc-qoe:premium
m=	audio 75575 RTP/AVP 98
a=	rtpmap:98 EVRC/8000
a=	rtcp:75000
i=	speech
a=	label:bl
b=	AS:25.4
m=	application 75590 udp TBCP
a=	<pre>fmtp:TBCP queuing=1; tb_priority=2;timestamp=1;multimedia=1;local_grant=1</pre>

a=	floorid:0 mstrm:bl bk
m=	video 47888 RTP/AVP 99
a=	rtpmap:99 MP4V-ES
a=	label:bk
a=	a=upcc:0
m=	message 22335 TCP/MSRP *
a=	accept-types:message/cpim application/vnd.oma.poc.final-report+xml application/vnd.oma.poc.detailed-progress-report+xml application/vnd.oma.poc.optimized-progress-report+xml
a=	accept-wrapped-types:text/plain
a=	path:msrp://[75555::eee:aaa:fff:bbb]:22335/45yzxcasd;tcp
a=	max-size:20000

# 14. SIP 200 "OK" response (from PoC Server B to SIP/IP Core B)

PoC Server B sends a SIP 200 "OK" response to SIP/IP Core B.

# SIP HEADERS

<b>P-Asserted-Identity:</b>	"PoC User B" <sip:poc-userb@networkb.net></sip:poc-userb@networkb.net>
Privacy:	id
Require:	timer
Server:	PoC-serv/OMA2.0
Session-Expires:	1800;refresher=uas
Contact:	<sip:poc-sessionabcdef@poc- ServerB.networkB.net;b2bua&gt;;+g.poc.talkburst;+g.poc.fdcfo;+g.poc.discretemedia</sip:poc-sessionabcdef@poc- 
Accept-Language:	en

c=	IN IP6 99055::fff:aaa:eee:bbb
a=	poc-qoe:premium
m=	audio 59006 RTP/AVP 98
a=	rtpmap:98 EVRC/8000
a=	rtcp:50000
i=	speech
b=	AS:25.4

a=	label:uu
a=	a=upcc:0
m=	application 50000 udp TBCP
a=	<pre>fmtp:TBCP queuing=1; tb_priority=2;timestamp=1;multimedia=1;local_grant=1</pre>
a=	floorid:0 mstrm:uu vv
m=	video 17566 RTP/AVP 99
a=	rtpmap:99 MP4V-ES
b=	AS:75
a=	label:vv
a=	a=upcc:0
m=	message 43821 TCP/MSRP *
a=	accept-types:message/cpim application/vnd.oma.poc.final-report+xml application/vnd.oma.poc.detailed-progress-report+xml application/vnd.oma.poc.optimized-progress-report+xml
a=	accept-wrapped-types:text/plain
a=	path:msrp://[99055::fff:aaa:eee:bbb]:43821/xk83a45;tcp
a=	max-size:10000

# 15. SIP 200 "OK" response (from SIP/IP Core B to SIP/IP Core X)

SIP/IP Core B forwards the SIP 200 "OK" response to SIP/IP Core X.

## SIP HEADERS

P-Asserted-Identity:	"PoC User B" <sip:poc-userb@networkb.net></sip:poc-userb@networkb.net>
Privacy:	id
Require:	timer
Server:	PoC-serv/OMA2.0
Session-Expires:	1800;refresher=uas
Contact:	<sip:poc-sessionabcdef@poc- ServerB.networkB.net;b2bua&gt;;+g.poc.talkburst;+g.poc.fdcfo;+g.poc.discretemedia</sip:poc-sessionabcdef@poc- 
Accept-Language:	en
SDP PARAMETERS	
c=	IN IP6 99055::fff:aaa:eee:bbb

m=	audio 59006 RTP/AVP 98
a=	rtpmap:98 EVRC/8000
a=	rtcp:50000
i=	speech
b=	AS:25.4
a=	label:uu
a=	a=upec:0
m=	application 50000 udp TBCP
a=	<pre>fmtp:TBCP queuing=1; tb_priority=2;timestamp=1;multimedia=1;local_grant=1</pre>
a=	floorid:0 mstrm:uu vv
m=	video 17566 RTP/AVP 99
a=	rtpmap:99 MP4V-ES
b=	AS:75
a=	label:vv
a=	a=upcc:0
m=	message 43821 TCP/MSRP *
a=	accept-types:message/cpim application/vnd.oma.poc.final-report+xml application/vnd.oma.poc.detailed-progress-report+xml application/vnd.oma.poc.optimized-progress-report+xml
a=	accept-wrapped-types:text/plain
a=	path:msrp://[99055::fff:aaa:eee:bbb]:43821/xk83a45;tcp
a=	max-size:10000

# 16. SIP 200 "OK" response (from SIP/IP Core X to PoC Server X)

SIP/IP Core X forwards the SIP 200 "OK" response to PoC Server X.

SIP HEADERS	
P-Asserted-Identity:	"PoC User B" <sip:poc-userb@networkb.net></sip:poc-userb@networkb.net>
Privacy:	id
Require:	timer
Server:	PoC-serv/OMA2.0
Session-Expires:	1800;refresher=uas
Contact:	<sip:poc-sessionabcdef@poc- ServerB.networkB.net;b2bua&gt;;+g.poc.talkburst;+g.poc.fdcfo;+g.poc.discretemedia</sip:poc-sessionabcdef@poc- 

Accept-Language: en

#### **SDP PARAMETERS**

c=	IN IP6 99055::fff:aaa:eee:bbb
a=	poc-qoe:premium
m=	audio 59006 RTP/AVP 98
a=	rtpmap:98 EVRC/8000
a=	rtcp:50000
i=	speech
b=	AS:25.4
a=	label:uu
a=	a=upcc:0
m=	application 50000 udp TBCP
a=	<pre>fmtp:TBCP queuing=1;tb_priority=2;timestamp=1;multimedia=1;local_grant=1</pre>
a=	floorid:0 mstrm:uu vv
m=	video 17566 RTP/AVP 99
a=	rtpmap:99 MP4V-ES
b=	AS:75
a=	label:vv
a=	a=upcc:0
m=	message 43821 TCP/MSRP *
a=	accept-types:message/cpim application/vnd.oma.poc.final-report+xml application/vnd.oma.poc.detailed-progress-report+xml application/vnd.oma.poc.optimized-progress-report+xml
a=	accept-wrapped-types:text/plain
a=	path:msrp://[99055::fff:aaa:eee:bbb]:43821/xk83a45;tcp
a=	max-size:10000

#### A. MBCP Media Burst Taken message (from PoC Server X to PoC Server B).

The MBCP Media Burst Taken message is sent to inform the PoC Client B that another PoC Client has been granted to send a Media Burst. The message contains the identity of the PoC User that has been granted to send a Media Burst.

### B. MBCP Media Burst Taken message (from PoC Server B to PoC Client B).

The MBCP Media Burst Taken message is sent to inform the PoC Client B that another PoC Client has been granted to send a Media Burst. The message contains the identity of the PoC User that has been granted to send a Media Burst.

# 17. SIP ACK request (from PoC Server X to SIP/IP Core X)

PoC Server X sends a SIP ACK request to SIP/IP Core X.

# 18. SIP ACK request (from SIP/IP Core X to SIP/IP Core B)

SIP/IP Core X forwards the SIP ACK request to SIP/IP Core B.

# 19. SIP ACK request (from SIP/IP Core B to PoC Server B)

SIP/IP Core B forwards the SIP ACK request to PoC Server B.

# 20. SIP ACK request (from PoC Server B to SIP/IP Core B)

PoC Server B sends a SIP ACK request to SIP/IP Core B.

# 21. SIP ACK request (from SIP/IP Core B to PoC Client B)

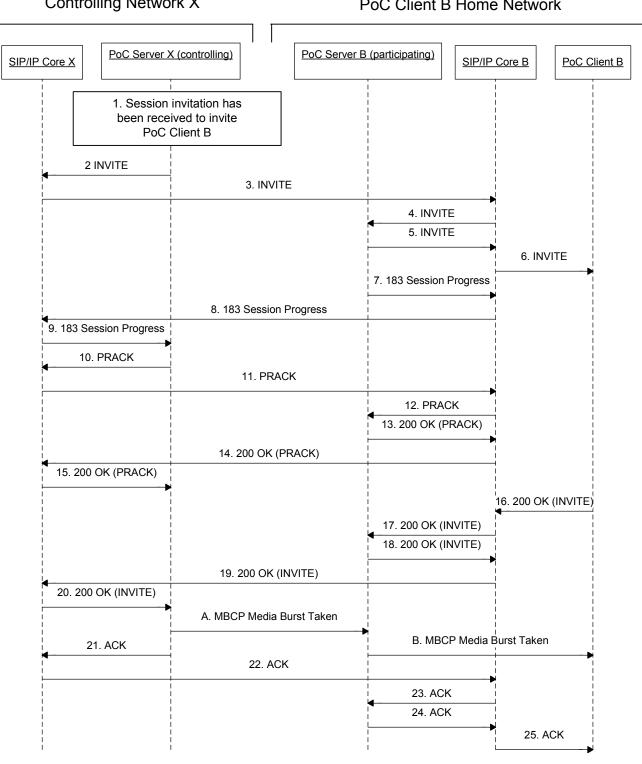
SIP/IP Core B forwards the SIP ACK request to PoC Client B.

# F.5.2 Terminating flow – Automatic Answer

This flow shows the automatic answer case for the On-demand Session case.

QoE Profiles feature is used in this flow, QoE Profile assigned to the PoC Session is Professional QoE Profile and PoC Client B is subscribed and selects Premium as Local QoE Profile.

The flows in Figure 11 "PoC Session invitation with automatic answer" shows the message flow for the scenario.



# Controlling Network X



Figure 11: PoC Session invitation with automatic answer

The steps of the flow are as follows:

1. Session invitation has been received to invite PoC Client

# 2. SIP INVITE request (from PoC Server X to SIP/IP Core X)

PoC Server X sends the SIP INVITE request to SIP/IP Core X.

Request-URI sip:PoC-UserB@networkB.net

# SIP HEADERS

P-Asserted-Identity:	"PoC User A" <sip:poc-usera@networka.net></sip:poc-usera@networka.net>
Accept-Contact:	*;+g.poc.talkburst; require;explicit
User-Agent:	PoC-serv/OMA2.0
<b>Referred-By:</b>	"PoC User A" <sip:poc-usera@networka.net></sip:poc-usera@networka.net>
Privacy:	id
Contact:	<sip:poc-sessionabcdef@poc- ServerX.networkX.net;session=adhoc&gt;;+g.poc.talkburst;isfocus;+g.poc.discretem edia</sip:poc-sessionabcdef@poc- 
Supported:	100rel,norefersub,timer
Session-Expires:	1800
Allow:	INVITE,ACK,CANCEL,BYE,PRACK,UPDATE,REFER,MESSAGE,OPTIONS
Subject:	Let's talk
Alert-Info:	<http: poc-<br="" publicweb.networkb.net="" users="">UserA@networkA.net/myFavouriteRingingTone.wav&gt;</http:>
Call-Info:	<http: poc-<br="" publicweb.networkb.net="" users="">UserA@networkA.net/myOwnPicture.jpg&gt;;purpose=icon</http:>
<b>Reject-Contact:</b>	sip.automata;sip.actor=msg-taker;require;explicit
Reject-Contact:	sip.automata;sip.actor=principal;sip.description="poc recording device";require;explicit

### **SDP PARAMETERS**

**Content-Type:** 

application/sdp

c=	IN IP6 50555::ccc:ddd:aaa:bbb
a=	poc-qoe:professional
m=	audio 53456 RTP/AVP 97 98
a=	rtpmap:97 AMR
a=	rtpmap:98 EVRC/8000
a=	rtcp:53080

j=	speech
a=	label:11
a=	a=upcc:0
m=	Application 50000 udp TBCP
a=	<pre>fmtp:TBCP queuing=1; tb_priority=2; timestamp=1;multimedia=1;local_grant=1</pre>
a=	floorid:0 mstrm:ll kk
m=	video 7566 RTP/AVP 99
a=	rtpmap:99 MP4V-ES
a=	label:kk
a=	a=upcc:0
m=	message 54321 TCP/MSRP *
a=	accept-types:message/cpim application/vnd.oma.poc.final-report+xml application/vnd.oma.poc.detailed-progress-report+xml application/vnd.oma.poc.optimized-progress-report+xml
a=	accept-wrapped-types:text/plain
a=	path:msrp://[50555::ccc:ddd:aaa:bbb]:54321/ksdgfjhafdga45sdf2a;tcp
a=	max-size:100000000
-	
- Included media content	
	text/directory;profile="vcard";charset=UTF-8
Included media content	text/directory;profile="vcard";charset=UTF-8
Included media content	text/directory;profile="vcard";charset=UTF-8 begin:vcard
Included media content	
Included media content	begin:vcard
Included media content	begin:vcard fn:John P. Smith
Included media content	begin:vcard fn:John P. Smith n:Smith;John;Peter;Dr.;MBA
Included media content	begin:vcard fn:John P. Smith n:Smith;John;Peter;Dr.;MBA EMAIL:TYPE=internet:POC-UserB@networkA.net
Included media content	begin:vcard fn:John P. Smith n:Smith;John;Peter;Dr.;MBA EMAIL:TYPE=internet:POC-UserB@networkA.net version:3.0
Included media content	begin:vcard fn:John P. Smith n:Smith;John;Peter;Dr.;MBA EMAIL:TYPE=internet:POC-UserB@networkA.net version:3.0
Included media content Content-Type: Invited parties identity	begin:vcard fn:John P. Smith n:Smith;John;Peter;Dr.;MBA EMAIL:TYPE=internet:POC-UserB@networkA.net version:3.0

<?xml version="1.0" encoding="UTF-8"?>

<resource-lists

xmlns="urn:ietf:params:xml:ns:resource-lists"

xmlns:cc="urn:ietf:params:xml:ns:copycontrol"

>

<list>

<entry uri="sip:PoC-UserB@networkB.com" cc:copyControl="to" cc:anonymize="true"/>

<entry uri="sip:PoC-UserC@networkC.com;uriusage=user"
cc:copyControl="to" cc:anonymize="true"/>

<entry uri="sip:PoC-UserD@networkD.com" cc:copyControl="to"
cc:anonymize="false"/>

</list>

</resource-lists>

### 3. SIP INVITE request (from SIP/IP Core X to SIP/IP Core B)

SIP/IP Core X forwards the SIP INVITE request to SIP/IP Core B.

Request-URI	sip:PoC-UserB@networkB.net
SIP HEADERS	
P-Asserted-Identity:	"PoC User A" <sip:poc-usera@networka.net></sip:poc-usera@networka.net>
Accept-Contact:	*;+g.poc.talkburst; require;explicit
User-Agent:	PoC-serv/OMA2.0
Referred-By:	"PoC User A" <sip:poc-usera@networka.net></sip:poc-usera@networka.net>
Privacy:	id
Contact:	<sip:poc-sessionabcdef@poc-serverx.networkx.net;session=adhoc>; +g.poc.talkburst;isfocus;+g.poc.discretemedia</sip:poc-sessionabcdef@poc-serverx.networkx.net;session=adhoc>
Supported:	100rel,norefersub,timer
Session-Expires:	1800
Allow:	INVITE,ACK,CANCEL,BYE,PRACK,UPDATE,REFER,MESSAGE,OPTIONS
Subject:	Let's talk
Alert-Info:	<http: poc-<br="" publicweb.networkb.net="" users="">UserA@networkA.net/myFavouriteRingingTone.wav&gt;</http:>
Call-Info:	<http: poc-<="" publicweb.networkb.net="" th="" users=""></http:>

$\int \det \Delta(a) \operatorname{network} \Delta$	net/myOwnPicture.jpg>	>:nurnose=icon
USCI A WINCIWOIKA		,purpose reon

<b>Reject-Contact:</b>	sip.automata;sip.actor=msg-taker;require;explicit
Reject-Contact:	sip.automata;sip.actor=principal;sip.description="poc recording device";require;explicit

Content-Type:	application/sdp
<b>c</b> =	IN IP6 50555::ccc:ddd:aaa:bbb
a=	poc-qoe:professional
m=	audio 53456 RTP/AVP 97 98
a=	rtpmap:97 AMR
a=	rtpmap:98 EVRC/8000
a=	rtcp:53080
i=	speech
a=	label:11
a=	a=upcc:0
m=	Application 50000 udp TBCP
a=	<pre>fmtp:TBCP queuing=1; tb_priority=2; timestamp=1;multimedia=1;local_grant=1</pre>
a=	floorid:0 mstrm:ll kk
m=	video 7566 RTP/AVP 99
a=	rtpmap:99 MP4V-ES
a=	label:kk
a=	a=upcc:0
m=	message 54321 TCP/MSRP *
a=	accept-types:message/cpim application/vnd.oma.poc.final-report+xml application/vnd.oma.poc.detailed-progress-report+xml application/vnd.oma.poc.optimized-progress-report+xml
a=	accept-wrapped-types:text/plain
a=	path:msrp://[50555::ccc:ddd:aaa:bbb]:54321/ksdgfjhafdga45sdf2a;tcp
a=	max-size:100000000

Included media content

Content-Type:	text/directory;profile="vcard";charset=UTF-8
	begin:vcard
	fn:John P. Smith
	n:Smith;John;Peter;Dr.;MBA
	EMAIL:TYPE=internet:POC-UserB@networkA.net
	version:3.0
	end:vcard
Invited parties identity information	
<b>Content-Disposition:</b>	recipient-list-history;handling="optional"
Content-Type:	application/resource-lists+xml
	xml version="1.0" encoding="UTF-8"?
	<resource-lists< th=""></resource-lists<>
	xmlns="urn:ietf:params:xml:ns:resource-lists"
	xmlns:cc="urn:ietf:params:xml:ns:copycontrol"
	>
	<li>t&gt;</li>
	<entry <br="" cc:copycontrol="to" uri="sip:PoC-UserB@networkB.com">cc:anonymize="true"/&gt;</entry>
	<pre><entry cc:anonymize="true" cc:copycontrol="to" uri="sip:PoC-UserC@networkC.com;uriusage=user"></entry></pre>
	<pre><entry cc:anonymize="false" cc:copycontrol="to" uri="sip:PoC-UserD@networkD.com"></entry></pre>
SIP INVITE request (fro	m SIP/IP Core B to PoC Server B)
SIP/IP Core B forwards the	e SIP INVITE request to PoC Server B.
Request-URI	sip:PoC-UserB@networkB.net

#### SIP HEADERS

4.

<b>P-Asserted-Identity:</b>	"PoC User A" <sip:poc-usera@networka.net></sip:poc-usera@networka.net>
Accept-Contact:	*;+g.poc.talkburst; require;explicit
User-Agent:	PoC-serv/OMA2.0
Referred-By:	"PoC User A" <sip:poc-usera@networka.net></sip:poc-usera@networka.net>
Privacy:	id
Contact:	<sip:poc-sessionabcdef@poc-serverx.networkx.net;session=adhoc>; +g.poc.talkburst;isfocus;+g.poc.discretemedia</sip:poc-sessionabcdef@poc-serverx.networkx.net;session=adhoc>
Supported:	100rel,norefersub,timer
Session-Expires:	1800
Allow:	INVITE,ACK,CANCEL,BYE,PRACK,UPDATE,REFER,MESSAGE,OPTIONS
Subject:	Let's talk
Alert-Info:	<http: poc-<br="" publicweb.networkb.net="" users="">UserA@networkA.net/myFavouriteRingingTone.wav&gt;</http:>
Call-Info:	<http: poc-<br="" publicweb.networkb.net="" users="">UserA@networkA.net/myOwnPicture.jpg&gt;;purpose=icon</http:>
<b>Reject-Contact:</b>	sip.automata;sip.actor=msg-taker;require;explicit
Reject-Contact:	sip.automata;sip.actor=principal;sip.description="poc recording device";require;explicit

Content-Type:	application/sdp
c=	IN IP6 50555::ccc:ddd:aaa:bbb
a=	poc-qoe:professional
m=	audio 53456 RTP/AVP 97 98
a=	rtpmap:97 AMR
a=	rtpmap:98 EVRC/8000
a=	rtcp:53080
i=	speech
a=	label:11
a=	a=upcc:0
m=	Application 50000 udp TBCP
a=	<pre>fmtp:TBCP queuing=1; tb_priority=2; timestamp=1;multimedia=1;local_grant=1</pre>
a=	floorid:0 mstrm:1l kk

	video 7566 RTP/AVP 99
m=	
a=	rtpmap:99 MP4V-ES
a=	label:kk
a=	a=upcc:0
m=	message 54321 TCP/MSRP *
a=	accept-types:message/cpim application/vnd.oma.poc.final-report+xml application/vnd.oma.poc.detailed-progress-report+xml application/vnd.oma.poc.optimized-progress-report+xml
a=	accept-wrapped-types:text/plain
a=	path:msrp://[50555::ccc:ddd:aaa:bbb]:54321/ksdgfjhafdga45sdf2a;tcp
a=	max-size:100000000
Included media content	
Content-Type:	text/directory;profile="vcard";charset=UTF-8
	begin:vcard
	fn:John P. Smith
	n:Smith;John;Peter;Dr.;MBA
	EMAIL:TYPE=internet:POC-UserB@networkA.net
	version:3.0
	end:vcard
Invited parties identity information	
<b>Content-Disposition:</b>	recipient-list-history;handling="optional"
Content-Type:	application/resource-lists+xml
	xml version="1.0" encoding="UTF-8"?
	<resource-lists< th=""></resource-lists<>
	xmlns="urn:ietf:params:xml:ns:resource-lists"
	xmlns:cc="urn:ietf:params:xml:ns:copycontrol"
	>
	<list></list>

<entry uri="sip:PoC-UserB@networkB.com" cc:copyControl="to"

cc:anonymize="true"/>

```
<entry uri="sip:PoC-UserC@networkC.com;uriusage=user"
cc:copyControl="to" cc:anonymize="true"/>
```

<entry uri="sip:PoC-UserD@networkD.com" cc:copyControl="to" cc:anonymize="false"/>

</list>

</resource-lists>

# 5. SIP INVITE request (from PoC Server B to SIP/IP Core B)

PoC Server B sends a SIP INVITE request to SIP/IP Core B.

Request-URI sip:PoC-UserB@networkB.net

#### SIP HEADERS

P-Asserted-Identity:	"PoC User A" <sip:poc-usera@networka.net></sip:poc-usera@networka.net>
Accept-Contact:	*;+g.poc.talkburst; require;explicit
User-Agent:	PoC-serv/OMA2.0
Privacy:	id
Contact:	<sip:poc-sessionabcdef@poc_serverb.networkb.net;session=adhoc>; +g.poc.talkburst;isfocus;+g.poc.discretemedia</sip:poc-sessionabcdef@poc_serverb.networkb.net;session=adhoc>
Supported:	norefersub,timer
Session-Expires:	1800
Answer-Mode:	Auto
Allow:	INVITE,ACK,CANCEL,BYE,PRACK,UPDATE,REFER.MESSAGE,OPTIONS
Subject:	Let's talk
Alert-Info:	<http: poc-<br="" publicweb.networkb.net="" users="">UserA@networkA.net/myFavouriteRingingTone.wav&gt;</http:>
Call-Info:	<http: poc-<br="" publicweb.networkb.net="" users="">UserA@networkA.net/myOwnPicture.jpg&gt;;purpose=icon</http:>
<b>Reject-Contact:</b>	sip.automata;sip.actor=msg-taker;require;explicit
Reject-Contact:	sip.automata;sip.actor=principal;sip.description="poc recording device";require;explicit

# **SDP PARAMETERS**

c=

IN IP6 60333::ddd: ccc:aaa:bbb

a=	poc-qoe:professional
m=	audio 63776 RTP/AVP 98
a=	rtpmap:98 EVRC/8000
a=	rtcp:63090
i=	speech
a=	label:al
m=	Application 60000 udp TBCP
a=	<pre>fmtp:TBCP queuing=1; tb_priority=2; timestamp=1;multimedia=1;local_grant=1</pre>
a=	floorid:0 mstrm:al ak
m=	video 47566 RTP/AVP 99
a=	rtpmap:99 MP4V-ES
a=	label:ak
a=	a=upcc:0
m=	message 44321 TCP/MSRP *
a=	accept-types:message/cpim application/vnd.oma.poc.final-report+xml application/vnd.oma.poc.detailed-progress-report+xml application/vnd.oma.poc.optimized-progress-report+xml
a=	accept-wrapped-types:text/plain
a=	path:msrp://[60333::ddd: ccc:aaa:bbb]:44321/gsgsdfg4;tcp
a=	max-size:100000000

# Included media content

Content-Type:	text/directory;profile="vcard";charset=UTF-8	
	begin:vcard fn:John P. Smith n:Smith;John;Peter;Dr.;MBA EMAIL:TYPE=internet:POC-UserB@networkA.net version:3.0 end:vcard	

Invited parties identity information

Content-Disposition:	recipient-list-history;handling="optional"	
Content-Type:	application/resource-lists+xml	
	xml version="1.0" encoding="UTF-8"?	
	<resource-lists< th=""></resource-lists<>	
	xmlns="urn:ietf:params:xml:ns:resource-lists"	
	xmlns:cc="urn:ietf:params:xml:ns:copycontrol"	
	>	
	<list></list>	
	<entry <br="" cc:copycontrol="to" uri="sip:PoC-UserD@networkD.com">cc:anonymize="false"/&gt;</entry>	
	<pre><entry cc:copycontrol="to" cc:count="2" uri="sip:anonymous@anonymous.invalid"></entry></pre>	

# 6. SIP INVITE request (from SIP/IP Core B to PoC Client B)

SIP/IP Core B forwards the SIP INVITE request to PoC Client B.

<b>Request-URI</b>	sip:PoC-UserB@networkB.net	
SIP HEADERS		
Accept-Contact:	*;+g.poc.talkburst; require;explicit	
User-Agent:	PoC-serv/OMA2.0	
Privacy:	id	
Contact:	<sip:poc-sessionabcdef@poc_serverb.networkb.net;session=adhoc>; +g.poc.talkburst;isfocus;+g.poc.discretemedia</sip:poc-sessionabcdef@poc_serverb.networkb.net;session=adhoc>	
Supported:	norefersub,timer	
Session-Expires:	1800	
Answer-Mode:	Auto	
Allow:	INVITE,ACK,CANCEL,BYE,PRACK,UPDATE,REFER,MESSAGE,OPTIONS	
Subject:	Let's talk	
Alert-Info:	<http: poc-<br="" publicweb.networkb.net="" users="">UserA@networkA.net/myFavouriteRingingTone.wav&gt;</http:>	
Call-Info:	<http: poc-<="" publicweb.networkb.net="" th="" users=""></http:>	

UserA@networkA.net/myOwnPicture.jpg>;purpose=icon

<b>Reject-Contact:</b>	sip.automata;sip.actor=msg-taker;require;explicit
Reject-Contact:	sip.automata;sip.actor=principal;sip.description="poc recording device";require;explicit

# **SDP PARAMETERS**

c=	IN IP6 60333::ddd: ccc:aaa:bbb
a=	poc-qoe:professional
m=	audio 63776 RTP/AVP 98
a=	rtpmap:98 EVRC/8000
a=	rtcp:63090
i=	speech
a=	label:al
m=	Application 60000 udp TBCP
a=	<pre>fmtp:TBCP queuing=1; tb_priority=2; timestamp=1;multimedia=1;local_grant=1</pre>
a=	floorid:0 mstrm:al ak
m=	video 47566 RTP/AVP 99
a=	rtpmap:99 MP4V-ES
a=	label:ak
a=	a=upcc:0
m=	message 44321 TCP/MSRP *
a=	accept-types:message/cpim application/vnd.oma.poc.final-report+xml application/vnd.oma.poc.detailed-progress-report+xml application/vnd.oma.poc.optimized-progress-report+xml
a=	accept-wrapped-types:text/plain
a=	path:msrp://[60333::ddd: ccc:aaa:bbb]:44321/gsgsdfg4;tcp
a=	max-size:100000000

# Included media content

<b>Content-Type:</b>	text/directory;profile="vcard";charset=UTF-8	
	begin:vcard	
	fn:John P. Smith	

	n:Smith;John;Peter;Dr.;MBA	
	EMAIL:TYPE=internet:POC-UserB@networkA.net	
	version:3.0	
	end:vcard	
Invited parties identity information		
Content-Disposition:	recipient-list-history;handling="optional"	
Content-Type:	application/resource-lists+xml	
	xml version="1.0" encoding="UTF-8"?	
<resource-lists< th=""></resource-lists<>		
	xmlns="urn:ietf:params:xml:ns:resource-lists" xmlns:cc="urn:ietf:params:xml:ns:copycontrol" >	
	<list></list>	
	<pre><entry cc:anonymize="false" cc:copycontrol="to" uri="sip:PoC-UserD@networkD.com"></entry></pre>	
	<pre><entry cc:copycontrol="to" cc:count="2" uri="sip:anonymous@anonymous.invalid"></entry></pre>	
SID 102 UG' D		

# 7. SIP 183 "Session Progress" response (from PoC Server B to SIP/IP Core B)

PoC Server B sends a SIP 183 "Session Progress" response to SIP/IP Core B.

SIP HEADERS		
P-Asserted-Identity:	"PoC User B" <sip:poc-userb@networkb.net></sip:poc-userb@networkb.net>	
Privacy:	id	
Require:	100rel	
Server:	PoC-Serv/OMA2.0	
Contact:	$<\!$	
P-Answer-State:	Unconfirmed	
Allow:	INVITE,ACK,CANCEL,BYE,PRACK,UPDATE,	

## REFER, MESSAGE, OPTIONS

### 8. SIP 183 "Session Progress" response (from SIP/IP Core B to SIP/IP Core X)

SIP/IP Core B forwards the SIP 180 "Session Progress" response to SIP/IP Core X.

## SIP HEADERS

P-Asserted-Identity:	"PoC User B" <sip:poc-tuserb@networkb.net></sip:poc-tuserb@networkb.net>	
Privacy:	id	
Require:	100rel	
Server:	PoC-Serv/OMA2.0	
Contact:	<sip:poc-sessionabcdef@poc-serverb.networkb.net>; +g.poc.talkburst</sip:poc-sessionabcdef@poc-serverb.networkb.net>	
P-Answer-State:	Unconfirmed	
Allow:	INVITE,ACK,CANCEL,BYE,PRACK,UPDATE, REFER,MESSAGE, OPTIONS	

### 9. SIP 183 "Session Progress" response (from SIP/IP Core X to PoC Server X)

SIP/IP Core X forwards the SIP 183 "Session Progress" response to PoC Server X.

### SIP HEADERS

<b>P-Asserted-Identity:</b>	"PoC User B" <sip:poc-userb@networkb.net></sip:poc-userb@networkb.net>	
Privacy:	id	
Require:	100rel	
Server:	PoC-Serv/OMA2.0	
Contact:	<sip:poc-sessionabcdef@poc-serverb.networkb.net>; +g.poc.talkburst</sip:poc-sessionabcdef@poc-serverb.networkb.net>	
P-Answer-State:	Unconfirmed	
Allow:	INVITE,ACK,CANCEL,BYE,PRACK,UPDATE,REFER,MESSAGE, OPTIONS	

# 10. SIP PRACK request (from PoC Server X to SIP/IP Core X)

If PoC Server B requested SIP 183 "Session progress" response to be sent reliably, PoC Server X sends a SIP PRACK request to the SIP/IP Core X.

Request-URI sip:PoC-SessionABCDEF@PoC-ServerB.networkB.net

# 11. SIP PRACK request (from SIP/IP Core X to SIP/IP Core B)

SIP/IP Core X forwards the SIP PRACK request to SIP/IP Core B.

Request-URI sip:PoC-SessionABCDEF@PoC-ServerB.networkB.net

### 12. SIP PRACK request (from SIP/IP Core B to PoC Server B)

SIP/IP Core B forwards SIP PRACK request to PoC Server B.

Request-URI sip:PoC-SessionABCDEF@PoC-ServerB.networkB.net

#### 13. SIP 200 "OK" response to the SIP PRACK request (from PoC Server B to SIP/IP Core B)

PoC Server B sends a SIP 200 "OK" response to SIP/IP Core B.

## 14. SIP 200 "OK" response to the SIP PRACK request (from SIP/IP Core B to SIP/IP Core X)

SIP/IP Core B forwards the SIP 200 "OK" response to SIP/IP core X.

### 15. SIP 200 "OK" response to the SIP PRACK request (from SIP/IP Core X to PoC Server X)

SIP/IP Core X forwards the SIP 200 "OK" response to PoC Server X.

#### 16. SIP 200 "OK" response to the SIP INVITE request (from PoC Client B to SIP/IP Core B)

PoC Client B sends a SIP 200 "OK" response to SIP/IP Core B. PoC User B is not allowed to use Professional QoE Profile because he is subscribed to Premium QoE Profile.

### SIP HEADERS

<b>P-Preferred-Identity:</b>	"PoC User B" <sip:poc-clientb.networkb.net></sip:poc-clientb.networkb.net>	
Privacy:	id	
Server:	PoC-client/OMA2.0 Acme-Talk5000/v1.01	
Contact:	<sip:poc-clientb.networkb.net &gt;;+g.poc.talkburst;+g.poc.fdcfo;+g.poc.discretemedia</sip:poc-clientb.networkb.net 	
Require:	timer	
Session-Expires:	1800;refresher=uas	
Allow:	INVITE,ACK,CANCEL,BYE,REFER,MESSAGE,OPTIONS	

c=	IN IP6 75555::eee:aaa:fff:bbb
a=	poc-qoe:premium
m=	audio 75575 RTP/AVP 98
a=	rtpmap:98 EVRC/8000

rtcp:75000
speech
label:bl
AS:25.4
application 75590 udp TBCP
<pre>fmtp:TBCP queuing=1; tb_priority=2;timestamp=1;multimedia=1;local_grant=1</pre>
floorid:0 mstrm:bl bk
video 47888 RTP/AVP 99
rtpmap:99 MP4V-ES
label:bk
a=upcc:0
message 22335 TCP/MSRP *
accept-types:message/cpim application/vnd.oma.poc.final-report+xml application/vnd.oma.poc.detailed-progress-report+xml application/vnd.oma.poc.optimized-progress-report+xml
accept-wrapped-types:text/plain
path:msrp://[75555::eee:aaa:fff:bbb]:22335/45yzxcasd;tcp
max-size:20000

### 17. SIP 200 "OK" response to the SIP INVITE request (from SIP/IP Core B to PoC Server B)

SIP/IP Core B forwards the SIP 200 "OK" response to PoC Server B.

#### SIP HEADERS

P-Asserted-Identity:	<sip:poc-userb@networkb.net></sip:poc-userb@networkb.net>
Privacy:	id
Server:	PoC-client/OMA2.0 Acme-Talk5000/v1.01
Contact:	<sip:poc-clientb.networkb.net &gt;;+g.poc.talkburst;+g.poc.fdcfo;+g.poc.discretemedia</sip:poc-clientb.networkb.net 
Require:	timer
Session-Expires:	1800;refresher=uas
Allow:	INVITE,ACK,CANCEL,BYE,REFER,MESSAGE,OPTIONS
Accept-Language:	en

c=	IN IP6 75555::eee:aaa:fff:bbb
a=	poc-qoe:premium
m=	audio 75575 RTP/AVP 98
a=	rtpmap:98 EVRC/8000
a=	rtcp:75000
i=	speech
a=	label:bl
b=	AS:25.4
m=	application 75590 udp TBCP
a=	<pre>fmtp:TBCP queuing=1; tb_priority=2;timestamp=1;multimedia=1;local_grant=1</pre>
a=	floorid:0 mstrm:bl bk
m=	video 47888 RTP/AVP 99
a=	rtpmap:99 MP4V-ES
a=	label:bk
a=	a=upcc:0
m=	message 22335 TCP/MSRP *
a=	accept-types:message/cpim application/vnd.oma.poc.final-report+xml application/vnd.oma.poc.detailed-progress-report+xml application/vnd.oma.poc.optimized-progress-report+xml
a=	accept-wrapped-types:text/plain
a=	path:msrp://[75555::eee:aaa:fff:bbb]:22335/45yzxcasd;tcp
a=	max-size:20000

# 18. SIP 200 "OK" response to the SIP INVITE request (from PoC Server B to SIP/IP Core B)

PoC Server B sends a SIP 200 "OK" response to SIP/IP Core B.

SIP HEADERS	
P-Asserted-Identity:	"PoC User B" <sip:poc-userb@networkb.net></sip:poc-userb@networkb.net>
Privacy:	id
Require:	timer
Session-Expires:	1800;refresher=uas
Server:	PoC-Serv/OMA2.0
Contact:	<sip:poc-sessionabcdef@poc- ServerB.networkB.net;b2bua&gt;;+g.poc.talkburst;+g.poc.fdcfo;+g.poc.discretemedia</sip:poc-sessionabcdef@poc- 

en

Accept-Language:

#### **SDP PARAMETERS**

c=	IN IP6 99055::fff:aaa:eee:bbb
a=	poc-qoe:premium
m=	audio 59006 RTP/AVP 98
a=	rtpmap:98 EVRC/8000
a=	rtcp:50000
i=	speech
b=	AS:25.4
a=	label:uu
a=	a=upcc:0
m=	application 50000 udp TBCP
a=	<pre>fmtp:TBCP queuing=1; tb_priority=2;timestamp=1;multimedia=1;local_grant=1</pre>
a=	floorid:0 mstrm:uu vv
m=	video 17566 RTP/AVP 99
a=	rtpmap:99 MP4V-ES
b=	AS:75
a=	label:vv
a=	a=upcc:0
m=	message 43821 TCP/MSRP *
a=	accept-types:message/cpim application/vnd.oma.poc.final-report+xml application/vnd.oma.poc.detailed-progress-report+xml application/vnd.oma.poc.optimized-progress-report+xml
a=	accept-wrapped-types:text/plain
a=	path:msrp://[99055::fff:aaa:eee:bbb]:43821/xk83a45;tcp
a=	max-size:10000

# 19. SIP 200 "OK" response to the SIP INVITE request (from SIP/IP Core B to SIP/IP Core X)

SIP/IP Core B forwards the SIP 200 "OK" response to SIP/IP Core X.

#### SIP HEADERS

P-Asserted-Identity: "PoC User B" <sip:PoC-UserB@networkB.net>

Privacy:	id
Require:	timer
Session-Expires:	1800;refresher=uas
Server:	PoC-Serv/OMA2.0
Contact:	<sip:poc-sessionabcdef@poc- ServerB.networkB.net;b2bua&gt;;+g.poc.talkburst;+g.poc.fdcfo;+g.poc.discretemedia</sip:poc-sessionabcdef@poc- 
Accept-Language:	en

c=	IN IP6 99055::fff:aaa:eee:bbb
a=	poc-qoe:premium
m=	audio 59006 RTP/AVP 98
a=	rtpmap:98 EVRC/8000
a=	rtcp:50000
i=	speech
b=	AS:25.4
a=	label:uu
a=	a=upcc:0
m=	application 50000 udp TBCP
a=	<pre>fmtp:TBCP queuing=1; tb_priority=2;timestamp=1;multimedia=1;local_grant=1</pre>
a=	floorid:0 mstrm:uu vv
m=	video 17566 RTP/AVP 99
a=	rtpmap:99 MP4V-ES
b=	AS:75
a=	label:vv
a=	a=upcc:0
m=	message 43821 TCP/MSRP *
a=	accept-types:message/cpim application/vnd.oma.poc.final-report+xml application/vnd.oma.poc.detailed-progress-report+xml application/vnd.oma.poc.optimized-progress-report+xml
a=	accept-wrapped-types:text/plain
a=	path:msrp://[99055::fff:aaa:eee:bbb]:43821/xk83a45;tcp
a=	max-size:10000

# 20. SIP 200 "OK" response to the SIP INVITE request (from SIP/IP Core X to PoC Server X)

SIP/IP Core X forwards the SIP 200 "OK" response to PoC Server X.

### SIP HEADERS

P-Asserted-Identity:	"PoC User B" <sip:poc-userb@networkb.net></sip:poc-userb@networkb.net>
Privacy:	id
Require:	timer
Session-Expires:	1800;refresher=uas
Server:	PoC-Serv/OMA2.0
Contact:	<sip:poc-sessionabcdef@poc- ServerB.networkB.net;b2bua&gt;;+g.poc.talkburst;+g.poc.fdcfo;+g.poc.discretemedia</sip:poc-sessionabcdef@poc- 

c=	IN IP6 99055::fff:aaa:eee:bbb
a=	poc-qoe:premium
m=	audio 59006 RTP/AVP 98
a=	rtpmap:98 EVRC/8000
a=	rtcp:50000
i=	speech
b=	AS:25.4
a=	label:uu
a=	a=upcc:0
m=	application 50000 udp TBCP
a=	<pre>fmtp:TBCP queuing=1; tb_priority=2;timestamp=1;multimedia=1;local_grant=1</pre>
a=	floorid:0 mstrm:uu vv
m=	video 17566 RTP/AVP 99
a=	rtpmap:99 MP4V-ES
b=	AS:75
a=	label:vv
a=	a=upcc:0
m=	message 43821 TCP/MSRP *
a=	accept-types:message/cpim application/vnd.oma.poc.final-report+xml application/vnd.oma.poc.detailed-progress-report+xml application/vnd.oma.poc.optimized-progress-report+xml

a=	accept-wrapped-types:text/plain
a=	path:msrp://[99055::fff:aaa:eee:bbb]:43821/xk83a45;tcp
a=	max-size:10000

### A. MBCP Media Burst Taken message (from the PoC Server X to the PoC Server B).

The MBCP Media Burst Taken message is sent to inform the PoC Client B that another PoC Client has been granted to send a Media Burst. The message contains the identity of PoC User at the granted PoC Client.

### B. MBCP Media Burst Taken message (from the PoC Server B to the PoC Client B).

The MBCP Media Burst Taken message is sent to inform the PoC Client B that another PoC Client has been granted to send a Media Burst. The message contains the identity of PoC User at the granted PoC Client.

### 21. SIP ACK request (from PoC Server X to SIP/IP Core X)

PoC Server X sends a SIP ACK request to SIP/IP Core X.

# 22. SIP ACK request (from SIP/IP Core X to SIP/IP Core B)

SIP/IP Core X forwards the SIP ACK request to SIP/IP Core B.

# 23. SIP ACK request (from SIP/IP Core B to PoC Server B)

SIP/IP Core B forwards the SIP ACK request to PoC Server B.

### 24. SIP ACK request (from PoC Server B to SIP/IP Core B)

PoC Server B sends a SIP ACK request to SIP/IP Core B.

# 25. SIP ACK request (from SIP/IP Core B to PoC Client B)

SIP/IP Core B forwards the SIP ACK request to PoC Client B.

# F.6 Rejoin a Pre-arranged PoC Group Session

# F.6.1 Using on-demand signaling

The signaling flow is valid for rejoining a Pre-arranged PoC Group Session.

Prerequisites for the signaling flow are that the PoC Client has previously been a Participant in the Pre-arranged PoC Group Session and that the Pre-arranged PoC Group Session is still ongoing.

QoE Profile assigned to the Pre-arranged PoC Group Session is Premium QoE Profile. PoC Client A requests Premium as Local QoE Profile.

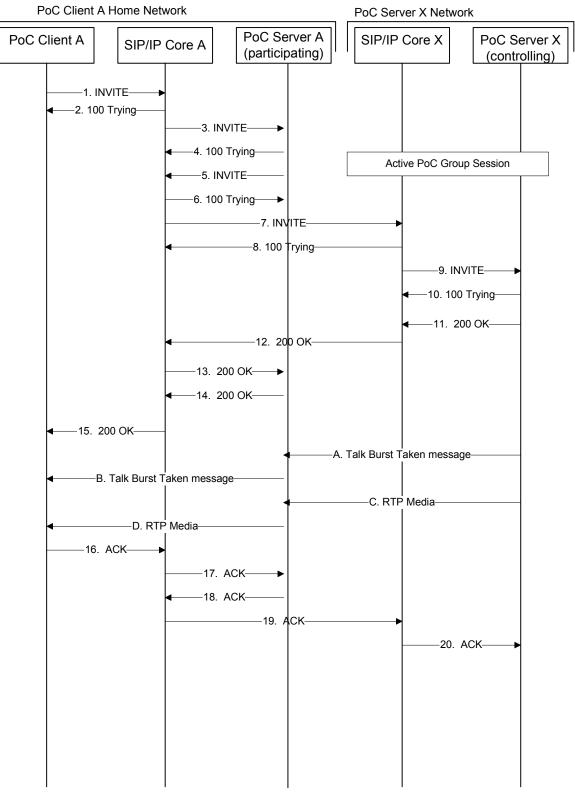


Figure 12: Rejoin a Pre-arranged PoC Group Session

The steps of the flows are as follows:

1. SIP INVITE request (from PoC Client A to SIP/IP Core A)

The PoC Client receives a request from a PoC User to rejoin a Pre-arranged PoC Group Session and sends a SIP INVITE request to the SIP/IP Core A. The SIP INVITE request includes the PoC Session Identity in the Request-URI.

<b>Request-URI</b>	sip:PoC-SessionABCDEF@PoC-ServerA.networkA.net; session=prearranged
SIP HEADERS	
P-Preferred-Identity:	"PoC User A" <sip:poc-usera@networka.net></sip:poc-usera@networka.net>
Accept-Contact:	*;+g.poc.talkburst; require;explicit
User-Agent:	PoC-client/OMA2.0 Acme-Talk5000/v1.01
Privacy:	id
Contact:	<sip:poc-clienta@networka.net>;+g.poc.talkburst</sip:poc-clienta@networka.net>
Supported:	timer
Session-Expires:	1800;refresher=uac
Allow:	INVITE,ACK,CANCEL,BYE,REFER,MESSAGE,SUBSCRIBE, NOTIFY,PUBLISH,OPTIONS

## **SDP PARAMETERS**

c=	IN IP6 5555::aaa:bbb:ccc:ddd
a=	poc-qoe:premium
m=	audio 3456 RTP/AVP 97
a=	Rtpmap:97 AMR
a=	rtcp:5560
m=	application 2000 udp TBCP
a=	<pre>fmtp:TBCP queuing=1; tb_priority=2; timestamp=1</pre>

# 2. SIP 100 "Trying" response (from SIP/IP Core A to PoC Client A)

The SIP/IP Core A sends a SIP 100 "Trying" response to the PoC Client A.

#### 3. SIP INVITE request (from SIP/IP Core A to PoC Server A)

The SIP/IP Core A sends the SIP INVITE request to the PoC Server A.

Request-URI sip:PoC-SessionABCDEF@PoC-ServerA.networkA.net;session=prearranged

#### SIP HEADERS

P-Asserted-Identity:	"PoC User A" <sip:poc-usera@networka.net></sip:poc-usera@networka.net>
Accept-Contact:	*;+g.poc.talkburst; require;explicit
User-Agent:	PoC-client/OMA2.0 Acme-Talk5000/v1.01
Privacy:	id
Contact:	<sip:poc-clienta@networka.net>;+g.poc.talkburst</sip:poc-clienta@networka.net>
Supported:	timer
Session-Expires:	1800;refresher=uac
Allow:	INVITE,ACK,CANCEL,BYE,REFER,MESSAGE,SUBSCRIBE, NOTIFY,PUBLISH,OPTIONS

c=	IN IP6 5555::aaa:bbb:ccc:ddd
a=	poc-qoe:premium
m=	audio 3456 RTP/AVP 97
a=	Rtpmap:97 AMR
a=	rtcp:5560
m=	application 2000 udp TBCP
a=	<pre>fmtp:TBCP queuing=1; tb_priority=2; timestamp=1</pre>

# 4. SIP 100 "Trying" response (from PoC Server A to SIP/IP Core A)

The PoC Server A sends a SIP 100 "Trying" response to the SIP/IP Core A.

### 5. SIP INVITE request (from PoC Server A to SIP/IP Core A)

Using the PoC Session Identity the PoC Server A determines that the Pre-arranged PoC Group Session is owned by another PoC Server and sends the SIP INVITE request to the SIP/IP Core A. The SIP INVITE request includes the PoC Session Identity in the Request-URI.

Request-URI sip: PoC-SessionABCDEF@PoC-ServerX.networkX.net;session=prearranged

SIP HEADERS	
P-Asserted-Identity:	"PoC User A" <sip:poc-usera@networka.net></sip:poc-usera@networka.net>
Accept-Contact:	*;+g.poc.talkburst; require;explicit
User-Agent:	PoC-serv/OMA2.0
Privacy:	id

Contact:	<sip:poc-sessionabcdef@poc-servera.networka.net>;+g.poc.talkburst</sip:poc-sessionabcdef@poc-servera.networka.net>
Supported:	timer
Session-Expires:	1800;refresher=uac
Allow:	INVITE,ACK,CANCEL,BYE,REFER,MESSAGE,SUBSCRIBE, NOTIFY,PUBLISH,OPTIONS

<b>c</b> =	IN IP6 50555::ccc:ddd:aaa:bbb
a=	poc-qoe:premium
m=	audio 53456 RTP/AVP 97 98
a=	Rtpmap:97 AMR
a=	Rtpmap:98 EVRC/8000
a=	rtcp:53080
m=	Application 50000 udp TBCP
a=	<pre>fmtp:TBCP queuing=1; tb_priority=2; timestamp=1</pre>

# 6. SIP 100 "Trying" response (from SIP/IP Core A to PoC Server A)

The SIP/IP Core A sends a SIP 100 "Trying" response to the PoC Server A.

# 7. SIP INVITE request (from SIP/IP Core A to SIP/IP Core X)

Based on the PoC Session Identity in the Request-URI the SIP/IP Core A sends the SIP INVITE request to the SIP/IP Core X.

Request-URI sip: PoC-SessionABCDEF@PoC-ServerX.networkX.net;session=prearranged

### SIP HEADERS

P-Asserted-Identity:	"PoC User A" <sip:poc-usera@networka.net></sip:poc-usera@networka.net>
Accept-Contact:	*;+g.poc.talkburst; require;explicit
User-Agent:	PoC-serv/OMA2.0
Privacy:	id
Contact:	<sip: poc-sessionabcdef@poc-servera.networka.net="">;+g.poc.talkburst</sip:>
Supported:	timer
Session-Expires:	1800;refresher=uac
Allow:	INVITE,ACK,CANCEL,BYE,REFER,MESSAGE,SUBSCRIBE, NOTIFY,PUBLISH,OPTIONS

<b>c</b> =	IN IP6 50555::ccc:ddd:aaa:bbb
a=	poc-qoe:premium
m=	audio 53456 RTP/AVP 97 98
a=	Rtpmap:97 AMR
a=	Rtpmap:98 EVRC/8000
a=	rtcp:53080
m=	Application 50000 udp TBCP
a=	<pre>fmtp:TBCP queuing=1; tb_priority=2; timestamp=1</pre>

# 8. SIP 100 "Trying" response (from SIP/IP Core X to SIP/IP Core A)

The SIP/IP Core X sends a SIP 100 "Trying" response to the SIP/IP Core A.

# 9. SIP INVITE request (from SIP/IP Core X to PoC Server X)

The SIP/IP Core X sends the SIP INVITE request to the PoC Server X.

### SIP HEADERS

<b>P-Asserted-Identity:</b>	"PoC User A" <sip:poc-usera@networka.net></sip:poc-usera@networka.net>
Accept-Contact:	*;+g.poc.talkburst; require;explicit
User-Agent:	PoC-serv/OMA2.0
Privacy:	id
Contact:	$<\!$
Supported:	timer
Session-Expires:	1800;refresher=uac
Allow:	INVITE,ACK,CANCEL,BYE,REFER,MESSAGE,SUBSCRIBE, NOTIFY,PUBLISH,OPTIONS

<b>c</b> =	IN IP6 50555::ccc:ddd:aaa:bbb
a=	poc-qoe:premium
m=	audio 53456 RTP/AVP 97 98

a=	Rtpmap:97 AMR
a=	Rtpmap:98 EVRC/8000
a=	rtcp:53080
m=	Application 50000 udp TBCP
a=	<pre>fmtp:TBCP queuing=1; tb_priority=2; timestamp=1</pre>

# 10. SIP 100 "Trying" response (from PoC Server X to SIP/IP Core X)

The PoC Server X sends the SIP 100 "Trying" response to the SIP/IP Core X.

# 11. SIP 200 "OK" response (from PoC Server X to SIP/IP Core X)

The PoC Server X authorizes the PoC Client A to rejoin to the Pre-arranged PoC Group Session and sends the SIP 200 "OK" response to the SIP/IP Core X.

#### SIP HEADERS

P-Asserted-Identity:	"OMA Golf Buddies" <sip:oma-golf-buddies @networkX.net;session=prearranged&gt;</sip:oma-golf-buddies 
Contact:	<sip:poc-sessionabcdef%poc-sessionabcdef@poc- ServerX.net%@networkX.net;session=prearranged&gt;;+g.poc.talkburst;isfocus</sip:poc-sessionabcdef%poc-sessionabcdef@poc- 
Server:	PoC-serv/OMA2.0
Require:	timer
Session-Expires:	1800;refresher=uac
Allow:	INVITE,ACK,CANCEL,BYE,PRACK, UPDATE, REFER,MESSAGE,SUBSCRIBE, NOTIFY,PUBLISH,OPTIONS
Supported:	norefersub

#### **SDP PARAMETERS**

c=	IN IP6 96666::eee: aaa:bbb:fff
a=	poc-qoe:premium
m=	audio 96525 RTP/AVP 98
a=	Rtpmap:98 EVRC/8000
a=	rtep:96000
m=	application 96000 udp TBCP
a=	<pre>fmtp:TBCP queuing=1; tb_priority=2; timestamp=1</pre>

### 12. SIP 200 "OK" response (from SIP/IP Core X to SIP/IP Core A)

The SIP/IP Core X sends the SIP 200 "OK" response to the SIP/IP Core A.

P-Asserted-Identity:	"OMA Golf Buddies" <sip:oma-golf-buddies @networkX.net;session=prearranged&gt;</sip:oma-golf-buddies 
Contact	<sip: poc-sessionabcdef@poc-<br="">ServerX.networkX.net;session=prearranged&gt;;+g.poc.talkburst;isfocus</sip:>
Server:	PoC-serv/OMA2.0
Require:	timer
Session-Expires:	1800;refresher=uac
Allow:	INVITE,ACK,CANCEL,BYE,PRACK, UPDATE, REFER,MESSAGE,SUBSCRIBE, NOTIFY,PUBLISH,OPTIONS
Supported:	norefersub

# **SDP PARAMETERS**

c=	IN IP6 96666::eee: aaa:bbb:fff
a=	poc-qoe:premium
m=	audio 96525 RTP/AVP 98
a=	Rtpmap:98 EVRC/8000
a=	rtcp:96000
m=	application 96000 udp TBCP
a=	<pre>fmtp:TBCP queuing=1; tb_priority=2; timestamp=1</pre>

### 13. SIP 200 "OK" response (from SIP/IP Core A to PoC Server A)

The SIP/IP Core A sends the SIP 200 "OK" response to the PoC Server A.

SIP HEADERS	
P-Asserted-Identity:	"OMA Golf Buddies" <sip:oma-golf-buddies @networkX.net;session=prearranged&gt;</sip:oma-golf-buddies 
Contact	<sip: poc-sessionabcdef@poc-<br="">ServerX.networkX.net;session=prearranged&gt;;+g.poc.talkburst;isfocus</sip:>
Server:	PoC-serv/OMA2.0
Require:	timer
Session-Expires:	1800;refresher=uac
Allow:	INVITE,ACK,CANCEL,BYE,PRACK, UPDATE, REFER,MESSAGE,SUBSCRIBE, NOTIFY,PUBLISH,OPTIONS

Supported:

norefersub

# **SDP PARAMETERS**

c=	IN IP6 96666::eee: aaa:bbb:fff
a=	poc-qoe:premium
m=	audio 96525 RTP/AVP 98
a=	Rtpmap:98 EVRC/8000
a=	rtcp:96000
m=	application 96000 udp TBCP
a=	<pre>fmtp:TBCP queuing=1; tb_priority=2; timestamp=1</pre>

# 14. SIP 200 "OK" response (from PoC Server A to SIP/IP Core A)

The PoC Server A sends the SIP 200 "OK" response to SIP/IP Core A.

# SIP HEADERS

P-Asserted-Identity:	"OMA Golf Buddies" <sip:oma-golf-buddies @networkX.net;session=prearranged&gt;</sip:oma-golf-buddies 
Contact	<sip:poc-sessionabcdef@poc- ServerA.networkA.net;session=prearranged&gt;;+g.poc.talkburst</sip:poc-sessionabcdef@poc- 
Server:	PoC-serv/OMA2.0
Require:	timer
Session-Expires:	1800;refresher=uac
Allow:	INVITE,ACK,CANCEL,BYE,PRACK, UPDATE, REFER,MESSAGE,SUBSCRIBE, NOTIFY,PUBLISH,OPTIONS
Supported:	norefersub

c=	IN IP6 57777::eee:fff:aaa:bbb
a=	poc-qoe:premium
m=	audio 57787 RTP/AVP 98
a=	Rtpmap:98 EVRC/8000
a=	rtcp:57000
m=	application 57790 udp TBCP
a=	<pre>fmtp:TBCP queuing=1; tb_priority=2; timestamp=1</pre>

### 15. SIP 200 "OK" response (from SIP/IP Core A to PoC Client A)

The SIP/IP Core A sends the SIP 200 "OK" response to the PoC Client A.

### SIP HEADERS

P-Asserted-Identity:	"OMA Golf Buddies" <sip:oma-golf-buddies @networkX.net;session=prearranged&gt;</sip:oma-golf-buddies 
Contact	<sip:poc-sessionabcdef@poc- ServerA.networkA.net;session=prearranged&gt;;+g.poc.talkburst</sip:poc-sessionabcdef@poc- 
Server:	PoC-serv/OMA2.0
Require:	timer
Session-Expires:	1800;refresher=uac
Allow:	INVITE,ACK,CANCEL,BYE,PRACK, UPDATE, REFER,MESSAGE,SUBSCRIBE, NOTIFY,PUBLISH,OPTIONS
Supported:	norefersub

#### **SDP PARAMETERS**

c=	IN IP6 57777::eee:fff:aaa:bbb
a=	poc-qoe:premium
m=	audio 57787 RTP/AVP 98
a=	Rtpmap:98 EVRC/8000
a=	rtcp:57000
m=	application 57790 udp TBCP
a=	<pre>fmtp:TBCP queuing=1; tb_priority=2; timestamp=1</pre>

# A. TBCP Talk Burst Taken message (from PoC Server X to PoC Server A)

The PoC Server X sends a TBCP Talk Burst Taken message to the PoC Server A. TB Taken is sent only in the case that another PoC Client has permission to speak.

#### B. TBCP Talk Burst Taken message (from PoC Server A to PoC Client A)

The PoC Server A sends the TBCP Talk Burst Taken message to the PoC Client A.

### C. RTP Media from PoC Server X to PoC Server A

The PoC Server A sends the RTP Media to the PoC Server A.

# D. RTP Media from PoC Server A to PoC Client A

The PoC Server A sends the RTP Media to the PoC Client X.

# 16. SIP ACK request (PoC Client A to SIP/IP Core A)

The PoC Client A acknowledges the SIP 200 "OK" response with a SIP ACK request sent to the SIP/IP Core A.

## 17. SIP ACK request (SIP/IP Core A to PoC Server A)

The SIP/IP Core A forwards the SIP ACK request to the PoC Server A.

#### 18. SIP ACK request (PoC Server A to SIP/IP Core A)

The PoC Server A forwards the SIP ACK request to the SIP/IP Core A.

## **19. SIP ACK request (SIP/IP Core A to SIP/IP Core X)**

The SIP/IP Core A forwards the SIP ACK request to the SIP/IP Core X.

#### 20. SIP ACK request (SIP/IP Core X to PoC Server X)

The SIP/IP Core X forwards the SIP ACK request to the PoC Server X.

# F.7 Joining a Chat PoC Group Session

## F.7.1 Using on-demand signaling

This subclause describes the successful joining to an ongoing Chat PoC Group PoC Session using On-demand signaling.

NOTE: The signaling flow is valid for joining a Chat PoC Group Session.

Figure 13: "Joining a Chat PoC Group Session" shows the signaling flow for the scenario:

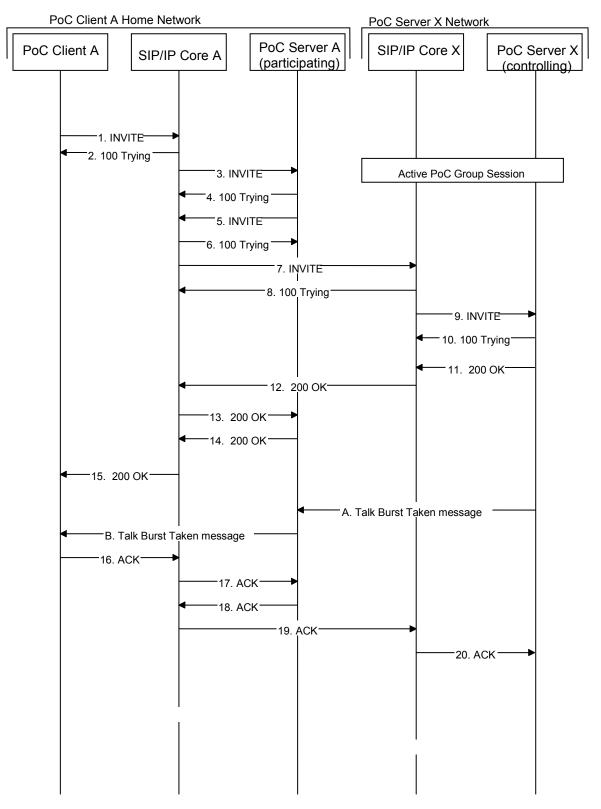


Figure 13: Joining a Chat PoC Group Session.

The steps of the flows are as follows:

1. SIP INVITE request (from PoC Client A to SIP/IP Core A)

The PoC Client receives a request from the PoC User to join a Chat Group PoC Session and sends a SIP INVITE request to the SIP/IP Core A. The SIP INVITE request includes the Chat PoC Group Identity in the Request-URI.

Request-URI	sip:OMA-Golf-buddies@networkX.net;session=chat	
SIP HEADERS		
SIP HEADERS		
P-Preferred-Identity:	"PoC User A" <sip:poc-usera@networka.net></sip:poc-usera@networka.net>	
Accept-Contact:	*;+g.poc.talkburst; require;explicit	
User-Agent:	PoC-client/OMA2.0 Acme-Talk5000/v1.01	
Privacy:	id	
Contact:	<sip:poc-clienta.networka.net>;+g.poc.talkburst</sip:poc-clienta.networka.net>	
Supported:	timer	
Session-Expires:	1800;refresher=uac	
Allow:	INVITE,ACK,CANCEL,BYE,REFER,MESSAGE,SUBSCRIBE, NOTIFY,PUBLISH,OPTIONS	

## **SDP PARAMETERS**

c=	IN IP6 5555::aaa:bbb:ccc:ddd
m=	audio 3456 RTP/AVP 97
a=	rtpmap:97 AMR
a=	rtcp:5560
m=	application 2000 udp TBCP
a=	<pre>fmtp:TBCP queuing=1; tb_priority=2; timestamp=1</pre>

## 2. SIP 100 "Trying" response (from SIP/IP Core A to PoC Client A)

The SIP/IP Core A sends a SIP 100 "Trying" response to the PoC Client A.

## 3. SIP INVITE request (from SIP/IP Core A to PoC Server A)

The SIP/IP Core A sends the SIP INVITE request to the PoC Server A.

Request-URI sip:OMA-Golf-buddies@networkX.net;session=chat

#### SIP HEADERS

P-Asserted-Identity: "PoC User A" <sip:PoC-UserA@networkA.net>

Accept-Contact:	*;+g.poc.talkburst; require;explicit
User-Agent:	PoC-client/OMA2.0 Acme-Talk5000/v1.01
Privacy:	id
Contact:	<sip:poc-clienta networka.net="">;+g.poc.talkburst</sip:poc-clienta>
Supported:	timer
Session-Expires:	1800;refresher=uac
Allow:	INVITE,ACK,CANCEL,BYE,REFER,MESSAGE,SUBSCRIBE, NOTIFY,PUBLISH,OPTIONS

### **SDP PARAMETERS**

c=	IN IP6 5555::aaa:bbb:ccc:ddd
m=	audio 3456 RTP/AVP 97
a=	rtpmap:97 AMR
a=	rtcp:5560
m=	application 2000 udp TBCP
a=	<pre>fmtp:TBCP queuing=1; tb_priority=2; timestamp=1</pre>

## 4. SIP 100 "Trying" response (from PoC Server A to SIP/IP Core A)

The PoC Server A sends a SIP 100 "Trying" response to the SIP/IP Core A.

## 5. SIP INVITE request (from PoC Server A to SIP/IP Core A)

Using the PoC Group Identity the PoC Server A determines that the Chat PoC Group is owned by another PoC Server and sends the SIP INVITE request to the SIP/IP Core A. The SIP INVITE request includes the Chat PoC Group Identity in the Request-URI.

Request-URI	sip:OMA-Golf-buddies@networkX.net;session=chat	
SIP HEADERS		
P-Asserted-Identity:	"PoC User A" <sip:poc-usera@networka.net></sip:poc-usera@networka.net>	
Accept-Contact:	*;+g.poc.talkburst; require;explicit	
User-Agent:	PoC-serv/OMA2.0	
Privacy:	id	
Contact:	<sip:poc-sessionabcdef@poc-servera.networka.net>;+g.poc.talkburst</sip:poc-sessionabcdef@poc-servera.networka.net>	
Supported:	timer	

Session-Expires:	1800;refresher=uac
Allow:	INVITE,ACK,CANCEL,BYE,REFER,MESSAGE,SUBSCRIBE, NOTIFY,PUBLISH,OPTIONS

#### **SDP PARAMETERS**

c=	IN IP6 50555::ccc:ddd:aaa:bbb
m=	audio 53456 RTP/AVP 97 98
a=	rtpmap:97 AMR
a=	rtpmap:98 EVRC/8000
a=	rtcp:53080
m=	Application 50000 udp TBCP
a=	<pre>fmtp:TBCP queuing=1; tb_priority=2; timestamp=1</pre>

## 6. SIP 100 "Trying" response (from SIP/IP Core A to PoC Server A)

The SIP/IP Core A sends a SIP 100 "Trying" response to the PoC Server A.

## 7. SIP INVITE request (from SIP/IP Core A to SIP/IP Core X)

Based on the Chat PoC Group Identity in the Request-URI the SIP/IP Core A sends the SIP INVITE request to the SIP/IP Core X.

Request-URI	sip:OMA-Golf-	buddies@network2	X.net;session=chat
-------------	---------------	------------------	--------------------

P-Asserted-Identity:	"PoC User A" <sip:poc-usera@networka.net></sip:poc-usera@networka.net>
Accept-Contact:	*;+g.poc.talkburst; require;explicit
User-Agent:	PoC-serv/OMA2.0
Privacy:	id
Contact:	$<\!$
Supported:	timer
Session-Expires:	1800;refresher=uac
Allow:	INVITE,ACK,CANCEL,BYE,REFER,MESSAGE,SUBSCRIBE, NOTIFY,PUBLISH,OPTIONS

#### **SDP PARAMETERS**

#### c=

IN IP6 50555::ccc:ddd:aaa:bbb

m=	audio 53456 RTP/AVP 97 98
a=	rtpmap:97 AMR
a=	rtpmap:98 EVRC/8000
a=	rtcp:53080
m=	Application 50000 udp TBCP
a=	<pre>fmtp:TBCP queuing=1; tb_priority=2; timestamp=1</pre>

## 8. SIP 100 "Trying" response (from SIP/IP Core X to SIP/IP Core A)

The SIP/IP Core X sends a SIP 100 "Trying" response to the SIP/IP Core A.

### 9. SIP INVITE request (from SIP/IP Core X to PoC Server X)

The SIP/IP Core X sends the SIP INVITE request to the PoC Server X.

Request-URI sip:OMA-Golf-buddies@networkX.net;session=chat

## SIP HEADERS

<b>P-Asserted-Identity:</b>	"PoC User A" <sip:poc-usera@networka.net></sip:poc-usera@networka.net>
Accept-Contact:	*;+g.poc.talkburst; require;explicit
User-Agent:	PoC-serv/OMA2.0
Privacy:	id
Contact:	$<\!$
Supported:	timer
Session-Expires:	1800;refresher=uac
Allow:	INVITE,ACK,CANCEL,BYE,REFER,MESSAGE,SUBSCRIBE, NOTIFY,PUBLISH,OPTIONS

## **SDP PARAMETERS**

c=	IN IP6 50555::ccc:ddd:aaa:bbb
m=	audio 53456 RTP/AVP 97 98
a=	rtpmap:97 AMR
a=	rtpmap:98 EVRC/8000
a=	rtcp:53080
m=	Application 50000 udp TBCP
a=	<pre>fmtp:TBCP queuing=1; tb_priority=2; timestamp=1</pre>

### 10. SIP 100 "Trying" response (from PoC Server X to SIP/IP Core X)

The PoC Server X sends the SIP 100 "Trying" response to the SIP/IP Core X.

#### 11. SIP 200 "OK" response (from PoC Server X to SIP/IP Core X)

The PoC Server X authorizes the PoC Client A to rejoin to the Chat PoC Group Session and sends the SIP 200 "OK" response to the SIP/IP Core X.

#### SIP HEADERS

<b>P-Asserted-Identity:</b>	<sip:oma-golf-buddies@networkx.net;session=chat></sip:oma-golf-buddies@networkx.net;session=chat>
Contact	<sip:poc-sessionabcdef@poc- ServerX.networkX.net;session=chat&gt;;+g.poc.talkburst;isfocus</sip:poc-sessionabcdef@poc- 
Server:	PoC-serv/OMA2.0
Require:	timer
Session-Expires:	1800;refresher=uac
Allow:	INVITE,ACK,CANCEL,BYE,PRACK, UPDATE, REFER,MESSAGE,SUBSCRIBE, NOTIFY,PUBLISH,OPTIONS
Supported:	norefersub

## **SDP PARAMETERS**

c=	IN IP6 96666::eee: aaa:bbb:fff
m=	audio 96525 RTP/AVP 98
a=	rtpmap:98 EVRC/8000
a=	rtcp:96000
m=	application 96000 udp TBCP
a=	<pre>fmtp:TBCP queuing=1; tb_priority=2; timestamp=1</pre>

## 12. SIP 200 "OK" response (from SIP/IP Core X to SIP/IP Core A)

The SIP/IP Core X sends the SIP 200 "OK" response to the SIP/IP Core A.

## SIP HEADERS

P-Asserted-Identity:	<sip:oma-golf-buddies@networkx.net;session=chat></sip:oma-golf-buddies@networkx.net;session=chat>
Contact	<sip:poc-sessionabcdef@poc- ServerX.networkX.net;session=chat&gt;;+g.poc.talkburst;isfocus</sip:poc-sessionabcdef@poc- 
Server:	PoC-serv/OMA2.0
Require:	timer

Session-Expires:	1800;refresher=uac
Allow:	INVITE,ACK,CANCEL,BYE,PRACK, UPDATE, REFER,MESSAGE,SUBSCRIBE, NOTIFY,PUBLISH,OPTIONS
Supported:	norefersub

#### **SDP PARAMETERS**

c=	IN IP6 96666::eee: aaa:bbb:fff
m=	audio 96525 RTP/AVP 98
a=	rtpmap:98 EVRC/8000
a=	rtcp:96000
m=	application 96000 udp TBCP
a=	<pre>fmtp:TBCP queuing=1; tb_priority=2; timestamp=1</pre>

## 13. SIP 200 "OK" response (from SIP/IP Core A to PoC Server A)

The SIP/IP Core A sends the SIP 200 "OK" response to the PoC Server A.

## SIP HEADERS

<b>P-Asserted-Identity:</b>	<sip:oma-golf-buddies@networkx.net;session=chat></sip:oma-golf-buddies@networkx.net;session=chat>
Contact	<sip:poc-sessionabcdef@poc- ServerX.networkX.net;session=chat&gt;;+g.poc.talkburst;isfocus</sip:poc-sessionabcdef@poc- 
Server:	PoC-serv/OMA2.0
Require:	timer
Session-Expires:	1800;refresher=uac
Allow:	INVITE,ACK,CANCEL,BYE,PRACK, UPDATE, REFER,MESSAGE,SUBSCRIBE, NOTIFY,PUBLISH,OPTIONS
Supported:	norefersub

## **SDP PARAMETERS**

c=	IN IP6 96666::eee: aaa:bbb:fff
m=	audio 96525 RTP/AVP 98
a=	rtpmap:98 EVRC/8000
a=	rtcp:96000
m=	application 96000 udp TBCP
a=	<pre>fmtp:TBCP queuing=1; tb_priority=2; timestamp=1</pre>

## 14. SIP 200 "OK" response (from PoC Server A to SIP/IP Core A)

The PoC Server A sends the SIP 200 "OK" response to SIP/IP Core A.

## SIP HEADERS

P-Asserted-Identity:	<sip:oma-golf-buddies@networkx.net;session=chat></sip:oma-golf-buddies@networkx.net;session=chat>
Contact	<sip:poc-sessionabcdef@ poc-servera.networka.net<br="">;session=chat&gt;;+g.poc.talkburst</sip:poc-sessionabcdef@>
Server:	PoC-serv/OMA2.0
Require:	timer
Session-Expires:	1800;refresher=uac
Allow:	INVITE,ACK,CANCEL,BYE,PRACK, UPDATE, REFER,MESSAGE,SUBSCRIBE, NOTIFY,PUBLISH,OPTIONS
Supported:	norefersub

## **SDP PARAMETERS**

c=	IN IP6 57777::eee:fff:aaa:bbb
m=	audio 57787 RTP/AVP 98
a=	rtpmap:98 EVRC/8000
a=	rtcp:57000
m=	application 57790 udp TBCP
a=	<pre>fmtp:TBCP queuing=1; tb_priority=2; timestamp=1</pre>

## 15. SIP 200 "OK" response (from SIP/IP Core A to PoC Client A)

The SIP/IP Core A sends the SIP 200 "OK" response to the PoC Client A.

<sip:oma-golf-buddies@networkx.net;session=chat></sip:oma-golf-buddies@networkx.net;session=chat>
<sip:poc-sessionabcdef@poc-servera.networka.net ;session=chat&gt;;+g.poc.talkburst</sip:poc-sessionabcdef@poc-servera.networka.net 
PoC-serv/OMA2.0
timer
1800;refresher=uac
INVITE,ACK,CANCEL,BYE,PRACK, UPDATE,

#### REFER, MESSAGE, SUBSCRIBE, NOTIFY, PUBLISH, OPTIONS

Supported: norefersub

## **SDP PARAMETERS**

c=	IN IP6 57777::eee:fff:aaa:bbb
m=	audio 57787 RTP/AVP 98
a=	rtpmap:98 EVRC/8000
a=	rtcp:57000
m=	application 57790 udp TBCP
a=	<pre>fmtp:TBCP queuing=1; tb_priority=2; timestamp=1</pre>

#### A. TBCP Talk Burst Taken message (from PoC Server X to PoC Server A)

The PoC Server X sends a TBCP Talk Burst Taken message to the PoC Server A.

#### B. TBCP Talk Burst Taken message (from PoC Server A to PoC Client A)

The PoC Server A sends the TBCP Talk Burst Taken message to the PoC Client A.

#### 16. SIP ACK request (PoC Client A to SIP/IP Core A)

The PoC Client A acknowledges the SIP 200 "OK" response with a SIP ACK request sent to the SIP/IP Core A.

## 17. SIP ACK request (SIP/IP Core A to PoC Server A)

The SIP/IP Core A forwards the SIP ACK request to the PoC Server A.

## 18. SIP ACK request (PoC Server A to SIP/IP Core A)

PoC Server A forwards the SIP ACK request to SIP/IP Core A.

## 19. SIP ACK request (SIP/IP Core A to SIP/IP Core X)

The SIP/IP Core A forwards the SIP ACK request to the SIP/IP Core X.

## 20. SIP ACK request (SIP/IP Core X to PoC Server X)

The SIP/IP Core X forwards the SIP ACK request to the PoC Server X.

# F.8 Canceling a PoC Session initialization

This subclause describes the message flow when a PoC Client A initiates a PoC Session and before the PoC Session is established the PoC Client cancels the PoC Session establishment.

# F.8.1 Originating flow

This subclause shows the procedures for cancelling the PoC Session establishment on the originating side for the On-demand case when the PoC Server performing the Participating PoC Function acts as a B2BUA.

Figure 14 "Cancelling a PoC Session establishment, originating flow" shows the message flow for the scenario.

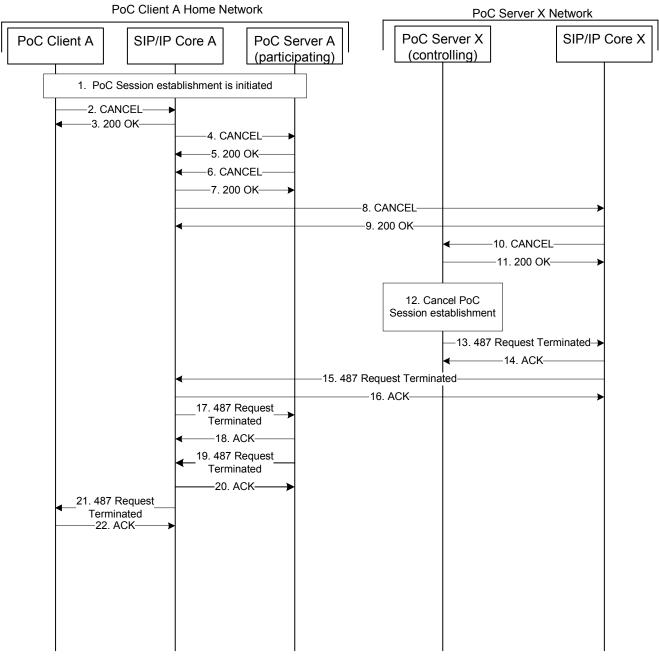


Figure 14: Cancelling a PoC Session establishment, originating flow

The steps of the flows are as follows:

## 1. PoC Session establishment is initiated.

The PoC Client A initiates the establishment of a PoC Session, e.g. a Pre-arranged PoC Group Session On-demand case.

## 2. SIP CANCEL request (from the PoC Client A to SIP/IP Core A).

The PoC Client A cancels the establishment of the PoC Session, e.g. because of a PoC User interaction and sends a SIP CANCEL request to the SIP/IP Core A.

	Request-URI	Sip:My-Golf-buddies@networkX.net
3.	SIP 200 "OK" r	esponse (from SIP/IP Core A to the PoC Client A)
	The SIP/IP Core	A sends the SIP 200 "OK" response to the PoC Client A.
4.	SIP CANCEL request (from SIP/IP Core A to the PoC Server A)	
	The SIP/IP Core A sends the SIP CANCEL request to the PoC Server A.	
	Request-URI	Sip:My-Golf-buddies@networkX.net
5.	SIP 200 "OK" r	esponse (from the PoC Server A to SIP/IP Core A)
	The PoC Server A	A sends the SIP 200 "OK" response to the SIP/IP Core A.
6.	SIP CANCEL request (from the PoC Server A to SIP/IP Core A)	
	The PoC Server A sends the SIP CANCEL request to SIP/IP Core A.	
	Request-URI	Sip:My-Golf-buddies@networkX.net
7.	SIP 200 "OK" r	esponse (from SIP/IP Core A to the PoC Server A)
	The SIP/IP Core	A sends the SIP 200 "OK" response to the PoC Server A.
8.	. SIP CANCEL request (from SIP/IP Core A to SIP/IP Core X)	
	The SIP/IP Core A sends the SIP CANCEL request to the SIP/IP Core X.	
	Request-URI	Sip:My-Golf-buddies@networkX.net
9.	SIP 200 "OK" r	esponse (from SIP/IP Core X to SIP/IP Core A)
	The SIP/IP Core	X sends the SIP 200 "OK" response to SIP/IP Core A.
10. SIP CANCEL request (from SIP/IP Core X to the PoC Server X)		
	The SIP/IP Core X sends the SIP CANCEL request to the PoC Server X.	
	Request-URI	Sip:My-Golf-buddies@networkX.net
11	. SIP 200 "OK" r	esponse (from the PoC Server X to SIP/IP Core X)
	The PoC Server 3	K sends the SIP 200 "OK" response to SIP/IP Core X.

## 12. Cancel PoC Session initialization

The PoC Server X cancels the invitation to the PoC Session for each Invited PoC Users as shown in Figure 15 "*Cancelling a PoC Session establishment, terminating flow*".

## 13. SIP 487 "Request Terminated" response (from the PoC Server X to SIP/IP Core X)

The PoC Server X sends the SIP 487 "Request Terminated" response to the SIP/IP Core X to indicate that the SIP session establishment is terminated.

#### 14. SIP ACK request (from the SIP/IP Core X to the PoC Server X)

The SIP/IP Core X sends the SIP ACK request to the PoC Server X.

#### 15. SIP 487 "Request Terminated" response (from the SIP/IP Core X to the SIP/IP Core A)

The SIP/IP Core X sends the SIP 487 "Request Terminated" response to the SIP/IP Core A.

#### 16. SIP ACK request (from the SIP/IP Core A to the SIP/IP Core X)

The SIP/IP Core A sends the SIP ACK request to the SIP/IP Core X.

## 17. SIP 487 "Request Terminated" response (from the SIP/IP Core A to the PoC Server A)

The SIP/IP Core A sends the SIP 487 "Request Terminated" response to the PoC Server A.

#### 18. SIP ACK request (from the PoC Sever A to the SIP/IP Core A)

The PoC Sever A sends the SIP ACK request to the SIP/IP Core A.

### **19. SIP 487 "Request Terminated" response (from the PoC Server A to the SIP/IP Core A)**

The PoC Server A sends the SIP 487 "Request Terminated" response to the SIP/IP Core A.

#### 20. SIP ACK request (from the SIP/IP Core A to the PoC Server A)

The SIP/IP Core A sends the SIP ACK request to the PoC Server A.

#### 21. SIP 487 "Request Terminated" response (from the SIP/IP Core A to the PoC Client A)

The SIP/IP Core A sends the SIP 487 "Request Terminated" response to the PoC Client A.

## 22. SIP ACK request (from the PoC Client A to the SIP/IP Core A)

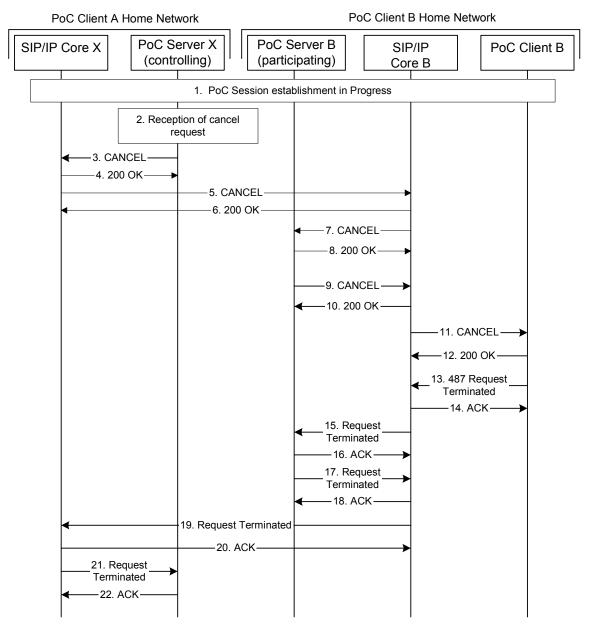
The PoC Client A sends the SIP ACK request to the SIP/IP Core A.

## F.8.2 Terminating flow

This subclause shows the procedure for cancelling an invitation to a PoC Session for the On-demand Session case and when the PoC Server performing the Participating PoC Function acts as a B2BUA.

In the case more than one PoC User was invited the procedure is repeated for each Invited PoC User.

Figure 15 "Cancelling a PoC Session establishment, terminating flow" shows the signalling flow for the scenario.



## Figure 15: Cancelling a PoC Session establishment, terminating flow

The steps of the flows are as follows:

## 1. PoC Session establishment in Progress.

#### 2. Reception of a cancel request

The PoC Server X (controlling) receives a request to cancel all invitations to the PoC Session. Figure 14 "*Cancelling a PoC Session establishment, originating flow*" shows the signalling flow for the originating procedure.

## 3. SIP CANCEL request (from the PoC Server X to SIP/IP Core X)

4. SIP 200 "OK" response (from SIP/IP Core X to the PoC Server X)

5. SIP CANCEL request (from SIP/IP Core X to SIP/IP Core B)

6. SIP 200 "OK" response (from SIP/IP Core B to SIP/IP Core X)

7. SIP CANCEL request (from SIP/IP Core B to the PoC Server B)

8. SIP 200 "OK" response (from the PoC Server B to SIP/IP Core B)

9. SIP CANCEL request (from the PoC Server B to SIP/IP Core B)

10. SIP 200 "OK" response (from SIP/IP Core B to the PoC Server B)

11. SIP CANCEL request (from SIP/IP Core B to the PoC Client B)

12. SIP 200 "OK" response (from PoC Client B to SIP/IP Core B)

13. SIP 487 "Request Terminated" response (from the PoC Client B to SIP/IP Core B)

14. SIP ACK request (from SIP/IP Core B to the PoC Client B)

15. SIP 487 "Request Terminated" response (from SIP/IP Core B to the PoC Server B)

16. SIP ACK request (from the PoC Server B to SIP/IP Core B)

17. SIP 487 "Request Terminated" response (from PoC Server B to SIP/IP Core B)

18. SIP ACK request (from the SIP/IP Core B to the PoC Server B)

19. SIP 487 "Request Terminated" response (from SIP/IP Core B to SIP/IP Core X)

20. SIP ACK request (from SIP/IP Core X to SIP/IP Core X)

21. SIP 487 "Request Terminated" response (from SIP/IP Core X to the PoC Server X)

**22.** SIP ACK request (from the PoC Server X to SIP/IP Core X)

# F.9 Leaving/Disconnecting from a PoC Session

This subclause describes the scenario when a PoC Client leaves a PoC Session.

# F.9.1 Originating flow – On-demand Session case

This subclause shows the procedures for leaving PoC Session establishment on the originating side for the On-demand case when the PoC Server performing the Participating PoC Function acts as a B2BUA.

Figure 16 "Leaving a PoC Session, originating flow - On-demand Session case" shows the message flow for the scenario.

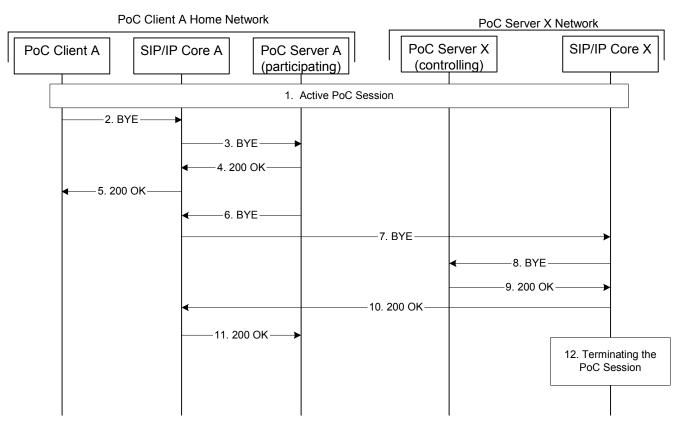


Figure 16: Leaving a PoC Session establishment, originating flow - On-demand Session case

The steps of the flows are as follows:

#### 1. On-going PoC Session

An on-going PoC Session exists and two or more PoC Participants is connected.

## 2. SIP BYE request (from the PoC Client A to the SIP/IP Core A)

The PoC Client initiates release of the SIP session by sending the SIP BYE request to the SIP/IP Core A.

	Request-URI	sip:TokenA%PoC-Session-Identity1@PoC-ServerX.networkX.net%@PoC-ServerA.networkA.net	
	SIP HEADERS		
	Privacy:	id	
3.	SIP BYE request (from t	he SIP/IP Core A to the PoC Server A)	
	The SIP/IP Core A sends the SIP BYE request to the PoC Server A.		
	Request-URI	sip:TokenA%PoC-Session-Identity1@PoC-ServerX.networkX.net%@PoC-ServerA.networkA.net	
	SIP HEADERS		
	Privacy:	id	
4.	SIP 200 "OK" response	(from the PoC Server A to the SIP/IP Core A)	
	The PoC Server A sends the SIP 200 "OK" response to the SIP/IP Core A.		
5.	5. SIP 200 "OK" response (from the SIP/IP Core A to the PoC Client A)		
	The SIP/IP Core A sends the SIP 200 "OK" response to the PoC Client A.		
6.	6. SIP BYE request (from the PoC Server A to the SIP/IP Core A)		
	The PoC Server A sends the SIP BYE request to the SIP/IP Core A.		
	Request-URI	sip: PoC-Session-Identity1@PoC-ServerX.networkX.net	
	SIP HEADERS		
	Privacy:	id	
7.	SIP BYE request (from t	he SIP/IP Core A to the SIP/IP Core X)	
	The DeC Server A gende the SID DVE request to SID/ID Core A		

The PoC Server A sends the SIP BYE request to SIP/IP Core A.

Request-URI sip: PoC-Session-Identity1@PoC-ServerX.networkX.net

#### SIP HEADERS

Privacy: id

## 8. SIP BYE request (from the SIP/IP Core X to the PoC Server X)

The SIP/IP Core X sends the SIP BYE request to the PoC Server X.

Request-URI sip: PoC-Session-Identity1@PoC-ServerX.networkX.net

#### SIP HEADERS

Privacy: id

#### 9. SIP 200 "OK" response (from the PoC Server X to the SIP/IP Core X)

The PoC Server X sends the SIP 200 "OK" response to the SIP/IP Core X.

#### 10. SIP 200 "OK" response (from the SIP/IP Core X to the SIP/IP Core A)

The SIP/IP Core X sends the SIP 200 "OK" response to the SIP/IP Core A.

## 11. SIP 200 "OK" response (from the SIP/IP Core A to the PoC Server A)

The SIP/IP Core A sends the SIP 200 "OK" response to the PoC Server A.

#### 12. Terminating the PoC Session

Depending on the PoC Session release policy the PoC Server X disconnects all PoC Participants from the PoC Session as shown in Figure 18 "Disconnecting a PoC Participant from a PoC Session, terminating flow – On-demand Session case" or Figure 19 "Disconnecting a PoC Participant from a PoC Session, terminating flow – Pre-established Session case".

## F.9.2 Originating flow – Pre-established Session case

This subclause shows the procedures for leaving PoC Session establishment on the originating side for the Pre-established case.

Figure 17 "Leaving a PoC Session, originating flow - Pre-established Session case" shows the message flow for the scenario.

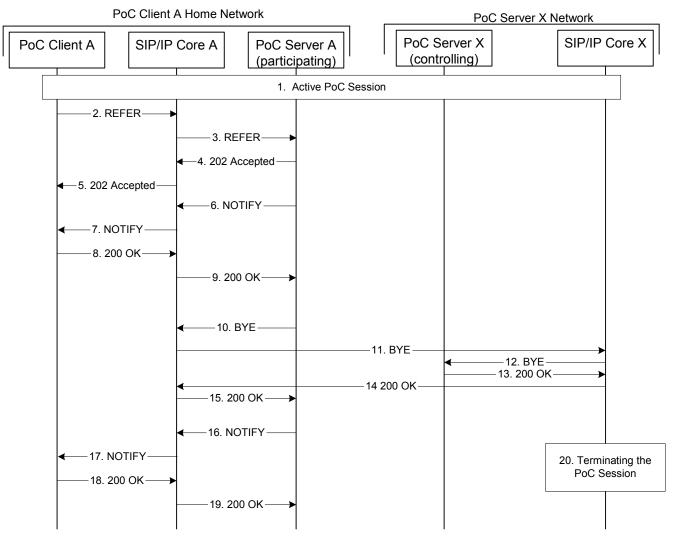


Figure 17: Leaving a PoC Session establishment, originating flow – Pre-established Session case

The steps of the flows are as follows:

1. On-going PoC Session

An on-going PoC Session exists and two or more PoC Participants is connected.

## 2. SIP REFER request (from the PoC Client A to SIP/IP Core A)

The PoC Client A sends a REFER request to the SIP/IP Core A.

Request-URI sip:Pre-establishedSessionIdentityA@PoC-ServerA.networkA.net

SIP HEADERS	
Refer-To:	sip:PoC-Session-Identity1@PoC-ServerX.networkX.net;method=BYE
Privacy:	id
Contact	sip:PoC-ClientA@

## **3.** SIP REFER request (from SIP/IP Core A to the PoC Server A)

The SIP/IP Core A sends the REFER request to the PoC Server A.

<b>Request-URI</b>	sip: Pre-established Session Identity A @PoC-Server A.network A.net	
SIP HEADERS		
Refer-To:	sip:PoC-Session-Identity1@PoC-ServerX.networkX.net;method=BYE	
Privacy:	id	
Contact	sip:PoC-ClientA@	

#### 4. SIP 202 "Accepted" response (from the PoC Server A to SIP/IP Core A)

The PoC Server A sends a SIP 202 "Accepted" response to the SIP/IP Core A.

#### 5. SIP 202 "Accepted" response (from SIP/IP Core A to the PoC Client A)

The SIP/IP Core A sends the SIP 202 "Accepted" response to the PoC Client A.

#### 6. SIP NOTIFY request (from the PoC Server A to SIP/IP Core A)

The PoC Server sends a SIP NOTIFY request towards the PoC Client A and at the same time a SIP BYE request (see step 10) towards the PoC Server performing the Controlling PoC Function.

Request-URI sip:PoCClientA@networkA.net

#### SIP HEADERS

Subscription-State	active
Content-Type	message/sipfrag;version=2.0

#### MIME BODY

SIP/2.0 100 Trying

#### 7. SIP NOTIFY request (from SIP/IP Core A to the PoC Client A)

The SIP/IP Core A sends the NOTIFY request to the PoC Client A.

Request-URI sip:PoCClientA@networkA.net

#### SIP HEADERS

Subscription-State

Content-Type message/sipfrag;version=2.0

active

#### MIME BODY

SIP/2.0 100 Trying

#### 8. SIP 200 "OK" response (from the PoC Client A to SIP/IP Core A)

The PoC Client A sends the SIP 200 "OK" response to the SIP/IP Core A.

#### 9. SIP 200 "OK" response (from SIP/IP Core A to the PoC Server A)

The SIP/IP Core A sends the SIP 200 "OK" response to the PoC Server A.

### 10. SIP BYE request (from the PoC Server A to SIP/IP Core A)

The PoC Server A sends a SIP BYE request to the SIP/IP Core A.

Request-URI sip:PoC-Session-Identity1@PoC-ServerX.networkX.net

#### 11. SIP BYE request (from SIP/IP Core A to SIP/IP Core X)

The SIP/IP Core A sends the SIP BYE request to the SIP/IP Core X.

Request-URI sip:PoC-Session-Identity1@PoC-ServerX.networkX.net

#### 12. SIP BYE request (from SIP/IP Core X to the PoC Server X)

The SIP/IP Core X sends the SIP BYE request to the PoC Server X.

Request-URI sip:PoC-Session-Identity1@PoC-ServerX.networkX.net

#### 13. SIP 200 "OK" response (from the PoC Server X to SIP/IP Core X)

The PoC Server X sends the SIP 200 "OK" response to SIP/IP Core X.

## 14. SIP 200 "OK" response (from SIP/IP Core X to SIP/IP Core A)

The SIP/IP Core X sends the SIP 200 "OK" response to the SIP/IP Core A.

## 15. SIP 200 "OK" response (from SIP/IP Core A to the PoC Server A)

The SIP/IP Core A sends the SIP 200 "OK" response to the PoC Server A.

## 16. SIP NOTIFY request (from the PoC Server A to the SIP/IP Core A)

The PoC Server A sends a SIP NOTIFY request towards the PoC Client A.

Request-URI sip:PoCClientA@networkA.net

#### SIP HEADERS

Content-Type:	message/sipfrag;version=2.0
Subscription-State:	terminated;reason=noresource
MIME BODY	
SIP/2.0 200 OK	

#### 17. SIP NOTIFY request (from the SIP/IP Core A to the PoC Client A)

The SIP/IP Core A sends the NOTIFY request to the PoC Client A.

Request-URI sip:PoCClientA@networkA.net

#### SIP HEADERS

Content-Type:	message/sipfrag;version=2.0
Subscription-State:	terminated;reason=noresource
MIME BODY	
SIP/2.0 200 OK	

#### 18. SIP 200 "OK" response (from the PoC Client A to the SIP/IP Core A)

The PoC Client A sends the SIP 200 "OK" response to the SIP/IP Core A.

#### 19. SIP 200 "OK" response (from the SIP/IP Core A to the PoC Server A)

The SIP/IP Core A sends the SIP 200 "OK" response to the PoC Server A.

## 20. Terminating the PoC Session

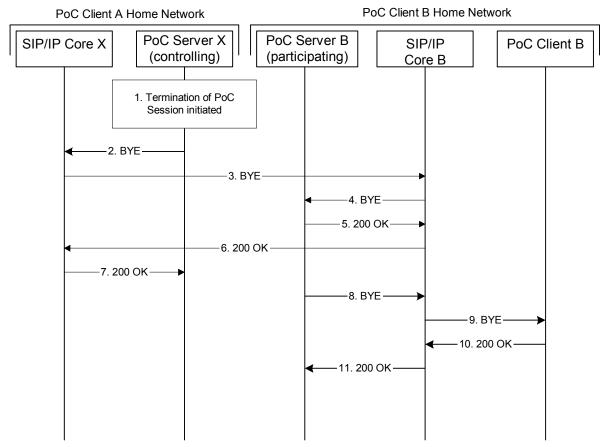
Depending on the PoC Session release policy the PoC Server X disconnects all PoC Participants from the PoC Session as shown in Figure 18 "Disconnecting a PoC Participant from a PoC Session, terminating flow – On-demand Session case" or Figure 19 "Disconnecting a PoC Participant from a PoC Session, terminating flow – Pre-established Session case".

## F.9.3 Terminating flow – On-demand Session Case

This subclause shows the procedure for disconnecting a PoC Participant in an on-going PoC Session for the On-demand Session case and when the PoC Server performing the Participating PoC Function acts as a B2BUA.

NOTE: In the case more than one PoC Participant is connected the procedure is repeated for each PoC Participant.

Figure 18 "*Disconnecting a PoC Participant from a PoC Session, terminating flow – On-demand Session case*" shows the signalling flow for the scenario.



#### Figure 18: Disconnecting a PoC Participant from a PoC Session, terminating flow - On-demand Session case

The steps of the flows are as follows:

#### 1. Release of PoC Session initiated

The PoC Server X (controlling) initiates the release of the PoC Session, e.g. when a PoC Participant leaves the PoC Session. Figure 16 "Leaving a PoC Session establishment, originating flow" Figure 17 "Leaving a PoC Session establishment, originating flow of the originating procedure.

## 2. SIP BYE request (from the PoC Server X to the SIP/IP Core X)

The PoC Server X sends the SIP BYE request to SIP/IP Core X.

Request-URI sip:xyz@PoC-ServerB.networkB.net

## **3.** SIP BYE request (from the SIP/IP Core X to the SIP/IP Core B)

The SIP/IP Core X sends the SIP BYE request to SIP/IP Core B.

Request-URI sip:xyz@PoC-ServerB.networkB.net

#### 4. SIP BYE request (from the SIP/IP Core B to the PoC Server B)

The SIP/IP Core B sends SIP BYE request to the PoC Server B.

Request-URI sip:xyz@PoC-ServerB.networkB.net

- 5. SIP 200 "OK" response (from the PoC Server B to the SIP/IP Core B) The PoC Server B sends the 200 "OK" response to SIP/IP Core B.
- 6. SIP 200 "OK" response (from the SIP/IP Core B to the SIP/IP Core X) The SIP/IP Core B sends the 200 "OK" response to SIP/IP Core X.
- 7. SIP 200 "OK" response (from the SIP/IP Core X to the PoC Server X) The SIP/IP Core X sends the 200 "OK" response to the PoC Server X.
- **8. SIP BYE request (from the PoC Server B to the SIP/IP Core B)** The PoC Server B sends the SIP BYE request to SIP/IP Core B.

1

Request-URI sip:PoCClientB@networkB.net

## 9. SIP BYE request (from the SIP/IP Core B to the PoC Client B)

The SIP/IP Core B sends the SIP BYE request to the PoC Client B.

Request-URI sip:PoCClientB@networkB.net

#### 10. SIP 200 "OK" response (from the PoC Client B to the SIP/IP Core B)

The PoC Client B sends the 200 "OK" response to SIP/IP Core B.

#### 11. SIP 200 "OK" response (from the SIP/IP Core B to the PoC Server B)

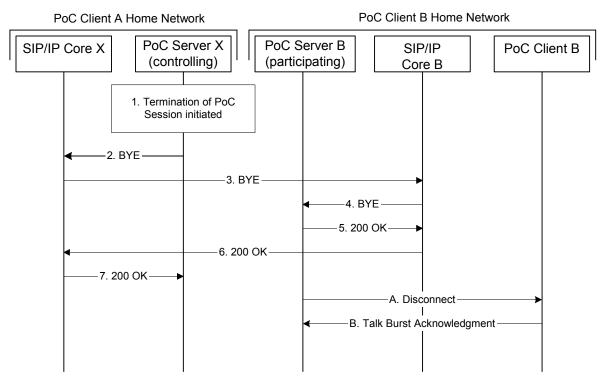
The SIP/IP Core B sends the 200 "OK" response the PoC Server B.

## F.9.4 Terminating flow – Pre-established Session Case

This subclause shows the procedure for disconnecting a PoC Participant in an on-going PoC Session for the Pre-established Session case.

NOTE: In the case more than one PoC Participant is connected the procedure is repeated for each PoC Participant.

Figure 19 "Disconnecting a PoC Participant from a PoC Session, terminating flow – Pre-established Session case" shows the signalling flow for the scenario.



## Figure 19: Disconnecting a PoC Participant from a PoC Session, terminating flow – Pre-established Session case

The steps of the flows are as follows:

#### 1. release of PoC Session initiated

The PoC Server X (controlling) initiates the release of the PoC Session, e.g. when a PoC Participants leaves the PoC Session. Figure 16 "Leaving a PoC Session establishment, originating flow – On-demand Session case" or Figure 17 "Leaving a PoC Session establishment, originating flow – Pre-established Session case" shows the signalling flow for the originating procedure.

## 2. SIP BYE request (from the PoC Server X to the SIP/IP Core X)

The PoC Server X sends the SIP BYE request to the SIP/IP Core X.

**Request-URI** sip:PoC-UserB-1@PoCServerB.networkB.net

## **3.** SIP BYE request (from the SIP/IP Core X to the SIP/IP Core B)

The SIP/IP Core X sends the SIP BYE request to the SIP/IP Core B.

Request-URI sip:PoC-UserB-1@PoCServerB.networkB.net

## 4. SIP BYE request (from the SIP/IP Core B to the PoC Server B)

The SIP/IP Core B sends the SIP BYE request to the PoC Server B.

Request-URI sip:PoC-UserB-1@PoCServerB.networkB.net

- **5. SIP 200 "OK" response (from the PoC Server B to the SIP/IP Core B)** The PoC Server B sends the SIP 200 "OK" response to the SIP/IP Core B.
- 6. SIP 200 "OK" response (from the SIP/IP Core B to the SIP/IP Core X)

The SIP/IP Core B sends the SIP 200 "OK" response to the SIP/IP Core X.

7. SIP 200 "OK" response (from the SIP/IP Core X to the PoC Server X)

The SIP/IP Core X sends the SIP 200 "OK" response to the PoC Server X.

A. TBCP Disconnect message (from the PoC Server B to the PoC Client B)

The PoC Server B sends the TBCP Disconnect message to the PoC Client B.

B. TBCP Talk Burst Acknowledgment message (from the PoC Client B to the PoC Server B)

The PoC Client B sends the TBCP Talk Burst Acknowledgment message to the PoC Server B.

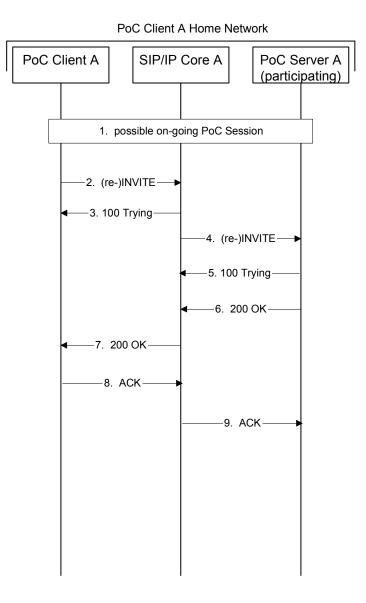
Reason Code Accepted

# F.10 Simultaneous PoC Sessions locking and priority setting

PoC Client A changes the locking and/or session priority parameters by sending a SIP UPDATE request or SIP re-INVITE request to the PoC Server.

The flow chart is valid for On-demand Session as well as for Pre-established Session case as specified in subclause 6.1.12 *"Simultaneous Session control procedures"*.

Figure 20 "PoC Client A modifies the Simultaneous PoC Session parameters" shows how the PoC Client A is using the SIP re-INVITE request change the setting of the locking and/or the priority setting.



#### Figure 20: PoC Client A modifies the Simultaneous PoC Session parameters

The steps of the flows are as follows:

## 1. PoC Client A possible has a on-going PoC Session

PoC Client A possible has an on-going PoC Session established either on On-demand or Pre-established case.

## 2. SIP re-INVITE request (from PoC Client A to SIP/IP Core)

The SIP Client sends the SIP re-INVITE request to the SIP/IP Core A.

## 3. SIP re-INVITE request (from SIP/IP A Core to PoC Server A)

The SIP/IP Core forwards the SIP re-INVITE request to the PoC Server A (participating) according to the SIP/IP Core A routing principles.

#### 4. SIP 200 "OK" response (from PoC Server A to SIP/IP Core A)

The PoC Server A analyses the Simultaneous PoC Sessions parameters and returns the agreed parameters as specified in subclause 7.3.1.12 "*Simultaneous PoC Session control procedures*".

## 5. SIP 200 "OK" response (from SIP/IP Core A to PoC Client A)

The SIP/IP Core A forwards the response to the PoC Client A. PoC Client A takes the parameter in the use as specified in subclause 6.1.12 "Simultaneous Session control procedures".

## 6. SIP ACK request (from PoC Client A to SIP/IP Core A)

7. SIP ACK request (from SIP/IP Core A to PoC Server A)

# F.11 Placing media on or off hold

The signaling flow is valid for placing media on or off hold as specified in the subclauses 6.1.4.2 "*PoC Client placing media on hold*" and 6.1.4.3 "*PoC Client placing media off hold*" and 7.2.1.7 "*PoC Session modification*".

Prerequisite for the signaling flow is that the PoC Client has already an on-going PoC Session.

This flow is valid for On-demand as well as for Pre-established Session case.

Figure 21 "Placing media on or off hold" shows the signalling flow for the scenario.

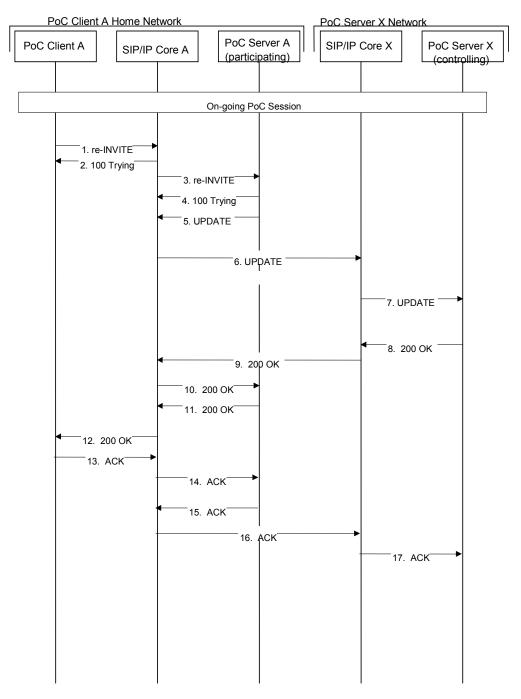


Figure 21: Placing media on or off hold

The steps of the flows are as follows:

## 1. SIP re-INVITE request (from PoC Client A to SIP/IP Core A)

The PoC Client receives a request from a PoC User to place media on or off hold. The PoC Client sends a SIP re-INVITE request to the SIP/IP Core A.

2. SIP 100 "Trying" response (SIP/IP Core A to PoC Client A)

The SIP/IP Core A responds to the SIP re-INVITE request with a SIP 100 "Trying" provisional response.

## 3. SIP re-INVITE request (from SIP/IP Core A to PoC Server A)

The SIP/IP Core A sends the SIP re-INVITE request to the PoC Server A.

#### 4. SIP 100 "Trying" response (from PoC Server A to SIP/IP Core A)

The SIP/IP Core A responds to the SIP re-INVITE request with a SIP 100 "Trying" provisional response.

## 5. SIP UPDATE request (from PoC Server A to SIP/IP Core A)

Using the PoC Session Identity the PoC Server A determines that the Group PoC Session is owned by another PoC Server and sends the SIP UPDATE request to the SIP/IP Core A.

#### 6. SIP UPDATE request (from SIP/IP Core A to SIP/IP Core X)

Based on the PoC Session Identity in the Request-URI the SIP/IP Core A sends the SIP UPDATE request to the SIP/IP Core X.

## 7. SIP UPDATE request (from SIP/IP Core X to PoC Server X)

The SIP/IP Core X sends the SIP UPDATE request to the PoC Server X.

## 8. SIP 200 "OK" response (from PoC Server X to SIP/IP Core X)

The PoC Server X authorizes the PoC Client A to place media on or off hold and sends the SIP 200 "OK" response to the SIP/IP Core.

## 9. SIP 200 "OK" response (from SIP/IP Core X to SIP/IP Core A)

The SIP/IP Core X sends the SIP 200 "OK" response to the SIP/IP Core A.

#### 10. SIP 200 "OK" response (from SIP/IP Core A to PoC Server A)

The SIP/IP Core A sends the SIP 200 "OK" response to the SIP/IP Core A.

#### 11. SIP 200 "OK" response (from PoC Server A to SIP/IP Core A)

The PoC Server A sends the SIP 200 "OK" response to SIP/IP Core A.

#### 12. SIP 200 "OK" response (from SIP/IP Core A to PoC Client A)

The SIP/IP Core A sends the SIP 200 "OK" response to the PoC Client A.

#### 13. SIP ACK request (from PoC Client A to SIP/IP Core A)

The PoC Client A acknowledges the SIP 200 "OK" response with a SIP ACK request sent to the SIP/IP Core A.

#### 14. SIP ACK request (from SIP/IP Core A to PoC Server A)

The SIP/IP Core A forwards the SIP ACK request sent to the PoC Server A.

#### 15. SIP ACK request (from PoC Server A to SIP/IP Core A)

The PoC Server A forwards the SIP ACK request sent to the SIP/IP Core A.

#### 16. SIP ACK request (from SIP/IP Core A to SIP/IP Core X)

The SIP/IP Core A forwards the SIP ACK request sent to the SIP/IP Core X.

#### 17. SIP ACK request (from SIP/IP Core X to PoC Server X)

The SIP/IP Core X forwards the SIP ACK request sent to the PoC Server X.

# F.12 Session modifications

PoC Server X modifies the Media Parameters of the PoC Session by sending a SIP re-INVITE or a SIP UPDATE request towards the terminating PoC Client B as specified in subclause 7.2.1.7 "*PoC Session modification*" and 6.2.2 "*PoC Client receiving a PoC Session modification request*".

Figure 22 "PoC Session modifications" shows the message flow for the scenario.

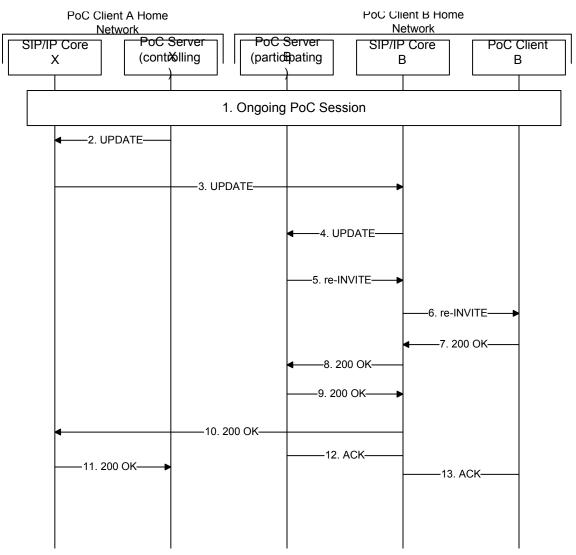


Figure 22: PoC Session modifications

The steps of the flow are as follows:

1. PoC Session is ongoing and PoC Server X decides to modify the Session

## 2. SIP UPDATE request (from PoC Server X to SIP/IP Core X)

PoC Server X is decided to modify the PoC Session by changing the Media Parameters. The PoC Server has learned during the establishment of the PoC Session that the PoC Server B supports the "UPDATE" method and sends a SIP UPDATE request towards PoC Client B.

## 3. SIP UPDATE request (from SIP/IP Core X to SIP/IP Core B)

The SIP/IP Core X forwards the SIP UPDATE request to the SIP/IP Core B.

## 4. SIP UPDATE request (from SIP/IP Core B to PoC Server B)

The SIP/IP Core B forwards the SIP UPDATE request to the PoC Server B.

5. SIP re-INVITE request (from PoC Server B to SIP/IP Core B)

The PoC Server B sends a SIP re-INVITE request to the SIP/IP Core B.

## 6. SIP re-INVITE request (from SIP/IP Core B to PoC Client B)

The SIP/IP Core B forwards the SIP re-INVITE request to the PoC Client B.

## 7. SIP 200 "OK" response (from PoC Client B to SIP/IP Core B)

The PoC Client B acknowledge the SIP re-INVITE request with a SIP 200 "OK" response to the SIP/IP Core B.

## 8. SIP 200 "OK" response (from SIP/IP Core B to PoC Server B)

The SIP/IP Core B forwards the SIP 200 "OK" response to PoC Server B.

## 9. SIP 200 "OK" response (from PoC Server B to SIP/IP Core B)

The PoC Server B responds to the SIP UPDATE request with a SIP 200 "OK" response to SIP/IP Core B.

## 10. SIP 200 "OK" response (from SIP/IP Core B to SIP/IP Core X)

The SIP/IP Core B forwards the SIP 200 "OK" response to SIP/IP Core X.

## 11. SIP 200 "OK" response (from SIP/IP Core X to PoC Server X)

The SIP/IP Core X forwards the SIP 200 "OK" response to PoC Server X.

## 12. SIP ACK request (from PoC Server B to SIP/IP Core B)

The PoC Server B acknowledges the SIP 200 "OK" response with a SIP ACK request sent to the SIP/IP Core B.

## 13. SIP ACK request (from SIP/IP Core B to PoC Client B)

The SIP/IP Core B forwards the SIP ACK request to PoC Client B.

# F.13 Instant Personal Alert

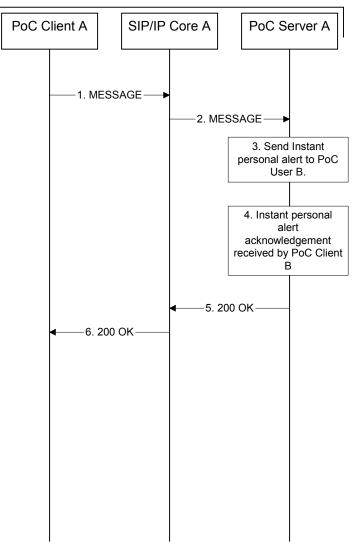
This subclause shows an example of how one PoC User can send an Instant Personal Alert to another PoC User. The example includes authorization and Access Control.

## F.13.1 Originating flow

This subclause describes the message flow between the sender of the Instant Personal Alert, i.e. the PoC Client A and the PoC Server A in the PoC Client A Home Network.

In this example the PoC Server A acts as proxy according to [RFC3261] and is not allowed to change the value of the headers User-Agent and Server, as specified in [RFC3428].

The flow is as shown in Figure 23 "PoC Client A sends an Instant Personal Alert to PoC Client B".



PoC Client A Home Network

NOTE: Authorization of the Instant Personal Alert in the PoC Server A is optional and included in the Figure for completeness.

### Figure 23: PoC Client A sends an Instant Personal Alert to PoC Client B

The steps of the flows are as follows:

## 1. SIP MESSAGE request (from PoC Client A to SIP/IP Core A)

The PoC Client A sends a SIP MESSAGE request to SIP/IP Core. The Request-URI includes the PoC Address of the PoC User B at a PoC Client B. The Accept-Contact header includes the PoC feature tag '+g.poc.talkburst'.

Request-URI sip:PoC-UserB@networkB.net

#### SIP HEADERS

P-Preferred-Identity: "PoC User A" <sip:PoC-UserA@networkA.net>

Accept-Contact:	*;+g.poc.talkburst; require;explicit

User-Agent: PoC-client/OMA2.0 Acme-Talk5000/v1.01

## 2. SIP MESSAGE request (from SIP/IP Core A to PoC Server A)

The SIP/IP Core A sends the SIP MESSAGE request to the PoC Server A based on the PoC feature tag '+g.poc.talkburst' in the Accept-Contact header.

Request-URI sip:PoC-UserB@networkB.ne
---------------------------------------

#### SIP HEADERS

P-Asserted-Identity:	"PoC User A" <sip:poc-usera@networka.net></sip:poc-usera@networka.net>
Accept-Contact:	*;+g.poc.talkburst; require;explicit
User-Agent:	PoC-client/OMA2.0 Acme-Talk5000/v1.01

#### 3. The Sending of Instant Personal Alert (from PoC Server A to PoC Client B Network)

The PoC Server A authorizes the PoC User A at the PoC Client A to send an Instant Personal Alert and initiates the sending of the Instant Personal Alert to the PoC Client B as described in subclause F.13.2 "Terminating flow".

#### 4. The Receival of Instant Personal Alert acknowledgement (from PoC Client B Network to PoC Server A)

The PoC Server A receives an acknowledgment from the PoC Client B Network that the PoC Client B has received the Instant Personal Alert.

#### 5. SIP 200 "OK" response (from PoC Server A to SIP/IP Core A)

A SIP 200 "OK" response is sent by the PoC Server A to SIP/IP Core A. The PoC Server A forwards the value of the Server header received from PoC Client B network.

SIP HEADERS	
P-Asserted-Identity:	<sip:poc-clientb@networkb.net></sip:poc-clientb@networkb.net>
Server:	PoC-client/OMA2.0 Acme-Talk5000/v1.01

## 6. SIP 200 "OK" response (from SIP/IP Core A to PoC Client A)

SIP/IP Core A forwards the SIP 200 "OK" response to PoC Client A.

#### SIP HEADERS

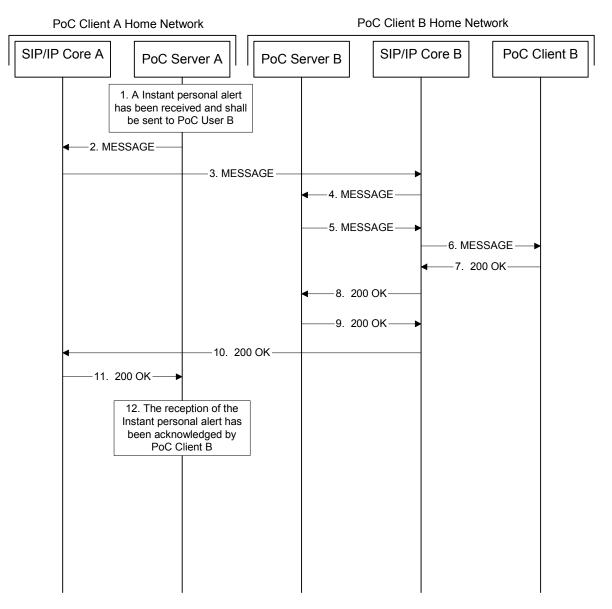
<b>P-Asserted-Identity:</b>	<sip:poc-clientb@networkb.net></sip:poc-clientb@networkb.net>
Server:	PoC-client/OMA2.0 Acme-Talk5000/v1.01

# F.13.2 Terminating flow

This subclause describes the message flow between the receiver of the Instant Personal Alert, i.e. the PoC Client B and the PoC Server B in the PoC Client B Home Network.

In this example the PoC Server B acts as proxy according to [RFC3261] and is not allowed to change the value of the headers User-Agent and Server, as specified in [RFC3428].

The flow is as shown in Figure 24 "PoC Client B receives an Instant Personal Alert from PoC Client A".



NOTE: Access Control of the Instant personal alert in the PoC Server B is optional and included in the figure for completeness.

## Figure 24: PoC Client B receives an Instant Personal Alert from PoC Client A

The steps of the flows are as follows:

#### 1. The receiving and sending of Instant Personal Alert

The PoC Server A receives an authorized request from a PoC User A to send an Instant Personal Alert to the PoC User B.

#### 2. SIP MESSAGE request (from PoC Server A to SIP/IP Core A)

The PoC Server A sends a SIP MESSAGE request to the SIP/IP Core A. The Request-URI includes the PoC Address of the PoC User B and an Accept-Contact header with the PoC feature tag '+g.poc.talkburst'.

Request-URI	sip:PoC-UserB@networkB.net
SIP HEADERS	
P-Asserted-Identity:	"PoC User A" <sip:poc-usera@networka.net></sip:poc-usera@networka.net>
Accept-Contact:	*;+g.poc.talkburst; require;explicit

User-Agent:	PoC-client/OMA2.0 Acme-Talk5000/v1.01
User-Agent.	TOC-Chent/OMA2.0 Achie-Taik5000/VI.01

#### 3. SIP MESSAGE request (from SIP/IP Core A to SIP/IP Core B)

The SIP/IP Core A sends the SIP MESSAGE request to the SIP/IP Core B based on the PoC Address of the PoC User B.

Request-URI sip:PoC-UserB@networkB.net

#### SIP HEADERS

P-Asserted-Identity:	"PoC User A" <sip:poc-usera@networka.net></sip:poc-usera@networka.net>
Accept-Contact:	*;+g.poc.talkburst; require;explicit
User-Agent:	PoC-client/OMA2.0 Acme-Talk5000/v1.01

## 4. SIP MESSAGE request (from SIP/IP Core B to PoC Server B)

The SIP/IP Core B sends the SIP MESSAGE request to the PoC Server B based on the PoC feature tag '+g.poc.talkburst' in the Accept Contact.

Request-URI sip:PoC-UserB@networkB.net

#### SIP HEADERS

<b>P-Asserted-Identity:</b>	"PoC User A" <sip:poc-usera@networka.net></sip:poc-usera@networka.net>
Accept-Contact:	*;+g.poc.talkburst; require;explicit
User-Agent:	PoC-client/OMA2.0 Acme-Talk5000/v1.01

# 5. SIP MESSAGE request (from PoC Server B to SIP/IP Core B)

The PoC Server B performs Access Control and determines that the PoC User A at the PoC Client A is authorized to send an Instant Personal Alert to the PoC User B. The PoC Server B sends the SIP MESSAGE request to the SIP/IP Core.

<b>Request-URI</b>	sip:PoC-UserB@networkB.net
SIP HEADERS	
P-Asserted-Identity:	"PoC User A" <sip:poc-usera@networka.net></sip:poc-usera@networka.net>
Accept-Contact:	*;+g.poc.talkburst; require;explicit
User-Agent:	PoC-client/OMA2.0 Acme-Talk5000/v1.01

# 6. SIP MESSAGE request (from SIP/IP Core B to PoC Client B)

The SIP IP/Core B sends the SIP MESSAGE to the PoC Client B based on information stored during registration.

Request-URI	sip:PoC-UserB@networkB.net
inquest ein	Sipil de diseis di litta inter

#### SIP HEADERS

P-Asserted-Identity:	"PoC User A" <sip:poc-usera@networka.net></sip:poc-usera@networka.net>
Accept-Contact:	*;+g.poc.talkburst; require;explicit
User-Agent:	PoC-client/OMA2.0 Acme-Talk5000/v1.01

# 7. SIP 200 "OK" response (from PoC Client B to SIP/IP Core B)

The PoC Client B sends a SIP 200 "OK" response to the SIP/IP Core B in order to acknowledge that the Instant Personal Alert was received.

# SIP HEADERS

P-Asserted-Identity:	<sip:poc-clientb@networka.net></sip:poc-clientb@networka.net>
Server:	PoC-client/OMA2.0 Acme-Talk5000/v1.01

# 8. SIP 200 "OK" response (from SIP/IP Core B to PoC Server B)

The SIP/IP Core B forwards the SIP 200 "OK" response to the PoC Server B.

# SIP HEADERS

P-Asserted-Identity:	<sip:poc-clientb@networkb.net></sip:poc-clientb@networkb.net>
Server:	PoC-client/OMA2.0 Acme-Talk5000/v1.01

#### 9. SIP 200 "OK" response (from PoC Server B to SIP/IP Core B)

The PoC Server B forwards the SIP 200 "OK" response to the SIP/IP Core B.

SIP HEADERS	
P-Asserted-Identity:	<sip:poc-clientb@networkb.net></sip:poc-clientb@networkb.net>
Server:	PoC-client/OMA2.0 Acme-Talk5000/v1.01

## 10. SIP 200 "OK" response (from SIP/IP Core B to SIP/IP Core A)

The SIP/IP Core B forwards the SIP 200 "OK" response to the SIP/IP Core A.

#### SIP HEADERS

P-Asserted-Identity:	<sip:poc-clientb@networkb.net></sip:poc-clientb@networkb.net>
Server:	PoC-client/OMA2.0 Acme-Talk5000/v1.01

#### 11. "OK" response (from SIP/IP Core A to PoC Server A)

The SIP/IP Core A forwards the SIP 200 "OK" response to the PoC Server A.

#### SIP HEADERS

P-Asserted-Identity:	<sip:poc-clientb@networkb.net></sip:poc-clientb@networkb.net>
Server:	PoC-client/OMA2.0 Acme-Talk5000/v1.01

#### 12. The sending of the acknowledgement (from PoC Server A to PoC Client A)

The PoC Server A sends the acknowledgment to the PoC Client A as shown in Figure 23 "PoC Client A sends an Instant Personal Alert to PoC Client B".

# F.14 Event Subscriptions

The following subclauses show how a PoC Client or a PoC Server performing the Participating PoC Function can subscribe to Participant Information during a PoC Session.

# F.14.1 PoC Client subscribing to Participant Information

This subclause shows an example on how one PoC Client subscribes to Participant Information during an ongoing PoC Session. The flow is as shown in Figure 25 "A PoC Client subscribes to Participant Information".

PoC User D requested anonymity at the PoC Session establishment.

QoE Profiles feature is used in this flow so the Local QoE Profile used by each Participant is sent in the Participant Information.

PoC Clients B and D support FDCFO, while PoC Client C does not support FDCFO.

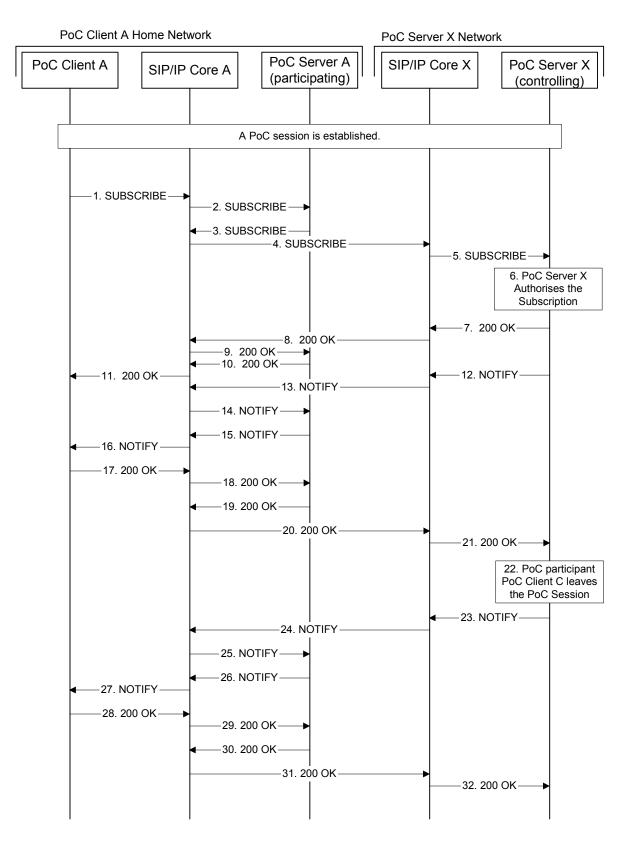


Figure 25: A PoC Client subscribes to Participant Information

The steps of the flows are as follows:

#### 1. SIP SUBSCRIBE request (from PoC Client A to SIP/IP Core A)

A PoC Client A sends the SIP SUBSCRIBE request to the SIP/IP Core. The Request URI can include a PoC Group Identity of a PoC Group or a PoC Session Identity. In the following example a PoC Group Identity is used.

Request-URI sip:OMA-Golf-buddies@networkX.net

SIP	HEADERS	

<b>P-Preferred-Identity:</b>	"PoC User A" <sip:poc-usera@networka.net></sip:poc-usera@networka.net>
User-Agent:	PoC-client/OMA2.0 Acme-Talk5000/v1.01
Accept-Contact:	*;+g.poc.talkburst; require;explicit
Contact:	<sip:poc-clienta@networka.net></sip:poc-clienta@networka.net>
Event:	conference
Expires	3600

## 2. SIP SUBSCRIBE request (from SIP/IP Core A to PoC Server A)

The SIP/IP Core A sends the SIP SUBSCRIBE request to the PoC Server A performing the Participating PoC Function based on the PoC feature tag '+g.poc.talkburst' in the Accept-Contact header.

Request-URI sip:OMA-Golf-buddies@networkX.net

# SIP HEADERS

P-Asserted-Identity:	"PoC User A" <sip:poc-usera@networka.net></sip:poc-usera@networka.net>
User-Agent:	PoC-client/OMA2.0 Acme-Talk5000/v1.01
Accept-Contact:	*;+g.poc.talkburst; require;explicit
Contact:	<sip:poc-clienta@networka.net></sip:poc-clienta@networka.net>
Event:	conference
Expires	3600

# 3. SIP SUBSCRIBE request (from PoC Server A to SIP/IP Core A)

The PoC Server A performing the Participating PoC Function does not recognize the PoC Group Identity as its own and sends the SIP SUBSCRIBE request to the SIP/IP Core A.

Request-URI sip:OMA-Golf-buddies@networkX.net

#### SIP HEADERS

P-Asserted-Identity:	"PoC User A" <sip:poc-usera@networka.net></sip:poc-usera@networka.net>
User-Agent:	PoC-serv/OMA2.0
Accept-Contact:	*;+g.poc.talkburst; require;explicit
Contact:	<sip:poc-servera@networka.net></sip:poc-servera@networka.net>
Event:	conference
Expires	3600

# 4. SIP SUBSCRIBE request (from SIP/IP Core A to SIP/IP Core X)

The SIP/IP Core A sends the SIP SUBSCRIBE request to the SIP/IP Core X based on the Request-URI.

Request-URI sip:OMA-Golf-buddies@networkX.net

## SIP HEADERS

P-Asserted-Identity:	"PoC User A" <sip:poc-usera@networka.net></sip:poc-usera@networka.net>
User-Agent:	PoC-serv/OMA2.0
Accept-Contact:	*;+g.poc.talkburst; require;explicit
Contact:	<sip:poc-servera@networka.net></sip:poc-servera@networka.net>
Event:	conference
Expires	3600

# 5. SIP SUBSCRIBE request (from SIP/IP Core X to PoC Server X)

The SIP/IP Core X sends the SIP SUBSCRIBE request to the PoC Server X performing the Controlling PoC Function based on the PoC Group Identity in the Request-URI and the PoC feature tag '+g.poc.talkburst' in the Accept-Contact header.

Request-URI sip:OMA-Golf-buddies@networkX.net

# SIP HEADERS

P-Asserted-Identity:	"PoC User A" <sip:poc-usera@networka.net></sip:poc-usera@networka.net>
User-Agent:	PoC-serv/OMA2.0
Accept-Contact:	*;+g.poc.talkburst; require;explicit
Contact:	<sip:poc-servera@networka.net></sip:poc-servera@networka.net>

Event:conferenceExpires3600

## 6. The authorization (PoC Server X)

The PoC Server X authorizes the PoC User at the PoC Client A to receive Participant Information. The authorization can, for example, be based on membership in the PoC Group, number of PoC Users already subscribing to the Participant Information or if the PoC User is a Participant in the ongoing PoC Session.

# 7. SIP 200 "OK" response (from PoC Server X to SIP/IP Core X)

The authorization is successful and the PoC Server X (performing the Controlling PoC Function) sends the SIP 200 "OK" response to the SIP SUBSCRIBE request to SIP/IP Core X.

#### SIP HEADERS

P-Asserted-Identity:	<sip:poc-serverx@networkx.net></sip:poc-serverx@networkx.net>
Server:	PoC-serv/OMA2.0
Supported:	norefersub

# 8. SIP 200 "OK" response (from SIP/IP Core X to SIP/IP Core A)

The SIP/IP Core X forwards the SIP 200 "OK" response to the SIP/IP Core A.

#### SIP HEADERS

P-Asserted-Identity:	<sip:poc-serverx@networkx.net></sip:poc-serverx@networkx.net>
Server:	PoC-serv/OMA2.0
Supported:	norefersub

# 9. SIP 200 "OK" response (from SIP/IP Core A to PoC Server A)

The SIP/IP Core A forwards the SIP 200 "OK" response to the PoC Server A.

#### SIP HEADERS

P-Asserted-Identity:	<sip:poc-serverx@networkx.net></sip:poc-serverx@networkx.net>
Server:	PoC-serv/OMA2.0
Supported:	norefersub

# 10. SIP 200 "OK" response (from PoC Server A to SIP/IP Core A)

The PoC Server A forwards the SIP 200 "OK" response to the SIP/IP Core A.

# SIP HEADERS

P-Asserted-Identity:	<sip:poc-serverx@networkx.net></sip:poc-serverx@networkx.net>
Server:	PoC-serv/OMA2.0
Supported:	norefersub

# 11. SIP 200 "OK" response (from SIP/IP Core A to PoC Client A)

The SIP/IP Core A forwards the SIP 200 "OK" response to the PoC Client A.

#### SIP HEADERS

P-Asserted-Identity:	<sip:poc-serverx@networkx.net></sip:poc-serverx@networkx.net>
Server:	PoC-serv/OMA2.0
Supported:	norefersub

# 12 SIP NOTIFY request (from PoC Server X to SIP/IP Core X)

The PoC Server X performing the Controlling PoC Function collects information about all Participants in the PoC Session and sends a complete list of all Participants (referred to as a "full" output in [RFC4575]) in a SIP NOTIFY request to the SIP/IP Core X.

Request-URI	sip:PoC-ServerA@networkA.net
SIP HEADERS	
Contact	<sip:poc-serverx@networkx.net></sip:poc-serverx@networkx.net>
Event:	conference
Content-Type:	application/conference-info+xml
Subscription-State:	active;expires=3600
XML MIME BODY	
	xml version="1.0" encoding="UTF-8"?
	<conference <="" th="" xmlns="urn:ietf:params:xml:ns:conference-info"></conference>
	xmlns:xsi="http://www.w3.org/2001/XMLSchema-instance"
	xmlns:piind="urn:oma:xml:poc:participant-info-ind"
	xsi:schemaLocation="urn:ietf:params:xml:ns:conference-info">

<conference-info entity=

"sip:OMA-Golf-buddies@networkX.net" state="full" version="1">

<users>

<user entity="sip:PoC-UserB@networkB.net" state="full">

<display-text>PoC User B</display-text>

<endpoint entity="sip:PoC-ClientB@networkB.net" piind:LocalQoE="Basic" piind:FDCFOSupported="true">

<status>connected</status>

<media id="1">

<type>audio</type>

<status>sendrecv</status>

</media>

</endpoint>

</user>

<user entity="sip:PoC-UserC@networkC.net" state="full">

<display-text>PoC User C</display-text>

<endpoint entity="sip:PoC-ClientC@networkC.net" piind:LocalQoE="Premium">

<status>connected</status>

<media id="1">

<type>audio</type>

<status>sendrecv</status>

```
</media>
```

</endpoint>

</user>

<user entity="sip:anonymous-1@anonymous.invalid" state="full">

<display-text>anonymous-1</display-text>

<endpoint entity="sip:anonymous-1@anonymous.invalid"
piind:LocalQoE="Premium" piind:FDCFOSupported="true">

<status>connected</status>

<media id="1"> <type>audio</type> <status>sendrecv</status> </media> </endpoint> </user> </users> </conference-info> </conference>

# 13. SIP NOTIFY request (from SIP/IP Core X to SIP/IP Core A)

The SIP/IP Core X forwards the SIP NOTIFY request to SIP/IP Core A.

Request-URI	sip:PoC-ServerA@networkA.net
SIP HEADERS	
Contact	<sip:poc-serverx@networkx.net></sip:poc-serverx@networkx.net>
Event:	conference
Content-Type:	application/conference-info+xml
Subscription-State:	active;expires=3600
XML MIME BODY	
	xml version="1.0" encoding="UTF-8"?
	<conference <="" th="" xmlns="urn:ietf:params:xml:ns:conference-info"></conference>
	xmlns:xsi="http://www.w3.org/2001/XMLSchema-instance"
	xmlns:piind="urn:oma:xml:poc:participant-info-ind"
	xsi:schemaLocation="urn:ietf:params:xml:ns:conference-info">
	<conference-info entity="&lt;/th"></conference-info>
	"sip:OMA-Golf-buddies@networkX.net" state="full" version="1">

<user entity="sip:PoC-UserB@networkB.net" state="full">

<display-text>PoC User B</display-text>

<endpoint entity="sip:PoC-ClientB@networkB.net" piind:LocalQoE="Basic" piind:FDCFOSupported="true">

<status>connected</status>

<media id="1">

<type>audio</type>

<status>sendrecv</status>

</media>

</endpoint>

</user>

<user entity="sip:PoC-UserC@networkC.net" state="full">

<display-text>PoC User C</display-text>

<endpoint entity="sip:PoC-ClientC@networkC.net" piind:LocalQoE="Premium">

<status>connected</status>

<media id="1">

<type>audio</type>

<status>sendrecv</status>

</media>

</endpoint>

</user>

<user entity="sip:anonymous-1@anonymous.invalid" state="full">

<display-text>anonymous-1</display-text>

<endpoint entity="sip:anonymous-1@anonymous.invalid"
piind:LocalQoE="Premium" piind:FDCFOSupported="true">

<status>connected</status>

<media id="1">

<type>audio</type>

<status>sendrecv</status>

</media> </endpoint> </user> </users> </conference-info> </conference>

# 14. SIP NOTIFY request (from SIP/IP Core A to PoC Server A)

The SIP/IP Core A forwards the SIP NOTIFY request to the PoC Server A.

	Request-URI	sip:PoC-ServerA	@networkA.net
--	-------------	-----------------	---------------

#### SIP HEADERS

Contact	<sip:poc-serverx@networkx.net></sip:poc-serverx@networkx.net>
Event:	conference
Content-Type:	application/conference-info+xml
Subscription-State:	active;expires=3600

# XML MIME BODY

<?xml version="1.0" encoding="UTF-8"?>

<conference xmlns="urn:ietf:params:xml:ns:conference-info" xmlns:xsi="http://www.w3.org/2001/XMLSchema-instance" xmlns:piind="urn:oma:xml:poc:participant-info-ind" xsi:schemaLocation="urn:ietf:params:xml:ns:conference-info">

<conference-info entity=

"sip:OMA-Golf-buddies@networkX.net" state="full" version="1">

<users>

<user entity="sip:PoC-UserB@networkB.net" state="full">

<display-text>PoC User B</display-text>

<endpoint entity="sip:PoC-ClientB@networkB.net" piind:LocalQoE="Basic" piind:FDCFOSupported="true">

<status>connected</status>

<media id="1"> <type>audio</type>

<status>sendrecv</status>

</media>

</endpoint>

</user>

<user entity="sip:PoC-UserC@networkC.net" state="full">

<display-text>PoC User C</display-text>

<endpoint entity="sip:PoC-ClientC@networkC.net" piind:LocalQoE="Premium">

<status>connected</status>

<media id="1">

<type>audio</type>

<status>sendrecv</status>

</media>

</endpoint>

</user>

<user entity="sip:anonymous-1@anonymous.invalid" state="full">

<display-text>anonymous-1</display-text>

<endpoint entity="sip:anonymous-1@anonymous.invalid"
piind:LocalQoE="Premium" piind:FDCFOSupported="true">

<status>connected</status>

<media id="1">

<type>audio</type>

<status>sendrecv</status>

</media>

</endpoint>

</user>

</conference-info>

</conference>

## 15. SIP NOTIFY request (from PoC Server A to SIP/IP Core A)

The PoC Server A forwards the SIP NOTIFY request to the SIP/IP Core A.

Request-URI sip:PoC-ClientA@networkA.net

## SIP HEADERS

Contact	<sip:poc-servera@networka.net></sip:poc-servera@networka.net>
Event:	conference
Content-Type:	application/conference-info+xml
Subscription-State:	active;expires=3600

#### XML MIME BODY

<?xml version="1.0" encoding="UTF-8"?>

<conference xmlns="urn:ietf:params:xml:ns:conference-info" xmlns:xsi="http://www.w3.org/2001/XMLSchema-instance" xmlns:piind="urn:oma:xml:poc:participant-info-ind" xsi:schemaLocation="urn:ietf:params:xml:ns:conference-info">

<conference-info entity=

"sip:OMA-Golf-buddies@networkX.net" state="full" version="1">

<users>

<user entity="sip:PoC-UserB@networkB.net" state="full">

<display-text>PoC User B</display-text>

<endpoint entity="sip:PoC-ClientB@networkB.net" piind:LocalQoE="Basic" piind:FDCFOSupported="true">

<status>connected</status>

<media id="1">

<type>audio</type>

<status>sendrecv</status>

</media>

</endpoint>

</user>

<user entity="sip:PoC-UserC@networkC.net" state="full">

<display-text>PoC User C</display-text>

<endpoint entity="sip:PoC-ClientC@networkC.net" piind:LocalQoE="Premium">

<status>connected</status>

<media id="1">

<type>audio</type>

<status>sendrecv</status>

</media>

</endpoint>

</user>

<user entity="sip:anonymous-1@anonymous.invalid" state="full">

<display-text>anonymous-1</display-text>

<endpoint entity="sip:anonymous-1@anonymous.invalid"
piind:LocalQoE="Premium" piind:FDCFOSupported="true">

<status>connected</status>

<media id="1">

<type>audio</type>

<status>sendrecv</status>

</media>

</endpoint>

</user>

</users>

</conference-info>

</conference>

## 16. SIP NOTIFY request (from SIP/IP Core A to PoC Client A)

The SIP/IP Core A forwards the SIP NOTIFY request to the PoC Client A.

Request-URI	sip:PoC-ClientA@networkA.net
SIP HEADERS	
Contact	<sip:poc-servera@networka.net></sip:poc-servera@networka.net>
Event:	conference
Content-Type:	application/conference-info+xml
Subscription-State:	active;expires=3600
XML MIME BODY	
	xml version="1.0" encoding="UTF-8"?

<conference xmlns="urn:ietf:params:xml:ns:conference-info" xmlns:xsi="http://www.w3.org/2001/XMLSchema-instance" xmlns:piind="urn:oma:xml:poc:participant-info-ind"

xsi:schemaLocation="urn:ietf:params:xml:ns:conference-info">

<conference-info entity=

"sip:OMA-Golf-buddies@networkX.net" state="full" version="1">

<users>

<user entity="sip:PoC-UserB@networkB.net" state="full">

<display-text>PoC User B</display-text>

<endpoint entity="sip:PoC-ClientB@networkB.net" piind:LocalQoE="Basic" piind:FDCFOSupported="true">

<status>connected</status>

<media id="1">

<type>audio</type>

<status>sendrecv</status>

</media>

</endpoint>

</user>

<user entity="sip:PoC-UserC@networkC.net" state="full">

<display-text>PoC User C</display-text>

<endpoint entity="sip:PoC-ClientC@networkC.net"
piind:LocalQoE="Premium">

<status>connected</status>

<media id="1">

<type>audio</type>

<status>sendrecv</status>

</media>

</endpoint>

</user>

<user entity="sip:anonymous-1@anonymous.invalid" state="full">

<display-text>anonymous-1</display-text>

<endpoint entity="sip:anonymous-1@anonymous.invalid"
piind:LocalQoE="Premium" piind:FDCFOSupported="true">

<status>connected</status>

<media id="1">

<type>audio</type>

<status>sendrecv</status>

</media>

</endpoint>

</user>

</users>

</conference-info>

</conference>

#### 17. SIP 200 "OK" response (from PoC Client A to SIP/IP Core A)

The PoC Client A sends the SIP 200 "OK" response to the SIP NOTIFY request to the SIP/IP Core A.

# 18. SIP 200 "OK" response (from SIP/IP Core A to PoC Server A)

The SIP/IP Core A forwards the SIP 200 "OK" response to the PoC Server A.

## 19. SIP 200 "OK" response (from PoC Server A to SIP/IP Core A)

The PoC Server A forwards the SIP 200 "OK" response to the SIP/IP Core A.

# 20. SIP 200 "OK" response (from SIP/IP Core A to SIP/IP Core X)

The SIP/IP Core A forwards the SIP 200 "OK" response to the SIP/IP Core X.

## 21. SIP 200 "OK" response (from SIP/IP Core X to PoC Server X)

The SIP/IP Core X forwards the SIP 200 "OK" response to the PoC Server X.

The following steps only happen if the subscription is active.

#### 22. The Participant PoC Client C leaves the PoC Session.

#### 23. SIP NOTIFY request (from PoC Server X to SIP/IP Core X)

The PoC Server X performing the Controlling PoC Function sends a SIP NOTIFY request to the SIP/IP Core X. This time only information about the Participant leaving the PoC Session is sent (referred to by the [RFC4575] as a "partial" output).

Request-URI	sip:PoC-ServerA@networkA.net
SIP HEADERS	
Contact	<sip:poc-serverx@networkx.net></sip:poc-serverx@networkx.net>
Event:	conference
Content-Type:	application/conference-info+xml
Subscription-State:	active;expires=3600
XML MIME BODY	
	xml version="1.0" encoding="UTF-8"?
	<conference <="" th="" xmlns="urn:ietf:params:xml:ns:conference-info"></conference>
	xmlns:xsi="http://www.w3.org/2001/XMLSchema-instance"
	xmlns:piind="urn:oma:xml:poc:participant-info-ind"
	xsi:schemaLocation="urn:ietf:params:xml:ns:conference-info">
	<conference-info entity="&lt;/th"></conference-info>
	"sip:OMA-Golf-buddies@networkX.net" state="partial" version="1">

<user entity="sip:PoC-UserC@networkC.net" state="full">

<display-text>PoC User C</display-text>

<endpoint entity="sip:PoC-ClientC@networkC.net" piind:LocalQoE="Premium">

<status>disconnected</status>

</endpoint>

</user>

</users>

</conference-info>

</conference>

## 24. SIP NOTIFY request (from SIP/IP Core X to SIP/IP Core A)

The SIP/IP Core X forwards the SIP NOTIFY request to the SIP/IP Core A.

Request-URI sip:PoC-ServerA@networkA.net

#### SIP HEADERS

Contact	<sip:poc-serverx@networkx.net></sip:poc-serverx@networkx.net>
Event:	conference
Content-Type:	application/conference-info+xml
Subscription-State:	active;expires=3600

#### XML MIME BODY

<?xml version="1.0" encoding="UTF-8"?>

<conference xmlns="urn:ietf:params:xml:ns:conference-info"

xmlns:xsi="http://www.w3.org/2001/XMLSchema-instance"

xmlns:piind="urn:oma:xml:poc:participant-info-ind"

xsi:schemaLocation="urn:ietf:params:xml:ns:conference-info">

<conference-info entity=

"sip:OMA-Golf-buddies@networkX.net" state="partial" version="1">

<user entity="sip:PoC-UserC@networkC.net" state="full">

<display-text>PoC User C</display-text>

<endpoint entity="sip:PoC-ClientC@networkC.net" piind:LocalQoE="Premium">

<status>disconnected</status>

</endpoint>

</user>

</users>

</conference-info>

</conference>

## 25. SIP NOTIFY request (from SIP/IP Core A to PoC Server A)

The SIP/IP Core A forwards the SIP NOTIFY request to the PoC Server A.

Request-URI sip:PoC-ServerA@networkA.net

#### SIP HEADERS

Contact	<sip:poc-serverx@networkx.net></sip:poc-serverx@networkx.net>
Event:	conference
Content-Type:	application/conference-info+xml
Subscription-State:	active;expires=3600

#### XML MIME BODY

<?xml version="1.0" encoding="UTF-8"?>

<conference xmlns="urn:ietf:params:xml:ns:conference-info"

xmlns:xsi="http://www.w3.org/2001/XMLSchema-instance"

xmlns:piind="urn:oma:xml:poc:participant-info-ind"

xsi:schemaLocation="urn:ietf:params:xml:ns:conference-info">

<conference-info entity=

"sip:OMA-Golf-buddies@networkX.net" state="partial" version="1">

<user entity="sip:PoC-UserC@networkC.net" state="full">

<display-text>PoC User C</display-text>

<endpoint entity="sip:PoC-ClientC@networkC.net" piind:LocalQoE="Premium">

<status>disconnected</status>

</endpoint>

</user>

</users>

</conference-info>

</conference>

# 26. SIP NOTIFY request (from PoC Server A to SIP/IP Core A)

The PoC Server A forwards the SIP NOTIFY request to the SIP/IP Core A.

Request-URI sip:PoC-ClientA@networkA.net

#### SIP HEADERS

Contact	<sip:poc-servera@networka.net></sip:poc-servera@networka.net>
Event:	conference
Content-Type:	application/conference-info+xml
Subscription-State:	active;expires=3600

#### XML MIME BODY

<?xml version="1.0" encoding="UTF-8"?>

<conference xmlns="urn:ietf:params:xml:ns:conference-info"

xmlns:xsi="http://www.w3.org/2001/XMLSchema-instance"

xmlns:piind="urn:oma:xml:poc:participant-info-ind"

xsi:schemaLocation="urn:ietf:params:xml:ns:conference-info">

<conference-info entity=

"sip:OMA-Golf-buddies@networkX.net" state="partial" version="1">

<user entity="sip:PoC-UserC@networkC.net" state="full">

<display-text>PoC User C</display-text>

<endpoint entity="sip:PoC-ClientC@networkC.net" piind:LocalQoE="Premium">

<status>disconnected</status>

</endpoint>

</user>

</users>

</conference-info>

</conference>

# 27. SIP NOTIFY request (from SIP/IP Core A to PoC Client A)

The SIP/IP Core A forwards the SIP NOTIFY request to the PoC Client A.

Request-URI sip:PoC-ClientA@networkA.net

# SIP HEADERS

Contact	<sip:poc-servera@networka.net></sip:poc-servera@networka.net>
Event:	conference
Content-Type:	application/conference-info+xml
Subscription-State:	active;expires=3600

# XML MIME BODY

<?xml version="1.0" encoding="UTF-8"?>

<conference xmlns="urn:ietf:params:xml:ns:conference-info" xmlns:xsi="http://www.w3.org/2001/XMLSchema-instance" xmlns:piind="urn:oma:xml:poc:participant-info-ind" xsi:schemaLocation="urn:ietf:params:xml:ns:conference-info">

<conference-info entity=

"sip:OMA-Golf-buddies@networkX.net" state="partial" version="1">

<users>

<user entity="sip:PoC-UserC@networkC.net" state="full">

<display-text>PoC User C</display-text>

<endpoint entity="sip:PoC-ClientC@networkC.net" piind:LocalQoE="Premium">

<status>disconnected</status>

</endpoint>

</user>

</users>

</conference-info>

</conference>

#### 28. SIP 200 "OK" response (from PoC Client A to SIP/IP Core A)

The PoC Client A sends the SIP 200 "OK" response to the SIP NOTIFY request to the SIP/IP Core A.

#### 29. SIP 200 "OK" response (from SIP/IP Core A to PoC Server A)

The SIP/IP Core A forwards the SIP 200 "OK" response to the PoC Server A.

#### 30. SIP 200 "OK" response (from PoC Server A to SIP/IP Core A)

The PoC Server A forwards the SIP 200 "OK" response to the SIP/IP Core A.

# 31. SIP 200 "OK" response (from SIP/IP Core A to SIP/IP Core X)

The SIP/IP Core A forwards the SIP 200 "OK" response to the SIP/IP Core X.

#### 32. SIP 200 "OK" response (from SIP/IP Core X to PoC Server X)

The SIP/IP Core X forwards the SIP 200 "OK" response to the PoC Server X.

# F.14.2 Participating PoC Function subscribing to Participant Information

This subclause shows an example on how one PoC Server performing the Participating PoC Function subscribes to Participant Information during an ongoing PoC Session.

PoC User D requested anonymity at the PoC Session establishment.

The example is valid for all types of PoC Sessions but only valid if the PoC Server performing the Participating PoC Function is acting as a B2BUA.

QoE Profiles feature is used in this flow so the Local QoE Profile used by each Participant is sent in the Participant Information.

PoC Clients B and D support FDCFO, while PoC Client C does not support FDCFO.

Figure 25 "A PoC Server performing the Participating PoC Function subscribes to Participant Information" shows the flow for the scenario.

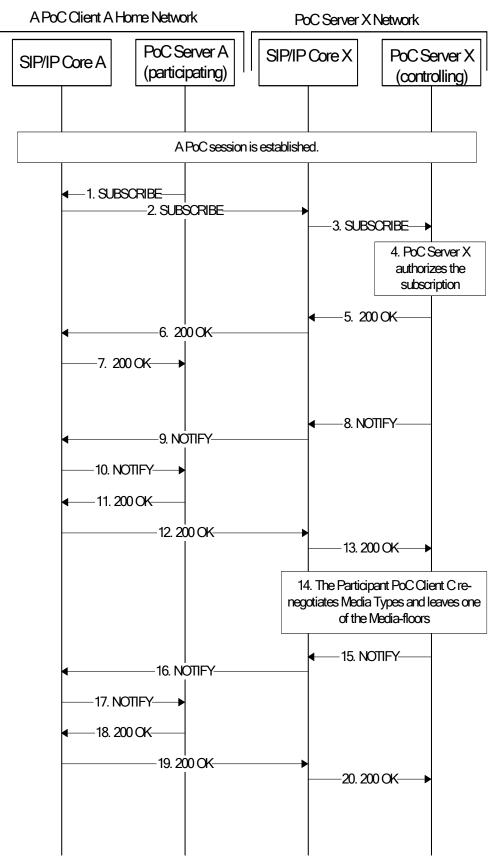


Figure 26: A PoC Server performing the Participating PoC Function subscribes to Participant Information.

The steps of the flows are as follows:

# 1. SIP SUBSCRIBE request (from PoC Server A to SIP/IP Core A)

The PoC Server A performing the Participating PoC Function need information about Participants in the PoC Session and sends a SIP SUBSCRIBE request to the SIP/IP Core A.

<b>Request-URI</b>	<sip:poc-sessionabcdef@poc-serverx.networkx.net;session=prearranged></sip:poc-sessionabcdef@poc-serverx.networkx.net;session=prearranged>
SIP HEADERS	
P-Asserted-Identity:	<sip:poc-servera@networka.net></sip:poc-servera@networka.net>
User-Agent:	PoC-serv/OMA2.0
Accept-Contact:	*;+g.poc.talkburst; require;explicit
Contact:	<sip:poc-servera@networka.net></sip:poc-servera@networka.net>
Event:	conference
Target-Dialog	Target-Dialog: fa77as7dad8-sd98ajzz@host.example.com
	;local-tag=kkaz-
	;remote-tag=6544
Expires:	3600

# 2. SIP SUBSCRIBE request (from SIP/IP Core A to SIP/IP Core X)

The SIP/IP Core A sends the SIP SUBSCRIBE request to the SIP/IP Core X based on the Request-URI.

Request-URI <sip:PoC-SessionABCDEF@PoC-ServerX.networkX.net;session=prearranged>

#### SIP HEADERS

P-Asserted-Identity:	<sip:poc-servera@networka.net></sip:poc-servera@networka.net>
User-Agent:	PoC-serv/OMA2.0
Accept-Contact:	*;+g.poc.talkburst; require;explicit
Contact:	<sip:poc-servera@networka.net></sip:poc-servera@networka.net>
Event:	conference
Target-Dialog	Target-Dialog: fa77as7dad8-sd98ajzz@host.example.com
	;local-tag=kkaz-
	;remote-tag=6544
Expires:	3600

# **3.** SIP SUBSCRIBE request (from SIP/IP Core X to PoC Server X)

The SIP/IP Core X sends the SIP SUBSCRIBE request to the PoC Server X performing the Controlling PoC Function based on the PoC Group Identity in the Request-URI and the PoC feature tag '+g.poc.talkburst' in the Accept-Contact header.

Request-URI	<sip:poc-sessionabcdef@poc-serverx.networkx.net;session=prearranged></sip:poc-sessionabcdef@poc-serverx.networkx.net;session=prearranged>
SIP HEADERS	
P-Asserted-Identity:	<sip:poc-servera@networka.net></sip:poc-servera@networka.net>
User-Agent:	PoC-serv/OMA2.0
Accept-Contact:	*;+g.poc.talkburst; require;explicit
Contact:	<sip:poc-servera@networka.net></sip:poc-servera@networka.net>
Event:	conference
Target-Dialog	Target-Dialog: fa77as7dad8-sd98ajzz@host.example.com
	;local-tag=kkaz-
	;remote-tag=6544
Expires:	3600

#### 4. The authorization (PoC Server X)

The PoC Server X authorizes the Participating PoC Function at the PoC Client A to receive Participant Information. The authorization is based on the content of the Target-Dialog.

# 5. SIP 200 "OK" response (from PoC Server X to SIP/IP Core X)

The authorization is successful and the PoC Server X (performing the Controlling PoC Function) sends the SIP 200 "OK" response to the SIP SUBSCRIBE request to SIP/IP Core X.

# SIP HEADERS

P-Asserted-Identity: <sip:PoC-ServerX@networkX.net>

Server: PoC-serv/OMA2.0

# 6. SIP 200 "OK" response (from SIP/IP Core X to SIP/IP Core A)

The SIP/IP Core X forwards the SIP 200 "OK" response to the SIP/IP Core A.

# SIP HEADERS

P-Asserted-Identity: <sip:PoC-ServerX@networkX.net>

Server: PoC-serv/OMA2.0

# 7. SIP 200 "OK" response (from SIP/IP Core A to PoC Server A)

The SIP/IP Core A forwards the SIP 200 "OK" response to the PoC Server A.

SIP HEADERS	
P-Asserted-Identity:	<sip:poc-serverx@networkx.net></sip:poc-serverx@networkx.net>
Server:	PoC-serv/OMA2.0

## 8. SIP NOTIFY request (from PoC Server X to SIP/IP Core X)

The PoC Server X performing the Controlling PoC Function collects information about all Participants in the PoC Session and sends a complete list of all Participants (referred to as a "full" output in the conference state event package) in a SIP NOTIFY request to the SIP/IP Core X.

In the coding example below the PoC-UserD participates anonymous in the PoC Session. However, the PoC Server X performing the Controlling PoC Function includes the identity of PoC-UserD anyway since the PoC Server A is a trusted network element.

<b>Request-URI</b>	sip:PoC-ServerA@networkA.net
SIP HEADERS	
Contact	<sip:poc-serverx@networkx.net></sip:poc-serverx@networkx.net>
Event:	conference
Content-Type:	application/conference-info+xml
Subscription-State:	active;expires=3600
XML MIME BODY	
	xml version="1.0" encoding="UTF-8"?
	<conference <="" th="" xmlns="urn:ietf:params:xml:ns:conference-info"></conference>
	xmlns:xsi="http://www.w3.org/2001/XMLSchema-instance"
	xmlns:piind="urn:oma:xml:poc:participant-info-ind"
	xsi:schemaLocation="urn:ietf:params:xml:ns:conference-info">
	<conference-info entity="&lt;/th"></conference-info>
	"sip:OMA-Golf-buddies@networkX.net" state="full" version="1">

<users>

<user entity="sip:PoC-UserB@networkB.net" state="full">

<display-text>PoC User B</display-text>

<endpoint entity="sip:PoC-ClientB@networkB.net" piind:LocalQoE="Basic" piind:FDCFOSupported="true">

<status>connected</status>

<media id="1">

<type>audio</type>

<status>sendrecv</status>

</media>

<media id="2">

<type>video</type>

<status>sendrecv</status>

</media>

</endpoint>

</user>

<user entity="sip:PoC-UserC@networkC.net" state="full">

<display-text>PoC User C</display-text>

<endpoint entity="sip:PoC-ClientC@networkC.net" piind:LocalQoE="Premium">

<status>connected</status>

<media id="1">

<type>audio</type>

<status>sendrecv</status>

</media>

</endpoint>

</user>

<user entity="sip:PoC-UserD@networkD.net" state="full">

<display-text>anonymous-1</display-text>

<endpoint entity="sip:anonymous-1@anonymous.invalid"

piind:LocalQoE="Premium" piind:FDCFOSupported="true">

<status>connected</status>

<media id="1">

<type>audio</type>

<status>sendrecv</status>

</media>

<media id="2">

<type>video</type>

<status>sendrecv</status>

</media>

</endpoint>

</user>

</users>

</conference-info>

</conference>

# 9. SIP NOTIFY request (from SIP/IP Core X to SIP/IP Core A)

The SIP/IP Core X forwards the SIP NOTIFY request to SIP/IP Core A.

Request-URI sip:PoC-ServerA@networkA.net

#### SIP HEADERS

- Contact <sip:PoC-ServerX@networkX.net>
- Event: conference
- Content-Type: application/conference-info+xml

Subscription-State: active;expires=3600

#### XML MIME BODY

<?xml version="1.0" encoding="UTF-8"?>

<conference xmlns="urn:ietf:params:xml:ns:conference-info" xmlns:xsi="http://www.w3.org/2001/XMLSchema-instance" xmlns:piind="urn:oma:xml:poc:participant-info-ind" xsi:schemaLocation="urn:ietf:params:xml:ns:conference-info">

<conference-info entity=

"sip:OMA-Golf-buddies@networkX.net" state="full" version="1">

<users>

<user entity="sip:PoC-UserB@networkB.net" state="full">

<display-text>PoC User B</display-text>

<endpoint entity="sip:PoC-ClientB@networkB.net" piind:LocalQoE="Basic" piind:FDCFOSupported="true">

<status>connected</status>

<media id="1">

<type>audio</type>

<status>sendrecv</status>

</media>

<media id="2">

<type>video</type>

<status>sendrecv</status>

</media>

</endpoint>

</user>

<user entity="sip:PoC-UserC@networkC.net" state="full">

<display-text>PoC User C</display-text>

<endpoint entity="sip:PoC-ClientC@networkC.net" piind:LocalQoE="Premium"> <status>connected</status>

<media id="1">

<type>audio</type>

<status>sendrecv</status>

</media>

</endpoint>

</user>

<user entity="sip:PoC-UserD@networkD.net" state="full">

<display-text>anonymous-1</display-text>

<endpoint entity="sip:anonymous-1@anonymous.invalid" piind:LocalQoE="Premium" piind:FDCFOSupported="true">

<status>connected</status>

<media id="1">

<type>audio</type>

<status>sendrecv</status>

</media>

<media id="2">

<type>video</type>

<status>sendrecv</status>

</media>

</endpoint>

</user>

</users>

</conference-info>

</conference>

#### 10. SIP NOTIFY request (from SIP/IP Core A to PoC Server A)

The SIP/IP Core A forwards the SIP NOTIFY request to the PoC Server A.

Request-URI sip:PoC-ServerA@networkA.net

# SIP HEADERS

Contact	<sip:poc-serverx@networkx.net></sip:poc-serverx@networkx.net>
Event:	conference
Content-Type:	application/conference-info+xml
Subscription-State:	active;expires=3600
XML MIME BODY	
	xml version="1.0" encoding="UTF-8"?
	<conference <="" th="" xmlns="urn:ietf:params:xml:ns:conference-info"></conference>
	xmlns:xsi="http://www.w3.org/2001/XMLSchema-instance"
	xmlns:piind="urn:oma:xml:poc:participant-info-ind"
	xsi:schemaLocation="urn:ietf:params:xml:ns:conference-info">
	<conference-info entity="&lt;/th"></conference-info>
	"sip:OMA-Golf-buddies@networkX.net" state="full" version="1">
	<users></users>
	<user entity="sip:PoC-UserB@networkB.net" state="full"></user>
	<display-text>PoC User B</display-text>
	<endpoint entity="sip:PoC-ClientB@networkB.net" piind:fdcfosupported="true" piind:localqoe="Basic"></endpoint>
	<status>connected</status>
	<media id="1"></media>
	<type>audio</type>
	<status>sendrecv</status>
	<media id="2"></media>
	<type>video</type>
	<status>sendrecv</status>

</media>

</endpoint>

</user>

<user entity="sip:PoC-UserC@networkC.net" state="full">

<display-text>PoC User C</display-text>

<endpoint entity="sip:PoC-ClientC@networkC.net" piind:LocalQoE="Premium">

<status>connected</status>

<media id="1">

<type>audio</type>

<status>sendrecv</status>

</media>

</endpoint>

</user>

<user entity="sip:PoC-UserD@networkD.net" state="full">

<display-text>anonymous-1</display-text>

<endpoint entity="sip:anonymous-1@anonymous.invalid" piind:LocalQoE="Premium" piind:FDCFOSupported="true">

<status>connected</status>

<media id="1">

<type>audio</type>

<status>sendrecv</status>

</media>

<media id="2">

<type>video</type>

<status>sendrecv</status>

</media>

</endpoint>

</user>

</conference-info>

</conference>

# 11. SIP 200 "OK" response (from PoC Server A to SIP/IP Core A)

The PoC Server A forwards the SIP 200 "OK" response to the SIP/IP Core A.

# 12. SIP 200 "OK" response (from SIP/IP Core A to SIP/IP Core X)

The SIP/IP Core A forwards the SIP 200 "OK" response to the SIP/IP Core X.

## 13. SIP 200 "OK" response (from SIP/IP Core X to PoC Server X)

The SIP/IP Core X forwards the SIP 200 "OK" response to the PoC Server X.

The following steps only happen if the subscription is active.

#### 14. The Participant PoC Client C re-negotiates Media Types and leaves one of the Media-floors.

## 15. SIP NOTIFY request (from PoC Server X to SIP/IP Core X)

The PoC Server X performing the Controlling PoC Function sends a SIP NOTIFY request to the SIP/IP Core X. This time only information about the Participant leaving the Media-floor is sent (referred to by the conference state event package as a "partial" output).

Request-URI	sip:PoC-ServerA@networkA.net
SIP HEADERS	
Contact	<sip:poc-serverx@networkx.net></sip:poc-serverx@networkx.net>
Event:	conference
Content-Type:	application/conference-info+xml
Subscription-State:	active;expires=3600
XML MIME BODY	
	xml version="1.0" encoding="UTF-8"?
	<conference <="" th="" xmlns="urn:ietf:params:xml:ns:conference-info"></conference>
	xmlns:xsi="http://www.w3.org/2001/XMLSchema-instance"
	xmlns:piind="urn:oma:xml:poc:participant-info-ind"
	xsi:schemaLocation="urn:ietf:params:xml:ns:conference-info">

<conference-info entity=

"sip:OMA-Golf-buddies@networkX.net" state="partial" version="1">

<users><user entity="sip:PoC-UserC@networkC.net" state="full">

<display-text>PoC User C</display-text>

<endpoint entity="sip:PoC-ClientC@networkC.net" piind:LocalQoE="Premium">

<status>connected</status>

<media id="1">

<type>audio</type>

<status>sendrecv</status>

</media>

<media id="2">

<type>video</type>

<status>inactive</status>

</media>

</endpoint>

</user>

</users>

</conference-info>

</conference>

## 16. SIP NOTIFY request (from SIP/IP Core X to SIP/IP Core A)

The SIP/IP Core X forwards the SIP NOTIFY request to the SIP/IP Core A.

Request-URI	sip:PoC-ServerA@networkA.net
-------------	------------------------------

#### SIP HEADERS

Contact	<sip:poc-serverx@networkx.net></sip:poc-serverx@networkx.net>
Event:	conference

**Content-Type:** application/conference-info+xml

Subscription-State:	active;expires=3600
XML MIME BODY	
	xml version="1.0" encoding="UTF-8"?
	<conference <="" th="" xmlns="urn:ietf:params:xml:ns:conference-info"></conference>
	xmlns:xsi="http://www.w3.org/2001/XMLSchema-instance"
	xmlns:piind="urn:oma:xml:poc:participant-info-ind"
	xsi:schemaLocation="urn:ietf:params:xml:ns:conference-info">
	<conference-info entity="&lt;/th"></conference-info>
	"sip:OMA-Golf-buddies@networkX.net" state="partial" version="1">
	<users></users>
	<user entity="sip:PoC-UserC@networkC.net" state="full"></user>
	<display-text>PoC User C</display-text>
	<endpoint <br="" entity="sip:PoC-ClientC@networkC.net">piind:LocalQoE="Premium"&gt;</endpoint>
	<status>connected</status>
	<media id="1"></media>
	<type>audio</type>
	<status>sendrecv</status>
	<media id="2"></media>
	<type>video</type>
	<status>inactive</status>

</conference-info>

</conference>

# 17. SIP NOTIFY request (from SIP/IP Core A to PoC Server A)

The SIP/IP Core A forwards the SIP NOTIFY request to the PoC Server A.

Request-URI sip:PoC-ServerA@networkA.	net
---------------------------------------	-----

#### SIP HEADERS

Contact	<sip:poc-serverx@networkx.net></sip:poc-serverx@networkx.net>
Event:	conference
<b>Content-Type:</b>	application/conference-info+xml
Subscription-State:	active;expires=3600

#### XML MIME BODY

<?xml version="1.0" encoding="UTF-8"?>

<conference xmlns="urn:ietf:params:xml:ns:conference-info"

xmlns:xsi="http://www.w3.org/2001/XMLSchema-instance"

xmlns:piind="urn:oma:xml:poc:participant-info-ind"

xsi:schemaLocation="urn:ietf:params:xml:ns:conference-info">

<conference-info entity=

"sip:OMA-Golf-buddies@networkX.net" state="partial" version="1">

<users>

<user entity="sip:PoC-UserC@networkC.net" state="full">

<display-text>PoC User C</display-text>

<endpoint entity="sip:PoC-ClientC@networkC.net" piind:LocalQoE="Premium">

<status>connected</status>

<media id="1">

<type>audio</type>

<status>sendrecv</status>

</media>

<media id="2">

<type>video</type>

<status>inactive</status>

</media>

</endpoint>

</user>

</users>

</conference-info>

</conference>

# 18. SIP 200 "OK" response (from PoC Server A to SIP/IP Core A)

The PoC Server A forwards the SIP 200 "OK" response to the SIP/IP Core A.

### 19. SIP 200 "OK" response (from SIP/IP Core A to SIP/IP Core X)

The SIP/IP Core A forwards the SIP 200 "OK" response to the SIP/IP Core X.

# 20. SIP 200 "OK" response (from SIP/IP Core X to PoC Server X)

The SIP/IP Core X forwards the SIP 200 "OK" response to the PoC Server X.

# F.15 Group Advertisement

This subclause shows an example of how one PoC User can send a Group Advertisement to PoC Group. The example includes authorization and Access Control. The example also includes sending of text content, a reference to media content and media content included in MIME body.

# F.15.1 Originating flow

This subclause describes the message flow between the sender of the Group Advertisement, i.e. the PoC Client A and the PoC Server A in the PoC Client A Home Network.

In this example the PoC Server A acts as proxy according to [RFC3261] and is not allowed to change the value of the headers User-Agent and Server, as specified in [RFC3428].

The flow is as shown in Figure 27 "PoC Client A sends Group Advertisement to a PoC Group".

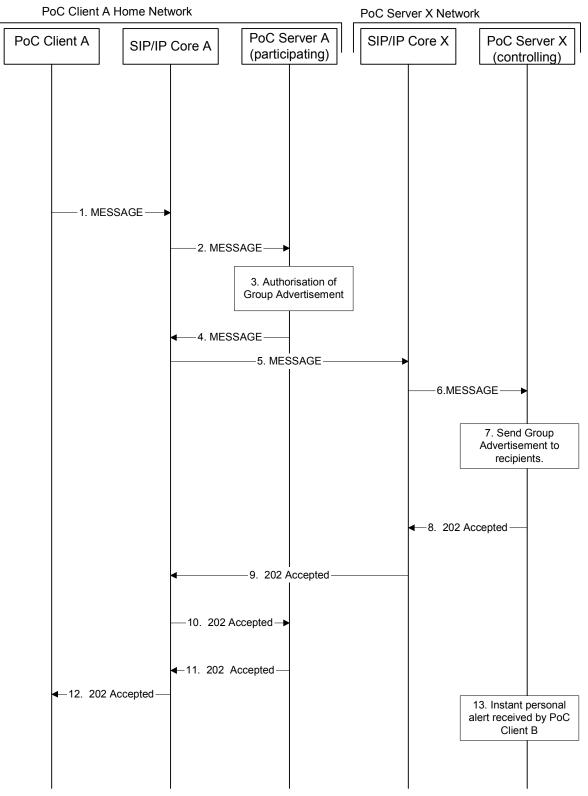


Figure 27: PoC Client A sends a Group Advertisement to a PoC Group

The steps of the flows are as follows:

# 1. SIP MESSAGE request (from PoC Client A to SIP/IP Core A)

The PoC Client A sends a SIP MESSAGE request to SIP/IP Core A. The Request-URI includes the PoC Group Address. The Accept-Contact header includes the PoC feature tag '+g.poc.groupad'.

Request-URI sip:OMA-Golf-buddies@networkX.net

### SIP HEADERS

<b>P-Preferred-Identity:</b>	"PoC User A" <sip:poc-usera@networka.net></sip:poc-usera@networka.net>
Accept-Contact:	*;+g.poc.groupad; require;explicit
User-Agent:	PoC-client/OMA2.0 Acme-Talk5000/v1.01
Content-Type:	multipart/mixed
Subject:	A message from Your travel guide!
Call-Info:	<http: poc-<br="" publicweb.networkb.net="" users="">UserA@networkA.net/myOwnPicture.jpg&gt;;purpose=icon</http:>

### XML MIME BODY

<b>Content-Type:</b>	application/vnd.poc.group-advertisement+xml
	xml version="1.0" encoding="UTF-8"?

<group-advertisement

xmlns="urn:oma:xml:poc:group-advertisement"

xmlns:xsi="http://www.w3.org/2001/XMLSchema-instance"

xsi:schemaLocation="urn:oma:xml:poc:group-advertisement">

<note>I set this group up for us golfers</note>

<group type="dialed-in">

<display-name>Golf Buddies</display-name>

<uri>sip:OMA-Golf-buddies@networkX.net </uri>

<supported-services>

<service enabler="poc">

<group-media>

<poc-speech>

</group-media>

</service>

</supported-services>

</group>

</group-advertisement>

### Included media content

**Content-Type:** text/directory;profile="vcard";charset=UTF-8

begin:vcard fn:Tom Howard n:Howard;Tom org:Albatross Tours EMAIL:TYPE=internet:POC-UserB@networkA.net version:3.0 end:vcard

# 2. SIP MESSAGE request (from SIP/IP Core A to PoC Server A)

The SIP/IP Core A forwards the SIP MESSAGE request to the PoC Server A based on the PoC feature tag '+g.poc.groupad' in the Accept-Contact header.

Request-URI sip:OMA-Golf-buddies@networkX.net

### SIP HEADERS

P-Asserted-Identity:	"PoC User A" <sip:poc-usera@networka.net></sip:poc-usera@networka.net>
Accept-Contact:	*;+g.poc.groupad; require;explicit
User-Agent:	PoC-client/OMA2.0 Acme-Talk5000/v1.01
Content-Type:	multipart/mixed
Subject:	A message from Your travel guide!
Call-Info:	<a href="http://publicweb.networkB.net/users/PoC-UserA@networkA.net/myOwnPicture.jpg">http://publicweb.networkB.net/users/PoC-UserA@networkA.net/myOwnPicture.jpg</a> ;purpose=icon

### XML MIME BODY

```
Content-Type:
                        application/vnd.poc.group-advertisement+xml
                        <?xml version="1.0" encoding="UTF-8"?>
                        <group-advertisement
                           xmlns="urn:oma:xml:poc:group-advertisement"
                           xmlns:xsi="http://www.w3.org/2001/XMLSchema-instance"
                           xsi:schemaLocation="urn:oma:xml:poc:group-advertisement">
                           <note>I set this group up for us golfers</note>
                           <group type="dialed-in">
                              <display-name>Golf Buddies</display-name>
                              <uri>sip:OMA-Golf-buddies@networkX.net </uri>
                              <supported-services>
                                 <service enabler="poc">
                                   <group-media>
                                      <poc-speech>
                                    </group-media>
                                 </service>
                               </supported-services>
                           </group>
                        </group-advertisement>
Included media content
Content-Type:
                        text/directory;profile="vcard";charset=UTF-8
                        begin:vcard
                        fn:Tom Howard
                        n:Howard;Tom
                        org:Albatross Tours
                        EMAIL:TYPE=internet:POC-UserB@networkA.net
                        version:3.0
```

end:vcard

# 3. The authorization (PoC Server A)

The PoC Server A authorizes the PoC User A at the PoC Client A to send a Group Advertisement.

# 4. MESSAGE request (from PoC Server A to SIP/IP Core A)

The PoC Server A forwards the SIP MESSAGE request to SIP/IP Core A.

<b>Request-URI</b>	sip:OMA-Golf-buddies@networkX.net
Request-URI	sip:OMA-Golf-buddles@networkX.net

### SIP HEADERS

P-Asserted-Identity:	"PoC User A" <sip:poc-usera@networka.net></sip:poc-usera@networka.net>
Accept-Contact:	*;+g.poc.groupad; require;explicit
User-Agent:	PoC-client/OMA2.0 Acme-Talk5000/v1.01
Content-Type:	multipart/mixed
Subject:	A message from Your travel guide!
Call-Info:	<http: poc-<br="" publicweb.networkb.net="" users="">UserA@networkA.net/myOwnPicture.jpg&gt;;purpose=icon</http:>

### XML MIME BODY

Content-Type:	application/vnd.poc.group-advertisement+xml
	xml version="1.0" encoding="UTF-8"?
	<group-advertisement< th=""></group-advertisement<>
	xmlns="urn:oma:xml:poc:group-advertisement"
	xmlns:xsi="http://www.w3.org/2001/XMLSchema-instance"
	xsi:schemaLocation="urn:oma:xml:poc:group-advertisement">
	<note>I set this group up for us golfers</note>
	<group type="dialed-in"></group>
	<display-name>Golf Buddies</display-name>
	<uri>sip:OMA-Golf-buddies@networkX.net </uri>
	<supported-services></supported-services>
	<service enabler="poc"></service>

<group-media>

<poc-speech></poc-speech>	
---------------------------	--

</group-media>

</service>

</supported-services>

</group>

</group-advertisement>

#### Included media content

Content-Type:	text/directory;profile="vcard";charset=UTF-8
	begin:vcard
	fn:Tom Howard
	n:Howard;Tom
	org:Albatross Tours
	EMAIL:TYPE=internet:POC-UserB@networkA.net
	version:3.0
	end:vcard

# 5. SIP MESSAGE request (from SIP/IP Core A to SIP/IP Core X)

The SIP/IP Core A forwards the SIP MESSAGE request to the SIP/IP Core X.

Request-URI sip:OMA-Golf-buddies@networkX.net

### SIP HEADERS

P-Asserted-Identity:	"PoC User A" <sip:poc-usera@networka.net></sip:poc-usera@networka.net>
Accept-Contact:	*;+g.poc.groupad; require;explicit
User-Agent:	PoC-client/OMA2.0 Acme-Talk5000/v1.01
Content-Type:	multipart/mixed
Subject:	A message from Your travel guide!
Call-Info:	<http: poc-<br="" publicweb.networkb.net="" users="">UserA@networkA.net/myOwnPicture.jpg&gt;;purpose=icon</http:>

### XML MIME BODY

```
Content-Type:
                        application/vnd.poc.group-advertisement+xml
                        <?xml version="1.0" encoding="UTF-8"?>
                        <group-advertisement
                           xmlns="urn:oma:xml:poc:group-advertisement"
                           xmlns:xsi="http://www.w3.org/2001/XMLSchema-instance"
                           xsi:schemaLocation="urn:oma:xml:poc:group-advertisement">
                           <note>I set this group up for us golfers</note>
                           <group type="dialed-in">
                              <display-name>Golf Buddies</display-name>
                              <uri>sip:OMA-Golf-buddies@networkX.net </uri>
                              <supported-services>
                                 <service enabler="poc">
                                   <group-media>
                                      <poc-speech>
                                    </group-media>
                                 </service>
                               </supported-services>
                           </group>
                        </group-advertisement>
Included media content
Content-Type:
                        text/directory;profile="vcard";charset=UTF-8
                        begin:vcard
                        fn:Tom Howard
                        n:Howard;Tom
                        org:Albatross Tours
                        EMAIL:TYPE=internet:POC-UserB@networkA.net
                        version:3.0
```

end:vcard

# 6. SIP MESSAGE request (from SIP/IP Core X to PoC Server X)

The SIP/IP Core X forwards the SIP MESSAGE request to the PoC Server X.

Request-URI sip:OMA-Golf-buddies@networkX.net

# SIP HEADERS

P-Asserted-Identity:	"PoC User A" <sip:poc-usera@networka.net></sip:poc-usera@networka.net>
Accept-Contact:	*;+g.poc.groupad; require;explicit
User-Agent:	PoC-client/OMA2.0 Acme-Talk5000/v1.01
Content-Type:	multipart/mixed
Subject:	A message from Your travel guide!
Call-Info:	<http: poc-<br="" publicweb.networkb.net="" users="">UserA@networkA.net/myOwnPicture.jpg&gt;;purpose=icon</http:>

### XML MIME BODY

Content-Type:	application/vnd.poc.group-advertisement+xml
	xml version="1.0" encoding="UTF-8"?
	<group-advertisement< th=""></group-advertisement<>
	xmlns="urn:oma:xml:poc:group-advertisement"
	xmlns:xsi="http://www.w3.org/2001/XMLSchema-instance"
	xsi:schemaLocation="urn:oma:xml:poc:group-advertisement">
	<note>I set this group up for us golfers</note>
	<group type="dialed-in"></group>
	<display-name>Golf Buddies</display-name>
	<uri>sip:OMA-Golf-buddies@networkX.net </uri>
	<supported-services></supported-services>
	<service enabler="poc"></service>
	<group-media></group-media>
	<poc-speech></poc-speech>

</service>

</supported-services>

</group>

</group-advertisement>

### Included media content

<b>Content-Type:</b>	text/directory;profile="vcard";charset=UTF-8
----------------------	--

begin:vcard fn:Tom Howard n:Howard;Tom org:Albatross Tours EMAIL:TYPE=internet:POC-UserB@networkA.net version:3.0 end:vcard

# 7. The sending of the Group Advertisement (PoC Server X)

The PoC Server X initiates the sending of the Group Advertisement to the recipients including PoC Client B as described in subclause F.15.2 "*Terminating flow*".

# 8. SIP 202 "Accepted" response (from PoC Server X to SIP/IP Core X)

A SIP 202 "Accepted" response is sent by PoC Server X to SIP/IP Core X.

### SIP HEADERS

P-Asserted-Identity: <sip:PoC-ServerX@networkX.net>

Server: PoC-serv/OMA2.0

# 9. SIP 202 "Accepted" response (from SIP/IP Core X to SIP/IP Core A)

SIP/IP Core X forwards the SIP 202 "Accepted" response to SIP/IP Core A.

# SIP HEADERS

<b>P-Asserted-Identity:</b>	<sip:poc-serverx@networkx.net></sip:poc-serverx@networkx.net>
-----------------------------	---

Server: PoC-serv/OMA2.0

SIP HEADERS

# 10. SIP 202 "Accepted" response (from SIP/IP Core A to PoC Server A)

SIP/IP Core A forwards the SIP 202 "Accepted" response to PoC Server A.

P-Asserted-Identity:	<sip:poc-serverx@networkx.net></sip:poc-serverx@networkx.net>
Server:	PoC-serv/OMA2.0

# 11. SIP 202 "Accepted" response (from PoC Server A to SIP/IP Core A)

PoC Server A forwards the SIP 202 "Accepted" response to SIP/IP Core A.

SIP HEADERS	
P-Asserted-Identity:	<sip:poc-serverx@networkx.net></sip:poc-serverx@networkx.net>
Server:	PoC-serv/OMA2.0

# 12. SIP 202 "Accepted" response (from SIP/IP Core A to PoC Client A)

SIP/IP Core A forwards the SIP 202 "Accepted" response to PoC Client A.

SIP HEADERS	
P-Asserted-Identity:	<sip:poc-serverx@networkx.net></sip:poc-serverx@networkx.net>
Server:	PoC-serv/OMA2.0

### 13. The receival of an acknowledgment (from PoC Client B Network to PoC Server X)

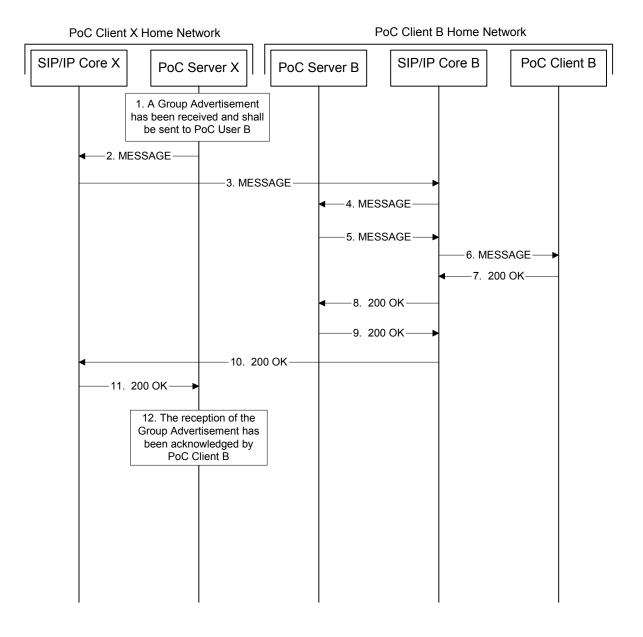
The PoC Server X receives an acknowledgment from the PoC Client B Network that the PoC Client B has received the Group Advertisement.

# F.15.2 Terminating flow

This subclause describes the message flow between the receiver of the Group Advertisement, i.e. the PoC Client B and the PoC Server B in the PoC Client B Home Network.

In this example the PoC Server B acts as proxy according to [RFC3261] and is not allowed to change the value of the headers User-Agent and Server, as specified in [RFC3428].

The flow is as shown in Figure 28 "PoC Client B receives a Group Advertisement from PoC Client A".



### Figure 28: PoC Client B receives a Group Advertisement from PoC Client A

The steps of the flows are as follows:

# 1. The receival of a Group Advertisement (PoC Server X)

The PoC Server X receives an authorized request from a PoC User A to send a Group Advertisement to a PoC Group that includes PoC User B.

# 2. SIP MESSAGE request (from PoC Server X to SIP/IP Core X)

The PoC Server X sends a SIP MESSAGE request to the SIP/IP Core X. The Request-URI includes the PoC Address of the PoC User B and an Accept-Contact header with the PoC feature tag '+g.poc.groupad'.

Request-URI sip:PoC-UserB@networkB.net

### SIP HEADERS

P-Asserted-Identity:	"PoC User A" <sip:poc-usera@networka.net></sip:poc-usera@networka.net>
Accept-Contact:	*;+g.poc.groupad; require;explicit
User-Agent:	PoC-serv/OMA2.0
Content-Type:	multipart/mixed
Subject:	A message from Your travel guide!
Call-Info:	<http: poc-<br="" publicweb.networkb.net="" users="">UserA@networkA.net/myOwnPicture.jpg&gt;;purpose=icon</http:>

#### XML MIME BODY

<b>Content-Type:</b>	application/vnd.poc.group-advertisement+xml
	xml version="1.0" encoding="UTF-8"?

<group-advertisement

xmlns="urn:oma:xml:poc:group-advertisement" xmlns:xsi="http://www.w3.org/2001/XMLSchema-instance"

xsi:schemaLocation="urn:oma:xml:poc:group-advertisement">

<note>I set this group up for us golfers</note>

<group type="dialed-in">

<display-name>Golf Buddies</display-name>

<uri>sip:OMA-Golf-buddies@networkX.net </uri>

<supported-services>

<service enabler="poc">

<group-media>

<poc-speech>

</group-media>

</service>

</supported-services>

</group>

</group-advertisement>

Included media content

Content-Type: text/directory;profile="vcard";charset=UTF-8

begin:vcard fn:Tom Howard n:Howard;Tom org:Albatross Tours EMAIL:TYPE=internet:POC-UserB@networkA.net version:3.0 end:vcard

# 3. SIP MESSAGE request (from SIP/IP Core X to SIP/IP Core B)

The SIP/IP Core X sends the SIP MESSAGE request to the SIP/IP Core B based on the PoC Address of the PoC User B.

### SIP HEADERS

P-Asserted-Identity:	"PoC User A" <sip:poc-usera@networka.net></sip:poc-usera@networka.net>
Accept-Contact:	*;+g.poc.groupad; require;explicit
User-Agent:	PoC-serv/OMA2.0
Content-Type:	multipart/mixed
Subject:	A message from Your travel guide!
Call-Info:	<http: poc-<br="" publicweb.networkb.net="" users="">UserA@networkA.net/myOwnPicture.jpg&gt;;purpose=icon</http:>

# XML MIME BODY

Content-Type:	application/vnd.poc.group-advertisement+xml
	xml version="1.0" encoding="UTF-8"?

<group-advertisement

xmlns="urn:oma:xml:poc:group-advertisement"

xmlns:xsi="http://www.w3.org/2001/XMLSchema-instance"

xsi:schemaLocation="urn:oma:xml:poc:group-advertisement">

<note>I set this group up for us golfers</note>

<group type="dialed-in">

<display-name>Golf Buddies</display-name>

<uri>sip:OMA-Golf-buddies@networkX.net </uri>

<supported-services>

<service enabler="poc">

<group-media>

<poc-speech>

</group-media>

</service>

</supported-services>

</group>

</group-advertisement>

Included media content

Content-Type: text/directory;profile="vcard";charset=UTF-8 begin:vcard fn:Tom Howard n:Howard;Tom org:Albatross Tours EMAIL:TYPE=internet:POC-UserB@networkA.net version:3.0 end:vcard

### 4. SIP MESSAGE request (from SIP/IP Core B to PoC Server B)

The SIP/IP Core B sends the SIP MESSAGE request to the PoC Server B based on the PoC feature tag '+g.poc.groupad' in the Accept Contact.

Request-URI sip:PoC-UserB@networkB.net

#### SIP HEADERS

P-Asserted-Identity:	"PoC User A" <sip:poc-usera@networka.net></sip:poc-usera@networka.net>
Accept-Contact:	*;+g.poc.groupad; require;explicit
User-Agent:	PoC-serv/OMA2.0
Content-Type:	multipart/mixed
Subject:	A message from Your travel guide!
Call-Info:	<http: poc-<br="" publicweb.networkb.net="" users="">UserA@networkA.net/myOwnPicture.jpg&gt;;purpose=icon</http:>
XML MIME BODY	
Content-Type:	application/vnd.poc.group-advertisement+xml
	xml version="1.0" encoding="UTF-8"?
	<group-advertisement< th=""></group-advertisement<>
	xmlns="urn:oma:xml:poc:group-advertisement"
	xmlns:xsi="http://www.w3.org/2001/XMLSchema-instance"
	xsi:schemaLocation="urn:oma:xml:poc:group-advertisement">
	<note>I set this group up for us golfers</note>
	<group type="dialed-in"></group>
	<display-name>Golf Buddies</display-name>
	<uri>sip:OMA-Golf-buddies@networkX.net </uri>
	<supported-services></supported-services>
	<service enabler="poc"></service>
	<group-media></group-media>
	<pre>&gt;poc-speech&gt;</pre>

Included media content

**Content-Type:** 

text/directory;profile="vcard";charset=UTF-8

begin:vcard fn:Tom Howard n:Howard;Tom org:Albatross Tours EMAIL:TYPE=internet:POC-UserB@networkA.net version:3.0 end:vcard

# 5. SIP MESSAGE request (from PoC Server B to SIP/IP Core B)

The PoC Server B performs Access Control and determines that the PoC User A at the PoC Client A is authorized to send a Group Advertisement to the PoC User B. The PoC Server B sends the SIP MESSAGE request to the SIP/IP Core.

Request-URI sip:PoC-UserE	B@networkB.net
---------------------------	----------------

### SIP HEADERS

P-Asserted-Identity:	"PoC User A" <sip:poc-usera@networka.net></sip:poc-usera@networka.net>
Accept-Contact:	*;+g.poc.groupad; require;explicit
User-Agent:	PoC-serv/OMA2.0
Content-Type:	multipart/mixed
Subject:	A message from Your travel guide!
Call-Info:	<http: poc-<br="" publicweb.networkb.net="" users="">UserA@networkA.net/myOwnPicture.jpg&gt;;purpose=icon</http:>

XML	MIME	BODY

Content-Type:	application/vnd.poc.group-advertisement+xml
	xml version="1.0" encoding="UTF-8"?

<group-advertisement

xmlns="urn:oma:xml:poc:group-advertisement" xmlns:xsi="http://www.w3.org/2001/XMLSchema-instance" xsi:schemaLocation="urn:oma:xml:poc:group-advertisement"> <note>I set this group up for us golfers</note>

<group type="dialed-in">

<display-name>Golf Buddies</display-name>

<uri>sip:OMA-Golf-buddies@networkX.net </uri>

<supported-services>

<service enabler="poc">

<group-media>

<poc-speech>

</group-media>

</service>

</supported-services>

</group>

</group-advertisement>

Included media content

Content-Type: text/directory;profile="vcard";charset=UTF-8 begin:vcard fn:Tom Howard n:Howard;Tom org:Albatross Tours EMAIL:TYPE=internet:POC-UserB@networkA.net version:3.0 end:vcard

# 6. SIP MESSAGE request (from SIP/IP Core B to PoC Client B)

The SIP IP/Core B sends the SIP MESSAGE to the PoC Client B based on information stored during registration.

Request-URI sip:PoC-UserB@networkB.net

SIP HEADERS

P-Asserted-Identity:	"PoC User A" <sip:poc-usera@networka.net></sip:poc-usera@networka.net>
Accept-Contact:	*;+g.poc.groupad; require;explicit
User-Agent:	PoC-serv/OMA2.0
Content-Type:	multipart/mixed
Subject:	A message from Your travel guide!
Call-Info:	<http: poc-<br="" publicweb.networkb.net="" users="">UserA@networkA.net/myOwnPicture.jpg&gt;;purpose=icon</http:>
XML MIME BODY	
Content-Type:	application/vnd.poc.group-advertisement+xml
	xml version="1.0" encoding="UTF-8"?
	<group-advertisement< th=""></group-advertisement<>
	xmlns="urn:oma:xml:poc:group-advertisement"
	xmlns:xsi="http://www.w3.org/2001/XMLSchema-instance"
	xsi:schemaLocation="urn:oma:xml:poc:group-advertisement">
	<note>I set this group up for us golfers</note>
	<group type="dialed-in"></group>
	<display-name>Golf Buddies</display-name>
	<uri>sip:OMA-Golf-buddies@networkX.net </uri>
	<supported-services></supported-services>
	<service enabler="poc"></service>
	<group-media></group-media>
	<pre>&gt;poc-speech&gt;</pre>

Included media content

### **Content-Type:**

text/directory;profile="vcard";charset=UTF-8

begin:vcard fn:Tom Howard n:Howard;Tom org:Albatross Tours EMAIL:TYPE=internet:POC-UserB@networkA.net version:3.0 end:vcard

# 7. SIP 200 "OK" response (from PoC Client B to SIP/IP Core B)

The PoC Client B sends a SIP 200 "OK" response to the SIP/IP Core B in order to acknowledge that the Group Advertisement was received. The SIP 200 "OK" response is sent along the signalling path to the PoC Server A.

### SIP HEADERS

Server: PoC-client/OMA2.0 Acme-Talk5000/v1.01

### 8. SIP 200 "OK" response (from SIP/IP Core B to PoC Server B)

The SIP/IP Core B forwards the SIP 200 "OK" response to PoC Server B.

### SIP HEADERS

P-Asserted-Identity:	"PoC User B" <sip:poc-clientb@networkb.net></sip:poc-clientb@networkb.net>
Server:	PoC-client/OMA2.0 Acme-Talk5000/v1.01

### 9. SIP 200 "OK" response (from PoC Server B to SIP/IP Core B)

The PoC Server B forwards the SIP 200 "OK" response to SIP/IP Core B.

#### SIP HEADERS

P-Asserted-Identity:	"PoC User B" <sip:poc-clientb@networkb.net></sip:poc-clientb@networkb.net>
Server:	PoC-client/OMA2.0 Acme-Talk5000/v1.010

### 10. SIP 200 "OK" response (from SIP/IP Core B to SIP/IP Core X)

The SIP/IP Core B forwards the SIP 200 "OK" response SIP/IP Core X.

### SIP HEADERS

P-Asserted-Identity:	"PoC User B" <sip:poc-clientb@networkb.net></sip:poc-clientb@networkb.net>
Server:	PoC-client/OMA2.0 Acme-Talk5000/v1.01

# 11. SIP 200 "OK" response (from SIP/IP Core to PoC Server X)

The SIP/IP Core X forwards the SIP 200 "OK" response to PoC Server X.

### SIP HEADERS

P-Asserted-Identity:	"PoC User B" <sip:poc-clientb@networkb.net></sip:poc-clientb@networkb.net>
Server:	PoC-client/OMA2.0 Acme-Talk5000/v1.01

# 12. The sending of the acknowledgement (PoC Server X to PoC Client A)

The PoC Server X sends the acknowledgment to the PoC Client A as shown in Figure 27 "PoC Client A sends a Group Advertisement to a PoC Group".

# F.16 Dispatch PoC Session establishment

# F.16.1 Originating flow – Invite the whole group – unconfirmed case

The signalling sequences in this subclause show the establishment of the Dispatch PoC Session using on-demand signalling in the originating side. As a prerequisite for the on-demand signalling, PoC Client needs to be registered.

This flow shows the signalling sequence for the case of inviting the whole Dispatch PoC Group. If a subset of the Dispatch PoC Group is invited, the Dispatch Type uri-parameter is set to "dispatch=sub-group" and a Content-Type header with the value "multipart/mixed" and a MIME resource-lists body with the PoC Address(es) of the Invited PoC User(s) are also included.

QoE Profiles feature is used in this flow, PoC Client A requests Professional QoE Profile and the QoE Profile defined for the Dispatch PoC Group is also Professional QoE Profile.

This flow shows the signalling sequence for the unconfirmed case. In this case a SIP 183 "Session Progress" response is received from the terminating side before a SIP 200 "OK" response is sent, PoC Server performing the Controlling PoC Function, sends a SIP 200 "OK" response to the PoC Client. In this flow the media buffering is supported and the TBCP Talk Burst Granted is sent after the SIP 183 "Session Progress" is received. If buffering is not supported the TBCP Talk Burst Granted is sent after the SIP 200 "OK" is received. The flow is as shown in Figure 29 "*Dispatch PoC Session establishment with the whole Dispatch PoC Group on the originating side using on-demand signalling, unconfirmed case*".

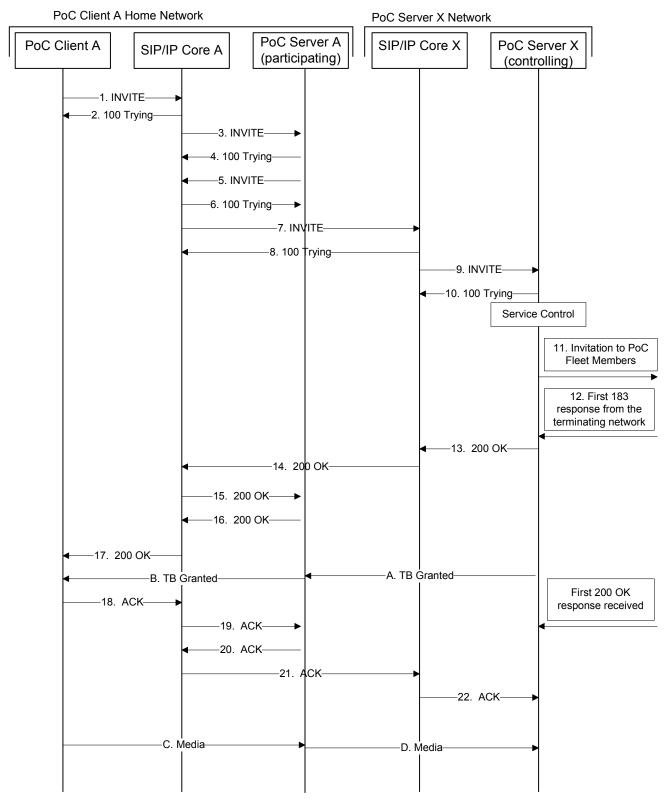


Figure 29: Dispatch PoC Session establishment with the whole Dispatch PoC Group on the originating side using ondemand signalling, unconfirmed case

The steps of the flows are as follows:

1. SIP INVITE request (from PoC Client A to SIP/IP Core A)

The PoC Client receives a request from the PoC User to establish a Dispatch PoC Session as PoC Dispatcher and sends a SIP INVITE request to the SIP/IP Core A. The SIP INVITE request includes the Dispatch PoC Group Identity in the Request-URI.

Request-URI	<sip:oma-highway-maintenance- Company@networkX.net;session=prearranged&gt;; dispatch=entire-group;</sip:oma-highway-maintenance- 
SIP HEADERS	
P-Preferred-Identity:	"PoC User A" <sip:poc-usera@networka.net></sip:poc-usera@networka.net>
Accept-Contact:	*;+g.poc.talkburst; require;explicit
User-Agent:	PoC-client/OMA2.0 Acme-Talk5000/v1.01
Contact:	<sip:poc-clienta.networka.net>;+g.poc.talkburst; +g.poc.dispatcher;</sip:poc-clienta.networka.net>
Supported:	timer
Session-Expires:	1800;refresher=uac
Allow:	INVITE,ACK,CANCEL,BYE,REFER,MESSAGE,SUBSCRIBE, NOTIFY,PUBLISH,OPTIONS
Priv-Answer-Mode:	Auto

# **SDP PARAMETERS**

c=	IN IP6 5555::aaa:bbb:ccc:ddd
a=	poc-qoe:professional
m=	audio 3456 RTP/AVP 97
a=	rtpmap:97 AMR
a=	rtep:5560
a=	label:1
m=	video 4567 RTP/AVP 34
a=	rtpmap:34 H263/90000
a=	rtep:5570
a=	label:2
m=	application 2000 udp TBCP
a=	<pre>fmtp:TBCP multimedia=1;queuing=1; tb_priority=2; timestamp=1</pre>
a=	floorid:0 mstrm:1 2

# 2. SIP 100 "Trying" response (from SIP/IP Core A to PoC Client A)

The SIP/IP Core A sends a SIP 100 "Trying" response to the PoC Client A.

# 3. SIP INVITE request (from SIP/IP Core A to PoC Server A)

The SIP/IP Core A sends the SIP INVITE request to the PoC Server A.

Request-URI	<sip:oma-highway-maintenance-< th=""></sip:oma-highway-maintenance-<>
	Company@networkX.net;session=prearranged>; dispatch=entire-group;

### SIP HEADERS

P-Asserted-Identity:	"PoC User A" <sip:poc-usera@networka.net></sip:poc-usera@networka.net>
Accept-Contact:	*;+g.poc.talkburst; require;explicit
User-Agent:	PoC-client/OMA2.0 Acme-Talk5000/v1.01
Contact:	<sip:poc-clienta.networka.net>;+g.poc.talkburst; +g.poc.dispatcher;</sip:poc-clienta.networka.net>
Supported:	timer
Session-Expires:	1800;refresher=uac
Allow:	INVITE,ACK,CANCEL,BYE,REFER,MESSAGE,SUBSCRIBE, NOTIFY,PUBLISH,OPTIONS
Priv-Answer-Mode:	Auto

c=	IN IP6 5555::aaa:bbb:ccc:ddd
a=	poc-qoe:professional
m=	audio 3456 RTP/AVP 97
a=	rtpmap:97 AMR
a=	rtep:5560
a=	label:1
m=	video 4567 RTP/AVP 34
a=	rtpmap:34 H263/90000
a=	rtcp:5570
a=	label:2
m=	application 2000 udp TBCP
a=	<pre>fmtp:TBCP multimedia=1; queuing=1; tb_priority=2; timestamp=1</pre>
a=	floorid:0 mstrm:1 2

# 4. SIP 100 "Trying" response (from PoC Server A to SIP/IP Core A)

The PoC Server A sends a SIP 100 "Trying" response to the SIP/IP Core A.

# 5. SIP INVITE request (from PoC Server A to SIP/IP Core A)

Using the Dispatch PoC Group Identity the PoC Server A determines that the Dispatch PoC Group is owned by another PoC Server and sends the SIP INVITE request to the SIP/IP Core A. The SIP INVITE request includes the Dispatch PoC Group Identity in the Request-URI.

Request-URI	<sip:oma-highway-maintenance-< th=""></sip:oma-highway-maintenance-<>
	Company@networkX.net;session=prearranged>; dispatch=entire-group;

### SIP HEADERS

<b>P-Asserted-Identity:</b>	"PoC User A" <sip:poc-usera@networka.net></sip:poc-usera@networka.net>
Accept-Contact:	*;+g.poc.talkburst; require;explicit
User-Agent:	PoC-serv/OMA2.0
Contact:	<sip:poc-sessionabcdef@poc-servera.networka.net>;+g.poc.talkburst; +g.poc.dispatcher;</sip:poc-sessionabcdef@poc-servera.networka.net>
Supported:	timer
Session-Expires:	1800;refresher=uac
Allow:	INVITE,ACK,CANCEL,BYE,REFER,MESSAGE,SUBSCRIBE, NOTIFY,PUBLISH,OPTIONS
Priv-Answer-Mode:	Auto

<b>c</b> =	IN IP6 50555::ccc:ddd:aaa:bbb
a=	poc-qoe:professional
m=	audio 53456 RTP/AVP 97 98
a=	rtpmap:97 AMR
a=	rtpmap:98 EVRC/8000
a=	rtcp:53080
a=	label:1
m=	video 54567 RTP/AVP 34
a=	rtpmap:34 H263/90000
a=	rtcp:53090
a=	label:2
m=	Application 50000 udp TBCP

**a**= fmtp:TBCP multimedia=1; queuing=1; tb\_priority=2; timestamp=1

a= floorid:0 mstrm:1 2

# 6. SIP 100 "Trying" response (from SIP/IP Core A to PoC Server A)

The SIP/IP Core A sends a SIP 100 "Trying" response to the PoC Server A.

### 7. SIP INVITE request (from SIP/IP Core A to SIP/IP Core X)

Based on the Dispatch PoC Group Identity in the Request-URI the SIP/IP Core A sends the SIP INVITE request to the SIP/IP Core X.

Request-URI	<sip:oma-highway-maintenance-< th=""></sip:oma-highway-maintenance-<>	
	Company@networkX.net;session=prearranged>; dispatch=entire-group;	

### SIP HEADERS

P-Asserted-Identity:	"PoC User A" <sip:poc-usera@networka.net></sip:poc-usera@networka.net>
Accept-Contact:	*;+g.poc.talkburst; require;explicit
User-Agent:	PoC-serv/OMA2.0
Contact:	<sip:poc-sessionabcdef@poc-servera.networka.net>;+g.poc.talkburst; +g.poc.dispatcher;</sip:poc-sessionabcdef@poc-servera.networka.net>
Supported:	timer
Session-Expires:	1800;refresher=uac
Allow:	INVITE,ACK,CANCEL,BYE,REFER,MESSAGE,SUBSCRIBE, NOTIFY,PUBLISH,OPTIONS
Priv-Answer-Mode:	Auto

<b>c</b> =	IN IP6 50555::ccc:ddd:aaa:bbb
a=	poc-qoe:professional
m=	audio 53456 RTP/AVP 97 98
a=	rtpmap:97 AMR
a=	rtpmap:98 EVRC/8000
a=	rtcp:53080
a=	label:1
m=	video 54567 RTP/AVP 34
a=	rtpmap:34 H263/90000

a=	rtcp:53090
a=	label:2
m=	Application 50000 udp TBCP
a=	<pre>fmtp:TBCP multimedia=1; queuing=1; tb_priority=2; timestamp=1</pre>
a=	floorid:0 mstrm:1 2

# 8. SIP 100 "Trying" response (from SIP/IP Core X to SIP/IP Core A)

The SIP/IP Core X sends a SIP 100 "Trying" response to the SIP/IP Core A.

# 9. SIP INVITE request (from SIP/IP Core X to PoC Server X)

The SIP/IP Core X sends the SIP INVITE request to the PoC Server X.

Request-URI	<sip:oma-highway-maintenance-< th=""></sip:oma-highway-maintenance-<>
	Company@networkX.net;session=prearranged>; dispatch=entire-group;

# SIP HEADERS

P-Asserted-Identity:	"PoC User A" <sip:poc-usera@networka.net></sip:poc-usera@networka.net>
Accept-Contact:	*;+g.poc.talkburst; require;explicit
User-Agent:	PoC-serv/OMA2.0
Contact:	<sip:poc-sessionabcdef@poc-servera.networka.net>;+g.poc.talkburst; +g.poc.dispatcher;</sip:poc-sessionabcdef@poc-servera.networka.net>
Supported:	timer
Session-Expires:	1800;refresher=uac
Allow:	INVITE,ACK,CANCEL,BYE,REFER,MESSAGE,SUBSCRIBE, NOTIFY,PUBLISH,OPTIONS
Priv-Answer-Mode:	Auto
SDP PARAMETERS	
<b>c</b> =	IN IP6 50555::ccc:ddd:aaa:bbb
a=	poc-qoe:professional
a= m=	poc-qoe:professional audio 53456 RTP/AVP 97 98
m=	audio 53456 RTP/AVP 97 98
m= a=	audio 53456 RTP/AVP 97 98 rtpmap:97 AMR

m=	video 54567 RTP/AVP 34
a=	rtpmap:34 H263/90000
a=	rtcp:53090
a=	label:2
m=	Application 50000 udp TBCP
a=	<pre>fmtp:TBCP multimedia=1; queuing=1; tb_priority=2; timestamp=1</pre>
a=	floorid:0 mstrm:1 2

# 10. SIP 100 "Trying" response (from PoC Server X to SIP/IP Core X)

The PoC Server X sends the SIP 100 "Trying" response to the SIP/IP Core X.

### 11. PoC Server X sends SIP INVITE requests towards the Invited PoC Clients

The PoC Server A sends SIP INVITE requests to the Invited PoC Clients (Fleet Members) as shown in Figure 30 "Dispatch PoC Session establishment on the terminating side with manual answer override".

The QoE Profile defined for the Dispatch PoC Group is Professional.

<b>Request-URI</b>	sip:PoC-UserB@networkB.net	
SIP HEADERS		
P-Asserted-Identity:	<sip:oma-highway-maintenance- Company@networkX.net;session=prearranged&gt;; dispatch=entire-group;</sip:oma-highway-maintenance- 	
Accept-Contact:	*;+g.poc.talkburst; require;explicit	
User-Agent:	PoC-serv/OMA2.0	
Referred-By:	"PoC User A" <sip:poc-usera@networka.net></sip:poc-usera@networka.net>	
Contact:	<sip:poc-sessionabcdef@poc- ServerX.networkX.net;session=prearranged&gt;;+g.poc.talkburst;isfocus; dispatch=entire-group</sip:poc-sessionabcdef@poc- 	
Supported:	100rel, norefersub, timer	
Session-Expires:	1800	
Allow:	INVITE,ACK,CANCEL,BYE,PRACK,UPDATE,REFER,OPTIONS	
Priv-Answer-Mode:	Auto	

c=	IN IP6 50555::ccc:ddd:aaa:bbb
a=	poc-qoe:professional

m=	audio 53456 RTP/AVP 97 98
a=	rtpmap:97 AMR
a=	rtpmap:98 EVRC/8000
a=	rtcp:53080
a=	label:1
m=	video 54567 RTP/AVP 34
a=	rtpmap:34 H263/90000
a=	rtep:53090
a=	label:2
m=	Application 50000 udp TBCP
a=	<pre>fmtp:TBCP multimedia=1; queuing=1; tb_priority=2; timestamp=1</pre>
a=	floorid:0 mstrm:1 2

# 12. PoC Server X receives a SIP 183 "Session Progress" response

The PoC Server X receives the first SIP 183 "Session Progress" response as shown in Figure 30 "*Dispatch PoC Session establishment on the terminating side with manual answer override*".

# SIP HEADERS

<b>P-Asserted-Identity:</b>	"PoC User B" <sip:poc-userb@networkb.net></sip:poc-userb@networkb.net>
Require:	100rel
Server:	PoC-Serv/OMA2.0
Contact:	$<\!$
P-Answer-State:	Unconfirmed
Allow:	INVITE, ACK, CANCEL, BYE, PRACK, UPDATE, REFER, OPTIONS

### 13. SIP 200 "OK" response (from PoC Server X to SIP/IP Core X)

The PoC Server X sends a SIP 200 "OK" to SIP/IP Core X. (Optionally PoC Server X inserts Talk Burst granted indication into the SIP 200 "OK" response).

#### SIP HEADERS

P-Asserted-Identity:	<sip:oma-highway-maintenance- Company@networkX.net;session=prearranged&gt;; dispatch=entire-group;</sip:oma-highway-maintenance- 
Contact	<sip:poc-sessionabcdef@poc- ServerX.networkX.net;session=chat&gt;;+g.poc.talkburst;isfocus; dispatch=entire- group;</sip:poc-sessionabcdef@poc- 

Server:	PoC-serv/OMA2.0
Require:	timer
Session-Expires:	1800;refresher=uac
Allow:	INVITE,ACK,CANCEL,BYE,PRACK, UPDATE, REFER,MESSAGE,SUBSCRIBE, NOTIFY,PUBLISH,OPTIONS
P-Answer-State:	Unconfirmed

# **SDP PARAMETERS**

<b>c</b> =	IN IP6 96666::eee: aaa:bbb:fff
a=	poc-qoe:professional
m=	audio 96525 RTP/AVP 98
a=	rtpmap:98 EVRC/8000
a=	rtcp:96000
a=	label:1
m=	video 96626 RTP/AVP 34
a=	rtpmap:34 H263/90000
a=	rtcp:96100
a=	label:2
m=	application 96000 udp TBCP
a=	<pre>fmtp:TBCP multimedia=1; queuing=1; tb_priority=2; timestamp=1</pre>
a=	floorid:0 mstrm:1 2

# 14. SIP 200 "OK" response (from SIP/IP Core X to SIP/IP Core A)

The SIP/IP Core X sends the SIP 200 "OK" response to the SIP/IP Core A.

SIP HEADERS	
P-Asserted-Identity:	<sip:oma-highway-maintenance- Company@networkX.net;session=prearranged&gt;; dispatch=entire-group;</sip:oma-highway-maintenance- 
Contact	<sip:poc-sessionabcdef@poc- ServerX.networkX.net;session=chat&gt;;+g.poc.talkburst;isfocus; dispatch=entire- group;</sip:poc-sessionabcdef@poc- 
Server:	PoC-serv/OMA2.0
Require:	timer
Session-Expires:	1800;refresher=uac

Allow:	INVITE,ACK,CANCEL,BYE,PRACK, UPDATE, REFER,MESSAGE,SUBSCRIBE, NOTIFY,PUBLISH,OPTIONS
P-Answer-State:	Unconfirmed
Supported:	norefersub

### **SDP PARAMETERS**

c=	IN IP6 96666::eee: aaa:bbb:fff
a=	poc-qoe:professional
m=	audio 96525 RTP/AVP 98
a=	rtpmap:98 EVRC/8000
a=	rtcp:96000
a=	label:1
m=	video 96626 RTP/AVP 34
a=	rtpmap:34 H263/90000
a=	rtcp:96100
a=	label:2
m=	application 96000 udp TBCP
a=	<pre>fmtp:TBCP multimedia=1; queuing=1; tb_priority=2; timestamp=1</pre>
a=	floorid:0 mstrm:1 2

# 15. SIP 200 "OK" response (from SIP/IP Core A to PoC Server A)

The SIP/IP Core A sends the SIP 200 "OK" response to the PoC Server A.

### SIP HEADERS

P-Asserted-Identity:	<sip:oma-highway-maintenance- Company@networkX.net;session=prearranged&gt;; dispatch=entire-group;</sip:oma-highway-maintenance- 
Contact	<sip:poc-sessionabcdef@poc-serverx.networkx.net; session=prearranged&gt;;+g.poc.talkburst;isfocus; dispatch=entire-group;</sip:poc-sessionabcdef@poc-serverx.networkx.net; 
Server:	PoC-serv/OMA2.0
Require:	timer
Session-Expires:	1800;refresher=uac
Allow:	INVITE,ACK,CANCEL,BYE,PRACK, UPDATE, REFER,MESSAGE,SUBSCRIBE, NOTIFY,PUBLISH,OPTIONS
P-Answer-State:	Unconfirmed

Supported:

norefersub

# **SDP PARAMETERS**

c=	IN IP6 96666::eee: aaa:bbb:fff
a=	poc-qoe:professional
m=	audio 96525 RTP/AVP 98
a=	rtpmap:98 EVRC/8000
a=	rtcp:96000
a=	label:1
m=	video 96626 RTP/AVP 34
a=	rtpmap:34 H263/90000
a=	rtcp:96100
a=	label:2
m=	application 96000 udp TBCP
a=	<pre>fmtp:TBCP multimedia=1; queuing=1; tb_priority=2; timestamp=1</pre>
a=	floorid:0 mstrm:1 2

# 16. SIP 200 "OK" response (from PoC Server A to SIP/IP Core A)

The PoC Server A sends the SIP 200 "OK" response to SIP/IP Core A.

### SIP HEADERS

P-Asserted-Identity:	<sip:oma-highway-maintenance- Company@networkX.net;session=prearranged&gt;; dispatch=entire-group;</sip:oma-highway-maintenance- 
Contact	<pre><sip:poc-sessionabcdef@poc-servera.networka.net; session="prearranged">;+g.poc.talkburst;isfocus; dispatch=entire-group;</sip:poc-sessionabcdef@poc-servera.networka.net;></pre>
Server:	PoC-serv/OMA2.0
Require:	timer
Session-Expires:	1800;refresher=uac
Allow:	INVITE,ACK,CANCEL,BYE,PRACK, UPDATE, REFER,MESSAGE,SUBSCRIBE, NOTIFY,PUBLISH,OPTIONS
Supported:	norefersub

### **SDP PARAMETERS**

### c=

IN IP6 57777::eee:fff:aaa:bbb

a=	poc-qoe:professional
m=	audio 57787 RTP/AVP 98
a=	rtpmap:98 EVRC/8000
a=	rtep:57000
a=	label:1
m=	video 57898 RTP/AVP 34
a=	rtpmap:34 H263/90000
a=	rtep:57100
a=	label:2
m=	application 57790 udp TBCP
a=	<pre>fmtp:TBCP multimedia=1; queuing=1; tb_priority=2; timestamp=1</pre>
a=	floorid:0 mstrm:1 2

# 17. SIP 200 "OK" response (from SIP/IP Core A to PoC Client A)

The SIP/IP Core A sends the SIP 200 "OK" response to the PoC Client A.

## SIP HEADERS

P-Asserted-Identity:	<sip:oma-highway-maintenance- Company@networkX.net;session=prearranged&gt;; dispatch=entire-group;</sip:oma-highway-maintenance- 
Contact	<sip:poc-sessionabcdef@poc-servera.networka.net; session=prearranged&gt;;+g.poc.talkburst;isfocus; dispatch=entire-group;</sip:poc-sessionabcdef@poc-servera.networka.net; 
Server:	PoC-serv/OMA2.0
Require:	timer
Session-Expires:	1800;refresher=uac
Allow:	INVITE,ACK,CANCEL,BYE,PRACK, UPDATE, REFER,MESSAGE,SUBSCRIBE, NOTIFY,PUBLISH,OPTIONS
Supported:	norefersub

c=	IN IP6 57777::eee:fff:aaa:bbb
a=	poc-qoe:professional
m=	audio 57787 RTP/AVP 98
a=	rtpmap:98 EVRC/8000
a=	rtcp:57000

a=	label:1
m=	video 57898 RTP/AVP 34
a=	rtpmap:34 H263/90000
a=	rtcp:57100
a=	label:2
m=	application 57790 udp TBCP
a=	<pre>fmtp:TBCP multimedia=1; queuing=1; tb_priority=2; timestamp=1</pre>
a=	floorid:0 mstrm:1 2

### A. TBCP Talk Burst Granted (PoC Server X to PoC Server A)

The PoC Server X sends TBCP Talk Burst Granted message to PoC Server A. This step may occur before SIP ACK request or SIP 200 "OK,", because the SIP 200 "OK" response travels through the SIP IP/Core, and the TBCP packet is sent directly from the PoC Server to the PoC Server.

### B. TBCP Talk Burst Granted (PoC Server A to PoC Client A)

The PoC Server A sends TBCP Talk Burst Granted message to PoC Client A. This step may occur before SIP ACK request or SIP 200 "OK,", because the SIP 200 "OK" response travels through the SIP IP/Core, and the TBCP packet is sent directly from the PoC Server to the PoC Client.

### 18. SIP ACK request (PoC Client A to SIP/IP Core A)

The PoC Client A acknowledges the SIP 200 "OK" response with a SIP ACK request sent to the SIP/IP Core A.

### 19. SIP ACK request (SIP/IP Core A to PoC Server A)

The SIP/IP Core A forwards the SIP ACK request to the PoC Server A.

### 20. SIP ACK request (PoC Server A to SIP/IP Core A)

PoC Server A forwards the SIP ACK request to SIP/IP Core A.

# 21. SIP ACK request (SIP/IP Core A to SIP/IP Core X)

The SIP/IP Core A forwards the SIP ACK request to the SIP/IP Core X.

# 22. SIP ACK request (SIP/IP Core X to PoC Server X)

The SIP/IP Core X forwards the SIP ACK request to the PoC Server X.

# C. PoC Client sends RTP Media to PoC Server A

The PoC Client A sends RTP Media packets to PoC Server A

### D. PoC Client sends RTP Media to PoC Server A

The PoC Server A sends RTP Media packets to PoC Server X

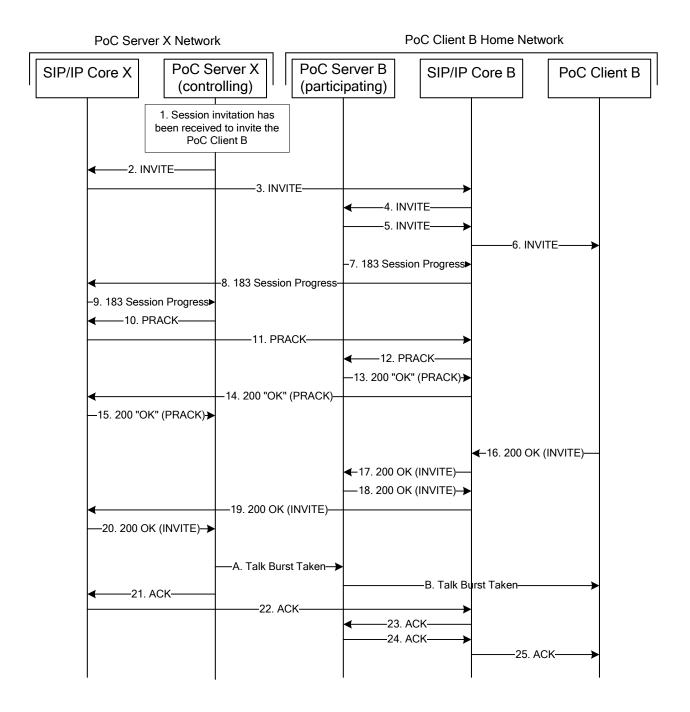
# F.16.2 Terminating flow – Manual Answer Override procedure

The signalling sequences in this subclause show the establishment of the Dispatch PoC Session using on-demand signalling in the terminating side. As a prerequisite for the on-demand signalling, PoC Client needs to be registered.

This flow shows the signalling sequence for the case of inviting a member of the Dispatch PoC Group as PoC Fleet Member.

QoE Profiles feature is used in this flow, QoE Profile defined for the Dispatch PoC Group is Professional QoE Profile and PoC Client B is subscribed and selects Professional as Local QoE Profile.

The Answer Mode of the terminating PoC User is set to manual answer and it is overridden because the initiator of the Dispatch PoC Session requested to override the manual Answer Mode. The flow is as shown in Figure 30 "Dispatch PoC Session establishment on the terminating side with manual answer override".





The steps of the flow are as follows:

1. Session invitation has been received to invite PoC Client

# 2. SIP INVITE request (from PoC Server X to SIP/IP Core X)

PoC Server X sends the SIP INVITE request to SIP/IP Core X.

The QoE Profile defined for the Dispatch PoC Group is Professional.

Request-URI sip:PoC-UserB@networkB.net

### SIP HEADERS

P-Asserted-Identity:	<sip:oma-highway-maintenance- Company@networkX.net;session=prearranged&gt;; dispatch=entire-group;</sip:oma-highway-maintenance- 
Accept-Contact:	*;+g.poc.talkburst; require;explicit
User-Agent:	PoC-serv/OMA2.0
<b>Referred-By:</b>	"PoC User A" <sip:poc-usera@networka.net></sip:poc-usera@networka.net>
Contact:	<sip:poc-sessionabcdef@poc- ServerX.networkX.net;session=prearranged&gt;;+g.poc.talkburst;isfocus; dispatch=entire-group</sip:poc-sessionabcdef@poc- 
Supported:	100rel, norefersub, timer
Session-Expires:	1800
Allow:	INVITE,ACK,CANCEL,BYE,PRACK,UPDATE,REFER,OPTIONS
Priv-Answer-Mode:	Auto

<b>c</b> =	IN IP6 50555::ccc:ddd:aaa:bbb
a=	poc-qoe:professional mandatory
m=	audio 53456 RTP/AVP 97 98
a=	rtpmap:97 AMR
a=	rtpmap:98 EVRC/8000
a=	rtcp:53080
a=	label:1
m=	video 54567 RTP/AVP 34
a=	rtpmap:34 H263/90000
a=	rtcp:53090

a=	label:2
m=	Application 50000 udp TBCP
a=	<pre>fmtp:TBCP multimedia=1; queuing=1; tb_priority=2; timestamp=1</pre>
a=	floorid:0 mstrm:1 2

#### 3. SIP INVITE request (from SIP/IP Core X to SIP/IP Core B)

SIP/IP Core X forwards the SIP INVITE request to SIP/IP Core B.

Request-URI	sip:PoC-UserB@networkB.net
SIP HEADERS	
P-Asserted-Identity:	<sip:oma-highway-maintenance- Company@networkX.net;session=prearranged&gt;; dispatch=entire-group;</sip:oma-highway-maintenance- 
Accept-Contact:	*;+g.poc.talkburst; require;explicit
User-Agent:	PoC-serv/OMA2.0
<b>Referred-By:</b>	"PoC User A" <sip:poc-usera@networka.net></sip:poc-usera@networka.net>
Contact:	<sip:poc-sessionabcdef@poc- ServerX.networkX.net;session=prearranged&gt;;+g.poc.talkburst;isfocus; dispatch=entire-group</sip:poc-sessionabcdef@poc- 
Supported:	100rel, norefersub, timer
Session-Expires:	1800
Allow:	INVITE,ACK,CANCEL,BYE,PRACK,UPDATE,REFER,OPTIONS
Priv-Answer-Mode:	Auto

c=	IN IP6 50555::ccc:ddd:aaa:bbb
a=	poc-qoe:professional mandatory
m=	audio 53456 RTP/AVP 97 98
a=	rtpmap:97 AMR
a=	rtpmap:98 EVRC/8000
a=	rtcp:53080
a=	label:1
m=	video 54567 RTP/AVP 34
a=	rtpmap:34 H263/90000

a=	rtcp:53090
a=	label:2
m=	Application 50000 udp TBCP
a=	<pre>fmtp:TBCP multimedia=1; queuing=1; tb_priority=2; timestamp=1</pre>
a=	floorid:0 mstrm:1 2

### 4. SIP INVITE request (from SIP/IP Core B to PoC Server B)

SIP/IP Core B forwards the SIP INVITE request to PoC Server B.

Request-URI sip:PoC-UserB@networkB.net

#### SIP HEADERS

P-Asserted-Identity:	<sip:oma-highway-maintenance- Company@networkX.net;session=prearranged&gt;; dispatch=entire-group;</sip:oma-highway-maintenance- 
Accept-Contact:	*;+g.poc.talkburst; require;explicit
User-Agent:	PoC-serv/OMA2.0
Referred-By:	"PoC User A" <sip:poc-usera@networka.net></sip:poc-usera@networka.net>
Contact:	<sip:poc-sessionabcdef@poc- ServerX.networkX.net;session=prearranged&gt;;+g.poc.talkburst;isfocus; dispatch=entire-group</sip:poc-sessionabcdef@poc- 
Supported:	100rel, norefersub, timer
Session-Expires:	1800
Allow:	INVITE,ACK,CANCEL,BYE,PRACK,UPDATE,REFER,OPTIONS
Priv-Answer-Mode:	Auto

<b>c</b> =	IN IP6 50555::ccc:ddd:aaa:bbb
a=	poc-qoe:professional mandatory
m=	audio 53456 RTP/AVP 97 98
a=	rtpmap:97 AMR
a=	rtpmap:98 EVRC/8000
a=	rtcp:53080
a=	label:1
m=	video 54567 RTP/AVP 34

a=	rtpmap:34 H263/90000
a=	rtcp:53090
a=	label:2
m=	Application 50000 udp TBCP
a=	<pre>fmtp:TBCP multimedia=1; queuing=1; tb_priority=2; timestamp=1</pre>
a=	floorid:0 mstrm:1 2

#### 5. SIP INVITE request (from PoC Server B to SIP/IP Core B)

PoC Server B sends a SIP INVITE request to SIP/IP Core B.

Request-URI sip:PoC-UserB@networkB.net

#### SIP HEADERS

P-Asserted-Identity:	<sip:oma-highway-maintenance- Company@networkX.net;session=prearranged&gt;; dispatch=entire-group;</sip:oma-highway-maintenance- 
Accept-Contact:	*;+g.poc.talkburst; require;explicit
User-Agent:	PoC-serv/OMA2.0
<b>Referred-By:</b>	"PoC User A" <sip:poc-usera@networka.net></sip:poc-usera@networka.net>
Contact:	<sip:poc-sessionabcdef@poc_serverb.networkb.net; session="prearranged">; +g.poc.talkburst;isfocus; dispatch=entire-group</sip:poc-sessionabcdef@poc_serverb.networkb.net;>
Supported:	norefersub, timer
Session-Expires:	1800;
Priv-Answer-Mode:	Auto
Allow:	INVITE,ACK,CANCEL,BYE,PRACK,UPDATE,REFER,OPTIONS

<b>c</b> =	IN IP6 60333::ddd: ccc:aaa:bbb
a=	poc-qoe:professional mandatory
m=	audio 63776 RTP/AVP 98
a=	rtpmap:98 EVRC/8000
a=	rtcp:63090
a=	label:1
m=	video 63886 RTP/AVP 34

a=	rtpmap:34 H263/90000
a=	rtcp:63190
a=	label:2
m=	Application 60000 udp TBCP
a=	<pre>fmtp:TBCP multimedia=1; queuing=1; tb_priority=2; timestamp=1</pre>
a=	floorid:0 mstrm:1 2

#### 6. SIP INVITE request (from SIP/IP Core B to PoC Client B)

SIP/IP Core B forwards the SIP INVITE request to PoC Client B.

#### SIP HEADERS

P-Asserted-Identity:	<sip:oma-highway-maintenance- Company@networkX.net;session=prearranged&gt;; dispatch=entire-group;</sip:oma-highway-maintenance- 
Accept-Contact:	*;+g.poc.talkburst; require;explicit
User-Agent:	PoC-serv/OMA2.0
<b>Referred-By:</b>	"PoC User A" <sip:poc-usera@networka.net></sip:poc-usera@networka.net>
Contact:	<sip:poc-sessionabcdef@poc_serverb.networkb.net; session="prearranged">; +g.poc.talkburst;isfocus; dispatch=entire-group</sip:poc-sessionabcdef@poc_serverb.networkb.net;>
Supported:	norefersub, timer
Session-Expires:	1800;
Priv-Answer-Mode:	Auto
Allow:	INVITE,ACK,CANCEL,BYE,PRACK,UPDATE,REFER,OPTIONS

c=	IN IP6 60333::ddd: ccc:aaa:bbb
a=	poc-qoe:professional mandatory
m=	audio 63776 RTP/AVP 98
a=	rtpmap:98 EVRC/8000
a=	rtcp:63090
a=	label:1
m=	video 63886 RTP/AVP 34
a=	rtpmap:34 H263/90000

a=	rtcp:63190
a=	label:2
m=	Application 60000 udp TBCP
a=	<pre>fmtp:TBCP multimedia=1; queuing=1; tb_priority=2; timestamp=1</pre>
a=	floorid:0 mstrm:1 2

#### 7. SIP 183 "Session Progress" response (from PoC Server B to SIP/IP Core B)

PoC Server B sends a SIP 183 "Session Progress" response to SIP/IP Core B.

#### SIP HEADERS

P-Asserted-Identity:	"PoC User B" <sip:poc-userb@networkb.net></sip:poc-userb@networkb.net>
Require:	100rel
Server:	PoC-Serv/OMA2.0
Contact:	$<\!$
P-Answer-State:	Unconfirmed
Allow:	INVITE,ACK,CANCEL,BYE, PRACK, UPDATE, REFER,OPTIONS

#### 8. SIP 183 "Session Progress" response (from SIP/IP Core B to SIP/IP Core X)

SIP/IP Core B forwards the SIP 183 "Session Progress" response to SIP/IP Core X.

#### SIP HEADERS

P-Asserted-Identity:	"PoC User B" <sip:poc-userb@networkb.net></sip:poc-userb@networkb.net>
Require:	100rel
Server:	PoC-Serv/OMA2.0
Contact:	$<\!$
P-Answer-State:	Unconfirmed
Allow:	INVITE, ACK, CANCEL, BYE, PRACK, UPDATE, REFER, OPTIONS

#### 9. SIP 183 "Session Progress" response (from SIP/IP Core X to PoC Server X)

SIP/IP Core B forwards the SIP 183 "Session Progress" response to PoC Server X.

#### SIP HEADERS

P-Asserted-Identity:	"PoC User B" <sip:poc-userb@networkb.net></sip:poc-userb@networkb.net>
Require:	100rel

Server:	PoC-Serv/OMA2.0
Contact:	$<\!$
P-Answer-State:	Unconfirmed
Allow:	INVITE,ACK,CANCEL,BYE, PRACK, UPDATE, REFER,OPTIONS

#### 10. SIP PRACK request (from PoC Server X to SIP/IP Core X)

If PoC Server B requested SIP 183 "Session progress" response to be sent reliably, PoC Server X sends a SIP PRACK request to the SIP/IP Core X.

Request-URI sip:PoC-SessionABCDEF@PoC-ServerB.networkB.net

#### 11. SIP PRACK request (from SIP/IP Core X to SIP/IP Core B)

SIP/IP Core X forwards the SIP PRACK request to SIP/IP Core B.

Request-URI sip:PoC-SessionABCDEF@PoC-ServerB.networkB.net

#### 12. SIP PRACK request (from SIP/IP Core B to PoC Server B)

SIP/IP Core B forwards SIP PRACK request to PoC Server B.

- Request-URI sip:PoC-SessionABCDEF@PoC-ServerB.networkB.net
- 13. SIP 200 "OK" response to the SIP PRACK request (from PoC Server B to SIP/IP Core B)

PoC Server B sends a SIP 200 "OK" response to SIP/IP Core B.

- 14. SIP 200 "OK" response to the SIP PRACK request (from SIP/IP Core B to SIP/IP Core X) SIP/IP Core B forwards the SIP 200 "OK" response to SIP/IP core X.
- **15. SIP 200 "OK" response to the SIP PRACK request (from SIP/IP Core X to PoC Server X)** SIP/IP Core X forwards the SIP 200 "OK" response to PoC Server X.

## 16. SIP 200 "OK" response to the SIP INVITE request (from PoC Client B to SIP/IP Core B)

PoC Client B sends a SIP 200 "OK" response to SIP/IP Core B.

#### SIP HEADERS

То:	"PoC User B" <sip:poc-clientb.networkb.net></sip:poc-clientb.networkb.net>
Server:	PoC-client/OMA2.0 Acme-Talk5000/v1.01
Contact:	$<\!$
Require:	timer

Session-Expires:	1800;refresher=uas
Allow:	INVITE,ACK,CANCEL,BYE,REFER,MESSAGE, SUBSCRIBE, NOTIFY, PUBLISH,OPTIONS

#### **SDP PARAMETERS**

c=	IN IP6 75555::eee:aaa:fff:bbb
a=	poc-qoe:professional
m=	audio 75575 RTP/AVP 98
a=	rtpmap:98 EVRC/8000
a=	rtcp:75000
a=	label:1
m=	video 75676 RTP/AVP 34
a=	rtpmap:34 H263/90000
a=	rtcp:75100
a=	label:2
m=	application 75590 udp TBCP
a=	<pre>fmtp:TBCP multimedia=1; queuing=1; tb_priority=2;timestamp=1</pre>
a=	floorid:0 mstrm:1 2

#### 17. SIP 200 "OK" response to the SIP INVITE request (from SIP/IP Core B to PoC Server B)

SIP/IP Core B forwards the SIP 200 "OK" response to PoC Server B.

#### SIP HEADERS

To:	"PoC User B" <sip:poc-clientb.networkb.net></sip:poc-clientb.networkb.net>
Server:	PoC-client/OMA2.0 Acme-Talk5000/v1.01
Contact:	<sip:poc-clientb.networkb.net>;+g.poc.talkburst</sip:poc-clientb.networkb.net>
Require:	timer
Session-Expires:	1800;refresher=uas
Allow:	INVITE,ACK,CANCEL,BYE,REFER,MESSAGE, SUBSCRIBE, NOTIFY, PUBLISH,OPTIONS

<b>c</b> =	IN IP6 75555::eee:aaa:fff:bbb
a=	poc-qoe:professional

m=	audio 75575 RTP/AVP 98
a=	rtpmap:98 EVRC/8000
a=	rtcp:75000
a=	label:1
m=	video 75676 RTP/AVP 34
a=	rtpmap:34 H263/90000
a=	rtcp:75100
a=	label:2
m=	application 75590 udp TBCP
a=	<pre>fmtp:TBCP multimedia=1; queuing=1; tb_priority=2;timestamp=1</pre>
a=	floorid:0 mstrm:1 2

### 18. SIP "OK" response to the SIP INVITE request (from PoC Server B to SIP/IP Core B)

PoC Server B sends a SIP 200 "OK" response to SIP/IP Core B.

#### SIP HEADERS

<b>P-Asserted-Identity:</b>	"PoC User B" <sip:poc-userb@networkb.net></sip:poc-userb@networkb.net>
Require:	timer
Session-Expires:	1800;refresher=uas
Server:	PoC-Serv/OMA2.0
Contact:	$<\!$
P-Answer-State:	Confirmed

c=	IN IP6 99055::fff:aaa:eee:bbb
a=	poc-qoe:professional
m=	audio 99006 RTP/AVP 98
a=	rtpmap:98 EVRC/8000
a=	rtcp:90000
a=	label:1
m=	video 99106 RTP/AVP 34
a=	rtpmap:34 H263/90000
a=	rtcp:90100

a=	label:2
m=	application 90000 udp TBCP
a=	<pre>fmtp:TBCP multimedia=1; queuing=1; tb_priority=2;timestamp=1</pre>
a=	floorid:0 mstrm:1 2

#### 19. SIP "OK" response to the SIP INVITE request (from PoC SIP/IP Core B to SIP/IP Core X)

SIP/IP Core B forwards the SIP 200 "OK" response to SIP/IP Core X.

SIP HEADERS	
P-Asserted-Identity:	"PoC User B" <sip:poc-userb@networkb.net></sip:poc-userb@networkb.net>
Require:	timer
Session-Expires:	1800;refresher=uas
Server:	PoC-Serv/OMA2.0
Contact:	$<\!$
P-Answer-State:	Confirmed

#### **SDP PARAMETERS**

<b>c</b> =	IN IP6 99055::fff:aaa:eee:bbb
a=	poc-qoe:professional
m=	audio 99006 RTP/AVP 98
a=	rtpmap:98 EVRC/8000
a=	rtcp:90000
a=	label:1
m=	video 99106 RTP/AVP 34
a=	rtpmap:34 H263/90000
a=	rtcp:90100
a=	label:2
m=	application 90000 udp TBCP
a=	<pre>fmtp:TBCP multimedia=1; queuing=1; tb_priority=2;timestamp=1</pre>
a=	floorid:0 mstrm:1 2

20. SIP "OK" response to the SIP INVITE request (from SIP/IP Core X to PoC Server X)

SIP/IP Core X forwards the SIP 200 "OK" response to PoC Server X.

SIP HEADERS	
<b>P-Asserted-Identity:</b>	"PoC User B" <sip:poc-userb@networkb.net></sip:poc-userb@networkb.net>
Require:	timer
Session-Expires:	1800;refresher=uas
Server:	PoC-Serv/OMA2.0
Contact:	<sip:poc-sessionabcdef@poc-serverb.networkb.net>;+g.poc.talkburst</sip:poc-sessionabcdef@poc-serverb.networkb.net>
P-Answer-State:	Confirmed

#### SDP PARAMETERS

<b>c</b> =	IN IP6 99055::fff:aaa:eee:bbb
a=	poc-qoe:professional
m=	audio 99006 RTP/AVP 98
a=	rtpmap:98 EVRC/8000
a=	rtcp:90000
a=	label:1
m=	video 99106 RTP/AVP 34
a=	rtpmap:34 H263/90000
a=	rtcp:90100
a=	label:2
m=	application 90000 udp TBCP
a=	<pre>fmtp:TBCP multimedia=1 queuing=1; tb_priority=2;timestamp=1</pre>
a=	floorid:0 mstrm:1 2

#### A. TBCP Talk Burst Taken message (from the PoC Server X to the PoC Server B).

The TBCP Talk Burst Taken message is sent to inform the PoC Client B that another PoC Client has been granted to send a Talk Burst. The message contains the identity of PoC User at the granted PoC Client.

#### B. TBCP Talk Burst Taken message (from the PoC Server B to the PoC Client B).

The TBCP Talk Burst Taken message is sent to inform the PoC Client B that another PoC Client has been granted to send a Talk Burst. The message contains the identity of PoC User at the granted PoC Client.

#### 21. SIP ACK request (from PoC Server X to SIP/IP Core X)

PoC Server X sends a SIP ACK request to SIP/IP Core X.

#### 22. SIP ACK request (from SIP/IP Core X to SIP/IP Core B)

SIP/IP Core X forwards the SIP ACK request to SIP/IP Core B.

#### 23. SIP ACK request (from SIP/IP Core B to PoC Server B)

SIP/IP Core B forwards the SIP ACK request to PoC Server B.

#### 24. SIP ACK request (from PoC Server B to SIP/IP Core B)

PoC Server B sends a SIP ACK request to SIP/IP Core B.

#### 25. SIP ACK request (from SIP/IP Core B to PoC Client B)

SIP/IP Core B forwards the SIP ACK request to PoC Client B.

# F.17 Full Duplex Call Follow-on Proceed

This subclause shows an example of how one Participant can ask other Participants to switch from the PoC Session to a full duplex call.

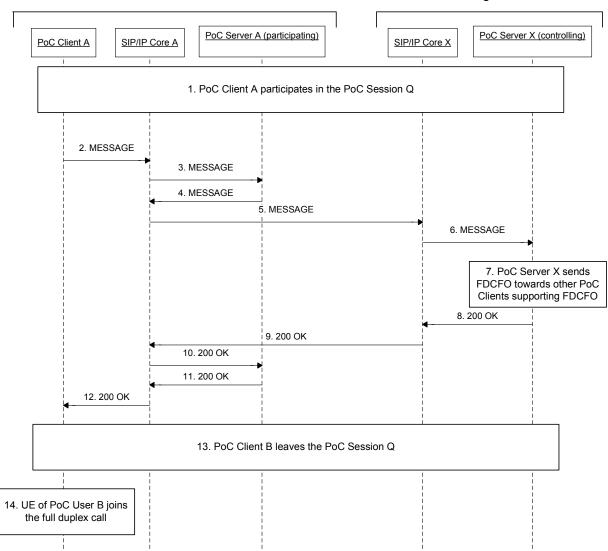
## F.17.1 Originating flow

This subclause describes the Full Duplex Call Follow-On Proceed message flow between the PoC Client A participating in the PoC Session Q and the PoC Server X performing the Controlling PoC Function of the PoC Session Q.

The PoC Client A is sending the Full Duplex Call Follow-on Proceed request to all the Participants of the PoC Session Q whose PoC Clients support Full Duplex Call Follow-on Proceed.

The PoC Server A is a SIP B2BUA in the PoC Session Q.

The flow is as shown in Figure 31 "PoC Client A sends the Full Duplex Call Follow-on Proceed request".



PoC Client A Home Network

Controlling Network X

Figure 31: PoC Client A sends the Full Duplex Call Follow-on Proceed request

- 1. The PoC Client A participates in the PoC Session Q.
- 2. SIP MESSAGE request (from PoC Client A to SIP/IP Core A)

Request-URI sip:PoCSessionQ%%networkX.net@networkA.net

#### SIP HEADERS

<b>P-Preferred-Identity:</b>	"PoC User A" <sip:poc-usera@networka.net></sip:poc-usera@networka.net>
Accept-Contact:	*;+g.poc.fdcfo;require;explicit

Content-Type:	application/vnd.poc.fdcfo+xml
User-Agent:	PoC-client/OMA2.0 vendorOfPoCClientA
XML MIME BODY	
	xml version="1.0" encoding="UTF-8"?
	<resource-lists< th=""></resource-lists<>
	xmlns="urn:ietf:params:xml:ns:resource-lists"
	xmlns:fdcfo="urn:oma:xml:poc:fdcfo"
	>
	<li>t name="My conference"&gt;</li>
	<pre><entry uri="sip:myconference@conferencebridge.com"></entry></pre>
	<entry uri="tel:+1555555555"></entry>
	<fdcfo:postd>23456#</fdcfo:postd>

#### 3. SIP MESSAGE request (from SIP/IP Core A to PoC Server A)

Request-URI sip:PoCSessionQ%%networkX.net@networkA.net

#### SIP HEADERS

P-Asserted-Identity:	"PoC User A" <sip:poc-usera@networka.net></sip:poc-usera@networka.net>
Accept-Contact:	*;+g.poc.fdcfo;require;explicit
Content-Type:	application/vnd.poc.fdcfo+xml
User-Agent:	PoC-client/OMA2.0 vendorOfPoCClientA

#### XML MIME BODY

<?xml version="1.0" encoding="UTF-8"?> <resource-lists xmlns="urn:ietf:params:xml:ns:resource-lists" xmlns:fdcfo="urn:oma:xml:poc:fdcfo" > <list name="My conference"> <entry uri="sip:myconference@conferencebridge.com"/> <entry uri="tel:+1555555555"> <fdcfo:postd>23456#</fdcfo:postd> </entry> </list> </resource-lists>

#### 4. SIP MESSAGE request (from PoC Server A to SIP/IP Core A)

Request-URI sip:PoCSessionQ@networkX.net

#### SIP HEADERS

P-Asserted-Identity:	"PoC User A" <sip:poc-usera@networka.net></sip:poc-usera@networka.net>
Accept-Contact:	*;+g.poc.fdcfo;require;explicit
Content-Type:	application/vnd.poc.fdcfo+xml
User-Agent:	PoC-serv/OMA2.0 vendorOfPoCServerA

#### XML MIME BODY

xml version="1.0" encoding="UTF-8"?
<resource-lists< td=""></resource-lists<>
xmlns="urn:ietf:params:xml:ns:resource-lists"
xmlns:fdcfo="urn:oma:xml:poc:fdcfo"
>
<li>t name="My conference"&gt;</li>
<entry uri="sip:myconference@conferencebridge.com"></entry>
<entry uri="tel:+15555555555"></entry>
<fdcfo:postd>23456#</fdcfo:postd>

#### 5. SIP MESSAGE request (from SIP/IP Core A to SIP/IP Core X)

The PoC specific elements are the same as in the previous message.

#### 6. SIP MESSAGE request (from SIP/IP Core X to PoC Server X)

The PoC specific elements are the same as in the previous message.

- 7. PoC Server sends a Full Duplex Call Follow-on Proceed request to each Participant whose PoC Client supports the Full Duplex Call Follow-on Proceed.
- 8. SIP 200 "OK" response (from PoC Server X to SIP/IP Core X)

Upon receiving the first SIP 2xx response for the SIP MESSAGE requests sent in previous step, a SIP 200 "OK" response to the SIP MESSAGE request is sent to towards the PoC Client A.

#### SIP HEADERS

Server: PoC-serv/OMA2.0 vendorOfPoCServerX

#### 9. SIP 200 "OK" response (from SIP/IP Core X to SIP/IP Core A)

The PoC specific elements are the same as in the previous message.

#### 10. SIP 200 "OK" response (from SIP/IP Core A to PoC Server A)

The PoC specific elements are the same as in the previous message.

#### 11. SIP 200 "OK" response (from PoC Server A to SIP/IP Core A)

#### SIP HEADERS

Server: PoC-serv/OMA2.0 vendorOfPoCServerA

#### 12. SIP 200 "OK" response (from SIP/IP Core A to PoC Client A)

The PoC specific elements are the same as in the previous message.

- 13. PoC Client A leaves the PoC Session
- 14. UE of the PoC User A joins the full duplex call at one of the addresses listed in the sent Full Duplex Call Follow-On Proceed document.

### F.17.2 Terminating flow

This subclause describes the Full Duplex Call Follow-On Proceed message flow between the PoC Server X performing the Controlling PoC Function of the PoC Session Q and the PoC Client B participating in the PoC Session Q.

The PoC Client B is receiving the Full Duplex Call Follow-on Proceed request sent by PoC Client A.

The PoC Server B is a SIP B2BUA in the PoC Session Q.

The flow is as shown in Figure 32 "PoC Client B receives the Full Duplex Call Follow-on Proceed request".

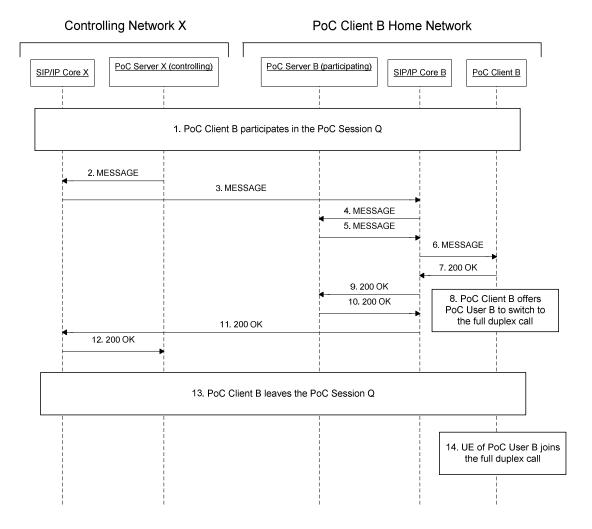


Figure 32: PoC Client B receives the Full Duplex Call Follow-on Proceed request

#### 1. The PoC Client B participates in the PoC Session Q.

#### 2. SIP MESSAGE request (from PoC Server X to SIP/IP Core X)

Upon reception of the Full Duplex Call Follow-on Proceed request from the PoC Client A, the PoC Server X sends a SIP MESSAGE request to SIP/IP Core X for each PoC Client B which supports the Full Duplex Call Follow-On Proceed.

Request-URI sip:PoC-UserB@networkB.net

SIP HEADERS	
P-Asserted-Identity:	"PoC User A" <sip:poc-usera@networka.net></sip:poc-usera@networka.net>

- Accept-Contact: \*;+g.poc.fdcfo;require;explicit
- **Content-Type:** application/vnd.poc.fdcfo+xml

User-Agent:	PoC-serv/OMA2.0 vendorOfPoCServerX
XML MIME BODY	
	xml version="1.0" encoding="UTF-8"?
	<resource-lists< th=""></resource-lists<>
	xmlns="urn:ietf:params:xml:ns:resource-lists"
	xmlns:fdcfo="urn:oma:xml:poc:fdcfo"
	>
	<li>list name="My conference"&gt;</li>
	<entry uri="sip:myconference@conferencebridge.com"></entry>
	<entry uri="tel:+1555555555"></entry>
	<fdcfo:postd>23456#</fdcfo:postd>

#### 3. SIP MESSAGE request (from SIP/IP Core X to SIP/IP Core B)

The PoC specific elements are the same as in the previous message.

#### 4. SIP MESSAGE request (from SIP/IP Core B to PoC Server B)

The PoC specific elements are the same as in the previous message.

5. SIP MESSAGE request (from PoC Server B to SIP/IP Core B)

Request-URI sip:PoC-UserB@networkB.net

#### SIP HEADERS

P-Asserted-Identity:	"PoC User A" <sip:poc-usera@networka.net></sip:poc-usera@networka.net>	
Accept-Contact:	*;+g.poc.fdcfo;require;explicit	
Content-Type:	application/vnd.poc.fdcfo+xml	
User-Agent:	PoC-serv/OMA2.0 vendorOfPoCServerB	

#### XML MIME BODY

<?xml version="1.0" encoding="UTF-8"?>

<resource-lists xmlns="urn:ietf:params:xml:ns:resource-lists" xmlns:fdcfo="urn:oma:xml:poc:fdcfo" > list name="My conference"> <entry uri="sip:myconference@conferencebridge.com"/> <entry uri="tel:+155555555"> <fdcfo:postd>23456#</fdcfo:postd> </entry> </list> </resource-lists>

#### 6. SIP MESSAGE request (from SIP/IP Core B to PoC Client B)

The PoC specific elements are the same as in the previous message.

#### 7. SIP "200" response (from PoC Client B to SIP/IP Core B)

#### SIP HEADERS

Server: PoC-client/OMA2.0 vendorOfPoCClientB

- 8. The PoC Client B informs the PoC User B about the incoming Full Duplex Call Follow-on Proceed request.
- 9. SIP "200" response (from SIP/IP Core B to PoC Server B)

#### SIP HEADERS

Server: PoC-client/OMA2.0 vendorOfPoCClientB

#### 10. SIP "200" response (from PoC Server B to SIP/IP Core B)

#### SIP HEADERS

Server: PoC-serv/OMA2.0 vendorOfPoCServerB

#### 11. SIP "200" response (from SIP/IP Core B to SIP/IP Core X)

The PoC specific elements are the same as in the previous message.

12. SIP "200" response (from SIP/IP Core X to PoC Server X)

The PoC specific elements are the same as in the previous message.

- 13. The PoC User B decides to accept the incoming Full Duplex Call Follow-on Proceed request and leaves the PoC Session Q.
- 14. UE of the PoC User B joins the full duplex call at one of the addresses listed in the sent Full Duplex Call Follow-On Proceed document.

## F.18 Backward compatibility

This subclause shows examples of cooperation of PoC Server compliant to the PoC version 2.0 specification with the PoC Server compliant only to the PoC version 1.0 specification.

The flows in this subclause do not relate to each other.

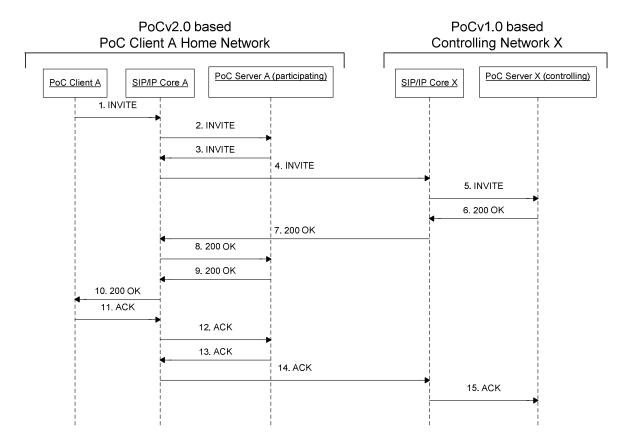
## F.18.1 Backward compatibility towards Controlling PoC Function

This subclause describes the PoC Session invitation message flow when the PoC Client A with the PoC Server A performing the Participating PoC Function compliant to the PoC version 2.0 specification attempts to join a Chat PoC Group Session hosted by the PoC Server X performing the Controlling PoC Function compliant only to the PoC version 1.0 specification.

The PoC Client A does not support the FDCFO and Discrete Media sent over the SIP MESSAGE request. The PoC Client A does not request anonymity.

The PoC Server A stays in the Media path.

The flow is as shown in Figure 33 "Backward compatibility with the PoC Server performing the Controlling PoC Function compliant only to the PoC version 1.0 specification". The SIP 100 "Trying" responses to SIP INVITE requests are not shown in the figure.



# Figure 33: Backward compatibility with the PoC Server performing the Controlling PoC Function compliant only to the PoC version 1.0 specification

#### 1. SIP INVITE request (from PoC Client A to SIP/IP Core A)

Request-URI sip:ChatPoCGroupXXXX@networkX.net

SIP HEADERS

P-Preferred-Identity:	"PoC User A" <sip:poc-usera@networka.net></sip:poc-usera@networka.net>	
Accept-Contact:	*;+g.poc.talkburst; require;explicit	
User-Agent:	PoC-client/OMA2.0	
Contact:	<sip:[5555::aaa:bbb:ccc:ddd]:5060>;+g.poc.talkburst</sip:[5555::aaa:bbb:ccc:ddd]:5060>	
Supported:	timer	
Session-Expires:	1800	
Allow:	INVITE,ACK,CANCEL,BYE,REFER,OPTIONS,MESSAGE	
Accept-Language:	en	

#### **SDP PARAMETERS**

Content-Type:	application/sdp
c=	IN IP6 5555::aaa:bbb:ccc:ddd
a=	poc-qoe:premium
m=	audio 3456 RTP/AVP 97
a=	rtpmap:97 AMR
a=	rtcp:5560
i=	speech
b=	AS:25.4
a=	label:aa
m=	application 5560 udp TBCP
a=	<pre>fmtp:TBCP queuing=1; tb_priority=2; timestamp=1;multimedia=1;local_grant=1;imp_mb_req=1</pre>
a=	floorid:0 mstrm:aa bb
m=	video 5678 RTP/AVP 99
a=	rtpmap:99 MP4V-ES
b=	AS:75
a=	label:bb
m=	message 12345 TCP/MSRP *
a=	accept-types:message/cpim application/vnd.oma.poc.final-report+xml application/vnd.oma.poc.detailed-progress-report+xml application/vnd.oma.poc.optimized-progress-report+xml
a=	accept-wrapped-types:text/plain
a=	path:msrp://[5555::aaa:bbb:ccc:ddd]:12345/kjhd37s2s20w2a;tcp
a=	max-size:10000

#### 2. SIP INVITE request (from SIP/IP Core A to PoC Server A)

Request-URI sip:ChatPoCGroupXXXX@networkX.net

#### SIP HEADERS

P-Asserted-Identity: "PoC User A" <sip:PoC-UserA@networkA.net>

Accept-Contact:	*;+g.poc.talkburst; require;explicit	
User-Agent:	PoC-client/OMA2.0	
Contact:	<sip:[5555::aaa:bbb:ccc:ddd]:5060>;+g.poc.talkburst</sip:[5555::aaa:bbb:ccc:ddd]:5060>	
Supported:	timer	
Session-Expires:	1800	
Allow:	INVITE,ACK,CANCEL,BYE,REFER,OPTIONS,MESSAGE	
Accept-Language:	en	

Content-Type:	application/sdp
<b>c</b> =	IN IP6 5555::aaa:bbb:ccc:ddd
a=	poc-qoe:premium
m=	audio 3456 RTP/AVP 97
a=	rtpmap:97 AMR
a=	rtep:5560
i=	speech
b=	AS:25.4
a=	label:aa
m=	application 5560 udp TBCP
a=	<pre>fmtp:TBCP queuing=1; tb_priority=2; timestamp=1;multimedia=1;local_grant=1;imp_mb_req=1</pre>
a=	floorid:0 mstrm:aa bb
m=	video 5678 RTP/AVP 99
a=	rtpmap:99 MP4V-ES
b=	AS:75
a=	label:bb
m=	message 12345 TCP/MSRP *
a=	accept-types:message/cpim application/vnd.oma.poc.final-report+xml application/vnd.oma.poc.detailed-progress-report+xml application/vnd.oma.poc.optimized-progress-report+xml
a=	accept-wrapped-types:text/plain
a=	path:msrp://[5555::aaa:bbb:ccc:ddd]:12345/kjhd37s2s20w2a;tcp

max-size:10000

#### 3. SIP INVITE request (from PoC Server A to SIP/IP Core A)

Request-URI sip:ChatPoCGroupXXXX@networkX.net

#### SIP HEADERS

a=

<b>P-Asserted-Identity:</b>	"PoC User A" <sip:poc-usera@networka.net></sip:poc-usera@networka.net>	
Accept-Contact:	*;+g.poc.talkburst; require;explicit	
User-Agent:	PoC-serv/OMA2.0	
Contact:	<sip:sessionabcdef@pocservera.networka.net;b2bua>;+g.poc.talkburst</sip:sessionabcdef@pocservera.networka.net;b2bua>	
Supported:	timer	
Session-Expires:	1800	
Allow:	INVITE,ACK,CANCEL,BYE,REFER,OPTIONS,MESSAGE	
Accept-Language:	en	

Content-Type:	application/sdp
c=	IN IP6 5055::ccc:ddd:aaa:bbb
a=	poc-qoe:premium
m=	audio 5468 RTP/AVP 97
a=	rtpmap:97 AMR
a=	rtcp:5469
i=	speech
b=	AS:25.4
a=	label:aa
m=	application 5469 udp TBCP
a=	<pre>fmtp:TBCP queuing=1; tb_priority=2; timestamp=1;multimedia=1;local_grant=1;imp_mb_req=1</pre>
a=	floorid:0 mstrm:aa bb
m=	video 5678 RTP/AVP 99

a=	rtpmap:99 MP4V-ES
b=	AS:75
a=	label:bb
m=	message 23456 TCP/MSRP *
a=	accept-types:message/cpim application/vnd.oma.poc.final-report+xml application/vnd.oma.poc.detailed-progress-report+xml application/vnd.oma.poc.optimized-progress-report+xml
a=	accept-wrapped-types:text/plain
a=	path:msrp://[5055::ccc:ddd:aaa:bbb]:12345/xxxkjhd37s2s20w2a;tcp
a=	max-size:10000

#### 4. SIP INVITE request (from SIP/IP Core A to SIP/IP Core X)

The PoC specific elements are the same as in the previous message.

#### 5. SIP INVITE request (from SIP/IP Core X to PoC Server X)

The PoC specific elements are the same as in the previous message.

#### 6. SIP 200 "OK" response (from PoC Server X to SIP/IP Core X)

#### SIP HEADERS

<b>P-Asserted-Identity:</b>	<sip:chatpocgroupxxxx@networkx.net;session=chat></sip:chatpocgroupxxxx@networkx.net;session=chat>
Server:	PoC-serv/OMA1.0
Contact:	<sip:poc-sessionabcdef@poc- ServerX.networkX.net;session=chat&gt;;+g.poc.talkburst;isfocus</sip:poc-sessionabcdef@poc- 
Require:	timer
Session-Expires:	1800;refresher=uac
Allow:	INVITE,ACK,CANCEL,BYE,REFER
Content-Type:	application/sdp

c=	IN IP6 5777::eee:fff:aaa:bbb
m=	audio 57786 RTP/AVP 97
a=	rtpmap:97 AMR
a=	rtcp:57787
m=	application 57787 udp TBCP

a= fmtp:TBCP queuing=1;tb priority=2;timestamp=1

m= video 0 RTP/AVP 99

m= message 0 TCP/MSRP \*

#### 7. SIP 200 "OK" response (from SIP/IP Core X to SIP/IP Core A)

The PoC specific elements are the same as in the previous message.

8. SIP 200 "OK" response (from SIP/IP Core A to PoC Server A)

The PoC specific elements are the same as in the previous message.

9. SIP 200 "OK" response (from PoC Server A to SIP/IP Core A)

#### SIP HEADERS

P-Asserted-Identity:	<sip:chatpocgroupxxxx@networkx.net;session=chat></sip:chatpocgroupxxxx@networkx.net;session=chat>
Server:	PoC-serv/OMA2.0
Contact:	<sip:sessionabcdef@pocservera.networka.net;session=chat>;+g.poc.talkburst;i sfocus</sip:sessionabcdef@pocservera.networka.net;session=chat>
Require:	timer
Session-Expires:	1800;refresher=uac
Allow:	INVITE,ACK,CANCEL,BYE,REFER
Content-Type:	application/sdp
Supported:	norefersub

#### **SDP PARAMETERS**

c=	IN IP6 5055::ccc:ddd:aaa:bbb
m=	audio 6654 RTP/AVP 97
a=	rtpmap:97 AMR
a=	rtcp:6655
m=	application 6655 udp TBCP
a=	<pre>fmtp:TBCP queuing=1;tb_priority=2;timestamp=1</pre>
m=	video 0 RTP/AVP 99
m=	message 0 TCP/MSRP *

#### 10. SIP 200 "OK" response (from SIP/IP Core A to PoC Client A)

The PoC specific elements are the same as in the previous message.

- 11. SIP ACK request (from PoC Client A to SIP/IP Core A)
- 12. SIP ACK request (from SIP/IP Core A to PoC Server A)
- 13. SIP ACK request (from PoC Server A to SIP/IP Core A)
- 14. SIP ACK request (from SIP/IP Core A to SIP/IP Core X)
- **15. SIP ACK request (from SIP/IP Core X to PoC Server X)**

## F.18.2 Backward compatibility towards terminating Participating PoC Function

This subclause describes the PoC Session invitation message flow when the PoC Server X performing the Controlling PoC Function invites to a PoC Session a PoC Client B which is served by the PoC Server B performing the Participating PoC Function which is compliant only to the PoC version 1.0 specification.

The PoC Client B does not request anonymity.

The PoC Server B stays in the Media path.

The flow is as shown in Figure 34 "*Backward compatibility with the PoC Server performing the terminating Participating PoC Function compliant only to the PoC version 1.0 specification*". The SIP 100 "Trying" responses to SIP INVITE requests are not shown in the figure.

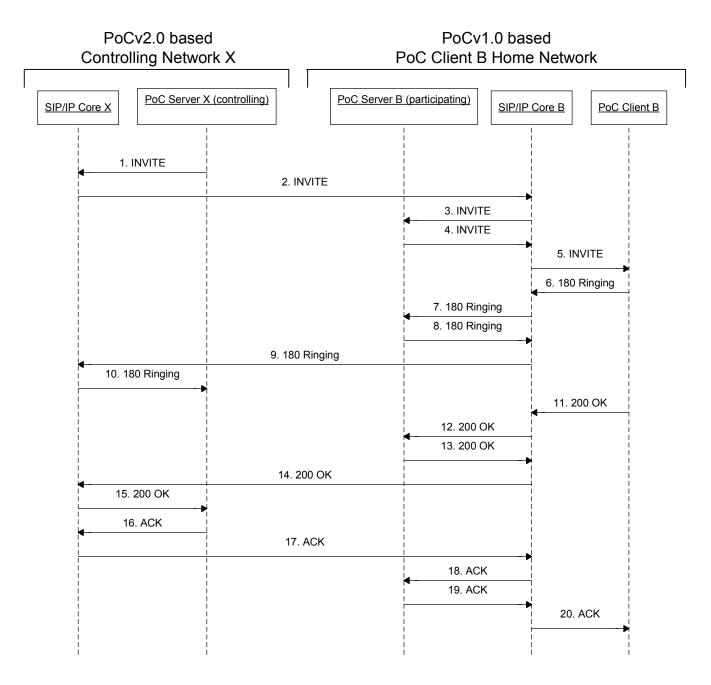


Figure 34: Backward compatibility with the PoC Server performing the terminating Participating PoC Function compliant only to the PoC version 1.0 specification

1. SIP INVITE request (from PoC Server X to SIP/IP Core X)

**Request-URI** 

sip:PoC-UserB@networkB.net

SIP HEADERS

P-Asserted-Identity:	"PoC User A" <sip:poc-usera@networka.net></sip:poc-usera@networka.net>
Accept-Contact:	*;+g.poc.talkburst; require;explicit
User-Agent:	PoC-serv/OMA2.0
<b>Referred-By:</b>	"PoC User A" <sip:poc-usera@networka.net></sip:poc-usera@networka.net>
Contact:	<sip:poc-sessionabcdef@poc-serverx.networkx.net;session=1- 1&gt;;+g.poc.talkbust; isfocus</sip:poc-sessionabcdef@poc-serverx.networkx.net;session=1- 
Supported:	100rel,norefersub,timer
Session-Expires:	1800
Allow:	INVITE,ACK,CANCEL,BYE,PRACK,UPDATE,REFER,MESSAGE,OPTIONS
Subject:	Let's talk
Alert-Info:	<http: poc-<br="" publicweb.networkb.net="" users="">UserA@networkA.net/myFavouriteRingingTone.wav&gt;</http:>
Call-Info:	<http: poc-<br="" publicweb.networkb.net="" users="">UserA@networkA.net/myOwnPicture.jpg&gt;;purpose=icon</http:>

Content-Type:	application/sdp
<b>c</b> =	IN IP6 5777::eee:fff:aaa:bbb
a=	poc-qoe:professsional
m=	audio 53456 RTP/AVP 97 98
a=	rtpmap:97 AMR
a=	rtpmap:98 EVRC/8000
a=	rtcp:53080
i=	speech
a=	label:11
a=	a=upcc:0
m=	application 50000 udp TBCP
a=	<pre>fmtp:TBCP queuing=1; tb_priority=2; timestamp=1;multimedia=1;local_grant=1</pre>
a=	floorid:0 mstrm:ll kk
m=	video 7566 RTP/AVP 99
a=	rtpmap:99 MP4V-ES
a=	label:kk

a=	a=upcc:0
m=	message 54321 TCP/MSRP *
a=	accept-types:message/cpim application/vnd.oma.poc.final-report+xml application/vnd.oma.poc.detailed-progress-report+xml application/vnd.oma.poc.optimized-progress-report+xml
a=	accept-wrapped-types:text/plain
a=	path:msrp://[5777::eee:fff:aaa:bbb]:54321/ksdgfjhafdga45sdf2a;tcp
a=	max-size:100000000
Included media content	
Content-Type:	text/directory;profile="vcard";charset=UTF-8
	begin:vcard
	fn:John P. Smith
	n:Smith;John;Peter;Dr.;MBA
	EMAIL:TYPE=internet:POC-UserB@networkA.net
	version:3.0
	end:vcard
Invited parties identity information	
Content-Disposition:	recipient-list-history;handling="optional"
Content-Type:	application/resource-lists+xml
	xml version="1.0" encoding="UTF-8"?
	<resource-lists< th=""></resource-lists<>
	xmlns="urn:ietf:params:xml:ns:resource-lists"
	xmlns:cc="urn:ietf:params:xml:ns:copycontrol"
	>
	<list></list>
	<entry <br="" cc:copycontrol="to" uri="sip:PoC-UserB@networkB.com">cc:anonymize="true"/&gt;</entry>

#### 2. SIP INVITE request (from SIP/IP Core X to SIP/IP Core B)

The PoC specific elements are the same as in the previous message.

#### 3. SIP INVITE request (from SIP/IP Core B to PoC Server B)

The PoC specific elements are the same as in the previous message.

#### 4. SIP INVITE request (from PoC Server B to SIP/IP Core B)

Request-URI	sip:PoC-UserB@networkB.net
-------------	----------------------------

#### SIP HEADERS

P-Asserted-Identity:	"PoC User A" <sip:poc-usera@networka.net></sip:poc-usera@networka.net>
Accept-Contact:	*;+g.poc.talkburst; require;explicit
User-Agent:	PoC-serv/OMA1.0
Contact:	<sip:poc-sessionabcdef@poc_serverb.networkb.net;session=1- 1&gt;;+g.poc.talkburst;isfocus</sip:poc-sessionabcdef@poc_serverb.networkb.net;session=1- 
Supported:	norefersub,timer
Session-Expires:	1800
Answer-Mode:	Manual;Require
Allow:	INVITE,ACK,CANCEL,BYE,PRACK,UPDATE,REFER
Content-Type:	application/sdp

#### **SDP PARAMETERS**

c=	IN IP6 6033::ddd:ccc:aaa:bbb
m=	audio 63776 RTP/AVP 98
a=	rtpmap:98 EVRC/8000
a=	rtcp:63090
m=	application 63090 udp TBCP
a=	fmtp:TBCP queuing=1;tb_priority=2;timestamp=1

#### 5. SIP INVITE request (from SIP/IP Core B to PoC Client B)

The PoC specific elements are the same as in the previous message.

#### 6. SIP 180 "Ringing" response (from PoC Client B to SIP/IP Core B)

P-Preferred-Identity:	"PoC User B" <sip:poc-userb@networkb.net></sip:poc-userb@networkb.net>
Require:	timer
Server:	PoC-client/OMA1.0
Contact:	<sip:poc-clientb.networkb.net>;+g.poc.talkburst</sip:poc-clientb.networkb.net>
Allow:	INVITE,ACK,CANCEL,BYE,REFER

#### SIP HEADERS

#### 7. SIP 180 "Ringing" response (from SIP/IP Core B to PoC Server B)

#### SIP HEADERS

P-Asserted-Identity:	"PoC User B" <sip:poc-userb@networkb.net></sip:poc-userb@networkb.net>
Require:	timer
Server:	PoC-client/OMA1.0
Contact:	<sip:poc-clientb.@networkb.net>; +g.poc.talkburst</sip:poc-clientb.@networkb.net>
Allow:	INVITE,ACK,CANCEL,BYE,REFER

#### 8. SIP 180 "Ringing" response (from PoC Server B to SIP/IP Core B)

#### SIP HEADERS

P-Asserted-Identity:	"PoC User B" <sip:poc-userb@networkb.net></sip:poc-userb@networkb.net>
Require:	timer
Server:	PoC-serv/OMA1.0
Contact:	<sip:poc-clientb.@networkb.net>; +g.poc.talkburst</sip:poc-clientb.@networkb.net>
Allow:	INVITE,ACK,CANCEL,BYE,REFER

#### 9. SIP 180 "Ringing" response (from SIP/IP Core B to SIP/IP Core X)

The PoC specific elements are the same as in the previous message.

#### 10. SIP 180 "Ringing" response (from SIP/IP Core X to PoC Server X)

The PoC specific elements are the same as in the previous message.

#### 11. SIP 200 "OK" response (from PoC Client B to SIP/IP Core B)

#### SIP HEADERS

P-Preferred-Identity:	"PoC User B" <sip:poc-userb@networkb.net></sip:poc-userb@networkb.net>
Require:	timer
Server:	PoC-client/OMA1.0
Contact:	<sip:poc-clientb.networkb.net>;+g.poc.talkburst</sip:poc-clientb.networkb.net>
Allow:	INVITE,ACK,CANCEL,BYE,REFER
Session-Expires:	1800;refresher=uas
Content-Type:	application/sdp

#### **SDP PARAMETERS**

c=	IN IP6 5569::fff:ddd:aaa:bbb		
m=	audio 43772 RTP/AVP 98		
a=	rtpmap:98 EVRC/8000		
a=	rtcp:53090		
m=	application 53090 udp TBCP		
a=	<pre>fmtp:TBCP queuing=1;tb_priority=2;timestamp=1</pre>		

#### 12. SIP 200 "OK" response (from SIP/IP Core B to PoC Server B)

#### SIP HEADERS

P-Asserted-Identity:	"PoC User B" <sip:poc-userb@networkb.net></sip:poc-userb@networkb.net>		
Require:	timer		
Server:	PoC-client/OMA1.0		
Contact:	<sip:poc-clientb.networkb.net>;+g.poc.talkburst</sip:poc-clientb.networkb.net>		
Allow:	INVITE,ACK,CANCEL,BYE,REFER		
Session-Expires:	1800;refresher=uas		
Content-Type:	application/sdp		

c=	IN IP6 5569::fff:ddd:aaa:bbb
m=	audio 43772 RTP/AVP 98
a=	rtpmap:98 EVRC/8000

a=	rtcp:53090		
m=	application 53090 udp TBCP		
a=	<pre>fmtp:TBCP queuing=1;tb_priority=2;timestamp=1</pre>		

#### 13. SIP 200 "OK" response (from PoC Server B to SIP/IP Core B)

#### SIP HEADERS

P-Asserted-Identity:	"PoC User B" <sip:poc-userb@networkb.net></sip:poc-userb@networkb.net>		
Require:	timer		
Server:	PoC-serv/OMA1.0		
Contact:	$<\!$		
Allow:	INVITE,ACK,CANCEL,BYE,REFER		
Session-Expires:	1800;refresher=uas		
Content-Type:	application/sdp		

#### **SDP PARAMETERS**

c=	IN IP6 6033::ddd:ccc:aaa:bbb		
m=	audio 55886 RTP/AVP 98		
a=	rtpmap:98 EVRC/8000		
a=	rtcp:44229		
m=	application 44229 udp TBCP		
a=	fmtp:TBCP queuing=1;tb_priority=2;timestamp=1		
m=	video 0 RTP/AVP 99		
m=	message 0 TCP/MSRP *		

#### 14. SIP 200 "OK" response (from SIP/IP Core B to SIP/IP Core X)

The PoC specific elements are the same as in the previous message.

#### 15. SIP 200 "OK" response (from SIP/IP Core X to PoC Server X)

The PoC specific elements are the same as in the previous message.

- 16. SIP ACK request (from PoC Server X to SIP/IP Core X)
- 17. SIP ACK request (from SIP/IP Core X to SIP/IP Core B)
- 18. SIP ACK request (from SIP/IP Core B to PoC Server B)

- **19. SIP ACK request (from PoC Server B to SIP/IP Core B)**
- 20. SIP ACK request (from SIP/IP Core B to PoC Client X)

# Appendix G. Change History

# (Informative)

# G.1 Approved Version History

Reference	Date	Description
n/a	n/a	No prior version

## G.2 Draft/Candidate Version 2.0 History

Document Identifier	Date	Sections	Description
Draft Versions	10 Nov 2005	All	The initial version of this document.
OMA-TS-PoC_ControlPlane-V2_0	19 May 2006	All	New base line created using the OMA-TS-Poc-ControlPlane- V1_0_20060519-C OMA-ERP-PoC-V1_0-20060519-C as base.
			The following CRs is included:
			OMA-POC-POCv2-2006-0471r02e
	22 May 2006	All	New base line created using the OMA-TS-Poc-ControlPlane- V1_0_20060519-D as base.
			Creating an Appendix X with preliminary text as agreed during the Kansas City meeting.
	26 Jun 2006	All	Updated according to agreed CRs:
			OMA-POC-POCv2-2006-0515,
			OMA-POC-POCv2-2006-0524R01,
			OMA-POC-POCv2-2006-0532,
			OMA-POC-POCv2-2006-0563R01 &
			OMA-POC-POCv2-2006-0545R02
	30 Jun 2006	Cover page	Changed Candidate to Draft
	24 Jul 2006	All	Updated according to agreed CRs:
			OMA-POC-POCv2-2006-0508R02,
			OMA-POC-POCv2-2006-0509R02,
			OMA-POC-POCv2-2006-0582R01,
			OMA-POC-POCv2-2006-0592R01,
			OMA-POC-POCv2-2006-0593R01,
			OMA-POC-POCv2-2006-0594R01,
			OMA-POC-POCv2-2006-0604R02,
			OMA-POC-POCv2-2006-0606R01,
			OMA-POC-POCv2-2006-0607R01,
			OMA-POC-POCv2-2006-0608R01,
			OMA-POC-POCv2-2006-0634R01,
			OMA-POC-POCv2-2006-0637R01,
			OMA-POC-POCv2-2006-0638R01
			& some reformatting
	29 Jul 2006	7.2.1.1.a,	Updated according to agreed CRs:
		6.1.13, 7.1.2	OMA-POC-POCv2-2006-0507R04,
			OMA-POC-POCv2-2006-0603R01,
			Contributors note removed
	07 Aug 2006	7.2.1.11	Updated according to agreed CRS:
			OMA-POC-POCv2-2006-0551R02 &
			OMA-POC-POCv2-2006-0549R03

30 Aug 2006	All	Updated according to agreed CRs:
		OMA-POC-POCv2-2006-0661;
		OMA-POC-POCv2-2006-0684,
		OMA-POC-POCv2-2006-0686,
		OMA-POC-POCv2-2006-0695,
		OMA-POC-POCv2-2006-0668,
		OMA-POC-POCv2-2006-0662,
		OMA-POC-POCv2-2006-0683,
		OMA-POC-POCv2-2006-0688,
		OMA-POC-POCv2-2006-0741R02,
		OMA-POC-POCv2-2006-0660,
		OMA-POC-POCv2-2006-0682,
		OMA-POC-POCv2-2006-0690,
		OMA-POC-POCv2-2006-0691
		OMA-POC-POCv2-2006-R02,
		OMA-POC-POCv2-2006-0737R01,
		OMA-FOC-FOCv2-2006-0757R01,
11.5 2006	A 11	
11 Sep 2006	All	Updated according to agreed CRs:
		OMA-POC-POCv2-2006-0628R02,
		OMA-POC-POCv2-2006-0655,
		OMA-POC-POCv2-2006-0658R01,
		OMA-POC-POCv2-2006-0663 &
		OMA-POC-POCv2-2006-705R02
03 Oct 2006	All	Updated according to agreed CRs:
		OMA-POC-POCv2-2006-0659R02,
		OMA-POC-POCv2-2006-0706R03,
		OMA-POC-POCv2-2006-0722R01,
		OMA-POC-POCv2-2006-0723R01,
		OMA-POC-POCv2-2006-0724R01,
		OMA-POC-POCv2-2006-0725R02,
		OMA-POC-POCv2-2006-0726R02,
		OMA-POC-POCv2-2006-0727R02,
		OMA-POC-POCv2-2006-0729R02,
		OMA-POC-POCv2-2006-0731R02,
		OMA-POC-POCv2-2006-0734R02,
		OMA-POC-POCv2-2006-0736R01,
		OMA-POC-POCv2-2006-0775R01,
		OMA-POC-POCv2-2006-0776R01,
		OMA-POC-POCv2-2006-0779R01,
		OMA-POC-POCv2-2006-0780R01,
		OMA-POC-POCv2-2006-0780R01,
		OMA-POC-POCv2-2006-0782R01,
		OMA-FOC-FOCv2-2006-0782R01,
		OMA-POC-POCv2-2006-0785K01, OMA-POC-POCv2-2006-0784,
		OMA-POC-POCv2-2006-0785R01,
		OMA-POC-POCv2-2006- 0786R02,
		OMA-POC-POCv2-2006-0787,
		OMA-POC-POCv2-2006-0788R01,
		OMA-POC-POCv2-2006-0789R01,
		OMA-POC-POCv2-2006-0797,
		OMA-POC-POCv2-2006-0798,
		OMA-POC-POCv2-2006-0803R02,
		OMA-POC-POCv2-2006-0804,
		OMA-POC-POCv2-2006-0808R01,
		OMA-POC-POCv2-2006-0810R02,
		OMA-POC-POCv2-2006-0811R02,
		OMA-POC-POCv2-2006-0812,
		OMA-POC-POCv2-2006-0818R02,

		OMA-POC-POCv2-2006-0820R01,
		OMA-POC-POCv2-2006-0821R01,
		OMA-POC-POCv2-2006-0822,
		OMA-POC-POCv2-2006-0823R01,
		OMA-POC-POCv2-2006-0824R01,
		OMA-POC-POCv2-2006-0825,
		OMA-POC-POCv2-2006-0832R01,
		OMA-POC-POCv2-2006-0840R02,
		OMA-POC-POCv2-2006-0845R01,
		OMA-POC-POCv2-2006-0846,
		OMA-POC-POCv2-2006-0847R01,
		OMA-POC-POCv2-2006-0854,
		OMA-POC-POCv2-2006-0858R01,
		OMA-POC-POCv2-2006-0859R01,
		OMA-POC-POCv2-2006-0860,
		OMA-POC-POCv2-2006-0861R01,
		OMA-POC-POCv2-2006-0862R01,
		OMA-POC-POCv2-2006-0863,
		OMA-POC-POCv2-2006-0864R01,
		OMA-POC-POCv2-2006-0865,
		OMA-POC-POCv2-2006-0866R01,
		OMA-POC-POCv2-2006-0869R02,
		OMA-POC-POCv2-2006-0870R03,
		OMA-POC-POCv2-2006-0872,
		OMA-POC-POCv2-2006-0872,
		OMA-POC-POCv2-2006-0874R01,
		OMA-POC-POCv2-2006-0876R01,
		OMA-POC-POCv2-2006-0877R01,
		OMA-POC-POCv2-2006-0878R01,
		OMA-POC-POCv2-2006-0884,
		OMA-POC-POCv2-2006-0886R01 &
		OMA-POC-POCv2-2006-0888
04 Oct 2006	All	Updated according to agreed CRs:
		OMA-POC-POCv2-2006-0496R01,
		OMA-POC-POCv2-2006-0764R01,
		OMA-POC-POCv2-2006-0805R01 &
		OMA-POC-POCv2-2006-0896R01.
		Corrections to implementation of OMA-POC-POCv2-2006-0659R02.
05 Oct 2006	All	Updated according to agreed CRs:
05 001 2000	7111	
		OMA-POC-POCv2-2006-0627R03, OMA-POC-POCv2-2006-0768R02
		and corrections to implementation of
		OMA-POC-POCv2-2006- 0805R01
30 Oct 2006	All	Updated according to agreed CRs:
		OMA-POC-POCv2-2006-0644R02;
		OMA-POC-POCv2-2006-0645R01;
		OMA-POC-POCv2-2006-0693R04;
		OMA-POC-POCv2-2006-0753R02;
		OMA-POC-POCv2-2006-0826R03,
		OMA-POC-POCv2-2006-0839;
		OMA-POC-POCv2-2006-0879R03;
		OMA-POC-POCv2-2006-0881R02;
		OMA-POC-POCv2-2006-0910;
		OMA-POC-POCv2-2006-0913R01;
		OMA-POC-POCv2-2006-0915K01; OMA-POC-POCv2-2006-0930R01;
		OMA-POC-POCv2-2006-0932R02;
		OMA-POC-POCv2-2006-0933;
	1	OMA-POC-POCv2-2006-0934;

OMA-POC-POCv2-2006-0937R01;
OMA-POC-POCv2-2006-0938;
OMA-POC-POCv2-2006-0939;
OMA-POC-POCv2-2006-0943R01;
OMA-POC-POCv2-2006-0944R02;
OMA-POC-POCv2-2006-0945R01;
OMA-POC-POCv2-2006-0946R01;
OMA-POC-POCv2-2006-0949R01;
OMA-POC-POCv2-2006-0951R01;
OMA-POC-POCv2-2006-0952;
OMA-POC-POCv2-2006-0953;
OMA-POC-POCv2-2006-0955R01;
OMA-POC-POCv2-2006-0956R02;
OMA-POC-POCv2-2006-0957R01;
OMA-POC-POCv2-2006-0958;
OMA-POC-POCv2-2006-0964;
OMA-POC-POCv2-2006-0967;
OMA-POC-POCv2-2006-0969R01;
OMA-POC-POCv2-2006-0970R01;
OMA-POC-POCv2-2006-0971R01;
OMA-POC-POCv2-2006-0972R01;
OMA-POC-POCv2-2006-0973R01;
OMA-POC-POCv2-2006-0974R01;
OMA-POC-POCv2-2006-0975;
OMA-POC-POCv2-2006-0976R01;
OMA-POC-POCv2-2006-0977;
OMA-POC-POCv2-2006-0978;
OMA-POC-POCv2-2006-0979R01;
OMA-POC-POCv2-2006-0980R01;
OMA-POC-POCv2-2006-0981R01;
OMA-POC-POCv2-2006-0982R01;
OMA-POC-POCv2-2006-0983R01;
OMA-POC-POCv2-2006-0984R03;
OMA-POC-POCv2-2006-0987R02;
OMA-POC-POCv2-2006-0995R01;
OMA-POC-POCv2-2006-0997;
OMA-POC-POCv2-2006-1005R01;
ОМА-РОС-РОСу2-2006-1005К01, ОМА-РОС-РОСу2-2006-1006:
OMA-POC-POCv2-2006-1008R01;
OMA-POC-POCv2-2006-1015R01;
OMA-POC-POCv2-2006-1016R01;
OMA-POC-POCv2-2006-1016R01;
OMA-POC-POCv2-2006-1019R01; OMA-POC-POCv2-2006-1019R02;
OMA-POC-POCv2-2006-1019K02, OMA-POC-POCv2-2006-1020;
OMA-POC-POCv2-2006-1020, OMA-POC-POCv2-2006-1021R01;
OMA-POC-POCv2-2006-1021R01;
OMA-POC-POCv2-2006-1028R01; OMA-POC-POCv2-2006-1030R01;
ОМА-РОС-РОСу2-2006-1030К01, ОМА-РОС-РОСу2-2006-1037;
OMA-POC-POCv2-2006-1037, OMA-POC-POCv2-2006-1037R03;
OMA-POC-POCv2-2006-103/R03; OMA-POC-POCv2-2006-1040R02;
OMA-POC-POCv2-2006-1040R02; OMA-POC-POCv2-2006-1044R01;
OMA-POC-POCv2-2006-1065R01;
OMA-POC-POCv2-2006-1033R01;
OMA-POC-POCv2-2006-1070R02;
OMA-POC-POCv2-2006-1074;

02.11 2004	4.11	
02 Nov 2006	All	Updated according to agreed CR:
		OMA-POC-POCv2-2006-0966R02,
27.21 2005		Minor editorials & clean up of headers.
27 Nov 2006	All	Updated according to agreed CRs:
		OMA-POC-POCv2-2006-1116R01,
		OMA-POC-POCv2-2006-0914R03;
		OMA-POC-POCv2-2006-0940R02;
		OMA-POC-POCv2-2006-1007R01;
		OMA-POC-POCv2-2006-1014R01;
		OMA-POC-POCv2-2006-1061R02;
		OMA-POC-POCv2-2006-1083R05;
		OMA-POC-POCv2-2006-1089;
		OMA-POC-POCv2-2006-1092;
		OMA-POC-POCv2-2006-1108R01;
		OMA-POC-POCv2-2006-1113R01;
		OMA-POC-POCv2-2006-116R01;
		OMA-POC-POCv2-2006-1121;
		OMA-POC-POCv2-2006-1130R01;
		OMA-POC-POCv2-2006-1130;
		OMA-POC-POCv2-2006-1136;
		OMA-POC-POCv2-2006-1145R01;
		OMA-POC-POCv2-2006-1146R01;
		OMA-POC-POCv2-2006-1153R01;
		OMA-POC-POCv2-2006-1156R01;
		OMA-POC-POCv2-2006-1158R01;
		OMA-POC-POCv2-2006-1163;
		OMA-POC-POCv2-2006-1165R01;
		OMA-POC-POCv2-2006-1177;
		OMA-POC-POCv2-2006-1179R02;
		OMA-POC-POCv2-2006-1182R01;
		OMA-POC-POCv2-2006-1203R01;
		OMA-POC-POCv2-2006-1203R01;
		OMA-POC-POCv2-2006-1204R01, OMA-POC-POCv2-2006-1208;
		OMA-POC-POCv2-2006-12108, OMA-POC-POCv2-2006-1210R01;
		OMA-POC-POCv2-2006-1211R01;
		OMA-POC-POCv2-2006-1212;
		OMA-POC-POCv2-2006-1213R01;
		OMA-POC-POCv2-2006-1214R01;
		OMA-POC-POCv2-2006-1215R01;
		OMA-POC-POCv2-2006-1216;
		OMA-POC-POCv2-2006-1217R01;
		OMA-POC-POCv2-2006-1218;
		OMA-POC-POCv2-2006-1222;
		OMA-POC-POCv2-2006-1224;
		OMA-POC-POCv2-2006-1225;
		OMA-POC-POCv2-2006-1226R01;
		OMA-POC-POCv2-2006-1230;
		OMA-POC-POCv2-2006-1231R01;
		OMA-POC-POCv2-2006-1233;
		OMA-POC-POCv2-2006-1234R01;
		OMA-POC-POCv2-2006-1237R01
30 Nov 2006	All	Updated according to agreed CRs which were missed in last version:
		OMA-POC-POCv2-2006-0947R01,
		OMA-POC-POCv2-2006-1129
		Corrections to implementation of CRs:
		OMA-POC-POCv2-2006-1204R01 &
		OMA-POC-POCv2-2006-1007R01
L		

03 Big 2006         A11         Updated according to agreed CRs: OMA-POC-POCV2-2006-0947802; OMA-POC-POCV2-2006-1128702; OMA-POC-POCV2-2006-1128703; OMA-POC-POCV2-2006-1198701; OMA-POC-POCV2-2006-1198701; OMA-POC-POCV2-2006-1198701; OMA-POC-POCV2-2006-1198701; OMA-POC-POCV2-2006-1198702; OMA-POC-POCV2-2006-1198702; OMA-POC-POCV2-2006-1198702; OMA-POC-POCV2-2006-1198702; OMA-POC-POCV2-2006-1198702; OMA-POC-POCV2-2006-1198702; OMA-POC-POCV2-2006-1198702; OMA-POC-POCV2-2006-1198702; OMA-POC-POCV2-2006-1198702; OMA-POC-POCV2-2006-1198702; OMA-POC-POCV2-2006-1198702; OMA-POC-POCV2-2006-1198702; OMA-POC-POCV2-2006-1198702; OMA-POC-POCV2-2006-1198702; OMA-POC-POCV2-2006-1198702; OMA-POC-POCV2-2006-1198702; OMA-POC-POCV2-2006-128703; OMA-POC-POCV2-2006-128703; OMA-POC-POCV2-2006-128703; OMA-POC-POCV2-2006-128703; OMA-POC-POCV2-2006-128703; OMA-POC-POCV2-2006-128703; OMA-POC-POCV2-2006-128703; OMA-POC-POCV2-2006-128703; OMA-POC-POCV2-2006-128703; OMA-POC-POCV2-2006-128703; OMA-POC-POCV2-2006-128703; OMA-POC-POCV2-2006-128703; OMA-POC-POCV2-2006-128703; OMA-POC-POCV2-2006-1370; OMA-POC-POCV2-2006-			
0NA-PCC-00CV-2006-102800;           0NA-PCC-00CV-2006-102800;           0NA-PCC-00CV-2006-118400;           0NA-PCC-00CV-2006-119800;           0NA-PCC-00CV-2006-119800;           0NA-PCC-00CV-2006-119800;           0NA-PCC-00CV-2006-119800;           0NA-PCC-00CV-2006-119800;           0NA-PCC-00CV-2006-119800;           0NA-PCC-00CV-2006-102800;           0NA-PCC-00CV-2006-12460;           0NA-PCC-00CV-2006-12460;           0NA-PCC-00CV-2006-12460;           0NA-PCC-00CV-2006-12460;           0NA-PCC-00CV-2006-12460;           0NA-PCC-00CV-2006-12460;           0NA-PCC-00CV-2006-12460;           0NA-PCC-00CV-2006-13180;           0NA-PCC-00CV-2006-13180;           0NA-PCC-00CV-2006-13180;           0NA-PCC-00CV-2006-13180;           0NA-PCC-00CV-2006-1317;           0NA-PCC-00CV-2006-13180;	03 Dec 2006	All	Updated according to agreed CRs:
0NA.P0C-P0CX-2006-112802;           0MA.P0C-P0CX-2006-114803;           0MA.P0C-P0CX-2006-119801;           0MA.P0C-P0CX-2006-119801;           0MA-P0C-P0CX-2006-119801;           0MA-P0C-P0CX-2006-119802;           0MA-P0C-P0CX-2006-109801;           0MA-P0C-P0CX-2006-109802;           0MA-P0C-P0CX-2006-109802;           0MA-P0C-P0CX-2006-119802;           0MA-P0C-P0CX-2006-119802;           0MA-P0C-P0CX-2006-119802;           0MA-P0C-P0CX-2006-119802;           0MA-P0C-P0CX-2006-119802;           0MA-P0C-P0CX-2006-119802;           0MA-P0C-P0CX-2006-119802;           0MA-P0C-P0CX-2006-128801;           0MA-P0C-P0CX-2006-128801;           0MA-P0C-P0CX-2006-128801;           0MA-P0C-P0CX-2006-128801;           0MA-P0C-P0CX-2006-128801;           0MA-P0C-P0CX-2006-128801;           0MA-P0C-P0CX-2006-128801;           0MA-P0C-P0CX-2006-131802;           0MA-P0C-P0CX-2006-131803;           0MA-P0C-P0CX-2006-13180;           0MA-P0C-P0CX-2006-13180;           0MA-P0C-P0CX-2006-13180;           0MA-P0C-P0CX-2006-13180;           0MA-P0C-P0CX-2006-13180;           0MA-P0C-P0CX-2006-13180;           0MA-P0C-P0CX-2006-13180;           0MA-P0C-P0CX-2006-13180;      <			OMA-POC-POCv2-2006-0941R02;
0MA-POC-POC-2006-112802;           0MA-POC-POC-2006-119801;           0MA-POC-POC-2006-119801;           0MA-POC-POC-2006-128801           0MA-POC-POC-2006-128801           21 Dec 2006           All           Updated according to agreed CRs:           0MA-POC-POC-2006-105802           0MA-POC-POC-2006-105802           0MA-POC-POC-2006-105802           0MA-POC-POC-2006-105802           0MA-POC-POC-2006-105802           0MA-POC-POC-2006-105802           0MA-POC-POC-2006-112803           0MA-POC-POC-2006-112803           0MA-POC-POC-2006-112803           0MA-POC-POC-2006-128801           0MA-POC-POC-2006-131801           0MA-POC-POC-2006-131801           0MA-POC-POC-2006-131801           0MA-POC-POC-2006-131801           0MA			OMA-POC-POCv2-2006-0942R02;
0MA-PCC-PCC-2006-1148(0);           0MA-PCC-PCC-2006-1298(0);           21 Dec 2006         All           Updated according to agreed CRs;           0MA-PCC-PCC-2006-1128(0);           0MA-PCC-PCC-2006-1128(0);           0MA-PCC-PCC-2006-1128(0);           0MA-PCC-PCC-2006-1128(0);           0MA-PCC-PCC-2006-1128(0);           0MA-PCC-PCC-2006-1128(0);           0MA-PCC-PCC-2006-128(0);           0MA-PCC-PCC-2006-128(0);           0MA-PCC-PCC-2006-128(0);           0MA-PCC-PCC-2006-128(0);           0MA-PCC-PCC-2006-128(0);           0MA-PCC-PCC-2006-128(0);           0MA-PCC-PCC-2006-128(0);           0MA-PCC-PCC-2006-131(0);           0MA-PCC-PCC-2006-131(0); <tr< td=""><td></td><td></td><td>OMA-POC-POCv2-2006-1082R01;</td></tr<>			OMA-POC-POCv2-2006-1082R01;
OMA-POC-POC-2006-1197801;           OMA-POC-POC-2006-123801           21 Dec 2006         All         Updatal according to agreed CRs;           OMA-POC-POC-2006-1138002         OMA-POC-POC-2006-1138002           OMA-POC-POC-2006-113802         OMA-POC-POC-2006-113802           OMA-POC-POC-2006-113802         OMA-POC-POC-2006-113802           OMA-POC-POC-2006-1138002         OMA-POC-POC-2006-1138002           OMA-POC-POC-2006-1138002         OMA-POC-POC-2006-12803           OMA-POC-POC-2006-12801         OMA-POC-POC-2006-12801           OMA-POC-POC-2006-12801         OMA-POC-POC-2006-12801           OMA-POC-POC-2006-12801         OMA-POC-POC-2006-12801           OMA-POC-POC-2006-12801         OMA-POC-POC-2006-12801           OMA-POC-POC-2006-128001         OMA-POC-POC-2006-1301           OMA-POC-POC-2006-130803         OMA-POC-POC-2006-130803           OMA-POC-POC-2006-13107         OMA-POC-POC-2006-1310           OMA-POC-POC-2006-1311001         OMA-POC-POC-2006-13130           OMA-POC-POC-2006-13130         OMA-POC-POC-2006-13130           OMA-POC-POC-2006-13120         OMA-POC-POC-2006-13130           OMA-POC-POC-2006-13130         OMA-POC-POC-2006-13130           OMA-POC-POC-2006-13130         OMA-POC-POC-2006-13130           OMA-POC-POC-2006-13130         OMA-POC-POC-2006-13130			OMA-POC-POCv2-2006-1122R02;
OMA-POC-POC-2006-123801           21 Dec 2006         All           Updated according to agreed CRs: OMA-POC-POC-2006-1173           OMA-POC-POC-2006-1173           OMA-POC-POC-2006-1173           OMA-POC-POC-2006-1173           OMA-POC-POC-2006-1173           OMA-POC-POC-2006-1173           OMA-POC-POC-2006-113802           OMA-POC-POC-2006-113802           OMA-POC-POC-2006-122801           OMA-POC-POC-2006-123801           OMA-POC-POC-2006-123801           OMA-POC-POC-2006-124801           OMA-POC-POC-2006-124801           OMA-POC-POC-2006-124801           OMA-POC-POC-2006-124801           OMA-POC-POC-2006-124801           OMA-POC-POC-2006-124801           OMA-POC-POC-2006-124801           OMA-POC-POC-2006-131801           OMA-POC-POC-2006-1318001           OMA-POC-POC-2006-1318001           OMA-POC-POC-2006-1318001           OMA-POC-PO			OMA-POC-POCv2-2006-1144R03;
OMA-POC-POCy-2006-1232R01           21 Dec 2006         All         Updated according to agreed CRs           OMA-POC-POCy-2006-1134R02         OMA-POC-POCy-2006-1134R02           OMA-POC-POCy-2006-1132R02         OMA-POC-POCy-2006-1132R02           OMA-POC-POCy-2006-1132R03         OMA-POC-POCy-2006-1132R03           OMA-POC-POCy-2006-1132R03         OMA-POC-POCy-2006-1132R03           OMA-POC-POCy-2006-123R01         OMA-POC-POCy-2006-123R01           OMA-POC-POCy-2006-124         OMA-POC-POCy-2006-124           OMA-POC-POCy-2006-124         OMA-POC-POCy-2006-124           OMA-POC-POCy-2006-124         OMA-POC-POCy-2006-124           OMA-POC-POCy-2006-124         OMA-POC-POCy-2006-124           OMA-POC-POCy-2006-134R01         OMA-POC-POCy-2006-136           OMA-POC-POCy-2006-131         OMA-POC-POCy-2006-131           OMA-POC-POCy-2006-131         OMA-POC-POCy-2006-131           OMA-POC-POCy-2006-131         OMA-POC-POCy-2006-131           OMA-POC-POCy-2006-131         OMA-POC-POCy-2006-132           OMA-POC-POCy-2006-132         OMA-POC-POCy-2006-133           OMA-POC-POCy-2006-133         OMA-POC-POCy-2006-133           OMA-POC-POCy-2006-133         OMA-POC-POCy-2006-133           OMA-POC-POCy-2006-133         OMA-POC-POCy-2006-133           OMA-POC-POCy-2006-133         OMA-POC-POCy-2006			OMA-POC-POCv2-2006-1190R01;
21 Dec 2006         All         Updatel according to agreed CRs: OMA-POC-POCx-2006-1036R02           OMA-POC-POCx-2006-1134R02         OMA-POC-POCx-2006-1134R02           OMA-POC-POCx-2006-1134R02         OMA-POC-POCx-2006-1134R02           OMA-POC-POCx-2006-1138R06         OMA-POC-POCx-2006-1138R06           OMA-POC-POCx-2006-128R01         OMA-POC-POCx-2006-128R01           OMA-POC-POCx-2006-128R01         OMA-POC-POCx-2006-128R01           OMA-POC-POCx-2006-128R01         OMA-POC-POCx-2006-128R01           OMA-POC-POCx-2006-128R01         OMA-POC-POCx-2006-128R01           OMA-POC-POCx-2006-138R01         OMA-POC-POCx-2006-138R01           OMA-POC-POCx-2006-138R01         OMA-POC-POCx-2006-138R01           OMA-POC-POCx-2006-131R01         OMA-POC-POCx-2006-131R01           OMA-POC-POCx-2006-131R01         OMA-POC-POCx-2006-131R01           OMA-POC-POCx-2006-131R01         OMA-POC-POCx-2006-131R01           OMA-POC-POCx-2006-131R01         OMA-POC-POCx-2006-131R01           OMA-POC-POCx-2006-131R01         OMA-POC-POCx-2006-132R02           OMA-POC-POCx-2006-131R01         OMA-POC-POCx-2006-132R02           OMA-POC-POCx-2006-133R01         OMA-POC-POCx-2006-133R01           OMA-POC-POCx-2006-133R01         OMA-POC-POCx-2006-133R01           OMA-POC-POCx-2006-133R01         OMA-POC-POCx-2006-133R01           OMA-POC-POCx-2006-			OMA-POC-POCv2-2006-1197R01;
OMA-POC-POC2-2066-1036802           OMA-POC-POC2-2066-113402           OMA-POC-POC2-2066-113402           OMA-POC-POC2-2066-113806           OMA-POC-POC2-2066-113806           OMA-POC-POC2-2066-123802           OMA-POC-POC2-2066-123802           OMA-POC-POC2-2066-123801           OMA-POC-POC2-2066-1245           OMA-POC-POC2-2066-1247801           OMA-POC-POC2-2066-124801           OMA-POC-POC2-2066-1247801           OMA-POC-POC2-2066-124801           OMA-POC-POC2-2066-1247801           OMA-POC-POC2-2066-1247801           OMA-POC-POC2-2066-124801           OMA-POC-POC2-2066-124801           OMA-POC-POC2-2066-124801           OMA-POC-POC2-2066-134801           OMA-POC-POC2-2066-1303003           OMA-POC-POC2-2066-131801           OMA-POC-POC2-2066-131801           OMA-POC-POC2-2066-131801           OMA-POC-POC2-2066-1318002           OMA-POC-POC2-2066-1318002           OMA-POC-POC2-2066-1318002           OMA-POC2-POC2-2066-1324           OMA-POC2-POC2-2066-1324           OMA-POC2-POC2-2066-1324           OMA-POC2-POC2-2066-1324           OMA-POC2-POC2-2066-1324           OMA-POC2-POC2-2066-1324           OMA-POC2-POC2-2066-1326           OMA-POC2-P			OMA-POC-POCv2-2006-1223R01
OMA-POC-POCV2-2006-1134R02           OMA-POC-POCV2-2006-1132R02           OMA-POC-POCV2-2006-1132R06           OMA-POC-POCV2-2006-1138R06           OMA-POC-POCV2-2006-1298R06           OMA-POC-POCV2-2006-1298R06           OMA-POC-POCV2-2006-1298R06           OMA-POC-POCV2-2006-1298R01           OMA-POC-POCV2-2006-1298R01           OMA-POC-POCV2-2006-1238R01           OMA-POC-POCV2-2006-1245           OMA-POC-POCV2-2006-1246           OMA-POC-POCV2-2006-1248R01           OMA-POC-POCV2-2006-1248R01           OMA-POC-POCV2-2006-1248R01           OMA-POC-POCV2-2006-1248R01           OMA-POC-POCV2-2006-1248R01           OMA-POC-POCV2-2006-1248R01           OMA-POC-POCV2-2006-1308R03           OMA-POC-POCV2-2006-1308R03           OMA-POC-POCV2-2006-1308R03           OMA-POC-POCV2-2006-1318R01           OMA-POC-POCV2-2006-1318R01           OMA-POC-POCV2-2006-1328           OMA-POC-POCV2-2006-1328           OMA-POC-POCV2-2006-1328           OMA-POC-POCV2-2006-1338R01           OMA-POC-POCV2-2006-1338R01           OMA-POC-POCV2-2006-1338           OMA-POC-POCV2-2006-1338           OMA-POC-POCV2-2006-1328           OMA-POC-POCV2-2006-1338           OMA-POC-POCV2-2006-1338     <	21 Dec 2006	All	Updated according to agreed CRs:
OMA-POC-POCV-2:006-113802           OMA-POC-POCV-2:006-113806           OMA-POC-POCV-2:006-113806           OMA-POC-POCV-2:006-113802           OMA-POC-POCV-2:006-113802           OMA-POC-POCV-2:006-1286           OMA-POC-POCV-2:006-128801           OMA-POC-POCV-2:006-1245           OMA-POC-POCV-2:006-1245           OMA-POC-POCV-2:006-1245           OMA-POC-POCV-2:006-1246           OMA-POC-POCV-2:006-1246           OMA-POC-POCV-2:006-1248011           OMA-POC-POCV-2:006-1247011           OMA-POC-POCV-2:006-124801           OMA-POC-POCV-2:006-124801           OMA-POC-POCV-2:006-130803           OMA-POC-POCV-2:006-131803           OMA-POC-POCV-2:006-131803           OMA-POC-POCV-2:006-131803           OMA-POC-POCV-2:006-131803           OMA-POC-POCV-2:006-131803           OMA-POC-POCV-2:006-131804           OMA-POC-POCV-2:006-131804           OMA-POC-POCV-2:006-1321           OMA-POC-POCV-2:006-1328           OMA-POC-POCV-2:006-1328           OMA-POC-POCV-2:006-1328           OMA-POC-POCV-2:006-1328           OMA-POC-POCV-2:006-1328           OMA-POC-POCV-2:006-1328           OMA-POC-POCV-2:006-1328           OMA-POC-POCV-2:006-1328           OMA-P			OMA-POC-POCv2-2006-1036R02
OMA-POC-POCV-22006-1152R03         OMA-POC-POCV-22006-1193R06         OMA-POC-POCV-22006-1193R07         OMA-POC-POCV-22006-123R01         OMA-POC-POCV-22006-123R01         OMA-POC-POCV-22006-123R01         OMA-POC-POCV-22006-1246         OMA-POC-POCV-22006-1246         OMA-POC-POCV-22006-1246         OMA-POC-POCV-22006-1248R01         OMA-POC-POCV-22006-1248R01         OMA-POC-POCV-22006-1248R01         OMA-POC-POCV-22006-1248R01         OMA-POC-POCV-22006-130803         OMA-POC-POCV-22006-130803         OMA-POC-POCV-22006-130803         OMA-POC-POCV-22006-130803         OMA-POC-POCV-22006-1307         OMA-POC-POCV-22006-131803         OMA-POC-POCV-22006-131803         OMA-POC-POCV-22006-131803         OMA-POC-POCV-22006-131803         OMA-POC-POCV-22006-131803         OMA-POC-POCV-22006-131803         OMA-POC-POCV-22006-13280         OMA-POC-POCV-22006-1328         OMA-POC-POCV-22006-1328         OMA-POC-POCV-22006-1328         OMA-POC-POCV-22006-1328         OMA-POC-POCV-22006-1328         OMA-POC-POCV-22006-1328         OMA-POC-POCV-22006-1328         OMA-POC-POCV-22006-1328         OMA-POC-POCV-22006-1328			OMA-POC-POCv2-2006-1079
OMA-POC-POCV-22006-1172803         OMA-POC-POCV-22006-1193802         OMA-POC-POCV-22006-1193802         OMA-POC-POCV-22006-127803         OMA-POC-POCV-22006-122801         OMA-POC-POCV-22006-1245         OMA-POC-POCV-22006-1245         OMA-POC-POCV-22006-1246         OMA-POC-POCV-22006-1247801         OMA-POC-POCV-22006-1247801         OMA-POC-POCV-22006-124801         OMA-POC-POCV-22006-124801         OMA-POC-POCV-22006-130803         OMA-POC-POCV-22006-130803         OMA-POC-POCV-22006-130803         OMA-POC-POCV-22006-130803         OMA-POC-POCV-22006-130803         OMA-POC-POCV-22006-131801         OMA-POC-POCV-22006-131801         OMA-POC-POCV-22006-131801         OMA-POC-POCV-22006-131801         OMA-POC-POCV-22006-131801         OMA-POC-POCV-22006-1328         OMA-POC-POCV-22006-1338         OMA-POC-POCV-22006-1338			OMA-POC-POCv2-2006-1134R02
OMA-POC-POCV-22006-113802         OMA-POC-POCV-22006-122801         OMA-POC-POCV-22006-122801         OMA-POC-POCV-22006-122801         OMA-POC-POCV-22006-1245         OMA-POC-POCV-22006-1246         OMA-POC-POCV-22006-1246         OMA-POC-POCV-22006-1246         OMA-POC-POCV-22006-124801         OMA-POC-POCV-22006-124801         OMA-POC-POCV-22006-124801         OMA-POC-POCV-22006-130803         OMA-POC-POCV-22006-130803         OMA-POC-POCV-22006-130803         OMA-POC-POCV-22006-130803         OMA-POC-POCV-22006-130803         OMA-POC-POCV-22006-130803         OMA-POC-POCV-22006-1317         OMA-POC-POCV-22006-131803         OMA-POC-POCV-22006-131803         OMA-POC-POCV-22006-132802         OMA-POC-POCV-22006-132802         OMA-POC-POCV-22006-132802         OMA-POC-POCV-22006-1328         OMA-POC			OMA-POC-POCv2-2006-1152R02
OMA-POC-POCV-22006-1297803         OMA-POC-POCV-22006-1227803         OMA-POC-POCV-22006-1227803         OMA-POC-POCV-22006-1236         OMA-POC-POCV-22006-1245         OMA-POC-POCV-22006-1246         OMA-POC-POCV-22006-1247801         OMA-POC-POCV-22006-1247801         OMA-POC-POCV-22006-1247801         OMA-POC-POCV-22006-1247801         OMA-POC-POCV-22006-1247801         OMA-POC-POCV-22006-1307         OMA-POC-POCV-22006-130803         OMA-POC-POCV-22006-130803         OMA-POC-POCV-22006-130803         OMA-POC-POCV-22006-130803         OMA-POC-POCV-22006-131801         OMA-POC-POCV-22006-131801         OMA-POC-POCV-22006-131803         OMA-POC-POCV-22006-131801         OMA-POC-POCV-22006-131801         OMA-POC-POCV-22006-1321         OMA-POC-POCV-22006-1331         O			OMA-POC-POCv2-2006-1172R03
OMA-POC-POCV-22006-1297803         OMA-POC-POCV-22006-1227803         OMA-POC-POCV-22006-1227803         OMA-POC-POCV-22006-1236         OMA-POC-POCV-22006-1245         OMA-POC-POCV-22006-1246         OMA-POC-POCV-22006-1247801         OMA-POC-POCV-22006-1247801         OMA-POC-POCV-22006-1247801         OMA-POC-POCV-22006-1247801         OMA-POC-POCV-22006-1247801         OMA-POC-POCV-22006-1307         OMA-POC-POCV-22006-130803         OMA-POC-POCV-22006-130803         OMA-POC-POCV-22006-130803         OMA-POC-POCV-22006-130803         OMA-POC-POCV-22006-131801         OMA-POC-POCV-22006-131801         OMA-POC-POCV-22006-131803         OMA-POC-POCV-22006-131801         OMA-POC-POCV-22006-131801         OMA-POC-POCV-22006-1321         OMA-POC-POCV-22006-1331         O			
OMA-POC-POCV2-2006-129803         OMA-POC-POCV2-2006-122801         OMA-POC-POCV2-2006-128801         OMA-POC-POCV2-2006-1246         OMA-POC-POCV2-2006-1246         OMA-POC-POCV2-2006-124801         OMA-POC-POCV2-2006-124801         OMA-POC-POCV2-2006-124801         OMA-POC-POCV2-2006-124801         OMA-POC-POCV2-2006-138033         OMA-POC-POCV2-2006-1398033         OMA-POC-POCV2-2006-1308033         OMA-POC-POCV2-2006-130803         OMA-POC-POCV2-2006-130803         OMA-POC-POCV2-2006-130803         OMA-POC-POCV2-2006-130803         OMA-POC-POCV2-2006-131803         OMA-POC-POCV2-2006-131803         OMA-POC-POCV2-2006-131803         OMA-POC-POCV2-2006-131803         OMA-POC-POCV2-2006-131803         OMA-POC-POCV2-2006-131803         OMA-POC-POCV2-2006-1321         OMA-POC-POCV2-2006-1321         OMA-POC-POCV2-2006-1321         OMA-POC-POCV2-2006-1321         OMA-POC-POCV2-2006-1321         OMA-POC-POCV2-2006-1321         OMA-POC-POCV2-2006-1321         OMA-POC-POCV2-2006-1324         OMA-POC-POCV2-2006-1324         OMA-POC-POCV2-2006-1324         OMA-POC-POCV2-2006-1324         OMA-POC-POCV2-2006-1338         O			
OMA-POC-POCV2-2006-1227R03         OMA-POC-POCV2-2006-1235         OMA-POC-POCV2-2006-1245         OMA-POC-POCV2-2006-1246         OMA-POC-POCV2-2006-1247R01         OMA-POC-POCV2-2006-1247R01         OMA-POC-POCV2-2006-1247R01         OMA-POC-POCV2-2006-1247R01         OMA-POC-POCV2-2006-1247R01         OMA-POC-POCV2-2006-1247R01         OMA-POC-POCV2-2006-1247R01         OMA-POC-POCV2-2006-1247R01         OMA-POC-POCV2-2006-13080         OMA-POC-POCV2-2006-13080         OMA-POC-POCV2-2006-13080         OMA-POC-POCV2-2006-1317         OMA-POC-POCV2-2006-1317         OMA-POC-POCV2-2006-1317         OMA-POC-POCV2-2006-1317         OMA-POC-POCV2-2006-1328         OMA-POC-POCV2-2006-1338         OMA-POC-POCV2			
OMA-POC-POCV2-2006-1228R01         OMA-POC-POCV2-2006-1245         OMA-POC-POCV2-2006-1245         OMA-POC-POCV2-2006-1247R01         OMA-POC-POCV2-2006-1247R01         OMA-POC-POCV2-2006-1247R01         OMA-POC-POCV2-2006-1247R01         OMA-POC-POCV2-2006-1247R01         OMA-POC-POCV2-2006-1247R01         OMA-POC-POCV2-2006-1247R01         OMA-POC-POCV2-2006-12741         OMA-POC-POCV2-2006-13070         OMA-POC-POCV2-2006-13070         OMA-POC-POCV2-2006-1307         OMA-POC-POCV2-2006-1317803         OMA-POC-POCV2-2006-1317803         OMA-POC-POCV2-2006-1317803         OMA-POC-POCV2-2006-132R02         OMA-POC-POCV2-2006-1328         OMA-POC-POCV2-2006-1328         OMA-POC-POCV2-2006-132802         OMA-POC-POCV2-2006-1338         OMA-POC-POCV2-2006-1338         OMA-POC-POCV2-2006-1338         OMA-POC-POCV2-2006-1338         OMA-POC-POCV2-2006-1338         OMA-POC-POCV2-2006-1340         OMA-POC-POCV2-2006-1340         OMA-POC-POCV2-2006-1341         OMA-POC-POCV2-2006-1341         OMA-POC-POCV2-2006-1341         OMA-POC-POCV2-2006-1341         OMA-POC-POCV2-2006-1341         OMA-POC-POCV2-2006-1341         OMA			
OMA-POC-POCV-2006-1236         OMA-POC-POCV-2006-1245         OMA-POC-POCV-2006-1247R01         OMA-POC-POCV-2006-1247R01         OMA-POC-POCV-2006-1247R01         OMA-POC-POCV-2006-1247R01         OMA-POC-POCV-2006-1247R01         OMA-POC-POCV-2006-1247R01         OMA-POC-POCV-2006-1247R01         OMA-POC-POCV-2006-130803         OMA-POC-POCV-2006-1307         OMA-POC-POCV-2006-1318         OMA-POC-POCV-2006-1318         OMA-POC-POCV-2006-131803         OMA-POC-POCV-2006-131803         OMA-POC-POCV-2006-1318         OMA-POC-POCV-2006-1318         OMA-POC-POCV-2006-1318         OMA-POC-POCV-2006-1318         OMA-POC-POCV-2006-1328         OMA-POC-POCV-2006-1324         OMA-POC-POCV-2006-1325         OMA-POC-POCV-2006-1328         OMA-POC-POCV-2006-1328         OMA-POC-POCV-2006-1328         OMA-POC-POCV-2006-1328         OMA-POC-POCV-2006-1328         OMA-POC-POCV-2006-1338         OMA-POC-POCV-2006-1338         OMA-POC-POCV-2006-1338         OMA-POC-POCV-2006-1341R01         OMA-POC-POCV-2006-1358         OMA-POC-POCV-2006-1359         OMA-POC-POCV-2006-1351         OMA-POC-POCV-2006-1351			
OMA-POC-POCV-2006-1245         OMA-POC-POCV-2006-1247801         OMA-POC-POCV-2006-1248801         OMA-POC-POCV-2006-1248801         OMA-POC-POCV-2006-1208801         OMA-POC-POCV-2006-1274         OMA-POC-POCV-2006-130803         OMA-POC-POCV-2006-130803         OMA-POC-POCV-2006-1306         OMA-POC-POCV-2006-1306         OMA-POC-POCV-2006-1307         OMA-POC-POCV-2006-131801         OMA-POC-POCV-2006-131801         OMA-POC-POCV-2006-131801         OMA-POC-POCV-2006-131801         OMA-POC-POCV-2006-1321         OMA-POC-POCV-2006-1321         OMA-POC-POCV-2006-1321         OMA-POC-POCV-2006-1321         OMA-POC-POCV-2006-1321         OMA-POC-POCV-2006-1325         OMA-POC-POCV-2006-1325         OMA-POC-POCV-2006-1328         OMA-POC-POCV-2006-1328         OMA-POC-POCV-2006-1338         OMA-POC-POCV-2006-1338         OMA-POC-POCV-2006-1338         OMA-POC-POCV-2006-1338         OMA-POC-POCV-2006-1340         OMA-POC-POCV-2006-1351         OMA-POC-POCV-2006-1351         OMA-POC-POCV-2006-1351         OMA-POC-POCV-2006-1351         OMA-POC-POCV-2006-1351         OMA-POC-POCV-2006-1351			
OMA-POC-POCV-2006-1246         OMA-POC-POCV-2006-1248R01         OMA-POC-POCV-2006-1248R01         OMA-POC-POCV-2006-1248R01         OMA-POC-POCV-2006-1274         OMA-POC-POCV-2006-1308R03         OMA-POC-POCV-2006-1308         OMA-POC-POCV-2006-1308         OMA-POC-POCV-2006-1307         OMA-POC-POCV-2006-1317         OMA-POC-POCV-2006-1318R01         OMA-POC-POCV-2006-1318R01         OMA-POC-POCV-2006-1318         OMA-POC-POCV-2006-1318         OMA-POC-POCV-2006-1328         OMA-POC-POCV-2006-1324         OMA-POC-POCV-2006-1324         OMA-POC-POCV-2006-1328         OMA-POC-POCV-2006-1328         OMA-POC-POCV-2006-1328         OMA-POC-POCV-2006-1328         OMA-POC-POCV-2006-1328         OMA-POC-POCV-2006-1328         OMA-POC-POCV-2006-1338         OMA-POC-POCV-2006-1338         OMA-POC-POCV-2006-1338         OMA-POC-POCV-2006-134101         OMA-POC-POCV-2006-134101         OMA-POC-POCV-2006-134101         OMA-POC-POCV-2006-134101         OMA-POC-POCV-2006-134101         OMA-POC-POCV-2006-134101         OMA-POC-POCV-2006-134101         OMA-POC-POCV-2006-134101         OMA-POC-POCV-2006-13401			
OMA-POC-POCV-2006-1247R01         OMA-POC-POCV-2006-1248R01         OMA-POC-POCV-2006-1260R01         OMA-POC-POCV-2006-130803         OMA-POC-POCV-2006-130803         OMA-POC-POCV-2006-1307         OMA-POC-POCV-2006-1307         OMA-POC-POCV-2006-131801         OMA-POC-POCV-2006-131801         OMA-POC-POCV-2006-1312R03         OMA-POC-POCV-2006-1312R03         OMA-POC-POCV-2006-1312R03         OMA-POC-POCV-2006-1312         OMA-POC-POCV-2006-1328002         OMA-POC-POCV-2006-1324         OMA-POC-POCV-2006-1324         OMA-POC-POCV-2006-1324         OMA-POC-POCV-2006-1324         OMA-POC-POCV-2006-1324         OMA-POC-POCV-2006-1324         OMA-POC-POCV-2006-1324         OMA-POC-POCV-2006-1328         OMA-POC-POCV-2006-1328         OMA-POC-POCV-2006-1328         OMA-POC-POCV-2006-1338         OMA-POC-POCV-2006-1338         OMA-POC-POCV-2006-1338         OMA-POC-POCV-2006-1338         OMA-POC-POCV-2006-1338         OMA-POC-POCV-2006-1318         OMA-POC-POCV-2006-1318         OMA-POC-POCV-2006-1318         OMA-POC-POCV-2006-1318         OMA-POC-POCV-2006-1318         OMA-POC-POCV-2006-1318			
OMA-POC-POCv2-2006-1248R01         OMA-POC-POCv2-2006-120R01         OMA-POC-POCv2-2006-130R03         OMA-POC-POCv2-2006-130R03         OMA-POC-POCv2-2006-130R03         OMA-POC-POCv2-2006-130R03         OMA-POC-POCv2-2006-130P         OMA-POC-POCv2-2006-131R01         OMA-POC-POCv2-2006-1312R03         OMA-POC-POCv2-2006-1312R03         OMA-POC-POCv2-2006-1312R03         OMA-POC-POCv2-2006-1321         OMA-POC-POCv2-2006-1321         OMA-POC-POCv2-2006-1321         OMA-POC-POCv2-2006-1324         OMA-POC-POCv2-2006-1324         OMA-POC-POCv2-2006-1324         OMA-POC-POCv2-2006-1328         OMA-POC-POCv2-2006-1328         OMA-POC-POCv2-2006-1328         OMA-POC-POCv2-2006-1338         OMA-POC-POCv2-2006-1338         OMA-POC-POCv2-2006-1338         OMA-POC-POCv2-2006-1338         OMA-POC-POCv2-2006-1340         OMA-POC-POCv2-2006-1340         OMA-POC-POCv2-2006-1340         OMA-POC-POCv2-2006-1340         OMA-POC-POCv2-2006-1340         OMA-POC-POCv2-2006-1340         OMA-POC-POCv2-2006-1340         OMA-POC-POCv2-2006-1354R01         OMA-POC-POCv2-2006-1354R01         OMA-POC-POCv2-2006-1361R01         OMA-POC-PO			
OMA-POC-POCV-2006-1260R01         OMA-POC-POCV-2006-1274         OMA-POC-POCV-2006-133R03         OMA-POC-POCV-2006-1307         OMA-POC-POCV-2006-1309         OMA-POC-POCV-2006-131R01         OMA-POC-POCV-2006-131R03         OMA-POC-POCV-2006-131R03         OMA-POC-POCV-2006-131R03         OMA-POC-POCV-2006-131R03         OMA-POC-POCV-2006-131R03         OMA-POC-POCV-2006-131R03         OMA-POC-POCV-2006-131R03         OMA-POC-POCV-2006-132         OMA-POC-POCV-2006-132         OMA-POC-POCV-2006-132         OMA-POC-POCV-2006-132         OMA-POC-POCV-2006-132         OMA-POC-POCV-2006-132         OMA-POC-POCV-2006-132         OMA-POC-POCV-2006-132         OMA-POC-POCV-2006-133         OMA-POC-POCV-2006-133         OMA-POC-POCV-2006-133         OMA-POC-POCV-2006-133         OMA-POC-POCV-2006-133         OMA-POC-POCV-2006-133         OMA-POC-POCV-2006-133         OMA-POC-POCV-2006-133         OMA-POC-POCV-2006-133         OMA-POC-POCV-2006-1340         OMA-POC-POCV-2006-1340         OMA-POC-POCV-2006-1340         OMA-POC-POCV-2006-1340         OMA-POC-POCV-2006-1350         OMA-POC-POCV-200			
OMA-POC-POCV-2006-1374         OMA-POC-POCV-2006-130803         OMA-POC-POCV-2006-1306         OMA-POC-POCV-2006-1307         OMA-POC-POCV-2006-1309         OMA-POC-POCV-2006-1311R01         OMA-POC-POCV-2006-1311R01         OMA-POC-POCV-2006-1312R03         OMA-POC-POCV-2006-1313         OMA-POC-POCV-2006-1317         OMA-POC-POCV-2006-1321         OMA-POC-POCV-2006-1321         OMA-POC-POCV-2006-1324         OMA-POC-POCV-2006-1325         OMA-POC-POCV-2006-1325         OMA-POC-POCV-2006-1328         OMA-POC-POCV-2006-1328         OMA-POC-POCV-2006-1338         OMA-POC-POCV-2006-1338         OMA-POC-POCV-2006-1338         OMA-POC-POCV-2006-1338         OMA-POC-POCV-2006-1338         OMA-POC-POCV-2006-1338         OMA-POC-POCV-2006-1340         OMA-POC-POCV-2006-1340         OMA-POC-POCV-2006-1340         OMA-POC-POCV-2006-1340         OMA-POC-POCV-2006-1351         OMA-POC-POCV-2006-1351         OMA-POC-POCV-2006-1360         OMA-POC-POCV-2006-1361         OMA-POC-POCV-2006-1360         OMA-POC-POCV-2006-1361         OMA-POC-POCV-2006-1361         OMA-POC-POCV-2006-1361         OMA-POC-P			
OMA-POC-POCV-2006-1303R03         OMA-POC-POCV-2006-1306         OMA-POC-POCV-2006-1309         OMA-POC-POCV-2006-1319         OMA-POC-POCV-2006-1311R01         OMA-POC-POCV-2006-1312R03         OMA-POC-POCV-2006-1313         OMA-POC-POCV-2006-1317         OMA-POC-POCV-2006-1317         OMA-POC-POCV-2006-1321         OMA-POC-POCV-2006-1322         OMA-POC-POCV-2006-1322         OMA-POC-POCV-2006-1322         OMA-POC-POCV-2006-1322         OMA-POC-POCV-2006-1322         OMA-POC-POCV-2006-1322         OMA-POC-POCV-2006-1322         OMA-POC-POCV-2006-1322         OMA-POC-POCV-2006-1324         OMA-POC-POCV-2006-1327         OMA-POC-POCV-2006-1328         OMA-POC-POCV-2006-1331         OMA-POC-POCV-2006-1331         OMA-POC-POCV-2006-1331         OMA-POC-POCV-2006-1331         OMA-POC-POCV-2006-1331         OMA-POC-POCV-2006-1341         OMA-POC-POCV-2006-1341         OMA-POC-POCV-2006-1341         OMA-POC-POCV-2006-1351         OMA-POC-POCV-2006-1351         OMA-POC-POCV-2006-1351         OMA-POC-POCV-2006-1351         OMA-POC-POCV-2006-1362         OMA-POC-POCV-2006-1362         OMA-POC-POC			
OMA-POC-POCV-2006-1306         OMA-POC-POCV-2006-1309         OMA-POC-POCV-2006-1311R01         OMA-POC-POCV-2006-1311R01         OMA-POC-POCV-2006-131R01         OMA-POC-POCV-2006-1317         OMA-POC-POCV-2006-1317         OMA-POC-POCV-2006-1317         OMA-POC-POCV-2006-1317         OMA-POC-POCV-2006-1317         OMA-POC-POCV-2006-1321         OMA-POC-POCV-2006-1321         OMA-POC-POCV-2006-1321         OMA-POC-POCV-2006-1324         OMA-POC-POCV-2006-1324         OMA-POC-POCV-2006-1324         OMA-POC-POCV-2006-1328         OMA-POC-POCV-2006-1328         OMA-POC-POCV-2006-1328         OMA-POC-POCV-2006-1328         OMA-POC-POCV-2006-1338         OMA-POC-POCV-2006-1338         OMA-POC-POCV-2006-1338         OMA-POC-POCV-2006-1341R01         OMA-POC-POCV-2006-1341R01         OMA-POC-POCV-2006-1351         OMA-POC-POCV-2006-1351         OMA-POC-POCV-2006-1351         OMA-POC-POCV-2006-1351         OMA-POC-POCV-2006-1351         OMA-POC-POCV-2006-1351         OMA-POC-POCV-2006-1351         OMA-POC-POCV-2006-1351         OMA-POC-POCV-2006-1351         OMA-POC-POCV-2006-1352R01         OMA			
OMA-POC-POCv2-2006-1307         OMA-POC-POCv2-2006-1311R01         OMA-POC-POCv2-2006-1311R01         OMA-POC-POCv2-2006-1312R03         OMA-POC-POCv2-2006-1313         OMA-POC-POCv2-2006-1317         OMA-POC-POCv2-2006-1321         OMA-POC-POCv2-2006-1321         OMA-POC-POCv2-2006-1321         OMA-POC-POCv2-2006-1324         OMA-POC-POCv2-2006-1325         OMA-POC-POCv2-2006-1326R02         OMA-POC-POCv2-2006-1328         OMA-POC-POCv2-2006-1328         OMA-POC-POCv2-2006-1331         OMA-POC-POCv2-2006-1331         OMA-POC-POCv2-2006-1331         OMA-POC-POCv2-2006-1331         OMA-POC-POCv2-2006-1331         OMA-POC-POCv2-2006-1331         OMA-POC-POCv2-2006-1338         OMA-POC-POCv2-2006-1338         OMA-POC-POCv2-2006-1340         OMA-POC-POCv2-2006-1341         OMA-POC-POCv2-2006-1351         OMA-POC-POCv2-2006-1351         OMA-POC-POCv2-2006-1351         OMA-POC-POCv2-2006-1351         OMA-POC-POCv2-2006-1351         OMA-POC-POCv2-2006-1351         OMA-POC-POCv2-2006-1351         OMA-POC-POCv2-2006-13520         OMA-POC-POCv2-2006-135401         OMA-POC-POCv2-2006-135401         OMA-POC-POCv2-2006-135401<			
OMA-POC-POCV2-2006-1311R01         OMA-POC-POCV2-2006-1312R03         OMA-POC-POCV2-2006-1313         OMA-POC-POCV2-2006-1313         OMA-POC-POCV2-2006-1317         OMA-POC-POCV2-2006-1317         OMA-POC-POCV2-2006-1321         OMA-POC-POCV2-2006-1322         OMA-POC-POCV2-2006-1324         OMA-POC-POCV2-2006-1325         OMA-POC-POCV2-2006-1327         OMA-POC-POCV2-2006-1327         OMA-POC-POCV2-2006-1328         OMA-POC-POCV2-2006-1328         OMA-POC-POCV2-2006-1328         OMA-POC-POCV2-2006-1332R02         OMA-POC-POCV2-2006-1332R02         OMA-POC-POCV2-2006-1338         OMA-POC-POCV2-2006-1338         OMA-POC-POCV2-2006-1338         OMA-POC-POCV2-2006-1341R01         OMA-POC-POCV2-2006-1354         OMA-POC-POCV2-2006-1354         OMA-POC-POCV2-2006-1351         OMA-POC-POCV2-2006-1354			
OMA-POC-POCV2-2006-1311R01         OMA-POC-POCV2-2006-1312R03         OMA-POC-POCV2-2006-1313         OMA-POC-POCV2-2006-1313         OMA-POC-POCV2-2006-1317         OMA-POC-POCV2-2006-1321         OMA-POC-POCV2-2006-1322         OMA-POC-POCV2-2006-1324         OMA-POC-POCV2-2006-1325         OMA-POC-POCV2-2006-1326R02         OMA-POC-POCV2-2006-1327         OMA-POC-POCV2-2006-1328         OMA-POC-POCV2-2006-1332R02         OMA-POC-POCV2-2006-1338         OMA-POC-POCV2-2006-1338         OMA-POC-POCV2-2006-1338         OMA-POC-POCV2-2006-1340         OMA-POC-POCV2-2006-1351         OMA-POC-POCV2-2006-1350         OMA-POC-POCV2-2006-1351         OMA-POC-POCV2-2006-1354R01         OMA-POC-POCV2-2006-1354R01         OMA-POC-POCV2-2006-136161			
OMA-POC-POCV2-2006-1312R03         OMA-POC-POCV2-2006-1313         OMA-POC-POCV2-2006-1317         OMA-POC-POCV2-2006-1321         OMA-POC-POCV2-2006-1321         OMA-POC-POCV2-2006-1322         OMA-POC-POCV2-2006-1324         OMA-POC-POCV2-2006-1325         OMA-POC-POCV2-2006-1326         OMA-POC-POCV2-2006-1327         OMA-POC-POCV2-2006-1328         OMA-POC-POCV2-2006-1330R01         OMA-POC-POCV2-2006-1331         OMA-POC-POCV2-2006-1331         OMA-POC-POCV2-2006-1338         OMA-POC-POCV2-2006-1338         OMA-POC-POCV2-2006-1338         OMA-POC-POCV2-2006-1338         OMA-POC-POCV2-2006-1340         OMA-POC-POCV2-2006-1340         OMA-POC-POCV2-2006-1340         OMA-POC-POCV2-2006-1351         OMA-POC-POCV2-2006-13510         OMA-POC-POCV2-2006-13510 </td <td></td> <td></td> <td></td>			
OMA-POC-POCv2-2006-1313         OMA-POC-POCv2-2006-1317         OMA-POC-POCv2-2006-1320R02         OMA-POC-POCv2-2006-1321         OMA-POC-POCv2-2006-1322         OMA-POC-POCv2-2006-1324         OMA-POC-POCv2-2006-1325         OMA-POC-POCv2-2006-1326R02         OMA-POC-POCv2-2006-1327         OMA-POC-POCv2-2006-1328         OMA-POC-POCv2-2006-1331         OMA-POC-POCv2-2006-1331         OMA-POC-POCv2-2006-1331         OMA-POC-POCv2-2006-1331         OMA-POC-POCv2-2006-1338         OMA-POC-POCv2-2006-1338         OMA-POC-POCv2-2006-1338         OMA-POC-POCv2-2006-1341R01         OMA-POC-POCv2-2006-1351         OMA-POC-POCv2-2006-1351         OMA-POC-POCv2-2006-1354R01         OMA-POC-POCv2-2006-1364R01			
OMA-POC-POCv2-2006-1317         OMA-POC-POCv2-2006-1320         OMA-POC-POCv2-2006-1321         OMA-POC-POCv2-2006-1324         OMA-POC-POCv2-2006-1325         OMA-POC-POCv2-2006-1325         OMA-POC-POCv2-2006-1327         OMA-POC-POCv2-2006-1328         OMA-POC-POCv2-2006-1328         OMA-POC-POCv2-2006-1331         OMA-POC-POCv2-2006-1331         OMA-POC-POCv2-2006-1331         OMA-POC-POCv2-2006-1331         OMA-POC-POCv2-2006-1331         OMA-POC-POCv2-2006-1331         OMA-POC-POCv2-2006-1331         OMA-POC-POCv2-2006-1331         OMA-POC-POCv2-2006-1338         OMA-POC-POCv2-2006-1340         OMA-POC-POCv2-2006-1340         OMA-POC-POCv2-2006-1340         OMA-POC-POCv2-2006-1340         OMA-POC-POCv2-2006-1340         OMA-POC-POCv2-2006-1340         OMA-POC-POCv2-2006-1351         OMA-POC-POCv2-2006-1351         OMA-POC-POCv2-2006-1351         OMA-POC-POCv2-2006-1351         OMA-POC-POCv2-2006-1351         OMA-POC-POCv2-2006-1351         OMA-POC-POCv2-2006-1360         OMA-POC-POCv2-2006-1361801         OMA-POC-POCv2-2006-1361801			
OMA-POC-POCv2-2006-1320         OMA-POC-POCv2-2006-1321         OMA-POC-POCv2-2006-1322         OMA-POC-POCv2-2006-1324         OMA-POC-POCv2-2006-1325         OMA-POC-POCv2-2006-1327         OMA-POC-POCv2-2006-1327         OMA-POC-POCv2-2006-1327         OMA-POC-POCv2-2006-1328         OMA-POC-POCv2-2006-1331         OMA-POC-POCv2-2006-1331         OMA-POC-POCv2-2006-1331         OMA-POC-POCv2-2006-1331         OMA-POC-POCv2-2006-1338         OMA-POC-POCv2-2006-1339         OMA-POC-POCv2-2006-1340         OMA-POC-POCv2-2006-1340         OMA-POC-POCv2-2006-1340         OMA-POC-POCv2-2006-1340         OMA-POC-POCv2-2006-1350         OMA-POC-POCv2-2006-1351         OMA-POC-POCv2-2006-1350         OMA-POC-POCv2-2006-1350         OMA-POC-POCv2-2006-1360         OMA-POC-POCv2-2006-1360         OMA-POC-POCv2-2006-1360			
OMA-POC-POCV2-2006-1321         OMA-POC-POCV2-2006-1322         OMA-POC-POCV2-2006-1324         OMA-POC-POCV2-2006-1325         OMA-POC-POCV2-2006-1325         OMA-POC-POCV2-2006-1327         OMA-POC-POCV2-2006-1328         OMA-POC-POCV2-2006-1338         OMA-POC-POCV2-2006-1331         OMA-POC-POCV2-2006-1332R02         OMA-POC-POCV2-2006-1338         OMA-POC-POCV2-2006-1340         OMA-POC-POCV2-2006-1340         OMA-POC-POCV2-2006-1340         OMA-POC-POCV2-2006-1341R01         OMA-POC-POCV2-2006-1350         OMA-POC-POCV2-2006-1351         OMA-POC-POCV2-2006-1361R01         OMA-POC-POCV2-2006-1361R01         OMA-POC-POCV2-2006-1361R01         OMA-POC-POCV2-2006-1361R01			
OMA-POC-POCv2-2006-1322         OMA-POC-POCv2-2006-1324         OMA-POC-POCv2-2006-1325         OMA-POC-POCv2-2006-1326R02         OMA-POC-POCv2-2006-1327         OMA-POC-POCv2-2006-1328         OMA-POC-POCv2-2006-1330R01         OMA-POC-POCv2-2006-1331         OMA-POC-POCv2-2006-1331         OMA-POC-POCv2-2006-1332R02         OMA-POC-POCv2-2006-1338         OMA-POC-POCv2-2006-1338         OMA-POC-POCv2-2006-1340         OMA-POC-POCv2-2006-1340         OMA-POC-POCv2-2006-1340         OMA-POC-POCv2-2006-1340         OMA-POC-POCv2-2006-1340         OMA-POC-POCv2-2006-1340         OMA-POC-POCv2-2006-1351         OMA-POC-POCv2-2006-1350         OMA-POC-POCv2-2006-1351         OMA-POC-POCv2-2006-1354         OMA-POC-POCv2-2006-1354         OMA-POC-POCv2-2006-1354         OMA-POC-POCv2-2006-1354         OMA-POC-POCv2-2006-1354         OMA-POC-POCv2-2006-1354			
OMA-POC-POCv2-2006-1324         OMA-POC-POCv2-2006-1325         OMA-POC-POCv2-2006-1326R02         OMA-POC-POCv2-2006-1327         OMA-POC-POCv2-2006-1328         OMA-POC-POCv2-2006-1338         OMA-POC-POCv2-2006-1331         OMA-POC-POCv2-2006-1332R02         OMA-POC-POCv2-2006-1338         OMA-POC-POCv2-2006-1338         OMA-POC-POCv2-2006-1338         OMA-POC-POCv2-2006-1338         OMA-POC-POCv2-2006-1340         OMA-POC-POCv2-2006-1340         OMA-POC-POCv2-2006-1350         OMA-POC-POCv2-2006-1351         OMA-POC-POCv2-2006-1351         OMA-POC-POCv2-2006-1351         OMA-POC-POCv2-2006-1354R01         OMA-POC-POCv2-2006-1354R01         OMA-POC-POCv2-2006-1354R01         OMA-POC-POCv2-2006-1354R01         OMA-POC-POCv2-2006-1354R01         OMA-POC-POCv2-2006-1364R01			
OMA-POC-POCv2-2006-1325         OMA-POC-POCv2-2006-1326R02         OMA-POC-POCv2-2006-1327         OMA-POC-POCv2-2006-1328         OMA-POC-POCv2-2006-1330R01         OMA-POC-POCv2-2006-1331         OMA-POC-POCv2-2006-1331         OMA-POC-POCv2-2006-1332R02         OMA-POC-POCv2-2006-1338         OMA-POC-POCv2-2006-1338         OMA-POC-POCv2-2006-1340         OMA-POC-POCv2-2006-1340         OMA-POC-POCv2-2006-1350         OMA-POC-POCv2-2006-1351         OMA-POC-POCv2-2006-1351         OMA-POC-POCv2-2006-1354R01         OMA-POC-POCv2-2006-1360         OMA-POC-POCv2-2006-1360         OMA-POC-POCv2-2006-1360         OMA-POC-POCv2-2006-1360			
OMA-POC-POCv2-2006-1326R02         OMA-POC-POCv2-2006-1327         OMA-POC-POCv2-2006-1328         OMA-POC-POCv2-2006-1330R01         OMA-POC-POCv2-2006-1331         OMA-POC-POCv2-2006-1331         OMA-POC-POCv2-2006-1332R02         OMA-POC-POCv2-2006-1338         OMA-POC-POCv2-2006-1338         OMA-POC-POCv2-2006-1338         OMA-POC-POCv2-2006-1339         OMA-POC-POCv2-2006-1340         OMA-POC-POCv2-2006-1341R01         OMA-POC-POCv2-2006-1350         OMA-POC-POCv2-2006-1351         OMA-POC-POCv2-2006-1354R01         OMA-POC-POCv2-2006-1354R01         OMA-POC-POCv2-2006-1354R01         OMA-POC-POCv2-2006-1364R01         OMA-POC-POCv2-2006-1364R01			
OMA-POC-POCv2-2006-1327         OMA-POC-POCv2-2006-1328         OMA-POC-POCv2-2006-1330R01         OMA-POC-POCv2-2006-1331         OMA-POC-POCv2-2006-1332R02         OMA-POC-POCv2-2006-1338         OMA-POC-POCv2-2006-1338         OMA-POC-POCv2-2006-1339         OMA-POC-POCv2-2006-1340         OMA-POC-POCv2-2006-1341R01         OMA-POC-POCv2-2006-1350         OMA-POC-POCv2-2006-1351         OMA-POC-POCv2-2006-1354R01         OMA-POC-POCv2-2006-1364R01         OMA-POC-POCv2-2006-1364R02			
OMA-POC-POCv2-2006-1328         OMA-POC-POCv2-2006-1330R01         OMA-POC-POCv2-2006-1331         OMA-POC-POCv2-2006-1331         OMA-POC-POCv2-2006-1332R02         OMA-POC-POCv2-2006-1338         OMA-POC-POCv2-2006-1338         OMA-POC-POCv2-2006-1339         OMA-POC-POCv2-2006-1339         OMA-POC-POCv2-2006-1340         OMA-POC-POCv2-2006-1340         OMA-POC-POCv2-2006-1340         OMA-POC-POCv2-2006-1349         OMA-POC-POCv2-2006-1350         OMA-POC-POCv2-2006-1351         OMA-POC-POCv2-2006-1354R01         OMA-POC-POCv2-2006-1360         OMA-POC-POCv2-2006-1361R01         OMA-POC-POCv2-2006-1362R01         OMA-POC-POCv2-2006-1364R02			
OMA-POC-POCv2-2006-1330R01         OMA-POC-POCv2-2006-1331         OMA-POC-POCv2-2006-1332R02         OMA-POC-POCv2-2006-1338         OMA-POC-POCv2-2006-1339         OMA-POC-POCv2-2006-1339         OMA-POC-POCv2-2006-1340         OMA-POC-POCv2-2006-1341R01         OMA-POC-POCv2-2006-1341R01         OMA-POC-POCv2-2006-1350         OMA-POC-POCv2-2006-1351         OMA-POC-POCv2-2006-1351         OMA-POC-POCv2-2006-1354R01         OMA-POC-POCv2-2006-1354R01         OMA-POC-POCv2-2006-1360         OMA-POC-POCv2-2006-1361R01         OMA-POC-POCv2-2006-1361R01         OMA-POC-POCv2-2006-1364R02			
OMA-POC-POCv2-2006-1331         OMA-POC-POCv2-2006-1332R02         OMA-POC-POCv2-2006-1338         OMA-POC-POCv2-2006-1339         OMA-POC-POCv2-2006-1340         OMA-POC-POCv2-2006-1340         OMA-POC-POCv2-2006-1340         OMA-POC-POCv2-2006-1340         OMA-POC-POCv2-2006-1340         OMA-POC-POCv2-2006-1350         OMA-POC-POCv2-2006-1351         OMA-POC-POCv2-2006-1354R01         OMA-POC-POCv2-2006-13600         OMA-POC-POCv2-2006-1361R01         OMA-POC-POCv2-2006-1362R01         OMA-POC-POCv2-2006-1364R02			
OMA-POC-POCv2-2006-1332R02         OMA-POC-POCv2-2006-1338         OMA-POC-POCv2-2006-1339         OMA-POC-POCv2-2006-1340         OMA-POC-POCv2-2006-1340         OMA-POC-POCv2-2006-1341R01         OMA-POC-POCv2-2006-1341R01         OMA-POC-POCv2-2006-1350         OMA-POC-POCv2-2006-1351         OMA-POC-POCv2-2006-1354R01         OMA-POC-POCv2-2006-1360         OMA-POC-POCv2-2006-1361R01         OMA-POC-POCv2-2006-1361R01         OMA-POC-POCv2-2006-1362R01         OMA-POC-POCv2-2006-1364R02			
OMA-POC-POCv2-2006-1338         OMA-POC-POCv2-2006-1339         OMA-POC-POCv2-2006-1340         OMA-POC-POCv2-2006-1341R01         OMA-POC-POCv2-2006-1341R01         OMA-POC-POCv2-2006-1349         OMA-POC-POCv2-2006-1350         OMA-POC-POCv2-2006-1351         OMA-POC-POCv2-2006-1354R01         OMA-POC-POCv2-2006-1360         OMA-POC-POCv2-2006-1361R01         OMA-POC-POCv2-2006-1361R01         OMA-POC-POCv2-2006-1362R01         OMA-POC-POCv2-2006-1364R02			
OMA-POC-POCv2-2006-1339         OMA-POC-POCv2-2006-1340         OMA-POC-POCv2-2006-1341R01         OMA-POC-POCv2-2006-1341R01         OMA-POC-POCv2-2006-1349         OMA-POC-POCv2-2006-1350         OMA-POC-POCv2-2006-1351         OMA-POC-POCv2-2006-1354R01         OMA-POC-POCv2-2006-1364R01         OMA-POC-POCv2-2006-1361R01         OMA-POC-POCv2-2006-1361R01         OMA-POC-POCv2-2006-1362R01         OMA-POC-POCv2-2006-1364R02			
OMA-POC-POCv2-2006-1340         OMA-POC-POCv2-2006-1341R01         OMA-POC-POCv2-2006-1349         OMA-POC-POCv2-2006-1350         OMA-POC-POCv2-2006-1351         OMA-POC-POCv2-2006-1351         OMA-POC-POCv2-2006-1354R01         OMA-POC-POCv2-2006-1360         OMA-POC-POCv2-2006-1361R01         OMA-POC-POCv2-2006-1361R01         OMA-POC-POCv2-2006-1362R01         OMA-POC-POCv2-2006-1364R02			
OMA-POC-POCv2-2006-1341R01         OMA-POC-POCv2-2006-1349         OMA-POC-POCv2-2006-1350         OMA-POC-POCv2-2006-1351         OMA-POC-POCv2-2006-1351         OMA-POC-POCv2-2006-1354R01         OMA-POC-POCv2-2006-1364R01         OMA-POC-POCv2-2006-1361R01         OMA-POC-POCv2-2006-1362R01         OMA-POC-POCv2-2006-1362R01         OMA-POC-POCv2-2006-1364R02			
OMA-POC-POCv2-2006-1349         OMA-POC-POCv2-2006-1350         OMA-POC-POCv2-2006-1351         OMA-POC-POCv2-2006-1354R01         OMA-POC-POCv2-2006-1354R01         OMA-POC-POCv2-2006-1360         OMA-POC-POCv2-2006-1361R01         OMA-POC-POCv2-2006-1362R01         OMA-POC-POCv2-2006-1362R01         OMA-POC-POCv2-2006-1364R02			
OMA-POC-POCv2-2006-1350 OMA-POC-POCv2-2006-1351 OMA-POC-POCv2-2006-1354R01 OMA-POC-POCv2-2006-1360 OMA-POC-POCv2-2006-1361R01 OMA-POC-POCv2-2006-1362R01 OMA-POC-POCv2-2006-1364R02			
OMA-POC-POCv2-2006-1351         OMA-POC-POCv2-2006-1354R01         OMA-POC-POCv2-2006-1360         OMA-POC-POCv2-2006-1361R01         OMA-POC-POCv2-2006-1361R01         OMA-POC-POCv2-2006-1362R01         OMA-POC-POCv2-2006-1364R02			
OMA-POC-POCv2-2006-1354R01 OMA-POC-POCv2-2006-1360 OMA-POC-POCv2-2006-1361R01 OMA-POC-POCv2-2006-1362R01 OMA-POC-POCv2-2006-1364R02			
OMA-POC-POCv2-2006-1360 OMA-POC-POCv2-2006-1361R01 OMA-POC-POCv2-2006-1362R01 OMA-POC-POCv2-2006-1364R02			
OMA-POC-POCv2-2006-1361R01 OMA-POC-POCv2-2006-1362R01 OMA-POC-POCv2-2006-1364R02			OMA-POC-POCv2-2006-1354R01
OMA-POC-POCv2-2006-1362R01 OMA-POC-POCv2-2006-1364R02			OMA-POC-POCv2-2006-1360
OMA-POC-POCv2-2006-1364R02			OMA-POC-POCv2-2006-1361R01
			OMA-POC-POCv2-2006-1362R01
OMA-POC-POCv2-2006-1365			OMA-POC-POCv2-2006-1364R02
			OMA-POC-POCv2-2006-1365

		OMA-POC-POCv2-2006-1366R01
		OMA-POC-POCv2-2006-1367R01
		OMA-POC-POCv2-2006-1369
		OMA-POC-POCv2-2006-1371R01
		OMA-POC-POCv2-2006-1372R01
		OMA-POC-POCv2-2006-1373
		OMA-POC-POCv2-2006-1375
		OMA-POC-POCv2-2006-1375
		OMA-POC-POCv2-2006-1376R01
		OMA-POC-POCv2-2006-1377R01
		OMA-POC-POCv2-2006-1378
		OMA-POC-POCv2-2006-1379
		OMA-POC-POCv2-2006-1380
		OMA-POC-POCv2-2006-1381
		OMA-POC-POCv2-2006-1383
		OMA-POC-POCv2-2006-1385R02
		OMA-POC-POCv2-2006-1386
		OMA-POC-POCv2-2006-1380
		OMA-POC-POCv2-2006-1389R01
		OMA-POC-POCv2-2006-1390
		OMA-POC-POCv2-2006-1392R01
		OMA-POC-POCv2-2006-1393
		OMA-POC-POCv2-2006-1394R01
		OMA-POC-POCv2-2006-1397R01
		OMA-POC-POCv2-2006-1398
		OMA-POC-POCv2-2006-1399
		OMA-POC-POCv2-2006-1400R03
		OMA-POC-POCv2-2006-1403R01
		OMA-POC-POCv2-2006-1407R01
		OMA-POC-POCv2-2006-1409
		OMA-POC-POCv2-2006-1410R02
		OMA-POC-POCv2-2006-1414R01
		OMA-POC-POCv2-2006-1432
		OMA-POC-POCv2-2006-1439R01
		OMA-POC-POCv2-2006-1440
		OMA-POC-POCv2-2006-1442
		OMA-POC-POCv2-2006-1443R01
		OMA-POC-POCv2-2006-1445
		OMA-POC-POCv2-2006-1446
		OMA-POC-POCv2-2006-1465R02
		OMA-POC-POCv2-2006-1468R02
		OMA-POC-POCv2-2000-1408R02 OMA-POC-POCv2-2006-1469R01
		OMA-POC-POCv2-2006-1475R01
		OMA-POC-POCv2-2006-1486R02
		OMA-POC-POCv2-2006-1500
19 Feb 2007	All	Consistency review comments solved:
		D3, D10, D11, D15, D17, D18, D23, D31, D35, D40, D48, D51, D52,
		D53, D54, D55, D57, D60, D67, D79, D88, D90, D94, D98, D106,
		D110, D112, D114, D124; D129; D130; D141; D141; D147; D171,
		D172, D173, D178, D181, D182, D193, D194, D211, D227, D231, D238, D246, D265, D291, D314, D333, D334, D338, D344, D358,
		D364, D381, D382, D388, D395, D409, D410, D418, D444, D445,
		D468, D477, D522, D540, D543, D550, D551, D552, D572, D576,
		D588, D590, D591, D598, D610, D615, D617, D622, D644, D675,
		D720, D735, D803, D865
		And
		Updated according to agreed CRs:
		OMA-POC-POCv2-2006-1262

		OMA-POC-POCv2-2006-1479
		OMA-POC-POCv2-2007-0004
		OMA-POC-POCv2-2007-0014R01
		OMA-POC-POCv2-2007-0016
		OMA-POC-POCv2-2007-0022R01
		OMA-POC-POCv2-2007-0048R01
		OMA-POC-POCv2-2007-0073R01
		OMA-POC-POCv2-2007-0083R01
		OMA-POC-POCv2-2007-0086R01
		OMA-POC-POCv2-2007-0080K01
		OMA-POC-POCv2-2007-0088
		OMA-POC-POCv2-2007-0089R01
		OMA-POC-POCv2-2007-0098R01
		OMA-POC-POCv2-2007-0099R01
		OMA-POC-POCv2-2007-0100R01
		OMA-POC-POCv2-2007-0106R01
		OMA-POC-POCv2-2007-0124
		OMA-POC-POCv2-2007-0125
		OMA-POC-POCv2-2007-0126
		OMA-POC-POCv2-2007-0128
		OMA-POC-POCv2-2007-0129
		OMA-POC-POCv2-2007-0130
		OMA-POC-POCv2-2007-0131R01
		OMA-POC-POCv2-2007-0132
		OMA-POC-POCv2-2007-0136
		OMA-POC-POCv2-2007-0142
		OMA-POC-POCv2-2007-0169
		OMA-POC-POCv2-2007-0170
		OMA-POC-POCv2-2007-0171
		OMA-POC-POCv2-2007-0176
		OMA-POC-POCv2-2007-0179
		OMA-POC-POCv2-2007-0181R01
		OMA-POC-POCv2-2007-0182
		OMA-POC-POCv2-2007-0182
		OMA-POC-POCv2-2007-0180
		OMA-POC-POCv2-2007-0187
		OMA-POC-POCv2-2007-228R01
		OMA-POC-POCv2-2007-0229
		OMA-POC-POCv2-2007-0230
		OMA-POC-POCv2-2007-0231R01
		OMA-POC-POCv2-2007-0233R01
		OMA-POC-POCv2-2007-0234
		OMA-POC-POCv2-2007-0236
		OMA-POC-POCv2-2007-0268
		Correction of 2006-1489 which had been missed
01 Mar 2007	2, 6.1.3.2.2,	Inclusion of CRs:
	6.1.3.1a,	OMA-POC-POCv2-2007-0061R02
	6.2.1.1, 6.2.2.1,	OMA-POC-POCv2-2007-0063R02
	7.2.1.3.1,	OMA-POC-POCv2-2007-0085
	7.2.1.3.3,	OMA-POC-POCv2-2007-0107R01
	7.2.1.21,	OMA-POC-POCv2-2007-0183R01
	7.2.1.8,	OMA-POC-POCv2-2007-0220R01
	7.2.2.2,	OMA-POC-POCv2-2007-0232
	7.3.1.2, 7.3.1.3,	Editorial clean-up of References section (alphabetical ordering).
	7.3.1.3, 7.3.1.4,	List number sequence corrected in 7.2.1.3.3.
	7.3.2.2.4,	"Simultaneous Sessions" subheader removed in A.4.1 and A.4.2 (missed
	A.4.1, A.4.2	when OMA-POC-POCv2-2007-228R01 was incorporated in last
		version).

00.14 2007		
02 Mar 2007	7.2.1.1a,	Inclusion of CRs:
	E.3.1	OMA-POC-POCv2-2006-1263
		OMA-POC-POCv2-2006-1407R01
29 Mar 2007	All	Inclusion of CRs:
		OMA-POC-POCv2-2006-1355R03
		OMA-POC-POCv2-2006-1492
		OMA-POC-POCv2-2007-0038R02
		OMA-POC-POCv2-2007-0078R05
		OMA-POC-POCv2-2007-0105R01
		OMA-POC-POCv2-2007-0120R02
		OMA-POC-POCv2-2007-0134R02
		OMA-POC-POCv2-2007-0146R03
		OMA-POC-POCv2-2007-0147R02
		OMA-POC-POCv2-2007-0195R03
		OMA-POC-POCv2-2007-0219
		OMA-POC-POCv2-2007-0221R02
		OMA-POC-POCv2-2007-0226R03
		OMA-POC-POCv2-2007-0261R03
		OMA-POC-POCv2-2007-0292
		OMA-POC-POCv2-2007-0295
		OMA-POC-POCv2-2007-0297R01
		OMA-POC-POCv2-2007-0302
		OMA-POC-POCv2-2007-0306R01
		OMA-POC-POCv2-2007-0307
		OMA-POC-POCv2-2007-0336R01
		OMA-POC-POCv2-2007-0337
		OMA-POC-POCv2-2007-0347
		OMA-POC-POCv2-2007-0348
		OMA-POC-POCv2-2007-0349
		OMA-POC-POCv2-2007-0381
		OMA-POC-POCv2-2007-0382
		OMA-POC-POCv2-2007-0383R01
		OMA-POC-POCv2-2007-0388
		OMA-POC-POCv2-2007-0392
		OMA-POC-POCv2-2007-0421R01
		OMA-POC-POCv2-2007-0422
		OMA-POC-POCv2-2007-0423R01
		OMA-POC-POCv2-2007-0424R01
		OMA-POC-POCv2-2007-0424R01
		Inclusion of changes which had been omitted when incorporating OMA-POC-POCv2-2006-1468R02 (in 6.1.3.1.a, 7.3.1.1.b and E.3.1.1).
		Deletion of Note 5 in 7.2.1.1a, which had been reinstated by mistake.
		A.12 title has been changed to "Operator specified warning message" to
		align with ETR and UP TS.
30 Mar 2007	All	Inclusion of CRs:
		OMA-POC-POCv2-2007-0308R01
		OMA-POC-POCv2-2007-0339R01
		OMA-POC-POCv2-2007-0368R01
		OMA-POC-POCv2-2007-0412R02
		OMA-POC-POCv2-2007-0412R02 OMA-POC-POCv2-2007-0413R01
		Inclusion of two changes that had been missed when incorporating OMA-POC-POCv2-2007-0337.
02 Apr 2007	All	Fixing display problem, Figure 15.
÷		Editorial changes to some section titles (styles).
		Editorial corrections to list/note numbering and styles.
26 Apr 2007	All	Inclusion of CRs:
· · · · · · · · ·		OMA-POC-POCv2-2007-0127R03
		OMA-POC-POCv2-2007-0294R01
		0111110010012-2007-0274101

ОМА-РОС-РОСу2-2007-03317R02           ОМА-РОС-РОСу2-2007-0350R01           ОМА-РОС-РОСу2-2007-0350R01           ОМА-РОС-РОСу2-2007-0376           ОМА-РОС-РОСу2-2007-0376           ОМА-РОС-РОСу2-2007-0415           ОМА-РОС-РОСу2-2007-0415           ОМА-РОС-РОСу2-2007-0416           ОМА-РОС-РОСу2-2007-0417           ОМА-РОС-РОСу2-2007-0500           ОМА-РОС-РОСу2-2007-0500           ОМА-РОС-РОСу2-2007-0500           ОМА-РОС-РОСу2-2007-0500           ОМА-РОС-РОСу2-2007-050801           ОМА-РОС-РОСу2-2007-050801           ОМА-РОС-РОСу2-2007-050801           ОМА-РОС-РОСу2-2007-050801           ОМА-РОС-РОСу2-2007-050801           ОМА-РОС-РОСу2-2007-051801           ОМА-РОС-РОСу2-2007-051801           ОМА-РОС-РОСу2-2007-051801           ОМА-РОС-РОСу2-2007-051801           ОМА-РОС-РОСу2-2007-051801           ОМА-РОС-РОСу2-2007-051801           ОМА-РОС-РОСу2-2007-051801           ОМА-РОС-РОСу2-2007-05480           ОМА-РОС-РОСу2-2007-054801           ОМА-РОС-РОСу2-2007-054801           ОМА-РОС-РОСу2-2007-055801           ОМА-РОС-РОСу2-2007-055801           ОМА-РОС-РОСу2-2007-055801           ОМА-РОС-РОСу2-2007-055801           ОМА-РОС-РОСу2-2007-055801
OMA-POC-POCV22007-0350R01         OMA-POC-POCV22007-0367R02         OMA-POC-POCV22007-0370R02         OMA-POC-POCV22007-0376         OMA-POC-POCV22007-0415         OMA-POC-POCV22007-0415         OMA-POC-POCV22007-0416         OMA-POC-POCV22007-0417         OMA-POC-POCV22007-0417         OMA-POC-POCV22007-0500         OMA-POC-POCV22007-0501         OMA-POC-POCV22007-0501         OMA-POC-POCV22007-0501         OMA-POC-POCV22007-0506R01         OMA-POC-POCV22007-0506R01         OMA-POC-POCV22007-0508R01         OMA-POC-POCV22007-051801         OMA-POC-POCV22007-051801         OMA-POC-POCV22007-051801         OMA-POC-POCV22007-053801         OMA-POC-POCV22007-053801         OMA-POC-POCV22007-055801         OMA-POC-POCV22007-055801         OMA-POC-POCV22007-055801         OMA-POC-POCV22007-055801         OMA-POC-POCV22007-055801         OMA-POC-POCV22007-055801
OMA-POC-POCV2-2007-0367R02         OMA-POC-POCV2-2007-0370R02         OMA-POC-POCV2-2007-0370R02         OMA-POC-POCV2-2007-0376         OMA-POC-POCV2-2007-0415         OMA-POC-POCV2-2007-0416         OMA-POC-POCV2-2007-0447         OMA-POC-POCV2-2007-0447         OMA-POC-POCV2-2007-0500         OMA-POC-POCV2-2007-0500         OMA-POC-POCV2-2007-0508         OMA-POC-POCV2-2007-0508         OMA-POC-POCV2-2007-0508         OMA-POC-POCV2-2007-0508         OMA-POC-POCV2-2007-0508         OMA-POC-POCV2-2007-0508         OMA-POC-POCV2-2007-051         OMA-POC-POCV2-2007-051         OMA-POC-POCV2-2007-051         OMA-POC-POCV2-2007-051         OMA-POC-POCV2-2007-051         OMA-POC-POCV2-2007-051         OMA-POC-POCV2-2007-0513         OMA-POC-POCV2-2007-0513         OMA-POC-POCV2-2007-053801         OMA-POC-POCV2-2007-053801         OMA-POC-POCV2-2007-053801         OMA-POC-POCV2-2007-055801         OMA-POC-POCV2-2007-055801         OMA-POC-POCV2-2007-055801         OMA-POC-POCV2-2007-055801         OMA-POC-POCV2-2007-055801         OMA-POC-POCV2-2007-055801
OMA-POC-POCV2-2007-0370802         OMA-POC-POCV2-2007-0376         OMA-POC-POCV2-2007-0416         OMA-POC-POCV2-2007-0416         OMA-POC-POCV2-2007-0416         OMA-POC-POCV2-2007-0416         OMA-POC-POCV2-2007-0416         OMA-POC-POCV2-2007-0416         OMA-POC-POCV2-2007-0416         OMA-POC-POCV2-2007-0501801         OMA-POC-POCV2-2007-0501801         OMA-POC-POCV2-2007-0504         OMA-POC-POCV2-2007-0504         OMA-POC-POCV2-2007-050801         OMA-POC-POCV2-2007-050801         OMA-POC-POCV2-2007-050801         OMA-POC-POCV2-2007-050801         OMA-POC-POCV2-2007-050801         OMA-POC-POCV2-2007-050801         OMA-POC-POCV2-2007-050801         OMA-POC-POCV2-2007-051801         OMA-POC-POCV2-2007-051801         OMA-POC-POCV2-2007-051801         OMA-POC-POCV2-2007-051801         OMA-POC-POCV2-2007-0545         OMA-POC-POCV2-2007-0545         OMA-POC-POCV2-2007-055801         OMA-POC-POCV2-2007-055801         OMA-POC-POCV2-2007-0560801         OMA-POC-POCV2-2007-0560801         OMA-POC-POCV2-2007-0560801
OMA-POC-POCv2-2007-0376         OMA-POC-POCv2-2007-0415         OMA-POC-POCv2-2007-0416         OMA-POC-POCv2-2007-0447         OMA-POC-POCv2-2007-0495         OMA-POC-POCv2-2007-0501         OMA-POC-POCv2-2007-0501         OMA-POC-POCv2-2007-0501         OMA-POC-POCv2-2007-050801         OMA-POC-POCv2-2007-050801         OMA-POC-POCv2-2007-050801         OMA-POC-POCv2-2007-050801         OMA-POC-POCv2-2007-0510         OMA-POC-POCv2-2007-0510         OMA-POC-POCv2-2007-0513         OMA-POC-POCv2-2007-0513         OMA-POC-POCv2-2007-0513         OMA-POC-POCv2-2007-053801         OMA-POC-POCv2-2007-0551801         OMA-POC-POCv2-2007-0551801         OMA-POC-POCv2-2007-055801         OMA-POC-POCv2-2007-055801         OMA-POC-POCv2-2007-055801         OMA-POC-POCv2-2007-055801         OMA-POC-POCv2-2007-055801         OMA-POC-POCv2-2007-055801         OMA-POC-POCv2-2007-055601         OMA-POC-POCv2-2007-055601         OMA-POC-POCv2-2007-055601
OMA-POC-POCv2-2007-0415         OMA-POC-POCv2-2007-0416         OMA-POC-POCv2-2007-0495         OMA-POC-POCv2-2007-0500         OMA-POC-POCv2-2007-0501         OMA-POC-POCv2-2007-0508         OMA-POC-POCv2-2007-0508         OMA-POC-POCv2-2007-0508         OMA-POC-POCv2-2007-0508         OMA-POC-POCv2-2007-0508         OMA-POC-POCv2-2007-0508         OMA-POC-POCv2-2007-0508         OMA-POC-POCv2-2007-0508         OMA-POC-POCv2-2007-0508         OMA-POC-POCv2-2007-0518         OMA-POC-POCv2-2007-0511         OMA-POC-POCv2-2007-0518         OMA-POC-POCv2-2007-0518         OMA-POC-POCv2-2007-0538         OMA-POC-POCv2-2007-0538         OMA-POC-POCv2-2007-0538         OMA-POC-POCv2-2007-0558
OMA-POC-POCV2-2007-0416         OMA-POC-POCV2-2007-0447         OMA-POC-POCV2-2007-0495         OMA-POC-POCV2-2007-0500         OMA-POC-POCV2-2007-0501R01         OMA-POC-POCV2-2007-0504         OMA-POC-POCV2-2007-0506R01         OMA-POC-POCV2-2007-0506R01         OMA-POC-POCV2-2007-0506R01         OMA-POC-POCV2-2007-0508R01         OMA-POC-POCV2-2007-0508R01         OMA-POC-POCV2-2007-0508R01         OMA-POC-POCV2-2007-0518R01         OMA-POC-POCV2-2007-0513         OMA-POC-POCV2-2007-0513         OMA-POC-POCV2-2007-0513         OMA-POC-POCV2-2007-0513         OMA-POC-POCV2-2007-0513         OMA-POC-POCV2-2007-0514         OMA-POC-POCV2-2007-0558R01         OMA-POC-POCV2-2007-05548         OMA-POC-POCV2-2007-0556R01         OMA-POC-POCV2-2007-0556R01         OMA-POC-POCV2-2007-0556R01         OMA-POC-POCV2-2007-0556R01         OMA-POC-POCV2-2007-0556R01         OMA-POC-POCV2-2007-0556R01         OMA-POC-POCV2-2007-0556R01
OMA-POC-POCV2-2007-0447         OMA-POC-POCV2-2007-0500         OMA-POC-POCV2-2007-0500         OMA-POC-POCV2-2007-0501R01         OMA-POC-POCV2-2007-0501R01         OMA-POC-POCV2-2007-0508R01         OMA-POC-POCV2-2007-0508R01         OMA-POC-POCV2-2007-0508R01         OMA-POC-POCV2-2007-0509R01         OMA-POC-POCV2-2007-0510         OMA-POC-POCV2-2007-0510         OMA-POC-POCV2-2007-0513         OMA-POC-POCV2-2007-0513         OMA-POC-POCV2-2007-0513         OMA-POC-POCV2-2007-0538R01         OMA-POC-POCV2-2007-0538R01         OMA-POC-POCV2-2007-0538R01         OMA-POC-POCV2-2007-0538R01         OMA-POC-POCV2-2007-0545         OMA-POC-POCV2-2007-0558R01         OMA-POC-POCV2-2007-0558R01         OMA-POC-POCV2-2007-0558R01         OMA-POC-POCV2-2007-0558R01         OMA-POC-POCV2-2007-0558R01         OMA-POC-POCV2-2007-0558R01         OMA-POC-POCV2-2007-0558R01
OMA-POC-POCv2-2007-0495         OMA-POC-POCv2-2007-0500         OMA-POC-POCv2-2007-0501R01         OMA-POC-POCv2-2007-0504         OMA-POC-POCv2-2007-0506R01         OMA-POC-POCv2-2007-0506R01         OMA-POC-POCv2-2007-0508R01         OMA-POC-POCv2-2007-0508R01         OMA-POC-POCv2-2007-0508R01         OMA-POC-POCv2-2007-0508R01         OMA-POC-POCv2-2007-0508R01         OMA-POC-POCv2-2007-0518R01         OMA-POC-POCv2-2007-0518         OMA-POC-POCv2-2007-0518R01         OMA-POC-POCv2-2007-0538R01         OMA-POC-POCv2-2007-0538R01         OMA-POC-POCv2-2007-0538R01         OMA-POC-POCv2-2007-0538R01         OMA-POC-POCv2-2007-0538R01         OMA-POC-POCv2-2007-0538R01         OMA-POC-POCv2-2007-0538R01         OMA-POC-POCv2-2007-0538R01         OMA-POC-POCv2-2007-0548         OMA-POC-POCv2-2007-0558R01         OMA-POC-POCv2-2007-0558R01         OMA-POC-POCv2-2007-0558R01         OMA-POC-POCv2-2007-0556R01         OMA-POC-POCv2-2007-0566R01         OMA-POC-POCv2-2007-05678R01
OMA-POC-POCv2-2007-0500         OMA-POC-POCv2-2007-0501R01         OMA-POC-POCv2-2007-0504         OMA-POC-POCv2-2007-0505R01         OMA-POC-POCv2-2007-0506R01         OMA-POC-POCv2-2007-0508R01         OMA-POC-POCv2-2007-0508R01         OMA-POC-POCv2-2007-0508R01         OMA-POC-POCv2-2007-0508R01         OMA-POC-POCv2-2007-0510         OMA-POC-POCv2-2007-0511         OMA-POC-POCv2-2007-0513         OMA-POC-POCv2-2007-0513         OMA-POC-POCv2-2007-0513         OMA-POC-POCv2-2007-0538R01         OMA-POC-POCv2-2007-0538R01         OMA-POC-POCv2-2007-0538R01         OMA-POC-POCv2-2007-0545         OMA-POC-POCv2-2007-0558R01         OMA-POC-POCv2-2007-0558R01         OMA-POC-POCv2-2007-0558R01         OMA-POC-POCv2-2007-0556R01         OMA-POC-POCv2-2007-0560R01
OMA-POC-POCv2-2007-0501R01         OMA-POC-POCv2-2007-0504         OMA-POC-POCv2-2007-0508R01         OMA-POC-POCv2-2007-0508R01         OMA-POC-POCv2-2007-0509R01         OMA-POC-POCv2-2007-0509R01         OMA-POC-POCv2-2007-0510         OMA-POC-POCv2-2007-0511         OMA-POC-POCv2-2007-0513         OMA-POC-POCv2-2007-0515R01         OMA-POC-POCv2-2007-0515R01         OMA-POC-POCv2-2007-0533R01         OMA-POC-POCv2-2007-0545         OMA-POC-POCv2-2007-0545         OMA-POC-POCv2-2007-0545         OMA-POC-POCv2-2007-055R01         OMA-POC-POCv2-2007-055R01         OMA-POC-POCv2-2007-055R01         OMA-POC-POCv2-2007-055R01         OMA-POC-POCv2-2007-055R01         OMA-POC-POCv2-2007-055R01
OMA-POC-POCv2-2007-0504         OMA-POC-POCv2-2007-0505R01         OMA-POC-POCv2-2007-0506R01         OMA-POC-POCv2-2007-0508R01         OMA-POC-POCv2-2007-0509R01         OMA-POC-POCv2-2007-0509R01         OMA-POC-POCv2-2007-0510         OMA-POC-POCv2-2007-0511         OMA-POC-POCv2-2007-0513         OMA-POC-POCv2-2007-0515R01         OMA-POC-POCv2-2007-0513R01         OMA-POC-POCv2-2007-0533R01         OMA-POC-POCv2-2007-0539         OMA-POC-POCv2-2007-0545         OMA-POC-POCv2-2007-0545         OMA-POC-POCv2-2007-0555R01         OMA-POC-POCv2-2007-0555R01         OMA-POC-POCv2-2007-0556R01         OMA-POC-POCv2-2007-0557R01
OMA-POC-POCv2-2007-0505R01         OMA-POC-POCv2-2007-0506R01         OMA-POC-POCv2-2007-0508R01         OMA-POC-POCv2-2007-0509R01         OMA-POC-POCv2-2007-0510         OMA-POC-POCv2-2007-0511         OMA-POC-POCv2-2007-0513         OMA-POC-POCv2-2007-0515R01         OMA-POC-POCv2-2007-0533R01         OMA-POC-POCv2-2007-0539         OMA-POC-POCv2-2007-0545         OMA-POC-POCv2-2007-0548R01         OMA-POC-POCv2-2007-0555R01         OMA-POC-POCv2-2007-0556R01         OMA-POC-POCv2-2007-056R01         OMA-POC-POCv2-2007-0572R01
OMA-POC-POCv2-2007-0506R01         OMA-POC-POCv2-2007-0508R01         OMA-POC-POCv2-2007-0509R01         OMA-POC-POCv2-2007-0510         OMA-POC-POCv2-2007-0510         OMA-POC-POCv2-2007-0513         OMA-POC-POCv2-2007-0513         OMA-POC-POCv2-2007-0515R01         OMA-POC-POCv2-2007-0533R01         OMA-POC-POCv2-2007-0533R01         OMA-POC-POCv2-2007-0548         OMA-POC-POCv2-2007-0548         OMA-POC-POCv2-2007-0548R01         OMA-POC-POCv2-2007-0555R01         OMA-POC-POCv2-2007-0556R01         OMA-POC-POCv2-2007-0556R01         OMA-POC-POCv2-2007-056R01
OMA-POC-POCv2-2007-0508R01         OMA-POC-POCv2-2007-0509R01         OMA-POC-POCv2-2007-0510         OMA-POC-POCv2-2007-0511         OMA-POC-POCv2-2007-0513         OMA-POC-POCv2-2007-0515R01         OMA-POC-POCv2-2007-0538R01         OMA-POC-POCv2-2007-0538R01         OMA-POC-POCv2-2007-0538R01         OMA-POC-POCv2-2007-0538R01         OMA-POC-POCv2-2007-0548R01         OMA-POC-POCv2-2007-0558R01         OMA-POC-POCv2-2007-0556R01         OMA-POC-POCv2-2007-0556R01         OMA-POC-POCv2-2007-0556R01         OMA-POC-POCv2-2007-05572R01
Image: Sector of the sector
OMA-POC-POCv2-2007-0510         OMA-POC-POCv2-2007-0511         OMA-POC-POCv2-2007-0513         OMA-POC-POCv2-2007-0515R01         OMA-POC-POCv2-2007-0515R01         OMA-POC-POCv2-2007-0533R01         OMA-POC-POCv2-2007-0539         OMA-POC-POCv2-2007-0540         OMA-POC-POCv2-2007-0545         OMA-POC-POCv2-2007-0548R01         OMA-POC-POCv2-2007-055R01         OMA-POC-POCv2-2007-0556R01         OMA-POC-POCv2-2007-0556R01         OMA-POC-POCv2-2007-0556R01
OMA-POC-POCv2-2007-0511         OMA-POC-POCv2-2007-0513         OMA-POC-POCv2-2007-0513R01         OMA-POC-POCv2-2007-0533R01         OMA-POC-POCv2-2007-0533R01         OMA-POC-POCv2-2007-0539         OMA-POC-POCv2-2007-0540         OMA-POC-POCv2-2007-0545         OMA-POC-POCv2-2007-0545R01         OMA-POC-POCv2-2007-0558R01         OMA-POC-POCv2-2007-0556R01         OMA-POC-POCv2-2007-0556R01         OMA-POC-POCv2-2007-05572R01
OMA-POC-POCv2-2007-0513         OMA-POC-POCv2-2007-0515R01         OMA-POC-POCv2-2007-0515R01         OMA-POC-POCv2-2007-0533R01         OMA-POC-POCv2-2007-0539         OMA-POC-POCv2-2007-0540         OMA-POC-POCv2-2007-0540         OMA-POC-POCv2-2007-0545         OMA-POC-POCv2-2007-0558R01         OMA-POC-POCv2-2007-0556R01         OMA-POC-POCv2-2007-0556R01         OMA-POC-POCv2-2007-0550R01         OMA-POC-POCv2-2007-05572R01
OMA-POC-POCv2-2007-0515R01         OMA-POC-POCv2-2007-0533R01         OMA-POC-POCv2-2007-0533R01         OMA-POC-POCv2-2007-0539         OMA-POC-POCv2-2007-0540         OMA-POC-POCv2-2007-0545         OMA-POC-POCv2-2007-0548R01         OMA-POC-POCv2-2007-0558R01         OMA-POC-POCv2-2007-0556R01         OMA-POC-POCv2-2007-0556R01         OMA-POC-POCv2-2007-0550R01         OMA-POC-POCv2-2007-0550R01
OMA-POC-POCv2-2007-0533R01         OMA-POC-POCv2-2007-0539         OMA-POC-POCv2-2007-0540         OMA-POC-POCv2-2007-0545         OMA-POC-POCv2-2007-0548R01         OMA-POC-POCv2-2007-0558R01         OMA-POC-POCv2-2007-0556R01         OMA-POC-POCv2-2007-0556R01         OMA-POC-POCv2-2007-0550R01         OMA-POC-POCv2-2007-0550R01         OMA-POC-POCv2-2007-0550R01
OMA-POC-POCv2-2007-0533R01         OMA-POC-POCv2-2007-0539         OMA-POC-POCv2-2007-0540         OMA-POC-POCv2-2007-0545         OMA-POC-POCv2-2007-0548R01         OMA-POC-POCv2-2007-0558R01         OMA-POC-POCv2-2007-0556R01         OMA-POC-POCv2-2007-0556R01         OMA-POC-POCv2-2007-0550R01         OMA-POC-POCv2-2007-0550R01         OMA-POC-POCv2-2007-0550R01
OMA-POC-POCv2-2007-0539         OMA-POC-POCv2-2007-0540         OMA-POC-POCv2-2007-0545         OMA-POC-POCv2-2007-0545R01         OMA-POC-POCv2-2007-0558R01         OMA-POC-POCv2-2007-0556R01         OMA-POC-POCv2-2007-0556R01         OMA-POC-POCv2-2007-05572R01
OMA-POC-POCv2-2007-0540         OMA-POC-POCv2-2007-0545         OMA-POC-POCv2-2007-0548R01         OMA-POC-POCv2-2007-0558R01         OMA-POC-POCv2-2007-0556R01         OMA-POC-POCv2-2007-0556R01         OMA-POC-POCv2-2007-0560R01         OMA-POC-POCv2-2007-0572R01
OMA-POC-POCv2-2007-0545         OMA-POC-POCv2-2007-0548R01         OMA-POC-POCv2-2007-0555R01         OMA-POC-POCv2-2007-0556R01         OMA-POC-POCv2-2007-0556R01         OMA-POC-POCv2-2007-0560R01         OMA-POC-POCv2-2007-0572R01
OMA-POC-POCv2-2007-0548R01         OMA-POC-POCv2-2007-0555R01         OMA-POC-POCv2-2007-0556R01         OMA-POC-POCv2-2007-0556R01         OMA-POC-POCv2-2007-0560R01         OMA-POC-POCv2-2007-0572R01
OMA-POC-POCv2-2007-0555R01 OMA-POC-POCv2-2007-0556R01 OMA-POC-POCv2-2007-0560R01 OMA-POC-POCv2-2007-0572R01
OMA-POC-POCv2-2007-0556R01 OMA-POC-POCv2-2007-0560R01 OMA-POC-POCv2-2007-0572R01
OMA-POC-POCv2-2007-0560R01 OMA-POC-POCv2-2007-0572R01
OMA-POC-POCv2-2007-0572R01
OMA-POC-POCv2-2007-0573
OMA-POC-POCv2-2007-0577
OMA-POC-POCv2-2007-0580
OMA-POC-POCv2-2007-0581
OMA-POC-POCv2-2007-0582
OMA-POC-POCv2-2007-0584
OMA-POC-POCv2-2007-0596
OMA-POC-POCv2-2007-0598
OMA-POC-POCv2-2007-0602R01
OMA-POC-POCv2-2007-0606R01
OMA-POC-POCv2-2007-0611R01
OMA-POC-POCv2-2007-0614
OMA-POC-POCv2-2007-0620
OMA-POC-POCv2-2007-0621
OMA-POC-POCv2-2007-0648R01 + references to subsections updated
accordingly throughout the document
OMA-POC-POCv2-2007-0686
04 May 2007 All Inclusion of CRs:
OMA-POC-POCv2-2006-1485R04
OMA-POC-POCv2-2000-1435R04 OMA-POC-POCv2-2007-0512R01
OMA-POC-POCv2-2007-0512R01 OMA-POC-POCv2-2007-0531R01
OMA-POC-POCv2-2007-0558R01
OMA-POC-POCv2-2007-0585R01
OMA-POC-POCv2-2007-0600R01
OMA-POC-POCv2-2007-0601R01
OMA-POC-POCv2-2007-0604R02
OMA-POC-POCv2-2007-0635
OMA-POC-POCv2-2007-0647R03
OMA-POC-POCv2-2007-0649
OMA-POC-POCv2-2007-0650

0MA-POC-POC-22007-0652101           0MA-POC-POC-22007-0665           0MA-POC-POC-22007-0665           0MA-POC-POC-22007-0666           Corrections to Implementation of OMA-POC-POC-22007-0134802           28 May 2007         All           Inclusion of CRs.           0MA-POC-POC-22007-0430803           0MA-POC-POC-22007-0431804           0MA-POC-POC-2007-0431804           0MA-POC-POC-2007-0581802           0MA-POC-POC-2007-0581802           0MA-POC-POC-2007-0581803           0MA-POC-POC-2007-0581801           0MA-POC-POC-2007-0581801           0MA-POC-POC-2007-0581801           0MA-POC-POC-2007-0581801           0MA-POC-POC-2007-0581801           0MA-POC-POC-2007-0581801           0MA-POC-POC-2007-0581801           0MA-POC-POC-2007-073802           0MA-POC-POC-2007-073801           0MA-POC-POC-2007-073801           0MA-POC-POC-2007-0738101           0MA-POC-POC-2007-073801           0MA-POC-POC-2007-073801           0MA-POC-POC-2007-073801           0MA-POC-POC-2007-073801           0MA-POC-POC-2007-073801           0MA-POC-POC-2007-073801           0MA-POC-POC-2007-073801           0MA-POC-POC-2007-073800           0MA-POC-POC-2007-073800			OMA-POC-POCv2-2007-0651R01
0MA-POC-POC-2007-0664 OMA-POC-POCV22007-0665 OMA-POC-POCV22007-0665           28 May 2007         All           Inclusion of CRss           0MA-POC-POCV22007-039004           OMA-POC-POCV22007-042003           OMA-POC-POCV22007-0431804           OMA-POC-POCV22007-0431804           OMA-POC-POCV22007-0431804           OMA-POC-POCV22007-0531802           OMA-POC-POCV22007-053803           OMA-POC-POCV22007-053803           OMA-POC-POCV22007-053803           OMA-POC-POCV22007-053803           OMA-POC-POCV22007-063801           OMA-POC-POCV22007-063801           OMA-POC-POCV22007-063801           OMA-POC-POCV22007-063801           OMA-POC-POCV22007-063801           OMA-POC-POCV22007-063801           OMA-POC-POCV22007-063801           OMA-POC-POCV22007-073801           OMA-POC-POCV22007-0738001           OMA-POC-POCV22007-0738			
23 May 2007         All         Inclusion of CRs: OMA-POC POCV-22007-0666           23 May 2007         All         Inclusion of CRs: OMA-POC POCV-22007-0290804           23 May 2007         All         Inclusion of CRs: OMA-POC POCV-22007-0430804           0 MA-POC POCV-22007-0430804         OMA-POC POCV-22007-0431804           0 MA-POC POCV-22007-0597803         OMA-POC POCV-22007-0597802           0 MA-POC POCV-22007-0557803         OMA-POC POCV-22007-0557803           0 MA-POC POCV-22007-0557803         OMA-POC POCV-22007-0567804           0 MA-POC POCV-2007-0657804         OMA-POC POCV-2007-0657804           0 MA-POC POCV-2007-073801         OMA-POC POCV-2007-073801           0 MA-POC POCV-2007-073800         OMA-POC POCV-2007-073800           0 MA-POC POCV-2007-073800         OMA-POC POCV-2007-073800           0 MA-POC POCV-2007-073800         OMA-PO			
0MA-POC-POCV-22007-0666 Corrections to implementation of OMA-POC-POCV-22007-0134R02           28 May 2007         All           Inclusion of CRs:           0MA-POC-POCV-22007-020804           0MA-POC-POCV-22007-020803           0MA-POC-POCV-22007-0428R03           0MA-POC-POCV-22007-0507R02           0MA-POC-POCV-22007-0507R02           0MA-POC-POCV-22007-0507R03           0MA-POC-POCV-22007-0657R04           0MA-POC-POCV-22007-0757R04           0MA-POC-POCV-22007-0757R04           0MA-POC-POCV-22007-07158           0MA-POC-POCV-22007-0735801           0MA-POC-POCV-22007-0735801           0MA-POC-POCV-22007-0737801           0MA-POC-POCV-22007-0737801           0MA-POC-POCV-22007-0737801           0MA-POC-POCV-22007-0737804           0MA-POC-POCV-22007-0			
Corrections to implementation of OMA-POC-POCV22007-0134R02           28 May 2007         All         Inclusion of CRs:           OMA-POC-POCV22007-0420R03         OMA-POC-POCV22007-0431R04           OMA-POC-POCV22007-0431R04         OMA-POC-POCV22007-0431R04           OMA-POC-POCV22007-0558R03         OMA-POC-POCV22007-0558R03           OMA-POC-POCV22007-0558R03         OMA-POC-POCV22007-0558R03           OMA-POC-POCV22007-0558R03         OMA-POC-POCV22007-0558R03           OMA-POC-POCV22007-0558R04         OMA-POC-POCV22007-0568R01           OMA-POC-POCV22007-0558R01         OMA-POC-POCV22007-0658R01           OMA-POC-POCV22007-0658R01         OMA-POC-POCV22007-0658R01           OMA-POC-POCV22007-0658R01         OMA-POC-POCV22007-0758R01           OMA-POC-POCV22007-0758R01         OMA-POC-POCV22007-0758R01           OMA-POC-POCV22007-0738R01         OMA-POC-POCV22007-0738R01           OMA-POC-POCV22007-0738R01         OMA-POC-POCV22007-0748R01           OMA-POC-POCV22007-07478R01         OMA-POC-POCV22007-0748R01           OMA-POC-POCV22007-07478R01         OMA-POC-POCV22007-0748R01           OMA-POC-POCV22007-07478R01         OMA-POC-POCV22007-07478R01           OMA-POC-POCV22007-07478R01         OMA-POC-POCV22007-07478R01           OMA-POC-POCV22007-07478R01         OMA-POC-POCV22007-07478R01           OMA-POC-POCV22007-07478R01			
28 May 2007         All         Inclusion of CRs: OMA POC-POCV-2007-4420803 OMA POC-POCV-2007-4420803 OMA POC-POCV-2007-4420803 OMA POC-POCV-2007-0518804 OMA POC-POCV-2007-05578043 OMA POC-POCV-2007-05578043 OMA POC-POCV-2007-0657804 OMA POC-POCV-2007-07121801 OMA POC-POCV-2007-0732801 OMA POC-POCV-2007-0732801 OMA POC-POCV-2007-0733801 OMA POC-POCV-2007-0733801 OMA POC-POCV-2007-0734801 OMA POC-POCV-2007-0745802 OMA POC-POCV-2007-0745802 OMA POC-POCV-2007-0745802 OMA POC-POCV-2007-0745802 OMA POC-POCV-2007-0745802 OMA POC-POCV-2007-075803 OMA POC-POCV-2007-075803 OMA POC-POCV-2007-075803 OMA POC-POCV-2007-075803 OMA POC-POCV-2007-075802 OMA POC-POCV-2007-075803 OMA POC-POCV-2007-075802 OMA POC-POCV-2007-075809           22 Jun 2007         Inclusion of CRs: OMA POC-POCV-2007-075802 OMA POC-POCV-2007-075809            22 Jun 2007         Inclusion of CRs: OMA POC-POCV-2007-064603 OMA POC-POCV-2007-064603 OMA POC-POCV-2007-064603 OMA POC-POCV-2007-064603			
OMA-POC:POCV-2007-0290R04           OMA-POC:POCV-2007-0420R03           OMA-POC:POCV-2007-0431R04           OMA-POC:POCV-2007-051803           OMA-POC:POCV-2007-0557R02           OMA-POC:POCV-2007-0557R03           OMA-POC:POCV-2007-0551R01           OMA-POC:POCV-2007-0551R01           OMA-POC:POCV-2007-0551R01           OMA-POC:POCV-2007-0551R01           OMA-POC:POCV-2007-0651R01           OMA-POC:POCV-2007-0651R01           OMA-POC:POCV-2007-0651R01           OMA-POC:POCV-2007-0651R01           OMA-POC:POCV-2007-0651R01           OMA-POC:POCV-2007-0651R01           OMA-POC:POCV-2007-0651R01           OMA-POC:POCV-2007-0651R01           OMA-POC:POCV-2007-0651R01           OMA-POC:POCV-2007-0731R01			
OMA-POC-POCV-22007-0420R03           OMA-POC-POCV-22007-0451R04           OMA-POC-POCV-22007-05057R02           OMA-POC-POCV-22007-0555R03           OMA-POC-POCV-22007-0555R03           OMA-POC-POCV-22007-0557803           OMA-POC-POCV-22007-0557803           OMA-POC-POCV-22007-0557803           OMA-POC-POCV-22007-0557803           OMA-POC-POCV-22007-0657804           OMA-POC-POCV-22007-0737801           OMA-POC-POCV-22007-0732801           OMA-POC-POCV-22007-0732801           OMA-POC-POCV-22007-0737804           OMA-POC-POCV-22007-0741801           OMA-POC-POCV-22007-07474801           OMA-POC-POCV-22007-0747801           OMA-POC-POCV-22007-0747801           OMA-POC-POCV-22007-0747801           OMA-POC-POCV-22007-0747801           OMA-POC-POCV-22007-0747801           OMA-POC-POCV-22007-0747801           OMA-P	28 May 2007	All	
Image: Section of the sectio			OMA-POC-POCv2-2007-0290R04
31 May 2007         OMA-POC-POCV2-2007-0507802           OMA-POC-POCV2-2007-0557803         OMA-POC-POCV2-2007-0557803           OMA-POC-POCV2-2007-0557803         OMA-POC-POCV2-2007-0557803           OMA-POC-POCV2-2007-0557803         OMA-POC-POCV2-2007-0567804           OMA-POC-POCV2-2007-0657804         OMA-POC-POCV2-2007-0657804           OMA-POC-POCV2-2007-0657804         OMA-POC-POCV2-2007-0657804           OMA-POC-POCV2-2007-0657804         OMA-POC-POCV2-2007-0657804           OMA-POC-POCV2-2007-0657801         OMA-POC-POCV2-2007-0657801           OMA-POC-POCV2-2007-074801         OMA-POC-POCV2-2007-0732801           OMA-POC-POCV2-2007-0732801         OMA-POC-POCV2-2007-0732801           OMA-POC-POCV2-2007-0735801         OMA-POC-POCV2-2007-0735801           OMA-POC-POCV2-2007-073801         OMA-POC-POCV2-2007-073801           OMA-POC-POCV2-2007-0741801         OMA-POC-POCV2-2007-0741801           OMA-POC-POCV2-2007-0741801         OMA-POC-POCV2-2007-07580           OMA-POC-POCV2-2007-0795802         OMA-POC-POCV2-2007-0795802           OMA-POC-POCV2-2007-0797801         OMA-POC-POCV2-2007-0657802           OMA-POC-POCV2-2007-0657802         OMA-POC-POCV2-2007-0657802           OMA-POC-POCV2-2007-0657802         OMA-POC-POCV2-2007-0657802           OMA-POC-POCV2-2007-0657802         OMA-POC-POCV2-2007-0657802           OMA-POC-PO			OMA-POC-POCv2-2007-0420R03
31 May 2007         OMA-POC-POCV2-2007-0557802           OMA-POC-POCV2-2007-0557803         OMA-POC-POCV2-2007-0557803           OMA-POC-POCV2-2007-0561801         OMA-POC-POCV2-2007-0561801           OMA-POC-POCV2-2007-0567804         OMA-POC-POCV2-2007-0657804           OMA-POC-POCV2-2007-0657804         OMA-POC-POCV2-2007-0667801           OMA-POC-POCV2-2007-0667801         OMA-POC-POCV2-2007-0667801           OMA-POC-POCV2-2007-0667801         OMA-POC-POCV2-2007-0697801           OMA-POC-POCV2-2007-071801         OMA-POC-POCV2-2007-071801           OMA-POC-POCV2-2007-071801         OMA-POC-POCV2-2007-073801           OMA-POC-POCV2-2007-073801         OMA-POC-POCV2-2007-073801           OMA-POC-POCV2-2007-074800         OMA-POC-POCV2-2007-074800           OMA-POC-POCV2-2007-074800         OMA-POC-POCV2-2007-074800           OMA-POC-POCV2-2007-074800         OMA-POC-POCV2-2007-074800           OMA-POC-POCV2-2007-0758         OMA-POC-POCV2-2007-07580           OMA-POC-POCV2-2007-07580         OMA-POC-POCV2-2007-07580           OMA-POC-POCV2-2007-07580         OMA-POC-POCV2-2007-07580           OMA-POC-POCV2-2007-07580         OMA-POC-POCV2-2007-07580           OMA-POC-POCV2-2007-07580         OMA-POC-POCV2-2007-07580           OMA-POC-POCV2-2007-07580         OMA-POC-POCV2-2007-07580           OMA-POC-POCV2-2007-07580			OMA-POC-POCv2-2007-0431R04
31 May 2007         OMA-POC-POCV2-2007-0553R02           0MA-POC-POCV2-2007-0551R03         OMA-POC-POCV2-2007-0561R01           0MA-POC-POCV2-2007-0570R03         OMA-POC-POCV2-2007-0636R01           0MA-POC-POCV2-2007-0657R04         OMA-POC-POCV2-2007-0657R04           0MA-POC-POCV2-2007-0657R04         OMA-POC-POCV2-2007-0657R04           0MA-POC-POCV2-2007-0657R04         OMA-POC-POCV2-2007-0657R04           0MA-POC-POCV2-2007-0657R04         OMA-POC-POCV2-2007-0767R01           0MA-POC-POCV2-2007-073R01         OMA-POC-POCV2-2007-0738R01           0MA-POC-POCV2-2007-0732R01         OMA-POC-POCV2-2007-0733R01           0MA-POC-POCV2-2007-0738R01         OMA-POC-POCV2-2007-0738R01           0MA-POC-POCV2-2007-0738R01         OMA-POC-POCV2-2007-0738R01           0MA-POC-POCV2-2007-0738R01         OMA-POC-POCV2-2007-0738R01           0MA-POC-POCV2-2007-0748R01         OMA-POC-POCV2-2007-0748R02           0MA-POC-POCV2-2007-0748R02         OMA-POC-POCV2-2007-0747R01           0MA-POC-POCV2-2007-0747R01         OMA-POC-POCV2-2007-07478R02           0MA-POC-POCV2-2007-0747R01         OMA-POC-POCV2-2007-0758R02           0MA-POC-POCV2-2007-07478R03         OMA-POC-POCV2-2007-0678R02           0MA-POC-POCV2-2007-0678R02         OMA-POC-POCV2-2007-0678R03           0MA-POC-POCV2-2007-0678R03         OMA-POC-POCV2-2007-0678R03           0MA-			OMA-POC-POCv2-2007-0484R04
31 May 2007         OMA-POC-POCV2-2007-0559803           0MA-POC-POCV2-2007-0657804         OMA-POC-POCV2-2007-0657804           0MA-POC-POCV2-2007-0657804         OMA-POC-POCV2-2007-0657804           0MA-POC-POCV2-2007-0657804         OMA-POC-POCV2-2007-0657804           0MA-POC-POCV2-2007-0657804         OMA-POC-POCV2-2007-0657804           0MA-POC-POCV2-2007-0657801         OMA-POC-POCV2-2007-0657801           0MA-POC-POCV2-2007-0657801         OMA-POC-POCV2-2007-0657801           0MA-POC-POCV2-2007-0703         OMA-POC-POCV2-2007-073801           0MA-POC-POCV2-2007-073801         OMA-POC-POCV2-2007-073801           0MA-POC-POCV2-2007-073801         OMA-POC-POCV2-2007-074801           0MA-POC-POCV2-2007-0745802         OMA-POC-POCV2-2007-0745802           0MA-POC-POCV2-2007-0745801         OMA-POC-POCV2-2007-075801           0MA-POC-POCV2-2007-075801         OMA-POC-POCV2-2007-075802           0MA-POC-POCV2-2007-075802         OMA-POC-POCV2-2007-075802           0MA-POC-POCV2-2007-075802         OMA-POC-POCV2-2007-075802           0MA-POC-POCV2-2007-075802         OMA-POC-POCV2-2007-075802           0MA-POC-POCV2-2007-075802         OMA-POC-POCV2-2007-075802           0MA-POC-POCV2-2007-075802         OMA-POC-POCV2-2007-075802           0MA-POC-POCV2-2007-075802         OMA-POC-POCV2-2007-075802           0MA-POC-POCV2-2007-075802 <td></td> <td></td> <td>OMA-POC-POCv2-2007-0507R02</td>			OMA-POC-POCv2-2007-0507R02
Image: Section of the sectio			OMA-POC-POCv2-2007-0553R02
0MA-POC-POCV2-2007-057003           0MA-POC-POCV2-2007-0658001           0MA-POC-POCV2-2007-0658001           0MA-POC-POCV2-2007-0657044           0MA-POC-POCV2-2007-0657041           0MA-POC-POCV2-2007-0674001           0MA-POC-POCV2-2007-0674001           0MA-POC-POCV2-2007-0674001           0MA-POC-POCV2-2007-067801           0MA-POC-POCV2-2007-07074           0MA-POC-POCV2-2007-073201           0MA-POC-POCV2-2007-073201           0MA-POC-POCV2-2007-073801           0MA-POC-POCV2-2007-073801           0MA-POC-POCV2-2007-074801           0MA-POC-POCV2-2007-074801           0MA-POC-POCV2-2007-074801           0MA-POC-POCV2-2007-074801           0MA-POC-POCV2-2007-074801           0MA-POC-POCV2-2007-074801           0MA-POC-POCV2-2007-074801           0MA-POC-POCV2-2007-074801           0MA-POC-POCV2-2007-074801           0MA-POC-POCV2-2007-074802           0MA-POC-POCV2-2007-074803           0MA-POC-POCV2-2007-075802           0MA-POC-POCV2-2007-074803           0MA-POC-POCV2-2007-0637802           0MA-POC-POCV2-2007-0637802           0MA-POC-POCV2-2007-0637802           0MA-POC-POCV2-2007-0637804           0MA-POC-POCV2-2007-0637804           0MA-POC-POCV2-2007-0637804 </td <td></td> <td></td> <td>OMA-POC-POCv2-2007-0559R03</td>			OMA-POC-POCv2-2007-0559R03
0MA-POC-POCV2-2007-065R05           0MA-POC-POCV2-2007-065R04           0MA-POC-POCV2-2007-065R04           0MA-POC-POCV2-2007-065R01           0MA-POC-POCV2-2007-065R01           0MA-POC-POCV2-2007-065R01           0MA-POC-POCV2-2007-065R01           0MA-POC-POCV2-2007-065R01           0MA-POC-POCV2-2007-065R01           0MA-POC-POCV2-2007-071801           0MA-POC-POCV2-2007-0721R01           0MA-POC-POCV2-2007-073801           0MA-POC-POCV2-2007-0738           0MA-POC-POCV2-2007-073801           0MA-POC-POCV2-2007-074802           0MA-POC-POCV2-2007-074802           0MA-POC-POCV2-2007-074802           0MA-POC-POCV2-2007-074802           0MA-POC-POCV2-2007-074802           0MA-POC-POCV2-2007-074802           0MA-POC-POCV2-2007-074802           0MA-POC-POCV2-2007-074802           0MA-POC-POCV2-2007-07580           0MA-POC-POCV2-2007-075802           0MA-POC-POCV2-2007-0795802           0MA-POC-POCV2-2007-0795802           0MA-POC-POCV2-2007-079802           0MA-POC-POCV2-2007-079802           0MA-POC-POCV2-2007-037804           0MA-POC-POCV2-2007-037804           0MA-POC-POCV2-2007-037804           0MA-POC-POCV2-2007-037804           0MA-POC-POCV2-2007-037804 <td></td> <td></td> <td>OMA-POC-POCv2-2007-0561R01</td>			OMA-POC-POCv2-2007-0561R01
31 May 2007         OMA-POC-POCV2-2007-0653R01           0MA-POC-POCV2-2007-0653R02         OMA-POC-POCV2-2007-0694R01           0MA-POC-POCV2-2007-0694R01         OMA-POC-POCV2-2007-0695R01           0MA-POC-POCV2-2007-0798         OMA-POC-POCV2-2007-0792           0MA-POC-POCV2-2007-0721R01         OMA-POC-POCV2-2007-0738           0MA-POC-POCV2-2007-0738R01         OMA-POC-POCV2-2007-0738R01           0MA-POC-POCV2-2007-0738R01         OMA-POC-POCV2-2007-0741R01           0MA-POC-POCV2-2007-0741R01         OMA-POC-POCV2-2007-0741R01           0MA-POC-POCV2-2007-0748R01         OMA-POC-POCV2-2007-0748R01           0MA-POC-POCV2-2007-07478R01         OMA-POC-POCV2-2007-07478R01           0MA-POC-POCV2-2007-0778R02         OMA-POC-POCV2-2007-0792R01           0MA-POC-POCV2-2007-0792R01         OMA-POC-POCV2-2007-0792R01           0MA-POC-POCV2-2007-07378R02         OMA-POC-POCV2-2007-07378R02           0MA-POC-POCV2-2007-0737R02         OMA-POC-POCV2-2007-0678R02           0MA-POC-POCV2-2007-07378R04         OMA-POC-POCV2-2007-0378R04           0MA-POC-POCV2-2007-0378R04         OMA-POC-POCV2-2007-0378R04           0MA-POC-POCV2-2007-0378R04         OMA-POC-POCV2-2007-0578R04           0MA-POC-POCV2-2007-0578R04         OMA-POC-POCV2-2007-0578R04           0MA-POC-POCV2-2007-0578R04         OMA-POC-POCV2-2007-0578R04           0MA-POC-P			OMA-POC-POCv2-2007-0570R03
31 May 2007         OMA-POC-POCV2-2007-0657R04           31 May 2007         Inclusion of CRs:           31 May 2007         Inclusion of CRs: <td></td> <td></td> <td>OMA-POC-POCv2-2007-0615R05</td>			OMA-POC-POCv2-2007-0615R05
31 May 2007         OMA-POC-POCV2-2007-065802           31 May 2007         Inclusion of CRs:           31 May 2007         Inclusion of CRs:           32 Jun 2007         Inclusion of CRs:           0MA-POC-POCV2-2007-037801         OMA-POC-POCV2-2007-0731           0MA-POC-POCV2-2007-0735         OMA-POC-POCV2-2007-0735           0MA-POC-POCV2-2007-073801         OMA-POC-POCV2-2007-0735           0MA-POC-POCV2-2007-073801         OMA-POC-POCV2-2007-074802           0MA-POC-POCV2-2007-074802         OMA-POC-POCV2-2007-074802           0MA-POC-POCV2-2007-074802         OMA-POC-POCV2-2007-074802           0MA-POC-POCV2-2007-074802         OMA-POC-POCV2-2007-074802           0MA-POC-POCV2-2007-074802         OMA-POC-POCV2-2007-074802           0MA-POC-POCV2-2007-074802         OMA-POC-POCV2-2007-074802           0MA-POC-POCV2-2007-07580         OMA-POC-POCV2-2007-079804           0MA-POC-POCV2-2007-079802         OMA-POC-POCV2-2007-079804           0MA-POC-POCV2-2007-079804         OMA-POC-POCV2-2007-078803           0MA-POC-POCV2-2007-078804         OMA-POC-POCV2-2007-078804           0MA-POC-POCV2-2007-078804         OMA-POC-POCV2-2007-073804           0MA-POC-POCV2-2007-0678802         OMA-POC-POCV2-2007-073804           0MA-POC-POCV2-2007-0678802         OMA-POC-POCV2-2007-065803           0MA-POC-PO			OMA-POC-POCv2-2007-0636R01
31 May 2007         OMA-POC-POCv2-2007-0674R01           31 May 2007         Inclusion of CRs:           32 Jun 2007         Inclusion of CRs:           31 May 2007         Inclusion of CRs:           32 Jun 2007         Inclusion of CRs:           0MA-POC-POCv2-2007-0733R01         OMA-POC-POCv2-2007-0734           0MA-POC-POCv2-2007-0738R01         OMA-POC-POCv2-2007-0738R01           0MA-POC-POCv2-2007-0738R01         OMA-POC-POCv2-2007-0748R01           0MA-POC-POCv2-2007-0741R01         OMA-POC-POCv2-2007-0741R01           0MA-POC-POCv2-2007-0745R02         OMA-POC-POCv2-2007-0745R02           0MA-POC-POCv2-2007-0745R02         OMA-POC-POCv2-2007-0758           0MA-POC-POCv2-2007-0758         OMA-POC-POCv2-2007-0795R02           0MA-POC-POCv2-2007-0795R01         Editorial changes to resolve CONRR comments D416 and D821.           31 May 2007         Inclusion of CRs:           0MA-POC-POCv2-2007-0637R02         OMA-POC-POCv2-2007-0637R02           0MA-POC-POCv2-2007-0678R03         OMA-POC-POCv2-2007-0678R02           0MA-POC-POCv2-2007-0678R03         OMA-POC-POCv2-2007-0678R04           0MA-POC-POCv2-2007-0678R04         OMA-POC-POCv2-2007-0658R03           0MA-POC-POCv2-2007-0658R03         OMA-POC-POCv2-2007-0658R03           0MA-POC-POCv2-2007-0658R03         OMA-POC-POCv2-2007-0658R03			OMA-POC-POCv2-2007-0657R04
31 May 2007         OMA-POC-POCv2-2007-0694R01           31 May 2007         Inclusion of CRs:           31 May 2007         Inclusion of CRs:           32 Jun 2007         Inclusion of CRs:           0MA-POC-POCv2-2007-0133R01         OMA-POC-POCv2-2007-0735           0MA-POC-POCv2-2007-0735         OMA-POC-POCv2-2007-0735           0MA-POC-POCv2-2007-0738R01         OMA-POC-POCv2-2007-0738R01           0MA-POC-POCv2-2007-0741R01         OMA-POC-POCv2-2007-0748R01           0MA-POC-POCv2-2007-0748R01         OMA-POC-POCv2-2007-0748R02           0MA-POC-POCv2-2007-0758         OMA-POC-POCv2-2007-0758           0MA-POC-POCv2-2007-0758         OMA-POC-POCv2-2007-0792R01           0MA-POC-POCv2-2007-0798R02         OMA-POC-POCv2-2007-0798R02           0MA-POC-POCv2-2007-07978R04         OMA-POC-POCv2-2007-07978R04           0MA-POC-POCv2-2007-0378R04         OMA-POC-POCv2-2007-0378R04           0MA-POC-POCv2-2007-0378R04         OMA-POC-POCv2-2007-0378R04           0MA-POC-POCv2-2007-0378R04         OMA-POC-POCv2-2007-0378R04           0MA-POC-POCv2-2007-0528R03         OMA-POC-POCv2-2007-0528R03           0MA-POC-POCv2-2007-0538R04         OMA-POC-POCv2-2007-0538R04           0MA-POC-POCv2-2007-0538R04         OMA-POC-POCv2-2007-0538R04           0MA-POC-POCv2-2007-0538R04         OMA-POC-POCv2-2007-05058R03 <t< td=""><td></td><td></td><td>OMA-POC-POCv2-2007-0663R02</td></t<>			OMA-POC-POCv2-2007-0663R02
22 Jun 2007         OMA-POC-POCv2-2007-0695R01           31 May 2007         Inclusion of CRs:           22 Jun 2007         Inclusion of CRs:           0MA-POC-POCv2-2007-0738R01         OMA-POC-POCv2-2007-0738           0MA-POC-POCv2-2007-0738R01         OMA-POC-POCv2-2007-0738           0MA-POC-POCv2-2007-0738R01         OMA-POC-POCv2-2007-0738           0MA-POC-POCv2-2007-0738R01         OMA-POC-POCv2-2007-0748           0MA-POC-POCv2-2007-0748R01         OMA-POC-POCv2-2007-0748R01           0MA-POC-POCv2-2007-0748R01         OMA-POC-POCv2-2007-0748R01           0MA-POC-POCv2-2007-0748R01         OMA-POC-POCv2-2007-0748R02           0MA-POC-POCv2-2007-0758         OMA-POC-POCv2-2007-0792R01           0MA-POC-POCv2-2007-0792R01         OMA-POC-POCv2-2007-0798R02           0MA-POC-POCv2-2007-0798R02         OMA-POC-POCv2-2007-0798R02           0MA-POC-POCv2-2007-07978R04         OMA-POC-POCv2-2007-0788R03           0MA-POC-POCv2-2007-0678R02         OMA-POC-POCv2-2007-0678R02           0MA-POC-POCv2-2007-0678R03         OMA-POC-POCv2-2007-0788R03           0MA-POC-POCv2-2007-0678R03         OMA-POC-POCv2-2007-0658R03           0MA-POC-POCv2-2007-0658R03         OMA-POC-POCv2-2007-0658R03           0MA-POC-POCv2-2007-0658R03         OMA-POC-POCv2-2007-0658R03			OMA-POC-POCv2-2007-0674R01
0MA-POC-POCv2-2007-0700           0MA-POC-POCv2-2007-0721R01           0MA-POC-POCv2-2007-0732R01           0MA-POC-POCv2-2007-0732R01           0MA-POC-POCv2-2007-0734           0MA-POC-POCv2-2007-0734           0MA-POC-POCv2-2007-0738R01           0MA-POC-POCv2-2007-0741R01           0MA-POC-POCv2-2007-0741R01           0MA-POC-POCv2-2007-0741R01           0MA-POC-POCv2-2007-0748R01           0MA-POC-POCv2-2007-0748R02           0MA-POC-POCv2-2007-0747R01           0MA-POC-POCv2-2007-0747R01           0MA-POC-POCv2-2007-0792R01           0MA-POC-POCv2-2007-0792R01           0MA-POC-POCv2-2007-0792R01           0MA-POC-POCv2-2007-0792R01           0MA-POC-POCv2-2007-0792R01           0MA-POC-POCv2-2007-0792R01           0MA-POC-POCv2-2007-0792R01           0MA-POC-POCv2-2007-0792R01           0MA-POC-POCv2-2007-0737804           0MA-POC-POCv2-2007-0737804           0MA-POC-POCv2-2007-0637R02           0MA-POC-POCv2-2007-0784R03           0MA-POC-POCv2-2007-0737804           0MA-POC-POCv2-2007-0737804           0MA-POC-POCv2-2007-0737804           0MA-POC-POCv2-2007-0737804           0MA-POC-POCv2-2007-0737804           0MA-POC-POCv2-2007-0737804           0MA-POC-POCv2-20			OMA-POC-POCv2-2007-0694R01
0MA-POC-POCV2-2007-0721R01           0MA-POC-POCV2-2007-0739           0MA-POC-POCV2-2007-0732R01           0MA-POC-POCV2-2007-0735           0MA-POC-POCV2-2007-0735           0MA-POC-POCV2-2007-0738R01           0MA-POC-POCV2-2007-0738R01           0MA-POC-POCV2-2007-0748R01           0MA-POC-POCV2-2007-0748R01           0MA-POC-POCV2-2007-0748R01           0MA-POC-POCV2-2007-0745R02           0MA-POC-POCV2-2007-0745R02           0MA-POC-POCV2-2007-0745R02           0MA-POC-POCV2-2007-0745R02           0MA-POC-POCV2-2007-0758           0MA-POC-POCV2-2007-063802           0MA-POC-POCV2-2007-063802           0MA-POC-POCV2-2007-063802           0MA-POC-POCV2-2007-073804           0MA-POC-POCV2-2007-053803			OMA-POC-POCv2-2007-0695R01
Image: Section of Control of Contrecon of Contrecon of Control of Control of Control of Control of			OMA-POC-POCv2-2007-0700
31 May 2007         Inclusion of CRs: OMA-POC-POCv2-2007-0738R01           31 May 2007         Inclusion of CRs: OMA-POC-POCv2-2007-0738R01           22 Jun 2007         Inclusion of CRs: OMA-POC-POCv2-2007-0738R01           0MA-POC-POCv2-2007-0748R03         OMA-POC-POCv2-2007-0748R01           0MA-POC-POCv2-2007-0748R01         OMA-POC-POCv2-2007-0748R01           0MA-POC-POCv2-2007-0748R01         OMA-POC-POCv2-2007-0748R03           0MA-POC-POCv2-2007-0758         OMA-POC-POCv2-2007-0795R02           0MA-POC-POCv2-2007-0795R02         OMA-POC-POCv2-2007-0795R02           0MA-POC-POCv2-2007-0795R02         OMA-POC-POCv2-2007-07978R01           Editorial changes to resolve CONRR comments D416 and D821.         Inclusion of CRs:           0MA-POC-POCv2-2007-0678R02         OMA-POC-POCv2-2007-0678R02           0MA-POC-POCv2-2007-0678R02         OMA-POC-POCv2-2007-0678R02           0MA-POC-POCv2-2007-0658R03         OMA-POC-POCv2-2007-0658R03           0MA-POC-POCv2-2007-0658R03         OMA-POC-POCv2-2007-0528R04           0MA-POC-POCv2-2007-0658R03         OMA-POC-POCv2-2007-0658R03           0MA-POC-POCv2-2007-0658R03         OMA-POC-POCv2-2007-0658R03           0MA-POC-POCv2-2007-0658R03         OMA-POC-POCv2-2007-0658R03           0MA-POC-POCv2-2007-0658R03         OMA-POC-POCv2-2007-0658R03			OMA-POC-POCv2-2007-0721R01
22 Jun 2007         Inclusion of CRs: OMA-POC-POCv2-2007-0738R01           31 May 2007         Inclusion of CRs: OMA-POC-POCv2-2007-0748R03           22 Jun 2007         Inclusion of CRs: OMA-POC-POCv2-2007-0738R04           0MA-POC-POCv2-2007-0738R04         OMA-POC-POCv2-2007-0738           0MA-POC-POCv2-2007-0746         OMA-POC-POCv2-2007-0747           0MA-POC-POCv2-2007-0747         OMA-POC-POCv2-2007-0747           0MA-POC-POCv2-2007-0747         OMA-POC-POCv2-2007-0747           0MA-POC-POCv2-2007-0758         OMA-POC-POCv2-2007-0758           0MA-POC-POCv2-2007-0795802         OMA-POC-POCv2-2007-0795802           0MA-POC-POCv2-2007-0795802         OMA-POC-POCv2-2007-0797804           0MA-POC-POCv2-2007-0737804         OMA-POC-POCv2-2007-0678802           0MA-POC-POCv2-2007-0678802         OMA-POC-POCv2-2007-0678802           0MA-POC-POCv2-2007-0678802         OMA-POC-POCv2-2007-0678802           0MA-POC-POCv2-2007-0678803         OMA-POC-POCv2-2007-0678804           0MA-POC-POCv2-2007-065803         OMA-POC-POCv2-2007-0655803           0MA-POC-POCv2-2007-0655803         OMA-POC-POCv2-2007-0655803			OMA-POC-POCv2-2007-0729
21         OMA-POC-POCV2-2007-0735           OMA-POC-POCV2-2007-0738R01         OMA-POC-POCV2-2007-0738R01           OMA-POC-POCV2-2007-0741R01         OMA-POC-POCV2-2007-0748R02           OMA-POC-POCV2-2007-0745R02         OMA-POC-POCV2-2007-0745R02           OMA-POC-POCV2-2007-0747R01         OMA-POC-POCV2-2007-0758           OMA-POC-POCV2-2007-0758         OMA-POC-POCV2-2007-0758R02           OMA-POC-POCV2-2007-0792R01         OMA-POC-POCV2-2007-0796R01           Editorial changes to resolve CONRR comments D416 and D821.         Inclusion of CRs:           OMA-POC-POCV2-2007-0379R04         OMA-POC-POCV2-2007-0637R02           OMA-POC-POCV2-2007-0637R02         OMA-POC-POCV2-2007-0637R02           OMA-POC-POCV2-2007-0637R02         OMA-POC-POCV2-2007-0784R03           OMA-POC-POCV2-2007-0788R02         OMA-POC-POCV2-2007-0787804           OMA-POC-POCV2-2007-07378R04         OMA-POC-POCV2-2007-0637802           OMA-POC-POCV2-2007-0658R03         OMA-POC-POCV2-2007-0658R04           OMA-POC-POCV2-2007-06378R04         OMA-POC-POCV2-2007-0658R03           OMA-POC-POCV2-2007-0658R03         OMA-POC-POCV2-2007-0658R03           OMA-POC-POCV2-2007-0658R03         OMA-POC-POCV2-2007-0658R04           OMA-POC-POCV2-2007-0658R03         OMA-POC-POCV2-2007-0658R03           OMA-POC-POCV2-2007-0658R03         OMA-POC-POCV2-2007-0658R03 <t< td=""><td></td><td></td><td>OMA-POC-POCv2-2007-0732R01</td></t<>			OMA-POC-POCv2-2007-0732R01
22 Jun 2007         Inclusion of CRs:           0MA-POC-POCV2-2007-0735         OMA-POC-POCV2-2007-0738R01           0MA-POC-POCV2-2007-0748R01         OMA-POC-POCV2-2007-0748R01           0MA-POC-POCV2-2007-0745R02         OMA-POC-POCV2-2007-0745R02           0MA-POC-POCV2-2007-0747R01         OMA-POC-POCV2-2007-0758           0MA-POC-POCV2-2007-0758         OMA-POC-POCV2-2007-0758           0MA-POC-POCV2-2007-0792R01         OMA-POC-POCV2-2007-0792R01           0MA-POC-POCV2-2007-0795R02         OMA-POC-POCV2-2007-0796R01           Editorial changes to resolve CONRR comments D416 and D821.         Inclusion of CRs:           0MA-POC-POCV2-2007-0637802         OMA-POC-POCV2-2007-0637802           0MA-POC-POCV2-2007-0784R03         OMA-POC-POCV2-2007-0784R03           0MA-POC-POCV2-2007-0784R03         OMA-POC-POCV2-2007-083804           0MA-POC-POCV2-2007-0637804         OMA-POC-POCV2-2007-083804           0MA-POC-POCV2-2007-0737804         OMA-POC-POCV2-2007-0637802           0MA-POC-POCV2-2007-0637804         OMA-POC-POCV2-2007-0637804           0MA-POC-POCV2-2007-0637804         OMA-POC-POCV2-2007-065803           0MA-POC-POCV2-2007-065803         OMA-POC-POCV2-2007-065804           0MA-POC-POCV2-2007-065803         OMA-POC-POCV2-2007-065803           0MA-POC-POCV2-2007-065803         OMA-POC-POCV2-2007-0658803           0MA-POC-POC			OMA-POC-POCv2-2007-0734
22 Jun 2007         Inclusion of CRs:           0MA-POC-POCv2-2007-0738R01         OMA-POC-POCv2-2007-0748R01           0MA-POC-POCv2-2007-0748R01         OMA-POC-POCv2-2007-0748R01           0MA-POC-POCv2-2007-0748R02         OMA-POC-POCv2-2007-0746           0MA-POC-POCv2-2007-0748R01         OMA-POC-POCv2-2007-0746           0MA-POC-POCv2-2007-0758         OMA-POC-POCv2-2007-0758           0MA-POC-POCv2-2007-0758R02         OMA-POC-POCv2-2007-0795R02           0MA-POC-POCv2-2007-0795R02         OMA-POC-POCv2-2007-0795R02           0MA-POC-POCv2-2007-0796R01         Editorial changes to resolve CONRR comments D416 and D821.           31 May 2007         Inclusion of CRs:           0MA-POC-POCv2-2007-0637R02         OMA-POC-POCv2-2007-0637R02           0MA-POC-POCv2-2007-0637R02         OMA-POC-POCv2-2007-0637802           0MA-POC-POCv2-2007-0648R03         OMA-POC-POCv2-2007-053804           0MA-POC-POCv2-2007-05819         Inclusion of CRs:           22 Jun 2007         Inclusion of CRs:           0MA-POC-POCv2-2007-053804         OMA-POC-POCv2-2007-053804           0MA-POC-POCv2-2007-0658803         OMA-POC-POCv2-2007-0558803           0MA-POC-POCv2-2007-0658803         OMA-POC-POCv2-2007-0658803           0MA-POC-POCv2-2007-0658803         OMA-POC-POCv2-2007-0658803           0MA-POC-POCv2-2007-0658803         OMA-POC-POCv			OMA-POC-POCv2-2007-0735
22 Jun 2007         Inclusion of CRs:           22 Jun 2007         Inclusion of CRs:           0MA-POC-POCv2-2007-073801         OMA-POC-POCv2-2007-0747801           0MA-POC-POCv2-2007-0747801         OMA-POC-POCv2-2007-0747801           0MA-POC-POCv2-2007-0747801         OMA-POC-POCv2-2007-0747801           0MA-POC-POCv2-2007-0758         OMA-POC-POCv2-2007-0758           0MA-POC-POCv2-2007-0792801         OMA-POC-POCv2-2007-0792801           0MA-POC-POCv2-2007-0797802         OMA-POC-POCv2-2007-0797801           0MA-POC-POCv2-2007-0797801         OMA-POC-POCv2-2007-0379804           0MA-POC-POCv2-2007-0637802         OMA-POC-POCv2-2007-0637802           0MA-POC-POCv2-2007-0637802         OMA-POC-POCv2-2007-073804           0MA-POC-POCv2-2007-073801         OMA-POC-POCv2-2007-0758802           0MA-POC-POCv2-2007-0637802         OMA-POC-POCv2-2007-0637802           0MA-POC-POCv2-2007-0637802         OMA-POC-POCv2-2007-063803           0MA-POC-POCv2-2007-063803         OMA-POC-POCv2-2007-053804           0MA-POC-POCv2-2007-055803         OMA-POC-POCv2-2007-055803           0MA-POC-POCv2-2007-0646803         OMA-POC-POCv2-2007-065803           0MA-POC-POCv2-2007-0679802         OMA-POC-POCv2-2007-0679802			
22 Jun 2007         Inclusion of CRs:           0MA-POC-POCv2-2007-0748R03           0MA-POC-POCv2-2007-0745R02           0MA-POC-POCv2-2007-0745R02           0MA-POC-POCv2-2007-0746           0MA-POC-POCv2-2007-0748           0MA-POC-POCv2-2007-0748           0MA-POC-POCv2-2007-0758           0MA-POC-POCv2-2007-0792R01           0MA-POC-POCv2-2007-0795R02           0MA-POC-POCv2-2007-0795R02           0MA-POC-POCv2-2007-07978R01           Editorial changes to resolve CONRR comments D416 and D821.           31 May 2007           Inclusion of CRs:           0MA-POC-POCv2-2007-0637802           0MA-POC-POCv2-2007-0637802           0MA-POC-POCv2-2007-0784R03           0MA-POC-POCv2-2007-0784R03           0MA-POC-POCv2-2007-0784R03           0MA-POC-POCv2-2007-0737804           0MA-POC-POCv2-2007-053801           0MA-POC-POCv2-2007-0537804           0MA-POC-POCv2-2007-055803           0MA-POC-POCv2-2007-0655803           0MA-POC-POCv2-2007-0679802           0MA-POC-POCv2-2007-0657803           0MA-POC-POCv2-2007-0657803           0MA-POC-POCv2-2007-0657803           0MA-POC-POCv2-2007-0679802           0MA-POC-POCv2-2007-0679802			
22 Jun 2007         Inclusion of CRs: OMA-POC-POCv2-2007-0745R02           22 Jun 2007         Inclusion of CRs: OMA-POC-POCv2-2007-0738R02           22 Jun 2007         Inclusion of CRs: OMA-POC-POCv2-2007-0738R02           20 MA-POC-POCv2-2007-0379R04         OMA-POC-POCv2-2007-0379R04           00MA-POC-POCv2-2007-0379R04         OMA-POC-POCv2-2007-0379R04           00MA-POC-POCv2-2007-0378R02         OMA-POC-POCv2-2007-0379R04           00MA-POC-POCv2-2007-0378R02         OMA-POC-POCv2-2007-0378R02           00MA-POC-POCv2-2007-0378R04         OMA-POC-POCv2-2007-0133R01           00MA-POC-POCv2-2007-055R03         OMA-POC-POCv2-2007-055R03           00MA-POC-POCv2-2007-055R03         OMA-POC-POCv2-2007-055R03			
0MA-POC-POCv2-2007-0745R02           0MA-POC-POCv2-2007-0746           0MA-POC-POCv2-2007-0746           0MA-POC-POCv2-2007-074R01           0MA-POC-POCv2-2007-0758           0MA-POC-POCv2-2007-0762R03           0MA-POC-POCv2-2007-0792R01           0MA-POC-POCv2-2007-0795R02           0MA-POC-POCv2-2007-0796R01           Editorial changes to resolve CONRR comments D416 and D821.           31 May 2007         Inclusion of CRs:           0MA-POC-POCv2-2007-0379R04           0MA-POC-POCv2-2007-0637R02           0MA-POC-POCv2-2007-0637R02           0MA-POC-POCv2-2007-0784R03           0MA-POC-POCv2-2007-0784R03           0MA-POC-POCv2-2007-0738R04           0MA-POC-POCv2-2007-0133R01           0MA-POC-POCv2-2007-055R03           0MA-POC-POCv2-2007-055R03           0MA-POC-POCv2-2007-065R03           0MA-POC-POCv2-2007-065R03			
0MA-POC-POCv2-2007-0746           0MA-POC-POCv2-2007-0747R01           0MA-POC-POCv2-2007-0758           0MA-POC-POCv2-2007-0758           0MA-POC-POCv2-2007-0792R01           0MA-POC-POCv2-2007-0792R01           0MA-POC-POCv2-2007-0795R02           0MA-POC-POCv2-2007-0795R02           0MA-POC-POCv2-2007-0796R01           Editorial changes to resolve CONRR comments D416 and D821.           31 May 2007           Inclusion of CRs:           0MA-POC-POCv2-2007-0379R04           0MA-POC-POCv2-2007-0378R04           0MA-POC-POCv2-2007-0637R02           0MA-POC-POCv2-2007-0637R02           0MA-POC-POCv2-2007-0784R03           0MA-POC-POCv2-2007-0784R03           0MA-POC-POCv2-2007-0133R01           0MA-POC-POCv2-2007-0378R04           0MA-POC-POCv2-2007-055R03           0MA-POC-POCv2-2007-055R03           0MA-POC-POCv2-2007-065R03           0MA-POC-POCv2-2007-065R03           0MA-POC-POCv2-2007-065R03           0MA-POC-POCv2-2007-065R03           0MA-POC-POCv2-2007-0733R01			
OMA-POC-POCv2-2007-0747R01           OMA-POC-POCv2-2007-0758           OMA-POC-POCv2-2007-0762R03           OMA-POC-POCv2-2007-0792R01           OMA-POC-POCv2-2007-0795R02           OMA-POC-POCv2-2007-0796R01           Editorial changes to resolve CONRR comments D416 and D821.           31 May 2007         Inclusion of CRs:           OMA-POC-POCv2-2007-0379R04           OMA-POC-POCv2-2007-0379R04           OMA-POC-POCv2-2007-0637R02           OMA-POC-POCv2-2007-0637R02           OMA-POC-POCv2-2007-0784R03           OMA-POC-POCv2-2007-0784R03           OMA-POC-POCv2-2007-0784R03           OMA-POC-POCv2-2007-0133R01           OMA-POC-POCv2-2007-0378R04           OMA-POC-POCv2-2007-0529R04           OMA-POC-POCv2-2007-0657R03           OMA-POC-POCv2-2007-07			
0MA-POC-POCv2-2007-0758           0MA-POC-POCv2-2007-0762R03           0MA-POC-POCv2-2007-0792R01           0MA-POC-POCv2-2007-0795R02           0MA-POC-POCv2-2007-0796R01           Editorial changes to resolve CONRR comments D416 and D821.           31 May 2007         Inclusion of CRs:           0MA-POC-POCv2-2007-0379R04           0MA-POC-POCv2-2007-0379R04           0MA-POC-POCv2-2007-0637R02           0MA-POC-POCv2-2007-0637R02           0MA-POC-POCv2-2007-0784R03           0MA-POC-POCv2-2007-0133R01           0MA-POC-POCv2-2007-0133R01           0MA-POC-POCv2-2007-0558R03           0MA-POC-POCv2-2007-0655R03           0MA-POC-POCv2-2007-0655R03           0MA-POC-POCv2-2007-0655R03           0MA-POC-POCv2-2007-0655R03           0MA-POC-POCv2-2007-0655R03           0MA-POC-POCv2-2007-0733R01			
OMA-POC-POCv2-2007-0762R03           OMA-POC-POCv2-2007-0792R01           OMA-POC-POCv2-2007-0795R02           OMA-POC-POCv2-2007-0796R01           Editorial changes to resolve CONRR comments D416 and D821.           31 May 2007         Inclusion of CRs:           OMA-POC-POCv2-2007-0379R04           OMA-POC-POCv2-2007-0379R04           OMA-POC-POCv2-2007-0637R02           OMA-POC-POCv2-2007-0637R02           OMA-POC-POCv2-2007-0637R02           OMA-POC-POCv2-2007-0784R03           OMA-POC-POCv2-2007-0784R03           OMA-POC-POCv2-2007-0784R03           OMA-POC-POCv2-2007-0784R03           OMA-POC-POCv2-2007-0133R01           OMA-POC-POCv2-2007-0529R04           OMA-POC-POCv2-2007-0646R03           OMA-POC-POCv2-2007-0655R03           OMA-POC-POCv2-2007-0655R03           OMA-POC-POCv2-2007-0733R01			
OMA-POC-POCv2-2007-0792R01           OMA-POC-POCv2-2007-0795R02           OMA-POC-POCv2-2007-0796R01           Editorial changes to resolve CONRR comments D416 and D821.           31 May 2007         Inclusion of CRs:           OMA-POC-POCv2-2007-0379R04           OMA-POC-POCv2-2007-0441R05           OMA-POC-POCv2-2007-0637R02           OMA-POC-POCv2-2007-0678R02           OMA-POC-POCv2-2007-078R03           OMA-POC-POCv2-2007-0784R03           OMA-POC-POCv2-2007-07819           22 Jun 2007         Inclusion of CRs:           OMA-POC-POCv2-2007-0378R04           OMA-POC-POCv2-2007-0378R04           OMA-POC-POCv2-2007-0529R04           OMA-POC-POCv2-2007-0655R03           OMA-POC-POCv2-2007-0655R03           OMA-POC-POCv2-2007-0679R02           OMA-POC-POCv2-2007-0733R01			
OMA-POC-POCv2-2007-0795R02           OMA-POC-POCv2-2007-0796R01           Editorial changes to resolve CONRR comments D416 and D821.           31 May 2007         Inclusion of CRs:           OMA-POC-POCv2-2007-0379R04           OMA-POC-POCv2-2007-0637R02           OMA-POC-POCv2-2007-0637R02           OMA-POC-POCv2-2007-0637R02           OMA-POC-POCv2-2007-0678R02           OMA-POC-POCv2-2007-0784R03           OMA-POC-POCv2-2007-0819           22 Jun 2007         Inclusion of CRs:           OMA-POC-POCv2-2007-0133R01           OMA-POC-POCv2-2007-0529R04           OMA-POC-POCv2-2007-0552R03           OMA-POC-POCv2-2007-0655R03           OMA-POC-POCv2-2007-0655R03           OMA-POC-POCv2-2007-0655R03           OMA-POC-POCv2-2007-0733R01			
OMA-POC-POCv2-2007-0796R01           Editorial changes to resolve CONRR comments D416 and D821.           31 May 2007         Inclusion of CRs:           OMA-POC-POCv2-2007-0379R04           OMA-POC-POCv2-2007-0379R04           OMA-POC-POCv2-2007-041R05           OMA-POC-POCv2-2007-063R02           OMA-POC-POCv2-2007-063R02           OMA-POC-POCv2-2007-0678R02           OMA-POC-POCv2-2007-0784R03           OMA-POC-POCv2-2007-0819           22 Jun 2007         Inclusion of CRs:           OMA-POC-POCv2-2007-0378R04           OMA-POC-POCv2-2007-0529R04           OMA-POC-POCv2-2007-055R03           OMA-POC-POCv2-2007-0655R03           OMA-POC-POCv2-2007-0657R03           OMA-POC-POCv2-2007-0679R02           OMA-POC-POCv2-2007-0733R01			
Editorial changes to resolve CONRR comments D416 and D821.           31 May 2007         Inclusion of CRs:           OMA-POC-POCv2-2007-0379R04         OMA-POC-POCv2-2007-0441R05           OMA-POC-POCv2-2007-0637R02         OMA-POC-POCv2-2007-0678R02           OMA-POC-POCv2-2007-0784R03         OMA-POC-POCv2-2007-0784R03           OMA-POC-POCv2-2007-0784R03         OMA-POC-POCv2-2007-0784R03           OMA-POC-POCv2-2007-0784R03         OMA-POC-POCv2-2007-0784R03           OMA-POC-POCv2-2007-0784R04         OMA-POC-POCv2-2007-053R01           OMA-POC-POCv2-2007-0529R04         OMA-POC-POCv2-2007-055R03           OMA-POC-POCv2-2007-0655R03         OMA-POC-POCv2-2007-0655R03           OMA-POC-POCv2-2007-0657R03         OMA-POC-POCv2-2007-0679R02           OMA-POC-POCv2-2007-0657R03         OMA-POC-POCv2-2007-0733R01			
31 May 2007       Inclusion of CRs:         OMA-POC-POCv2-2007-0379R04       OMA-POC-POCv2-2007-0441R05         OMA-POC-POCv2-2007-0637R02       OMA-POC-POCv2-2007-0678R02         OMA-POC-POCv2-2007-0784R03       OMA-POC-POCv2-2007-0784R03         OMA-POC-POCv2-2007-0819       Inclusion of CRs:         OMA-POC-POCv2-2007-0133R01       OMA-POC-POCv2-2007-0133R01         OMA-POC-POCv2-2007-0529R04       OMA-POC-POCv2-2007-0529R04         OMA-POC-POCv2-2007-0655R03       OMA-POC-POCv2-2007-0655R03         OMA-POC-POCv2-2007-0657R03       OMA-POC-POCv2-2007-0679R02			
OMA-POC-POCv2-2007-0379R04         OMA-POC-POCv2-2007-0441R05         OMA-POC-POCv2-2007-0637R02         OMA-POC-POCv2-2007-0678R02         OMA-POC-POCv2-2007-0784R03         OMA-POC-POCv2-2007-0784R03         OMA-POC-POCv2-2007-0819         22 Jun 2007         Inclusion of CRs:         OMA-POC-POCv2-2007-0133R01         OMA-POC-POCv2-2007-0529R04         OMA-POC-POCv2-2007-0655R03         OMA-POC-POCv2-2007-0655R03         OMA-POC-POCv2-2007-0679R02         OMA-POC-POCv2-2007-0733R01	31 May 2007		
OMA-POC-POCv2-2007-0441R05           OMA-POC-POCv2-2007-0637R02           OMA-POC-POCv2-2007-0678R02           OMA-POC-POCv2-2007-0784R03           OMA-POC-POCv2-2007-0784R03           OMA-POC-POCv2-2007-0819           22 Jun 2007           Inclusion of CRs:           OMA-POC-POCv2-2007-0133R01           OMA-POC-POCv2-2007-0529R04           OMA-POC-POCv2-2007-055R03           OMA-POC-POCv2-2007-0655R03           OMA-POC-POCv2-2007-0679R02           OMA-POC-POCv2-2007-0733R01	51 Way 2007		
OMA-POC-POCv2-2007-0637R02           OMA-POC-POCv2-2007-0678R02           OMA-POC-POCv2-2007-0784R03           OMA-POC-POCv2-2007-0784R03           OMA-POC-POCv2-2007-0819           22 Jun 2007           Inclusion of CRs:           OMA-POC-POCv2-2007-0133R01           OMA-POC-POCv2-2007-0378R04           OMA-POC-POCv2-2007-0529R04           OMA-POC-POCv2-2007-0646R03           OMA-POC-POCv2-2007-0655R03           OMA-POC-POCv2-2007-0679R02           OMA-POC-POCv2-2007-0733R01			
OMA-POC-POCv2-2007-0678R02           OMA-POC-POCv2-2007-0784R03           OMA-POC-POCv2-2007-0784R03           OMA-POC-POCv2-2007-0819           22 Jun 2007           Inclusion of CRs:           OMA-POC-POCv2-2007-0133R01           OMA-POC-POCv2-2007-0378R04           OMA-POC-POCv2-2007-0529R04           OMA-POC-POCv2-2007-0646R03           OMA-POC-POCv2-2007-0655R03           OMA-POC-POCv2-2007-0679R02           OMA-POC-POCv2-2007-0733R01			
22 Jun 2007         Inclusion of CRs:           0MA-POC-POCv2-2007-0133R01           0MA-POC-POCv2-2007-0133R01           0MA-POC-POCv2-2007-0133R01           0MA-POC-POCv2-2007-0529R04           0MA-POC-POCv2-2007-0646R03           0MA-POC-POCv2-2007-0655R03           0MA-POC-POCv2-2007-0679R02           0MA-POC-POCv2-2007-0733R01			
OMA-POC-POCv2-2007-0819           22 Jun 2007         Inclusion of CRs:           OMA-POC-POCv2-2007-0133R01         OMA-POC-POCv2-2007-0133R01           OMA-POC-POCv2-2007-0378R04         OMA-POC-POCv2-2007-0529R04           OMA-POC-POCv2-2007-0646R03         OMA-POC-POCv2-2007-0655R03           OMA-POC-POCv2-2007-0655R03         OMA-POC-POCv2-2007-0679R02           OMA-POC-POCv2-2007-0733R01         OMA-POC-POCv2-2007-0733R01			
22 Jun 2007       Inclusion of CRs:         OMA-POC-POCv2-2007-0133R01         OMA-POC-POCv2-2007-0378R04         OMA-POC-POCv2-2007-0529R04         OMA-POC-POCv2-2007-0646R03         OMA-POC-POCv2-2007-0655R03         OMA-POC-POCv2-2007-0679R02         OMA-POC-POCv2-2007-0679R02			
OMA-POC-POCv2-2007-0133R01 OMA-POC-POCv2-2007-0378R04 OMA-POC-POCv2-2007-0529R04 OMA-POC-POCv2-2007-0646R03 OMA-POC-POCv2-2007-0655R03 OMA-POC-POCv2-2007-0679R02 OMA-POC-POCv2-2007-0733R01	22 Jun 2007		
OMA-POC-POCv2-2007-0378R04         OMA-POC-POCv2-2007-0529R04         OMA-POC-POCv2-2007-0646R03         OMA-POC-POCv2-2007-0655R03         OMA-POC-POCv2-2007-0679R02         OMA-POC-POCv2-2007-0733R01	22 Jun 2007		
OMA-POC-POCv2-2007-0529R04 OMA-POC-POCv2-2007-0646R03 OMA-POC-POCv2-2007-0655R03 OMA-POC-POCv2-2007-0679R02 OMA-POC-POCv2-2007-0733R01			
OMA-POC-POCv2-2007-0646R03 OMA-POC-POCv2-2007-0655R03 OMA-POC-POCv2-2007-0679R02 OMA-POC-POCv2-2007-0733R01			
OMA-POC-POCv2-2007-0655R03 OMA-POC-POCv2-2007-0679R02 OMA-POC-POCv2-2007-0733R01			
OMA-POC-POCv2-2007-0679R02 OMA-POC-POCv2-2007-0733R01			
OMA-POC-POCv2-2007-0733R01			
OMA-POC-POCv2-2007-0748R03			
011110010012 2007-070005			OMA-POC-POCv2-2007-0748R03

		OMA-POC-POCv2-2007-0760R02
		OMA-POC-POCv2-2007-0786R03
		OMA-POC-POCv2-2007-0809R02
		OMA-POC-POCv2-2007-0823
		OMA-POC-POCv2-2007-0824R02
		OMA-POC-POCv2-2007-0825
		OMA-POC-POCv2-2007-0826
		OMA-POC-POCv2-2007-0827
		OMA-POC-POCv2-2007-0834R01
		OMA-POC-POCv2-2007-0842
		OMA-POC-POCv2-2007-0850R01
		OMA-POC-POCv2-2007-0855R01
		OMA-POC-POCv2-2007-0856R01
		OMA-POC-POCv2-2007-0850K01
		OMA-POC-POCv2-2007-0800
		OMA-POC-POCv2-2007-0872R01
		OMA-POC-POCv2-2007-0875
		OMA-POC-POCv2-2007-0878
		OMA-POC-POCv2-2007-0880
		OMA-POC-POCv2-2007-0881
		OMA-POC-POCv2-2007-0888R02
		OMA-POC-POCv2-2007-0891R01
		OMA-POC-POCv2-2007-0893R01
		OMA-POC-POCv2-2007-0894R03
		OMA-POC-POCv2-2007-0895R01
		OMA-POC-POCv2-2007-0896R01
		OMA-POC-POCv2-2007-0911
		OMA-POC-POCv2-2007-0921R02
		OMA-POC-POCv2-2007-0923R01
		OMA-POC-POCv2-2007-0928R01
		OMA-POC-POCv2-2007-0934R01
		OMA-POC-POCv2-2007-0939R01
		OMA-POC-POCv2-2007-0942
		OMA-POC-POCv2-2007-0951R01
		OMA-POC-POCv2-2007-0955
		OMA-POC-POCv2-2007-0958R01
		OMA-POC-POCv2-2007-0960
		OMA-POC-POCv2-2007-0962R01
		OMA-POC-POCv2-2007-0963R02
		OMA-POC-POCv2-2007-0967R02
		OMA-POC-POCv2-2007-0967R02 OMA-POC-POCv2-2007-0968R01
		OMA-POC-POCv2-2007-0968R01 OMA-POC-POCv2-2007-0973
		OMA-POC-POCv2-2007-0977
		OMA-POC-POCv2-2007-0978
<b>A Z X A A A A A</b>		Editorial changes to resolve CONRR comment D635.
25 Jun 2007	E.5.3	Inclusion of some changes that had been missed when incorporating OMA-POC-POCv2-2007-0942.
12 Jul 2007		Inclusion of CRs:
		OMA-POC-POCv2-2007-0821R04
		OMA-POC-POCv2-2007-0953R03
		OMA-POC-POCv2-2007-0992R01
		OMA-POC-POCv2-2007-0993R01
		OMA-POC-POCv2-2007-0995
		OMA-POC-POCv2-2007-1007R02
		OMA-POC-POCv2-2007-1012
		OMA-POC-POCv2-2007-1012
		OMA-POC-POCv2-2007-1015K01
		Editorial correction of a reference in 6.1.2.
		Editorial correction of a reference in 0.1.2. Editorial correction of some "skip step" / "skip to" references in

		1	7.2.1.3.2, 7.2.1.3.3 and 7.3.2.2.
			Editorial corrections to References section (completion of references).
	25 Jul 2007		Inclusion of CRs:
	25 541 2007		OMA-POC-POCv2-2007-0983R02
			OMA-POC-POCv2-2007-0968R04
			OMA-POC-POCv2-2007-0969R01
			OMA-POC-POCv2-2007-0984R01
			OMA-POC-POCv2-2007-0996
			OMA-POC-POCv2-2007-0999R02
			OMA-POC-POCv2-2007-0000002
			OMA-POC-POCv2-2007-1001R01
			OMA-POC-POCv2-2007-1005R03
			OMA-POC-POCv2-2007-1015802
			NB: CR 0968R01 went into the 20070622 version. Later it was clarified
			that it had <i>not</i> been agreed in Bangkok. 0968R04 is now agreed. The differences between the two CR revisions are corrected in this version.
	02 Aug 2007		Inclusion of CRs:
	02 1 lug 2007		OMA-POC-POCv2-2007-1032
			OMA-POC-POCv2-2007-1032
			OMA-POC-POCv2-2007-1058
			OMA-POC-POCv2-2007-1051
			OMA-POC-POCv2-2007-1051
	08 Aug 2007		Inclusion of CRs:
	00 mug 2007		OMA-POC-POCv2-2007-0998R04
			OMA-POC-POCv2-2007-1022R06
			OMA-POC-POCv2-2007-1022R00
			OMA-POC-POCv2-2007-1057K02 OMA-POC-POCv2-2007-1057
			OMA-POC-POCv2-2007-1058
			OMA-POC-POCv2-2007-1059 OMA-POC-POCv2-2007-1060
			OMA-POC-POCv2-2007-1062
			OMA-POC-POCv2-2007-1063R01
			OMA-POC-POCv2-2007-1064
	22 Aug 2007		Inclusion of CRs:
			OMA-POC-POCv2-2007-1029R04
			OMA-POC-POCv2-2007-1043R03
			OMA-POC-POCv2-2007-1050R04
			OMA-POC-POCv2-2007-1053R01
			OMA-POC-POCv2-2007-1061R03
			OMA-POC-POCv2-2007-1067
			OMA-POC-POCv2-2007-1068R02
			OMA-POC-POCv2-2007-1072R01
			OMA-POC-POCv2-2007-1074R01
			OMA-POC-POCv2-2007-1076R01
			OMA-POC-POCv2-2007-1078
			OMA-POC-POCv2-2007-1080R04
			OMA-POC-POCv2-2007-1083
			OMA-POC-POCv2-2007-1085
			OMA-POC-POCv2-2007-1087R02
			OMA-POC-POCv2-2007-1093
	23 Aug 2007		Inclusion of CR:
			OMA-POC-POCv2-2007-1084R05
	24 Aug 2007	2.1	Minor editorial changes to References section.
Candidate version:	02 Oct 2007	All	Status changed to Candidate by TP
OMA-TS-PoC_ControlPlane-V2_0			TP ref # OMA-TP-2007-0343R01-
			INP_POC_V2_0_ERP_for_Candidate_Approval
Draft versions:	25 Oct 2007	6.1.3.2.1,	Inclusion of CRs:
OMA-TS-PoC_ControlPlane-V2_0		6.1.3.2.3.1,	OMA-POC-POCv2-2007-1115R01
		6.1.14, 7.1.2,	OMA-POC-POCv2-2007-1117R02

Candidate version:	12 Nov 2007	7.2.1.1, 7.2.1.24, 7.2.1.25, 7.2.2.8, 7.3.1.1, 7.3.1.17, 7.3.2.9, F.14.1, F.14.2, F.17, F.18 6.1.1.1, 6.1.3.1, 6.1.3.1a, 6.1.4.1, 6.2.1.1a, 6.2.1.1a, 6.2.2.3, 7.3.2.1a, F1 p/a	OMA-POC-POCv2-2007-1119R01         OMA-POC-POCv2-2007-1120         OMA-POC-POCv2-2007-1121R01         OMA-POC-POCv2-2007-1123R01         OMA-POC-POCv2-2007-1127R01         OMA-POC-POCv2-2007-1128         OMA-POC-POCv2-2007-1130         Inclusion of CRs:         OMA-POC-POCv2-2007-1098R02         OMA-POC-POCv2-2007-1100R01         OMA-POC-POCv2-2007-1116R01
Candidate version: OMA-TS-PoC_ControlPlane-V2_0	11 Dec 2007	n/a	Status changed to Candidate by IP TP ref # OMA-TP-2007-0468-INP_PoC_V2_0_ERP_for_Notification