

# Common definitions for RESTful Network APIs Candidate Version 1.0 – 17 Apr 2012

Open Mobile Alliance OMA-TS-REST\_NetAPI\_Common-V1\_0-20120417-C

Use of this document is subject to all of the terms and conditions of the Use Agreement located at http://www.openmobilealliance.org/UseAgreement.html.

Unless this document is clearly designated as an approved specification, this document is a work in process, is not an approved Open Mobile Alliance<sup>TM</sup> specification, and is subject to revision or removal without notice.

You may use this document or any part of the document for internal or educational purposes only, provided you do not modify, edit or take out of context the information in this document in any manner. Information contained in this document may be used, at your sole risk, for any purposes. You may not use this document in any other manner without the prior written permission of the Open Mobile Alliance. The Open Mobile Alliance authorizes you to copy this document, provided that you retain all copyright and other proprietary notices contained in the original materials on any copies of the materials and that you comply strictly with these terms. This copyright permission does not constitute an endorsement of the products or services. The Open Mobile Alliance assumes no responsibility for errors or omissions in this document.

Each Open Mobile Alliance member has agreed to use reasonable endeavors to inform the Open Mobile Alliance in a timely manner of Essential IPR as it becomes aware that the Essential IPR is related to the prepared or published specification. However, the members do not have an obligation to conduct IPR searches. The declared Essential IPR is publicly available to members and non-members of the Open Mobile Alliance and may be found on the "OMA IPR Declarations" list at <a href="http://www.openmobilealliance.org/ipr.html">http://www.openmobilealliance.org/ipr.html</a>. The Open Mobile Alliance has not conducted an independent IPR review of this document and the information contained herein, and makes no representations or warranties regarding third party IPR, including without limitation patents, copyrights or trade secret rights. This document may contain inventions for which you must obtain licenses from third parties before making, using or selling the inventions. Defined terms above are set forth in the schedule to the Open Mobile Alliance Application Form.

NO REPRESENTATIONS OR WARRANTIES (WHETHER EXPRESS OR IMPLIED) ARE MADE BY THE OPEN MOBILE ALLIANCE OR ANY OPEN MOBILE ALLIANCE MEMBER OR ITS AFFILIATES REGARDING ANY OF THE IPR'S REPRESENTED ON THE "OMA IPR DECLARATIONS" LIST, INCLUDING, BUT NOT LIMITED TO THE ACCURACY, COMPLETENESS, VALIDITY OR RELEVANCE OF THE INFORMATION OR WHETHER OR NOT SUCH RIGHTS ARE ESSENTIAL OR NON-ESSENTIAL.

THE OPEN MOBILE ALLIANCE IS NOT LIABLE FOR AND HEREBY DISCLAIMS ANY DIRECT, INDIRECT, PUNITIVE, SPECIAL, INCIDENTAL, CONSEQUENTIAL, OR EXEMPLARY DAMAGES ARISING OUT OF OR IN CONNECTION WITH THE USE OF DOCUMENTS AND THE INFORMATION CONTAINED IN THE DOCUMENTS.

© 2012 Open Mobile Alliance Ltd. All Rights Reserved.

Used with the permission of the Open Mobile Alliance Ltd. under the terms set forth above.

## **Contents**

1.	$\mathbf{S}$	SCOPE	5
2.	R	REFERENCES	6
2	2.1		
_	2.2		
		FERMINOLOGY AND CONVENTIONS	
3.			
	3.1		
	3.2		
	3.3		
4.	I	INTRODUCTION	
4	<b>l.1</b>	VERSION 1.0	10
5.	C	COMMON SPECIFICATIONS FOR RESTFUL NETWORK APIS	11
5	5.1	USE OF REST GUIDELINES	. 11
	5.2		
	5.3		
		5.3.1 Names	
	5	5.3.2 Case usage for names	
5	5.4		
5	5.5		
	5	5.5.1 General procedure of resource creation	
	5	5.5.2 Error recovery during resource creation	
5	5.6	<u> </u>	
		5.6.1 Serialization rules: general conversion	
		5.6.2 Serialization rules: structure-aware conversion	
_		5.6.3 Rules for JSON-creating and JSON-consuming applications	
	5.7		
=	5.8		
		5.8.1 Resource URL structure	
		5.8.2 API version signaling	
5	5.9		
_		DATA ITEMS	
-	5.1		
6	5.2		
		5.2.1 Structures	
,		5.2.2 Enumerations	
C	5.3	5.3.1 Charging data type	
_			
7.	Е	ERROR HANDLING	
	7.1		
	7.2		
7	1.3	HTTP RESPONSE CODES IN RESPONSE TO NOTIFICATIONS	28
ΑP	PE	ENDIX A. CHANGE HISTORY (INFORMATIVE)	29
A	٨.1	APPROVED VERSION HISTORY	29
A	١.2		
ΑP	PF	ENDIX B. SHARED DEFINITIONS FOR EXCEPTION HANDLING IN RESTFUL NETWORK APIS	
		BASED ON PARLAY X (NORMATIVE)	31
1	3.1		
1		B.1.1 Type: RequestError	
		B.1.2 Type: ServiceException	
		B.1.3 Type: PolicyException	
		B.1.4 Type: ServiceError	
	-	<b>→ 1</b>	_

B.2 HANDLING OF SERVICE AND POLICY EXCEPTIONS	
B.2.1 Service exception	
B.2.2 Policy exception	
APPENDIX C. COMMON EXCEPTION DEFINITIONS (NORMATIVE)	
C.1 Service Exceptions	
C.2 COMMON POLICY EXCEPTIONS	
APPENDIX D. DEPLOYMENT CONSIDERATIONS (INFORMATIVE)	
D.1 RESTFUL CLIENT APPLICATION EXECUTING IN A SERVER EXECUTION ENVIRONMENT  D.2 RESTFUL CLIENT APPLICATION EXECUTING IN A MOBILE DEVICE EXECUTION ENVIRONMENT	
D.3 RESTFUL CLIENT APPLICATION EXECUTING IN A MOBILE DEVICE EXECUTION ENVIRONMENT	
APPENDIX E. AUTHORIZATION ASPECTS (NORMATIVE)	
E.1 USE OF AUTHO4API	
E.1.1 Endpoint URLs	
E.1.2 Scope values	44
Figures	
Figure 1 RESTful Network API accessed from a server execution environment (e.g. 3 <sup>rd</sup> party Service Provider	
application)	42
Figure 2 RESTful Network API accessed from a mobile device execution environment	
Figure 3 RESTful Network API accessed from a fixed device execution environment	
1 igure o 1025 11ur 110000 01u 1111 u uccessou 110m u 1220u uc 110c o 020u utili 011 11 0 0 000 010 010 110 010 010 010	
Tables	
Table 1: ChargingInformation Structure	
Table 2: CallbackReference Structure	23
Table 3: ResourceReference Structure	23
Table 4: Link Structure	24
Table 5: VersionedResource structure	24
Table 6: VersionedResourceList structure	24
Table 7: NotificationFormat Values	25
Table 8: RetrievalStatus	25
Table 9: RequestError	31
Table 10: ServiceException	31
Table 11: PolicyException	31
Table 12: ServiceError	32

## 1. Scope

The scope of this specification is to provide common definitions and specification material for RESTful Network APIs in OMA

## 2. References

### 2.1 Normative References

[Autho4API\_10] "Authorization Framework for Network APIs", Open Mobile Alliance<sup>TM</sup>, OMA-ER-Autho4API-

V1\_0, URL: http://www.openmobilealliance.org/

[HTML FORMS] "HTML Forms", W3C Recommendation, URL:http://www.w3.org/TR/html401/interact/forms.html

[IETF\_ACR\_draft] "The acr URI for anonymous users", S.Jakobsson, K.Smith, July 2011, URL:

http://tools.ietf.org/html/draft-uri-acr-extension-03

[ISO4217] "ISO 4217 currency names and code elements", URL: http://www.iso.org/

[OMNA\_Autho4API] Open Mobile Naming Authority "Autho4API Scope Values Registry", Open Mobile Alliance™,

URL: http://www.openmobilealliance.org/tech/omna

NOTE: The hyperlink above will point directly to the OMNA registry page once available.

[ParlayX\_Common] "Open Service Access (OSA); Parlay X web services; Part 1: Common", 3GPP TS 29.199-01, Release

8, Third Generation Partnership Project, URL: http://www.3gpp.org/ftp/Specs/html-info/29-series.htm

[PSA] "Reference Release Package for Parlay Service Access", Open Mobile Alliance™, OMA-ERP-PSA-

V1\_0, URL: http://www.openmobilealliance.org/

[REST\_NetAPI\_CallNotif] "RESTful Network API for CallNotification", Open Mobile Alliance™, OMA-TS-

REST\_NetAPI\_CallNotification-V1\_0, URL: http://www.openmobilealliance.org/

[REST\_NetAPI\_Notif\_Cha

nnel]

"RESTful Network API for Notification Channel", Open Mobile Alliance™, OMA-TS-REST\_NetAPI\_NotificationChannel-V1\_0, URL: http://www.openmobilealliance.org/

[RFC2119] "Key words for use in RFCs to Indicate Requirement Levels", S. Bradner, March 1997, URL:

http://www.ietf.org/rfc/rfc2119.txt

[RFC2387] "The MIME Multipart/Related Content-type", E. Levinson, August 1998, URL:

http://www.ietf.org/rfc/rfc2387.txt

[RFC2388] "Returning Values from Forms: multipart/form-data", L. Masinter, August, 1998,

URL:http://www.ietf.org/rfc/rfc2388.txt

[RFC2616] "Hypertext Transfer Protocol -- HTTP/1.1", R. Fielding et. al, June 1999, URL:

http://www.ietf.org/rfc/rfc2616.txt

[RFC3261] "SIP: Session Initiation Protocol", J. Rosenberg, et. Al, June 2002, URL:

http://www.ietf.org/rfc/rfc3261.txt

[RFC3986] "Uniform Resource Identifier (URI): Generic Syntax", T. Berners-Lee, R. Fielding, L. Masinter,

January 2005, URL: http://www.ietf.org/rfc/rfc3986.txt

[RFC3966] "The tel URI for Telephone Numbers", H. Schulzrinne, December 2004, URL:

http://www.ietf.org/rfc/rfc3966.txt

[RFC4122] "A Universally Unique IDentifier (UUID) URN Namespace", P. Leach, M. Mealling, R. Salz, July

2005, URL: http://www.ietf.org/rfc/rfc4122.txt

[RFC4627] "The application/json Media Type for JavaScript Object Notation (JSON)", D. Crockford, July 2006,

URL: http://www.ietf.org/rfc/rfc4627.txt

[W3C-XML11] W3C XML 1.1 Specification, URL: http://www.w3.org/TR/xml11/

[W3C\_URLENC] HTML 4.01 Specification, Section 17.13.4 Form content types, The World Wide Web Consortium,

 $URL: \ http://www.w3.org/TR/html401/interact/forms.html\#h-17.13.4.1$ 

[XMLSchema1] W3C Recommendation, XML Schema Part 1: Structures Second Edition, URL:

http://www.w3.org/TR/xmlschema-1/

[XMLSchema2] W3C Recommendation, XML Schema Part 2: Datatypes Second Edition, URL:

http://www.w3.org/TR/xmlschema-2/

## 2.2 Informative References

[OMADICT] "Dictionary for OMA Specifications", Version 2.8, Open Mobile Alliance<sup>TM</sup>,

OMA-ORG-Dictionary-V2\_8, URL: http://www.openmobilealliance.org/

[OMA\_PUSH] "Push Access Protocol Specification". Open Mobile Alliance™. OMA-WAP-TS-PAP-V2\_3

URL:http://www.openmobilealliance.org/

[OMA\_REST\_Common] "Common definitions and specifications for OMA REST interfaces", Open Mobile Alliance<sup>TM</sup>, OMA-

TS-REST\_Common-V1\_0, URL: http://www.openmobilealliance.org/

[ParlayREST\_Common] "RESTful bindings for Parlay X Web Services - Common", Open Mobile Alliance™, OMA-TS-

ParlayREST\_Common-V1\_1, URL: http://www.openmobilealliance.org/

[REST\_NetAPI\_WP] "Guidelines for RESTful Network APIs", Open Mobile Alliance<sup>TM</sup>,

OMA-WP-Guidelines\_for\_RESTful\_Network\_APIs, URL:http://www.openmobilealliance.org/

[XML2JSON] Open source "UNICA" XML to JSON conversion tool URL: http://forge.morfeo-

project.org/projects/unicaxml2json/

## 3. Terminology and Conventions

#### 3.1 Conventions

The key words "MUST", "MUST NOT", "REQUIRED", "SHALL", "SHALL NOT", "SHOULD", "SHOULD NOT", "RECOMMENDED", "MAY", and "OPTIONAL" in this document are to be interpreted as described in [RFC2119].

All sections and appendixes, except "Scope" and "Introduction", are normative, unless they are explicitly indicated to be informative.

#### 3.2 **Definitions**

For the purpose of this TS, all definitions from the OMA Dictionary apply [OMADICT].

Client-side Notification URL

An HTTP URL exposed by a client, on which it is capable of receiving notifications and that can be used by the

client when subscribing to notifications.

Long Polling A variation of the traditional polling technique, where the server does not reply to a request unless a particular event,

status or timeout has occurred. Once the server has sent a response, it closes the connection, and typically the client immediately sends a new request. This allows the emulation of an information push from a server to a client.

Notification Channel

A channel created on the request of the client and used to deliver notifications from a server to a client. The channel

is represented as a resource and provides means for the server to post notifications and for the client to receive them

via specified delivery mechanisms.

For example in the case of Long Polling the channel resource is defined by a pair of URLs. One of the URLs is used by the client as a callback URL when subscribing for notifications. The other URL is used by the client to retrieve

notifications from the Notification Server.

Notification

A server that is capable of creating and maintaining Notification Channels. Server

Server-side Notification URL

An HTTP URL exposed by a Notification Server, that identifies a Notification Channel and that can be used by a

client when subscribing to notifications.

#### 3.3 **Abbreviations**

ACR Anonymous Customer Reference **AGPL** Affero General Public License

API **Application Programming Interface** 

DNS Domain Name Server

**HTTP** Hypertext Transfer Protocol

ID Identifier

ΙP Internet Protocol

**JSON** JavaScript Object Notation

**OMA** Open Mobile Alliance

**PLMN** Public Land Mobile Network

REST REpresentational State Transfer

URI Uniform Resource Identifier

URL	Uniform Resource Locator
UUID	Universal Unique Identifier
XML	Extensible Markup Language
XSD	XML Schema Definition

## 4. Introduction

To ensure consistency for developers using the various RESTful Network APIs specified in OMA, this "Common" technical specification aims to contain all items that are common across all HTTP protocol bindings using REST architectural style for the various individual interface definitions, such as naming conventions, content type negotiation, representation formats and serialization, and fault definitions. It also provides a repository for common data types.

### 4.1 Version 1.0

This version of the Common Definitions and Specifications for RESTful Network APIs is a republication of the ParlayREST Common V 1.1 [ParlayREST\_Common] and OMA REST Common V 1.0 [OMA\_REST\_Common] specifications from the ParlayREST 2.0 release as part of the suite of OMA RESTful Network APIs. The content of these two specifications has been merged and restructured to fit that suite, and to separate general aspects from those aspects that are related to a Parlay X baseline [PSA]. Further, only bug fixes, but no functional changes have been applied.

Version 1.0 of the Common Definitions and Specifications for RESTful Network APIs contains naming conventions, content type negotiation, resource creation, representation formats and serialization, fault definitions and common data types for RESTful Network APIs. It also includes an Annex that provides specifications which are shared by those RESTful Network APIs which are based on Parlay X baselines .

## 5. Common Specifications for RESTful Network APIs

## 5.1 Use of REST Guidelines

REpresentational State Transfer (REST) is an architectural style for defining distributed systems. Entities in these systems communicate using the interfaces they expose. Guidelines for defining RESTful Network APIs in OMA, including general key principles, have been collected in [REST\_NetAPI\_WP].

## 5.2 Unsupported Formats

Servers must return a 406 Not Acceptable error if a message body format (e.g. XML or JSON) requested by the application is not supported [RFC2616].

## 5.3 Authoring Style

#### **5.3.1** Names

Names will be meaningful, and not abbreviated in a way that makes the name hard to understand for users of the REST interfaces that are not literate in computer programming. This does not preclude the use of commonly understood acronyms within names (e.g. ID) or commonly used abbreviations (e.g. max). However, the resulting name must still be meaningful.

## 5.3.2 Case usage for names

Two general cases are provided for, both using mixed case names; one with a leading capital letter, the other with a leading lowercase letter.

Names will start with a letter and be mixed case, with the leading letter of each but the first word capitalized. The conventions for the leading letter of the first differ depending on the context, as given below. Words will not be separated by white space, underscore, hyphen or other non-letter character.

The following names will have a leading uppercase letter – Type names and value names in an enumeration.

The following names will have a leading lowercase letter – all other names.

For names consisting of concatenated words, all subsequent words start with a capital, for example, "concatenatedWord" or "BothCapitals". If a lowercase name starts with an abbreviation, all characters of the abbreviation are de-capitalized, e.g. "smsService".

Path components of resource names are mixed case, with the leading letter lowercase. The leading path component which identifies the RESTful Network API (e.g. thirdpartycall) is all lowercase, and is aligned with the namespace name of the related XML schema.

## 5.4 Content type negotiation

The Content type of a response used SHALL be established using the following methodology:

As a general rule, content type used in response message body must match content type used in request body. At least XML and JSON content types MUST be supported.

Support for other content types will be specified on a case-by-case basis (e.g. simple name-value pair parameters may be accepted in the URL when using GET and application/x-www-form-urlencoded [W3C\_URLENC] may be supported for the request message body when using POST or PUT).

Content type of the request message body SHALL always be determined by Content-Type header of the HTTP message.

Content type of the response body SHALL be determined using the following methodology. When invoking the RESTful Network API, the requesting application SHOULD include the 'Accept' request header, and provide the primary content type choice, and OPTIONALLY any supported substitute content types, in this request Accept header.

- a. If the server does not support the content type choice listed as priority in the Accept header, it SHALL attempt to return the next preferred choice if one was provided.
- b. If the requesting application does not provide an Accept header or any other indication of desired content type of the response (see further below), and the request message body content type is XML or JSON, then the server

- SHALL provide a response message body with the content type matching that of the request message body. For example, a request with an XML body and no Accept header will trigger an XML response.
- c. If the requesting application requires the response message body to be of a different content type than the one determined by the request message body and the Accept header negotiations, it MUST request that content type by inserting in the URL path the query parameter "?resFormat={content type}", where content type SHALL be either XML or JSON. This option overrides the Accept header provided by the application, if present, and the response format SHALL be determined solely by the "resFormat" parameter. Note that this allows an application that does not have sufficient control over the HTTP headers to enforce a response format regardless of the value of the Accept header.
- d. If the server cannot return any of the content types based on the negotiation steps described, it SHALL return a 406 response code as per [RFC2616].
- e. The default format for notification payloads SHALL be XML, unless the client has specified notificationFormat="JSON" in the subscription.
- f. Content type SHALL accompany HTTP response codes 200, 201, 400, 409 in the conditions dictated by the above specified methodology, and MAY be omitted in other cases.

### 5.5 Resource creation

## 5.5.1 General procedure of resource creation

Typically, a resource is created either following a POST request (to create a child of an existing resource that is addressed by the request), or following a PUT request (to create a new resource as addressed by the request).

If a resource has been created on the server, the server SHALL return an HTTP response with a "201 Created" header and the Location header containing the location of the created resource, and SHALL include in the response body either a resourceReference element, or a representation of the created resource. Note that this allows the server to control the traffic.

Further note that REST resource representations are designed in such a way that they can include a self reference. (i.e. resourceURL element.). A self reference is always present in any data structure that is a representation of a resource created by POST, and can be included as necessary in other cases. Since a self reference can be defined as a mandatory or optional element to accommodate different situations, the normative aspects on the client and on the server in each optional usage instance in the specification are clarified as follows: the resourceURL SHALL NOT be included in POST requests by the client, but MUST be included in POST requests representing notifications by the server to the client, when a complete representation of the resource is embedded in the notification. The resourceURL also MUST be included in responses to any HTTP method that returns an entity body, and in PUT requests.

Generally resources are used to access entire data structure and those resources are regarded as heavy-weight resources. To access a part of the data structure or an individual elements in the data structure, another type of resources called light-weight resources are used. Compared to heavy-weight resources, light weight resources are created following PUT request only (see [REST\_NetAPI\_WP] for more details about light-weight resources).

Elements in data structures with a key properties (keys) are normally not accessable by using light-weight resources, however when accessing other elements using light-weight resources they may appear in both the light-weight resource URL and in the body of the request. In case the server receives PUT request with keys, it SHALL ensure that the key value(s) specified in the URL match those value(s) specified in the body of the request. If not, the server SHALL respond with "409 Conflict" indicating key value(s) conflict.

## 5.5.2 Error recovery during resource creation

The following mechanism allows recovery from communication failures that can occur during resource creation using POST.

The client MAY (and in some cases SHOULD) include in the parameter set of the resource creation request the "clientCorrelator" field which uniquely maps to the resource to be created.

Note that this allows the client to retry a resource-creating request for which it did not receive an answer due to communication failure, and prevents the duplicate creation of resources on the server side in case of such retry. Note further that depending on the deployment (e.g. Network Address Translation, Proxies), the server might or might not be able to distinguish between different clients.

It is therefore RECOMMENDED that the client generates the value of the "clientCorrelator" in such a way that collisions (i.e. two unrelated requests use the same "clientCorrelator" value) are impossible or at least highly improbable. The way this is achieved is out of scope of this specification, however, it is pointed out that for example UUID [RFC4122] provides a way to implement such a scheme.

In case the server receives a "clientCorrelator" value in a resource-creating POST request, it SHALL do the following:

- in case the request contains a "clientCorrelator" value that has not been used yet to create a resource, the server SHALL create the resource and respond with "201 Created", as above.
- in case the request contains a "clientCorrelator" value that has already been used to create a resource, the server responds as follows:
- in case this is a valid repeated attempt by the same client to create the same resource, the server SHALL respond with "200 OK", and SHALL return a representation of the resource.
- otherwise, it SHALL respond with "409 Conflict", in this case indicating a clientCorrelator conflict, and SHOULD include a payload with a "requestError" structure carrying a "SVC0005 Duplicate correlator" ServiceException. In such case, the client can retry the request using a new "clientCorrelator" value.

## 5.6 JSON encoding in HTTP Requests/Responses

## 5.6.1 Serialization rules: general conversion

Specifications of RESTful Network APIs MAY include XML schema files defining the data structures used by that API, for its direct usage in XML format. The following are general rules for mapping between XML and JSON data formats:

- a. XML elements that appear at the same XML hierarchical level (i.e. either root elements or within the same XML parent element), are mapped to a set of *name:value* pairs within a JSON object, as follows:
  - (i) Each XML element appearing only once at the same hierarchical level ("single element") is mapped to an individual name:value pair. The name is formed according to bullet b, while the value is formed according to bullet c.
  - (ii) XML elements appearing more than once at the same hierarchical level ("element list") are mapped to only one, individual name:value pair. The name is formed according to bullet b, while the value is a JSON array containing one value per each occurrence of the XML element. The name is formed according to bullet b whilst values are formed according to bullet c.
  - (iii) *Name* and *Value* of JSON objects will go between "". Additionally, any JSON representation of an element of complex type will go between {}, according to [RFC4627].
- b. The *name* of the *name:value* pair is the name of the XML elements (i.e. XML\_element\_name:value)
- c. The *value* is formed as follows:
  - (i) when the XML element has neither attributes nor child XML elements, the *value* is equal to the value of the XML element. In case the element is nill (i.e it has no value), it will be indicated as having a "null" value within JSON.
  - (ii) when the XML element has child elements and/or attributes, the *value* is a JSON object containing the following *name:value* pairs:

- one *name:value* pair per each attribute, where *name* is the name of the attribute and *value* is the value of the attribute.
- one *name:value* pair associated to the text value (simple type content) of the XML element, where *name* is the string "\$t" and *value* is the value of the XML element.
- name:value pairs associated to XML child elements. These name:value pairs are formed in accordance with bullet a.

Within JSON, there is no need to reflect:

- the first <?xml version="1.0" encoding="UTF-8" ?> tag
- declaration of namespaces or schemaLocations

In order to generate unambiguous JSON from XML instances, based on the rules defined above, the following limitations need to be imposed on the XML data structures:

- it is not allowed that two different elements from different namespaces have the same name, in case they appear
  at the same level
- within an XML parent element, no attribute is allowed to have the same name as a child element of this parent element.

**Note:** These general rules have been used to generate the JSON examples from the XML examples in the Technical Specifications of the RESTful Network APIs.

### 5.6.1.1 Utility which implements the general conversion rules (Informative)

The general conversion rules are implemented with UNICA XML2JSON utility, an open source tool, distributed, under an AGPL license, within the open source community MORFEO [XML2JSON].

### 5.6.1.2 **Example**

(Informative)

The following is an example illustrating the guidelines:

Input XML content:

```
<Animals>
<dog>
<name attr="1234">Rufus</name>
<Breed>labrador</Breed>
</dog>
<dog>
<name>Marty</name>
<Breed>whippet</Breed>
<a/><a/><cat name="Matilda"/>
<cat name="Matilda"/>
<a/><Al>
</Animals>
```

Transformed JSON:

```
{"Animals": {
    "a": null,
    "cat": ("name": "Matilda"),
    ""dog": [
    {
        "Breed": "labrador",
        "name": {
            "$t": "Rufus",
            "attr": "1234"
        }
    },
    {
        "Breed": "whippet",
        "a": null,
        "name": "Marty"
    },
    null
    ]
}
```

#### 5.6.2 Serialization rules: structure-aware conversion

The general approach as defined above relies only on the information in the XML data instance.

The structure-aware approach defined in this section considers information in a data instance (e.g. XML) plus further information about the data structure definition (such as the allowed number of element occurrences), as documented in the RESTful Network API specifications and XML Schemas.

This structure-aware approach allows having always the same JSON structure to convey lists of elements.

In this conversion approach, the rules above apply, except for the following modification to the conditions in a (i) and a (ii):If an element is allowed to appear more than once at the same hierarchical level, it SHALL be treated according to a (ii) as element list, otherwise it SHALL be treated according to a (i) as single element.

#### **5.6.2.1 Example**

(Informative)

The following example illustrates the structure-aware serialization.

In the example, the data instance is represented as XML document:

```
</Animals>
```

The information about the data structure is represented as XML schema in this example. Note that the maximum cardinality of the elements is the only piece of information that is used here.

```
<xsd:schema xmlns:xsd="http://www.w3.org/2001/XMLSchema">
   <xsd:element name="Animals">
       <xsd:complexType>
          <xsd:sequence>
              <xsd:element name="dog" maxOccurs="unbounded">
                 <xsd:complexType>
                     <xsd:sequence>
                         <xsd:element name="name" minOccurs="0">
                            <xsd:complexType>
                                <xsd:simpleContent>
                                   <xsd:extension base="xsd:string">
                                       <xsd:attribute name="attr" type="xsd:string"/>
                                   </xsd:extension>
                                </xsd:simpleContent>
                            </xsd:complexType>
                         </xsd:element>
                         <xsd:element name="Breed" type="xsd:string" minOccurs="0"/>
                         <xsd:element name="a" minOccurs="0"/>
                     </xsd:sequence>
                 </xsd:complexType>
              </xsd:element>
              <xsd:element name="cat" maxOccurs="unbounded">
                 <xsd:complexType>
                     <xsd:simpleContent>
                         <xsd:extension base="xsd:string">
                            <xsd:attribute name="name" type="xsd:string" use="required"/>
                         </xsd:extension>
                     </xsd:simpleContent>
                 </xsd:complexType>
              </xsd:element>
              <xsd:element name="a"/>
          </xsd:sequence>
       </xsd:complexType>
   </xsd:element>
</xsd:schema>
```

#### Transformed JSON:

```
{"Animals": {
    "dog": [
    {
```

```
"name": {
    "$t": "Rufus",
    "attr": "1234"
    }
    "Breed": "labrador",
},
{
    "name": "Marty"
    "Breed": "whippet",
    "a": null,
},
    null

]
    "cat": [{"name": "Matilda"}],
    "a": null,
}
```

## 5.6.3 Rules for JSON-creating and JSON-consuming applications

A JSON-creating application SHALL use either the structure-aware or the general approach, but not both.

Applications that consume a JSON representation SHALL accept the following two different JSON representations for an array that contains one element:

- 1. a pair of name and value (e.g. "name": "one")
- 2. a pair of name and array of one value (e.g. "name": ["one"])

Note: In JSON, according to [RFC4627], the order of objects is not significant, whilst the order of values within an array is.

## 5.7 Encoding and Serialization Details for MIME format

A MIME multipart message often consists of several parts:

- The root structure, which is a data structure defined in the RESTful Network API specification, expressed in the different possible formats (such as XML or JSON). This part conveys the resource parameters.
- The multimedia contents or attachments as MIME body parts, within the HTTP request or response. They include all contents, both plain text as well as other content types (images, videos, etc).

To represent such MIME multipart messages, there are different options available, namely multipart/related [RFC2387], and multipart/form-data [RFC2388]. The selection of the multipart format to use in a particular API needs to consider multiple factors, such as the conventions in the domain in which the API is defined, how tightly the API is to be coupled to the underlying systems, and how easy the format is to use in the Web community and in browser environments.

In OMA RESTful Network APIs, for simplicity purposes and better suitability to the internet developer community and browsers, multipart/form-data [RFC2388] and [HTML FORMS] can be used instead of multipart/related.

To represent the differente categories of message parts in a multipart/form-data message, the following is defined:

1. Root fields as described above SHALL be included as a single form field with a MIME body with:

Content-Disposition: form-data; name="root-fields"

Content-Type: <Corresponding Content type>

Allowed content types for the root fields are:

- application/xml
- application/json
- application/x-www-form-urlencoded
- 2. Multimedia contents (text, images, etc.) SHALL be included using one of the following two options:
  - a. When the message contains only one content item: By including a MIME body with:

Content-Disposition: form-data; name="attachments", filename="<Name of the message content>" Content-Type: <Corresponding Content-Type>

b. When the message contains more than one content item: By including a form-field with a MIME body with:

Content-Disposition: form-data; name="attachments"

Content-Type: multipart/mixed

Then, every one of the possible message contents SHALL be included as subparts, with:

Content-Disposition: attachment; filename="<Name of the message content>" Content-Type: <Corresponding Content-Type>

3. For every MIME body part and subparts, it is possible to include other parameters (Content-Description, Content-Transfer-Encoding, Content-ID), etc.

## 5.8 Resource URL considerations

#### 5.8.1 Resource URL structure

Each resource URL consists of fixed and variable parts.

For fixed parts, the exact string value is defined by this specification. Implementations SHALL use the exact string of fixed parts.

For variable parts, rules how to build the string value are defined by this specification. Implementations SHALL follow these rules. The variable parts are referred to as "Resource URL variables" in the individual OMA RESTful Network API specifications. Resource URL variables are denoted by a name in curly brackets, such as {apiVersion}.

#### 5.8.1.1 Use of 'acr: Authorization' as a resource URL variable

In the case where a resource URL includes a resource URL variable that identifies a user (e.g. {endUserId}, {senderAddress}, etc), the value of this variable MAY be in the form of an 'acr' URI [IETF\_ACR\_draft].

The use of 'acr:Authorization' is a special case that SHALL be suported. The reserved keyword 'Authorization' MUST not be assigned as an ACR to any particular user.

When detecting 'acr:Authorization' in the resource URL path the server SHALL:

- 1. validate the authorization token passed with the request. The server SHALL then use the authorization token to generate a unique identifier mapped to the real user identity, and SHALL replace 'acr:Authorization' with that generated unique identifier in the resource URL path, as well as in any applicable elements in the response body (e.g. 'resourceURL, 'link', etc).
- 2. return an HTTP response code "400 Bad Request" if the authorization token is not present in the request or "401 Unauthorized" if the authorization token is invalid.

For more details on authorization see Appendix E of this specification and [Autho4API\_10].

For any specific impact regarding the use of 'acr:Authorization' on a particular OMA RESTful Network API, see the Technical Specification for that particular OMA RESTful Network API.

## 5.8.2 API version signaling

Each resource URL contains a variable "apiVersion" which signals the version of the API that is used. The value of this variable SHALL be set to "v1" in the initial version of a particular API. In subsequent revisions of the aforementioned API the digit SHALL be incremented by "1" (e.g. increment from "v1" to "v2").

In each HTTP request sent by the application, the "apiVersion" variable MUST be included in the Request-URI field (which is defined by [RFC2616]). The following applies to the server answering such a request:

- If the server supports the version signaled by the application, it MUST use the same version in the response, as follows: In each HTTP response sent by the server to answer such a request, the "apiVersion" variable MUST be present in the "resourceURL" element(s) in the body of the response. Additionally, if the response contains a "Location" HTTP header (e.g. in case of responses to a resource creation request), the "apiVersion" variable MUST also be present in the URL signaled in that header.
- Otherwise, the server MUST respond as defined in section 5.8.3.

In an HTTP request sent by the server towards the application (i.e. a notification), the server MUST use in the Request-URI field a resource URL with the same API version as in the subscription which has triggered the notification.

Note that the change in the API version can imply a change of the actual data structures used, and functionality offered.

## 5.8.3 Handling of unsupported versions

In case the server does not support the API version that the application has signaled in a request, but the server supports other versions of the resource in question, the server MUST return a response that lists the available versions and related resource URLs on which the client could repeat the request.

For that, the server MUST return a "300 Multiple Choices" response, with a "versionedResourceList" root element as defined in section 6.2.1.7. In case there is only one version supported by the server, the HTTP header "Location" MUST be populated with the according resource URL. In case there are multiple versions supported by the server, the server MAY populate the "Location" header with the choice deemed most appropriate given the version that was requested. Usually this is the highest version supported by the server which is lower than the requested one.

# 5.8.3.1 Example 1: Signalling supported versions in case an unsupported version was requested (XML format) (Informative)

#### 5.8.3.1.1 Request

GET /exampleAPI/smsmessaging/v2/outbound/tel%3A%2B19585550151/requests HTTP/1.1

Accept: application/xml Host: example.com

#### 5.8.3.1.2 Response

HTTP/1.1 300 Multiple Choices

Content-Type: application/xml

Content-Length: nnnn

Location: http://example.com/exampleAPI/smsmessaging/v1/outbound/tel%3A%2B19585550151/requests

# 5.8.3.2 Example 2: Signalling supported versions in case an unsupported version was requested (JSON format) (Informative)

#### 5.8.3.2.1 Request

GET /exampleAPI/smsmessaging/v2/outbound/tel%3A%2B19585550151/requests HTTP/1.1 Accept: application/json

Host: example.com

#### 5.8.3.2.2 Response

## 5.9 Backward compatibility

When processing an XML data structure that contains attributes and/or elements not known to a client/server conforming to a certain version of the API, the result of processing that data structure SHALL be the same as the result of processing a data structure where these attributes, or elements including their child elements and attributes, were not present.

When processing a JSON data structure that contains name-value-pairs where the name is not known to a client/server conforming to a certain version of the API, the result of processing that data structure SHALL be the same as the result of processing a data structure where these name-value pairs including their child name-value pairs were not present.

When processing an application/x-www-form-urlencoded [W3C\_URLENC] data structure that contains name-value-pairs where the name is not known to a client/server conforming to a certain version of the API, the result of processing that data structure SHALL be the same as the result of processing a data structure where these name-value pairs were not present.

Note: backward compatibility processing of XML, JSON or application/x-www-form-urlencoded data structures, as described above, can be achieved by ignoring the unknown attributes or elements and their child elements/attributes.

## 6. Data Items

### 6.1 Address data items

Addresses, unless the specification provides specific additional instruction, MUST conform to the address portion of the URI definition provided in [RFC3966] for 'tel:' URIs, [RFC3261] for 'sip:' URIs, [IETF\_ACR\_draft] for 'acr' URIs or the definition given below for shortcodes or aliased addresses. Optional additions to the address portion of these URI definitions MUST NOT be considered part of the address accepted by the RESTful Network APIs, and an implementation MAY choose to reject an address as invalid if it contains any content other than the address portion.

A tel: URI MUST be defined as a global number (e.g. tel:+19585550100). The use of characters other than digits and the leading "+" sign SHOULD be avoided in order to ensure uniqueness of the resource URL. This applies regardless of whether the user identifier appears in a URL variable or in a parameter in the body of an HTTP message.

When specified in the definition of a service operation, the URI may contain wildcard characters in accordance with the appropriate specification (i.e. [RFC3966] or [RFC3261]).

Shortcodes are short telephone numbers, usually 4 to 6 digits in length reserved for telecom service providers' own functionality. They shall be differentiated from national addresses by the use of a 'short' rather than 'tel' URI scheme. The short code defined in the URI consists of a string of digits with no non-digit characters.

Support for aliases in addresses is provided by use of the URI defined in [RFC3986]. One can not assume that the resource the alias references can be determined without using the URI to access the resource.

An alias is generally a relatively short character string that holds a scrambled address such that only the application identified in the URI can expand it.

## 6.2 Common data types

This section defines data types which are shared among two or more RESTful Network APIs.

The namespace for the common data types is:

urn:oma:xml:rest:netapi:common:1

The 'xsd' namespace is used in the present document to refer to the XML Schema data types defined in XML Schema [XMLSchema1, XMLSchema2]. The use of the name 'xsd' is not semantically significant.

#### 6.2.1 Structures

#### 6.2.1.1 Type: ChargingInformation

For services that include charging as an inline message part, the charging information is provided in this data structure. See section 6.3 for more information.

Element	Туре	Optional	Description
description	xsd:string [1unbounded]	No	An array of description text to be used for information and billing text.
currency	xsd:string	Yes	Currency identifier as defined in [ISO4217].
amount	xsd:decimal	Yes	Amount to be charged/refunded/reserved.  The amount to be charged/refunded/reserved appears either directly in the amount-field or as code in the code-field. If both these two fields are missing or empty a service exception (SVC0007) will be thrown.
code	xsd:string	Yes	Charging code, referencing a contract under which the charge is applied.

Table 1: ChargingInformation Structure

### 6.2.1.2 Type: CallbackReference

An application can use the CallbackReference data structure to subscribe to notifications.

If a parameter *callbackData* has been passed in a particular subscription, the server MUST copy it into each notification which is related to that particular subscription.

Element	Туре	Optional	Description
notifyURL	xsd:anyURI	No	Notify Callback URL
callbackData	xsd:string	Yes	Data the application can register with the server when subscribing to notifications, and that are passed back unchanged in each of the related notifications. These data can be used by the application in the processing of the notification, e.g. for correlation purposes.
notificationFormat	NotificationFormat	Yes	Default: XML Application can specify format of the resource representation in notifications that are related to this subscription. The choice is between {XML, JSON}

Table 2: CallbackReference Structure

Note: In case the application requires correlating notifications to the related subscription, it can either submit a different *notifyURL* in each subscription, or use the optional *callbackData* parameter as a correlator.

#### 6.2.1.3 Type: ResourceReference

Element	Туре	Optional	Description
resourceURL	xsd:anyURI	No	The URL that addresses the resource. The resourceURL SHALL NOT be included in POST requests by the client, but MUST be included in POST requests representing notifications by the server to the client, when a complete representation of the resource is embedded in the notification. The resourceURL MUST also be included in responses to any HTTP method that returns an entity body, and in PUT requests.

**Table 3: ResourceReference Structure** 

The resourceReference element of type ResourceReference is defined as a root element in the XSD.

## 6.2.1.4 Type: Link

Attribute	Туре	Optional	Description
rel	xsd:string	No	Describes the relationship between the URI and the resource
href	xsd:anyURI	No	URI

**Table 4: Link Structure** 

An element of type *Link* can be provided by the server to point to other resources that are in relationship with the resource. The *rel* attribute is a string. The possible values for the string are defined in each RESTful Network API. *Rel* and *href* are realized as attributes in the XSD.

#### 6.2.1.5 Type: LanguageString

String with an attribute that signals the language of the contained text.

This type is defined as a string of base type xsd:string with an OPTIONAL instance of the built-in XML attribute xml:lang [W3C-XML11].

## 6.2.1.6 Type: VersionedResource

A resource with associated version string.

Element	Туре	Optional	Description
apiVersion	xsd:string	No	The API version provided by the resource.
resourceURL	xsd:anyURI	No	The URL that addresses the resource.

Table 5: VersionedResource structure

#### 6.2.1.7 Type: VersionedResourceList

A list of resources with associated version string.

This data structure and associated root element is intended to signal a list of supported resource versions in case the client has requested an unsupported version, and SHALL NOT be used for any other purpose.

Note that this restriction has been defined because this message may occur in place of any response.

Element	Туре	Optional	Description
resourceReference	VersionedResource	No	A resource URL with associated version.
	[1unbounded]		

Table 6: VersionedResourceList structure

The versionedResourceList element of type VersionedResourceList is defined as a root element in the XSD.

### 6.2.2 Enumerations

#### 6.2.2.1 Enumeration: NotificationFormat

List of notification format values.

Enumeration	Description
XML	Notification about new inbound message would use XML format in the POST request

JSON Notification about new inbound message would use JSON format in the POST requ
------------------------------------------------------------------------------------

**Table 7: NotificationFormat Values** 

#### 6.2.2.2 Enumeration: RetrievalStatus

Enumeration	Description
Retrieved	Data retrieved. Current data is provided
NotRetrieved	Data not retrieved, current data is not provided (does not indicate an error, no attempt may have been made). Note that this field is useful in case a list of addresses are requested, some items could be marked as "NotRetrieved" in case retrieval could not be attempted for some reason, e.g. to avoid time outs
Error	Error retrieving data

**Table 8: RetrievalStatus** 

## 6.3 Charging

This section deals with in-band charging, i.e. passing charging data as part of the RESTful Network API request. To enable this capability to be provided across a variety of services in a consistent manner, the information to be provided in the message for charging information is defined as a common charging data type.

## 6.3.1 Charging data type

The charging information is provided in an XML data type, using the following schema. See section 6.2.1.1 for the formal definition.

```
<xsd:complexType name="ChargingInformation">
  <xsd:sequence>
    <xsd:sequenct name="description" type="xsd:string" minOccurs="1" maxOccurs="unbounded"/>
    <xsd:element name="currency" type="xsd:string" minOccurs="0" maxOccurs="1"/>
    <xsd:element name="amount" type="xsd:decimal" minOccurs="0" maxOccurs="1"/>
    <xsd:element name="code" type="xsd:string" minOccurs="0" maxOccurs="1"/>
    </xsd:sequence>
</xsd:complexType>
```

The application accessing the Service provides this information:

- "description" is an array of text. The first entry of a list will often be used to provide billing text. This text does not have specific required content, but would likely include information on the business, the content or service provided, and a transaction identifier. Credit card statements are a good example of description text provided by different companies.
- When more than one entry is provided, the rest should be references to individual operations relevant to the charging. Reference should be set to a value provided in a response message to the operation as a unique identifier to correlate individual operation.
- "currency" in which the charge is to be applied. Values for the currency field are defined by [ISO4217].
- "amount" defines the amount to be charged.

• "code" specifies a charging code which references a contract under which this charge is applied. The code identifier is provided by the Service Provider.

The charging information provided may not be acceptable to the Service Provider. For example, the Service Provider may limit the amount that may be specified for a particular Service or for a particular Service Requester. If the information provided is not acceptable, an appropriate fault message may be returned to the requester (SVC0007 and POL0012 are defined as a generic charging fault, The 'SVC' and 'POL' service exceptions are defined in [ParlayX Common]).

Especially in case of charging operation such as creating a charge or refund, it is strongly recommended to convey a list of relevant operations related to charging over a description part as described above.

This is useful especially when a charging operation is performed after a certain set of operations.

Some of the services may be meaningful to the user only when a certain set of operations is completed. In that case, service provider may want to charge a user only upon a completion of the entire process, instead of charging per operation. Also, service provider may want to control the actual amount of charging depending on a certain condition, e.g., service usage volume, independent of the volume control provided by the network operators. This is also the case where it is preferable to perform charging operation after a completion of certain set of operations. In these cases where a service provider charges a user for the consumption of a certain service, the service provider is recommended to provide the references to the individual operations performed as evidences. This information can be referenced by the relevant entities to ensure the validity of charging when necessary.

It should be noted that this is for a service provider to provide a list of evidences of their direct use of operations. Any mapping of underlying operations performed internally in the operator must be performed by the operator if necessary. How to maintain the consistency between the information kept at service provider and the operators is out of scope. Also, charging aspects which do not relate to any operations are not covered.

## 7. Error Handling

## 7.1 HTTP Response Codes

Following is a list of often used HTTP response codes for RESTful Network APIs. The full set of HTTP response codes can be found in [RFC2616]. The first line of each error code has been copied from [RFC2616]. The second line gives a short informative explanation of the meaning of the error code. For a normative description of the error code see [RFC2616].

#### 200 OK

The operation was successful.

#### 201 Created

The operation was successful, and a new resource has been created by the request.

#### 202 Accepted

The request has been accepted for processing, but the processing has not been completed (yet).

#### 204 No Content

The operation was successful, and the response intentionally contains no data.

#### 300 Multiple Choices

The requested resource corresponds to any one of a set of representations, each with its own specific location. In the OMA RESTful Network APIs, this code is for instance used to signal the supported API versions in case an unsupported version was requested for a particular resource.

#### 303 See Other

The response to the request can be found under a different URI and can be retrieved using a GET method on that resource.

#### 304 Not Modified

The condition specified in the conditional header(s) was not met for a read operation.

#### 400 Bad Request

In the original HTTP meaning, this error signals invalid parameters in the request. In OMA RESTful Network APIs, this code is also used as the "catch-all" code for error situations triggered by a client request, for which no matching HTTP error code exists.

#### 401 Unauthorized

Authentication has failed, but the application can retry the request using authorization.

#### 403 Forbidden

The server understood the request, but is refusing to fulfil it (e.g. because application doesn't have permissions to access resource due to the policy constraints)

#### 404 Not Found

The specified resource does not exist.

#### 405 Method Not Allowed

The actual HTTP method (such as GET, PUT, POST, DELETE) is not supported by the resource

#### 406 Not Acceptable

The content type requested is not acceptable for the resource.

#### **408** Request Timeout

The client did not produce a response in the time the server was prepared to wait.

#### 409 Conflict

Occurs in situations when two instances of an application are trying to modify a resource in parallel, in a non-synchronized way.

#### **410** Gone

The requested resource is no longer available at the server.

#### 411 Length Required

The Content-Length header was not specified.

#### **412** Precondition Failed

The condition specified in the conditional request header(s) was not met for an operation.

#### **413** Request Entity Too Large

The size of the request body exceeds the maximum size permitted by the server implementation.

#### 414 Request-URI Too Long

The length of the request URI exceeds the maximum size permitted by the server implementation.

#### **415** Unsupported Media Type

The content type of the request body is unsupported by the server.

#### **500** Internal server error

General, catch-all server-side error

#### **503** Service Unavailable

The server is currently unable to receive requests, but the request can be retried at a later time.

## 7.2 Handling of not allowed HTTP methods

If a method is not allowed by the resource (error code 405), then server SHOULD also include the 'Allow: {GET|PUT|POST|DELETE} HTTP header in the response as per section 14.7 in [RFC2616].

## 7.3 HTTP Response Codes in Response to Notifications

Handling of HTTP response codes sent by the client application, in response to a notification from the server:

- 1. in case of HTTP 2xx response codes, server assumes the notification has been sent successfully.
- 2. in case of HTTP response codes other than 2xx, the handling is left to the server implementation. The server MAY support different actions as dictated by a service provider policy (out-of-scope for this specification).

## Appendix A. Change History

## (Informative)

## A.1 Approved Version History

Reference	Date	Description
n/a	n/a	No prior version

## A.2 Draft/Candidate Version 1.0 History

Document Identifier	Date	Sections	Description
Draft Versions OMA-TS-REST_NetAPI_Common-V1_0	12 Apr 2011	Many	Structural changes to fit the OMA RESTful Network API release. This version inherits the technical content of OMA-TS-ParlayREST_Common-V1_1-20110111-C and OMA-TS-REST_Common-V1_0-20110111-C.
			It applies changes according to OMA-ARC-2011-0111R04 and OMA-ARC-2011-0088R01.
	15 Apr 2011	Some	OMA-ARC-2011-0185-CR_Title_alignment_of_Common_TS applied.
	1 Jul 2011	5.8, 5.9, 6.2	Incorporated: OMA-ARC-REST-NetAPI-2011-0018R02- CR_ApiVersion_in_TS_Common OMA-ARC-REST-NetAPI-2011-0113- CR_Fixing_Namespace_TS_Common
	22 Sep 2011	2.1, 3.3, 6.1, 6.2	Incorporated: OMA-ARC-REST-NetAPI-2011-0249R01-CR_ACR_Common
	6 Nov 2011	5.5.1	Incorporated: OMA-ARC-REST-NetAPI-2011-0327- CR_Common_versioning_text_changes_easy_part OMA-ARC-REST-NetAPI-2011-0341- CR_Common_TS_resourceURL_handling
	21 Nov 2011	2.1, Appx D	Incorporated: OMA-ARC-Autho4API-2011-0045R02- CR_Autho4API_support_in_REST_NetAPI_Common
	28 Nov 2011	6.2.1	Incorporated: OMA-ARC-REST-NetAPI-2011-0402- CR_ResourceURL_in_Common
	5 Dec 2011	5.8.1.1, Appx D	Incorporated: OMA-ARC-REST-NetAPI-2011-0433R02- CR_ACR_Authorization_and_other_Autho4API_fixes
	31 Jan 2012	5.5.2, Appx C	Incorporated: OMA-ARC-REST-NetAPI-2012-0032R02- CR_Common_Exceptions_added_to_Common_TS
	02 Feb 2012	Some	Incorporated: OMA-ARC-REST-NetAPI-2012-0036- CR_ClientCorrelator_description_in_TS_Common
	14 Feb 2012	Аррх С	Incorporated: OMA-ARC-REST-NetAPI-2012-0046- CR_Add_forgotten_exceptions_Common OMA-ARC-REST-NetAPI-2012-0051- CR_Moving_call_specific_stuff_from_Common_to_3PC_TS_Commo n OMA-ARC-REST-NetAPI-2012-0059- CR_Common_TS_CONR_comments_resolution
	21 Feb 2012	Appx B1.1	Incorporated: OMA-ARC-REST-NetAPI-2012-0076- CR_Common_TS_CONR_comment_A010_resolution
	22 Feb 2012	5.9	Incorporated: CONRR comment A029 resolution as agreed and recorded in OMA-CONRR-REST_NetAPI_Common-V1_0-20120222-D

Document Identifier	Date	Sections	Description
	21 Mar 2012	5.8, 5.9, 6.2.1	Incorporated:
			OMA-ARC-REST-NetAPI-2012-0099R04-
			CR_Common_version_error_response
	03 Apr 2012	Some	Incorporated:
			OMA-ARC-REST-NetAPI-2012-0108R03-
			CR_Common_Adding_more_general_POL_and_SVC_codes
			OMA-ARC-REST-NetAPI-2012-0113-
			CR_Common_HTTP_code_example_bugfix
			OMA-ARC-REST-NetAPI-2012-0125R01-
			CR_Common_POL_resolution_for_FT_IS
	04 Apr 2012	Section 2.1,	OMA-ARC-REST-NetAPI-2012-0132R01-
		3.1, Appendix	CR_Common_TS_address_NetAPI_issue_18
		D	
Candidate Version	17 Apr 2012	n/a	Status changed to Candidate by TP
OMA-TS-REST_NetAPI_Common-V1_0			TP Ref # OMA-TP-2012-0175-
			INP_REST_NetAPI_Common_1_0_RRP_for_Candidate_Approval

# Appendix B. Shared Definitions for Exception Handling in RESTful Network APIs based on Parlay X (Normative)

This appendix defines building blocks for exception handling which are shared among those RESTful Network APIs which have corresponding Parlay X [PSA] specifications as the baseline. These building blocks have been inherited and possibly adapted from [ParlayX\_Common].

RESTful Network APIs not having a Parlay X baseline can reference these as well if appropriate.

If an API re-uses the charging mechanism defined in section 6.3, this implies support for handling the RequestError type as well.

## B.1 Common data types for exception handling

## **B.1.1** Type: RequestError

Element	Туре	Optional	Description
link	Link[0unbounded]	Yes	Link to elements external to the resource
serviceException	ServiceException	Choice	Exception Details
policyException	PolicyException	Choice	Exception Details

Table 9: RequestError

A requestError element of type *RequestError* is defined as a root element in the XSD.

XSD modelling uses a "choice" to select either a serviceException or a policyException.

## **B.1.2** Type: ServiceException

Element	Туре	Optional	Description
messageld	xsd:string	No	Message identifier, with prefix SVC
text	xsd:string	No	Message text, with replacement variables marked with $\%n$ , where $n$ is an index into the list of <variables> elements, starting at 1</variables>
variables	xsd:string [0unbounded]	Yes	Variables to substitute into Text string

Table 10: ServiceException

## **B.1.3** Type: PolicyException

Element	Туре	Optional	Description
messageId	xsd:string	No	Message identifier, with prefix POL
text	xsd:string	No	Message text, with replacement variables marked with $\%n$ , where $n$ is an index into the list of <variables> elements, starting at 1</variables>
variables	xsd:string [0unbounded]	Yes	Variables to substitute into Text string

**Table 11: PolicyException** 

## B.1.4 Type: ServiceError

In a response to a request, ServiceError is used when an operation involving multiple items fails for only some of the items, whereas ServiceException is used where the entire operation fails.

In notifications, ServiceError is always used to indicate a notification termination or cancellation.

Element	Туре	Optional	Description
messageld	xsd:string	No	Message identifier, either with prefix SVC or with prefix POL
text	xsd:string	No	Message text, with replacement variables marked with %n, where n is an index into the list of <variables> elements, starting at 1</variables>
variables	xsd:string [0unbounded]	Yes	Variables to substitute into text string

Table 12: ServiceError

## **B.2** Handling of Service and Policy exceptions

In case of errors, additional information in the form of Exceptions MAY be included in the HTTP response.

Exceptions are defined with three data elements.

The first data element is a unique identifier for the message. This allows the receiver of the message to recognize the message easily in a language-neutral manner. Thus applications and people seeing the message do not have to understand the message text to be able to identify the message. This is very useful for customer support as well, since it does not depend on the reader to be able to read the language of the message.

The second data element is the message text, including placeholders (marked with %) for additional information. This form is consistent with the form for internationalization of messages used by many technologies (operating systems, programming environments, etc.). Use of this form enables translation of messages to different languages independent of program changes.

The third data element is a list of zero or more strings that represent the content to put in each placeholder defined in the message in the second data element with the first entry mapping to the placeholder %1.

## **B.2.1** Service exception

The Service exception is provided in an XML data type, using the following schema.

```
<xsd:complexType name="ServiceException">
  <xsd:sequence>
    <xsd:element name="messageId" type="xsd:string"/>
    <xsd:element name="text" type="xsd:string"/>
    <xsd:element maxOccurs="unbounded" minOccurs="0" name="variables" type="xsd:string"/>
    </xsd:sequence>
  </xsd:complexType>
```

When a service is not able to process a request, and retrying the request with the same information will also result in a failure, and the issue is not related to a service policy issue, then the service will issue a fault using the ServiceException fault message. A Service Exception uses the letters 'SVC' at the beginning of the message identifier. General 'SVC' service exceptions are defined in Appendix C.

Examples of Service exceptions include invalid input, lack of availability of a required resource or a processing error.

## **B.2.2** Policy exception

The policy exception is provided in an XML data type, using the following schema.

```
<xsd:complexType name="PolicyException">
  <xsd:sequence>
  <xsd:element name="messageId" type="xsd:string"/>
  <xsd:element name="text" type="xsd:string"/>
  <xsd:element maxOccurs="unbounded" minOccurs="0" name="variables" type="xsd:string"/>
  </xsd:sequence>
  </xsd:complexType>
```

When a service is not able to complete because the request fails to meet a policy criteria, then the service will issue a fault using the *Policy Exception* fault message. To clarify how a *Policy Exception* differs from a *Service Exception*, consider that all the input to an operation may be valid as meeting the required input for the operation (thus no *Service Exception*), but using that input in the execution of the service may result in conditions that require the service not to complete. A *Policy Exception* uses the letters 'POL' at the beginning of the message identifier. General 'POL' service exceptions are defined in Appendix C.

Examples of *Policy exceptions* include privacy violations, requests not permitted under a governing service agreement or input content not acceptable to the service provider.

## Appendix C. Common Exception Definitions

(Normative)

Note: The exception codes from 0001 to 0999 are inherited from ParlayX [ParlayX\_Common]. New exception codes defined by the individual OMA RESTful Network APIs occupy the range from 1000 to 1999. New common exception codes for the OMA RESTful Network APIs are defined in the range from 2000 to 2099. The range from 2100 - 2999 is reserved for future use. The range from 3000 - 3499 can be used for experimental or private purposes; these values will not be assigned in a specification.

## C.1 Service Exceptions

Faults related to the operation of the service, not including policy related faults, result in the return of a ServiceException message.

#### C.1.1.1 SVC0001: Service error

Name	Description
Messageld	SVC0001
Text	A service error occurred. Error code is %1
Variables	%1 Error code from service
HTTP status code(s)	400 Bad request

### C.1.1.2 SVC0002: Invalid input value

Name	Description
MessageId	SVC0002
Text	Invalid input value for message part %1
Variables	%1 - message part
HTTP status code(s)	400 Bad request

### C.1.1.3 SVC0003: Invalid input value with list of valid values

Name	Description
Messageld	SVC0003
Text	Invalid input value for message part %1, valid values are %2
Variables	%1 - message part
variables	%2 - list of valid values
HTTP status code(s)	400 Bad request

## C.1.1.4 SVC0004: No valid address(es)

Name	Description
------	-------------

MessageID	SVC0004
Text	No valid addresses provided in message part %1
Variables	%1 - message part
HTTP status code(s)	404 Not found, 400 Bad request

If the address is part of the resource URL, the status code 404 SHOULD be used; otherwise the status code 400 SHOULD be used.

## C.1.1.5 SVC0005: Duplicate correlator

Name	Description
MessageID	SVC0005
Text	Correlator %1 specified in message part %2 is a duplicate
Variables	%1 - correlator
	%2 - message part
HTTP status code(s)	409 Conflict

See section 5.5.2 for more information.

## C.1.1.6 SVC0006: Invalid group

<u> </u>	
Name	Description
MessageID	SVC0006
Text	Group %1 in message part %2 is not a valid group
Variables	%1 - identifier for the invalid group
	%2 - message part
HTTP status code(s)	400 Bad request

## C.1.1.7 SVC0007: Invalid charging information

Name	Description
MessageID	SVC0007
Text	Invalid charging information
Variables	None
HTTP status code(s)	400 Bad request

## C.1.1.8 SVC0008: Overlapping Criteria

Name	Description
MessageID	SVC0008
Text	Overlapped Criteria %1
Variables	%1 Message part with the overlapped criteria
HTTP status code(s)	400 Bad request

### C.1.1.9 SVC1000: No server resources available to process the request

Name	Description
MessageID	SVC1000
Text	No resources
Variables	None
HTTP status code(s)	503 Service unavailable

#### C.1.1.10 SVC2000: Service Error

This is similar to SVC0001, however, it allows a more structured error handling by communicating two variables: a machine-readable error code and an according human-readable description.

Name	Description
MessageID	SVC2000
Text	The following service error occurred: %1. Error code is %2.
Variables	%1 Description of the error
	%2 Error code
HTTP status code(s)	400 Bad request

## **C.2** Common Policy Exceptions

Faults related to policies associated with the service result in the return of a PolicyException message.

## C.2.1.1 POL0001: Policy error

Name	Description
MessageID	POL0001
Text	A policy error occurred. Error code is %1
Variables	%1 Error code from service - meaningful to support, and may be documented in product documentation

HTTP status code(s)	403 Forbidden

This exception represents a general, catch-all policy error. It can be used if no more information regarding the error is available, or if it is not intended that the network shares more detailed information with the application.

### C.2.1.2 POL0002: Privacy error

Name	Description
MessageID	POL0002
Text	Privacy verification failed for address %1, request is refused
Variables	%1 - address privacy verification failed for
HTTP status code(s)	403 Forbidden

## C.2.1.3 POL0003: Too many addresses

Name	Description
MessageID	POL0003
Text	Too many addresses specified in message part %1
Variables	%1 - message part
HTTP status code(s)	403 Forbidden

## C.2.1.4 POL0004: Unlimited notifications not supported

Name	Description
MessageID	POL0004
Text	Unlimited notification request not supported
Variables	None
HTTP status code(s)	403 Forbidden

## C.2.1.5 POL0005: Too many notifications requested

Name	Description
MessageID	POL0005
Text	Too many notifications requested
Variables	None
HTTP status code(s)	403 Forbidden

## C.2.1.6 POL0006: Groups not allowed

Name	Description
MessageID	POL0006
Text	Group specified in message part %1 not allowed
Variables	%1 - message part
HTTP status code(s)	403 Forbidden

## C.2.1.7 POL0007: Nested groups not allowed

Name	Description
MessageID	POL0007
Text	Nested group specified in message part %1 not allowed
Variables	%1 - message part
HTTP status code(s)	403 Forbidden

## C.2.1.8 POL0008: Charging not supported

Name	Description
MessageID	POL0008
Text	Charging is not supported
Variables	None
HTTP status code(s)	403 Forbidden

## C.2.1.9 POL0009: Invalid frequency requested

Name	Description
MessageID	POL0009
Text	Invalid frequency requested
Variables	None
HTTP status code(s)	403 Forbidden

## C.2.1.10 POL0010: Retention time interval expired

Name	Description
MessageID	POL0010
Text	Requested information unavailable as the retention time interval has expired.

Variables	None
HTTP status code(s)	404 Not found, 410 Gone, 403 Forbidden

In case the information that has become unavailable is addressed by a resource URL, the following applies: If the resource URL refers to a resource that has existed in the past and the server is aware of that fact, the status code 410 SHOULD be used; otherwise (if the server is not aware), the status code 404 SHOULD be used.

In all other cases, the status code 403 SHOULD be used.

### C.2.1.11 POL0011: Media Type not supported

Name	Description
MessageID	POL0011
Text	Media type not supported
Variables	None
HTTP status code(s)	406 Not acceptable, 403 Forbidden

If the media type was passed in the HTTP Accept header, the status code MUST be 406. Otherwise, it SHOULD be 403.

### C.2.1.12 POL0012: Too many description entries specified

Name	Description
MessageID	POL0012
Text	Too many description entries specified in message part %1
Variables	%1 – message part
HTTP status code(s)	403 Forbidden

## C.2.1.13 POL0013: Addresses duplication

Name	Description
MessageID	POL0013
Text	Duplicated addresses
Variables	%1 – duplicated addresses
HTTP status code(s)	400 Bad request

### C.2.1.14 POL1009: User not provisioned for service

Name	Description
MessageID	POL1009
Text	User has not been provisioned for %1

Variables	%1 – the name of the service
HTTP response	403 Forbidden

## C.2.1.15 POL1010: User suspended from service

Name	Description
MessageID	POL1010
Text	User has been suspended from %1
Variables	%1 – the name of the service
HTTP response	403 Forbidden

### C.2.1.16 POL1016: File size limit exceeded

Name	Description
MessageID	POL1016
Text	File size exceeds the limit %1
Variables	%1 – file size limit
HTTP response	403 Forbidden

## C.2.1.17 POL2000: Policy Error

This is similar to POL0001, however, it allows a more structured error handling by communicating two variables: a machine-readable error code and an according human-readable description.

Name	Description
MessageID	POL2000
Text	The following policy error occurred: %1. Error code is %2.
Variables	%1 Description of the error
	%2 Error code
HTTP status code(s)	403 Forbidden

## Appendix D. Deployment Considerations

(Informative)

Applications using the RESTful Network APIs can be categorized by their execution environment:

- Application is a RESTful client application executing in a server execution environment (e.g. a 3rd party application).
- Application is a RESTful client application executing in a mobile device execution environment.
- Application is a RESTful client application executing in a fixed device execution environment.
- Application is a RESTful client application executing in a browser execution environment.

A RESTful Network API client can execute in any of the above execution environments.

Issues that are dependent on the execution environment and can impact strategic deployment decisions, interoperability, and scalability include (non-exhaustive list):

- Security aspects (e.g. client application authentication)
- Delivery of notifications from server to client application. The mechanism for delivery of notifications may
  depend on the execution environment of the client application. A non-exhaustive list of notifications
  delivery mechanisms include:
  - Notifications sent from server to client application, for example:
    - i. There must be an active "listener" on the application host (in this case the client device), ready to receive the incoming notification via the HTTP protocol.
    - ii. This does not have to be the application itself, but at least some host service/client which can invoke the specific application when needed.
    - iii. In a client-server HTTP binding, this requires that the client has the support of an HTTP listener service.
  - Notifications retrieved by the client application using Long Polling at a Server-side Notification URL:
    - i. The client must have previously created a Notification Channel to obtain a Server-side Notification URL and a URL on which to perform Long Polling [REST\_Notif\_Channel].

While solutions to particular issues related to the client application execution environment are out-of-scope for the RESTful Network APIs, other OMA enablers should be re-used (where applicable) to address such particular issues.

# D.1 RESTful client application executing in a server execution environment

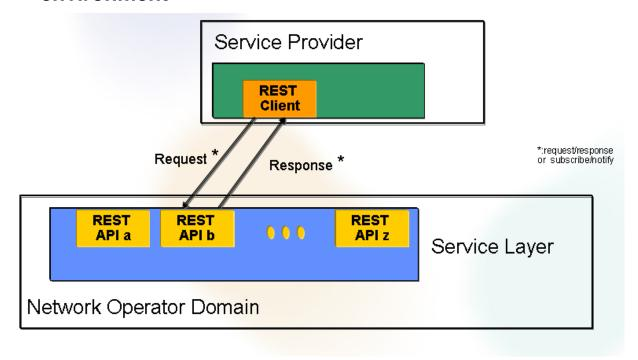
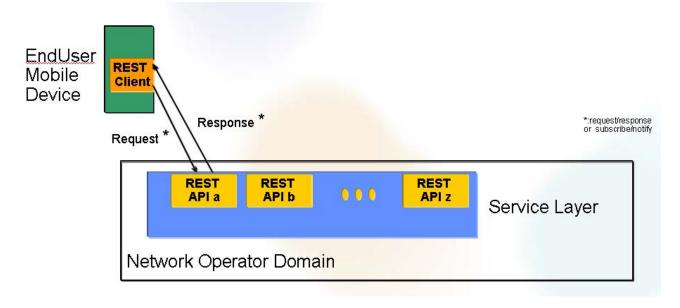


Figure 1 RESTful Network API accessed from a server execution environment (e.g. 3<sup>rd</sup> party Service Provider application)

The RESTful Network API exposed by the server deployed in the Network Operator service layer domain, may be accessed by a client application executing on a server resident in the Service Provider domain. This deployment can support all resources and operations specified in the RESTful Network APIs. There are no particular issues with support of notifications from a server to aclient application.

# D.2 RESTful client application executing in a mobile device execution environment



#### Figure 2 RESTful Network API accessed from a mobile device execution environment

The RESTful Network API exposed by a server deployed in the Network Operator service layer domain, may be accessed by a client application executing on an end user mobile device. This deployment can support most resources and operations specified in the API. There are however particular issues with support of notifications from server to client application:

- Typically in mobile devices, the client does not have the support for an HTTP listener service. The
  specified client notifications may have to be delivered by alternative means. OMA Push
  [OMA\_PUSH] should be considered to be used to deliver the notifications to the client application.
- It must be possible to actually deliver the notification to the client application, i.e. there must be no boundary across which the protocol is typically blocked. In a client-server HTTP binding, this will typically be an issue as
  - The client is typically within some private network behind a firewall (e.g. PLMN Operator mobile network or home network)
  - The client does not have a fixed IP address or an IP address that is resolvable via DNS.
  - o In such cases, a notification service such as OMA Push should be considered to be used to bridge the firewall border and resolve the target address of the notification to an actual client address.

# D.3 RESTful client application executing in a fixed device execution environment

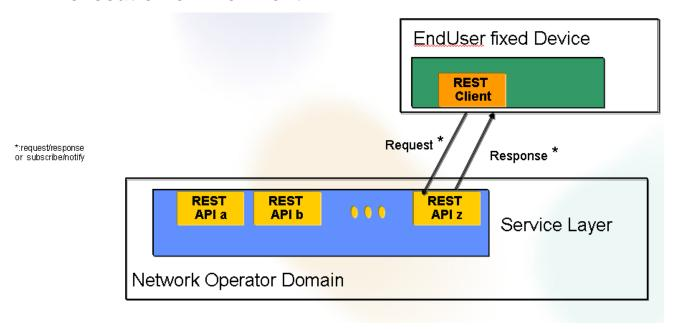


Figure 3 RESTful Network API accessed from a fixed device execution environment

The RESTful Network API exposed by a server deployed on the Network Operator service layer domain, may be accessed by a client application executing on a fixed device connected to the Network Operator.

This deployment can support most resources and operations specified in the API. Some issues with support of notifications from server to client applications may be similar to those mentioned in Appendix D.2. Solutions to those issues may however rely on other mechanisms (e.g. use of COMET).

## Appendix E. Authorization aspects

(Normative)

This appendix specifies how to use the OMA RESTful Network APIs in combination with some authorization frameworks.

### E.1 Use of Autho4API

RESTful Network APIs MAY support the authorization framework defined in [Autho4API\_10].

A RESTful Network API supporting [Autho4API\_10] SHALL conform to this section D.1.

## E.1.1 Endpoint URLs

The endpoint URL to which [Autho4API\_10] compliant clients send authorization requests SHALL be constructed as follows:

https://{serverRoot}/autho4api/{version}/authorize

The endpoint URL to which [Autho4API\_10] compliant clients send token requests SHALL be constructed as follows:

https://{serverRoot}/autho4api/{version}/token

The endpoint URL to which [Autho4API\_10] compliant clients send token revocation requests SHALL be constructed as follows:

https://{serverRoot}/autho4api/{version}/revoke

Where the request URL variables are:

Name	Description
IserverRoot	server base url: hostname+port+base path. Port and base path are OPTIONAL. Example: example.com/exampleAPI
version	version of the [Autho4API_10] framework, SHALL be "v1" without quotes

These endpoints SHALL be able to serve the requests for authorizations and tokens for any OMA RESTful Network API defining support for [Autho4API\_10], and for any version of this RESTful Network API.

## E.1.2 Scope values

## E.1.2.1 Naming and registration

Autho4API scope values defined by OMA RESTful Network API specifications SHALL follow the {OMAScopeValue} grammar defined in section 7.3.1.3 of [Autho4API\_10], with the additional following constraints:

Name	Description
ApiType	fixed string "rest"
Apildentification	identification of the OMA RESTful Network API (e.g. "messaging" without quotes)
Token	identification of a set of operations on a set of resources of this API (e.g. "out" without quotes), to be documented by the OMA RESTful Network API specification

[Autho4API\_10] scope values defined by OMA RESTful Network API specifications SHALL be registered with OMNA to the OMNA Autho4API Scope Value Registry [OMNA\_Autho4API].

#### E.1.2.2 Usage

The [Autho4API\_10] compliant client SHALL include in the first request of the authorization protocol defined in [Autho4API\_10] the scope parameter containing a space-delimited list of scope values belonging to OMNA Autho4API

Scope Value registry. The Authorization Server SHALL return an error response containing the error code appropriate to the protocol flow (e.g. "invalid\_scope") in the following cases:

- the scope parameter is missing;
- the requested scope is invalid, unknown, or malformed;
- the requested scope includes multiple scope values, and one of them is defined by the OMA RESTful Network API for the issuing of one-time access tokens only.