

OMA Offline Charging Interface Approved Version 1.1 – 09 Oct 2012

Open Mobile Alliance OMA-TS-Charging_Offline-V1_1-20121009-A

Use of this document is subject to all of the terms and conditions of the Use Agreement located at http://www.openmobilealliance.org/UseAgreement.html.

Unless this document is clearly designated as an approved specification, this document is a work in process, is not an approved Open Mobile AllianceTM specification, and is subject to revision or removal without notice.

You may use this document or any part of the document for internal or educational purposes only, provided you do not modify, edit or take out of context the information in this document in any manner. Information contained in this document may be used, at your sole risk, for any purposes. You may not use this document in any other manner without the prior written permission of the Open Mobile Alliance. The Open Mobile Alliance authorizes you to copy this document, provided that you retain all copyright and other proprietary notices contained in the original materials on any copies of the materials and that you comply strictly with these terms. This copyright permission does not constitute an endorsement of the products or services. The Open Mobile Alliance assumes no responsibility for errors or omissions in this document.

Each Open Mobile Alliance member has agreed to use reasonable endeavors to inform the Open Mobile Alliance in a timely manner of Essential IPR as it becomes aware that the Essential IPR is related to the prepared or published specification. However, the members do not have an obligation to conduct IPR searches. The declared Essential IPR is publicly available to members and non-members of the Open Mobile Alliance and may be found on the "OMA IPR Declarations" list at http://www.openmobilealliance.org/ipr.html. The Open Mobile Alliance has not conducted an independent IPR review of this document and the information contained herein, and makes no representations or warranties regarding third party IPR, including without limitation patents, copyrights or trade secret rights. This document may contain inventions for which you must obtain licenses from third parties before making, using or selling the inventions. Defined terms above are set forth in the schedule to the Open Mobile Alliance Application Form.

NO REPRESENTATIONS OR WARRANTIES (WHETHER EXPRESS OR IMPLIED) ARE MADE BY THE OPEN MOBILE ALLIANCE OR ANY OPEN MOBILE ALLIANCE MEMBER OR ITS AFFILIATES REGARDING ANY OF THE IPR'S REPRESENTED ON THE "OMA IPR DECLARATIONS" LIST, INCLUDING, BUT NOT LIMITED TO THE ACCURACY, COMPLETENESS, VALIDITY OR RELEVANCE OF THE INFORMATION OR WHETHER OR NOT SUCH RIGHTS ARE ESSENTIAL OR NON-ESSENTIAL.

THE OPEN MOBILE ALLIANCE IS NOT LIABLE FOR AND HEREBY DISCLAIMS ANY DIRECT, INDIRECT, PUNITIVE, SPECIAL, INCIDENTAL, CONSEQUENTIAL, OR EXEMPLARY DAMAGES ARISING OUT OF OR IN CONNECTION WITH THE USE OF DOCUMENTS AND THE INFORMATION CONTAINED IN THE DOCUMENTS.

© 2012 Open Mobile Alliance Ltd. All Rights Reserved.

Used with the permission of the Open Mobile Alliance Ltd. under the terms set forth above.

Contents

1. SC	COPE	5
	EFERENCES	
2.1	NORMATIVE REFERENCES	
2.2	INFORMATIVE REFERENCES	
	ERMINOLOGY AND CONVENTIONS	
3.1	CONVENTIONS	
3.2	DEFINITIONS	
3.3	ABBREVIATIONS	
	TRODUCTION	
	ESSAGES ON CH-1	
6. M	ESSAGE DESCRIPTIONS	10
6.1	CHARGING REQUEST MESSAGE	10
6.1		
6.1	1	
6.1	1	
6.1	1	
6.1		
6.2	CHARGING RESPONSE MESSAGE	
7. FL	LOWS	16
7.1	EVENT-BASED CHARGING MODEL	
7.2	SESSION-BASED CHARGING MODEL	17
8. BI	NDINGS OF OMA CH-1 INTERFACE TO PROTOCOLS	19
8.1	BINDING TO DIAMETER	
8.1		
	1.2 Diameter Commands used on CH-1	
	8.1.2.1 Accounting Request Command	
	8.1.2.2 Accounting Answer Command	
8.1		
8.1		
8.2	BINDING TO PAYMENT API	
8.2	· · · · · · · · · · · · · · · · · · ·	
	8.2.1.1 Interfaces and Operations	
	8.2.1.3 Binding-specific Flows	
8.2		
	8.2.2.1 Operations and Resources used on CH-1	
	8.2.2.2 Binding-specific Flows	28
•	8.2.2.3 Mapping of OMA Charging Data Elements to Message Parts	29
APPEN	NDIX A. CHANGE HISTORY	31
A.1	APPROVED VERSION HISTORY	31
APPEN	NDIX B. STATIC CONFORMANCE REQUIREMENTS (NORMATIVE)	32
B.1	SCR FOR THE DIAMETER BASED CHARGING ENABLER USER	
В.		
	1.2 SCR for Event-based Charging	
	1.3 SCR for Session-based Charging	
B.2	SCR FOR THE DIAMETER BASED CHARGING ENABLER	
B.2		
	2.2 SCR for Event-based Charging	
B.2		
B.3	SCR FOR CHARGING ENABLER BASED ON PARLAY X PAYMENT API	33

B.4 SCR FOR CHARGING ENABLER BASED ON RESTFUL PAYMENT API	33
Figures	
Figure 1: Messages	9
Flows	
Flow 1: Event-based Offline Charging	16
Flow 2: Session-based Offline Charging	17
Flow 3: Event-based Offline Charging with Parlay X binding	26
Flow 4: Event-based Offline Charging with REST binding	28
Tables	
Table 1: Charging Request message	13
Table 2: EventRequest	14
Table 3: StartRequest	14
Table 4: InterimRequest	14
Table 5: StopRequest	14
Table 6: Charging Response message	15
Table 7: Mapping to Diameter AVPs	22
Table 8: Summary of Diameter AVPs used on CH-1	24
Table 9: Summary of Web Service Interfaces and Operations used on CH-1	25
Table 10: Mapping to Web Services message parts	27
Table 11: Summary of REST Operations and Resources used on CH-1	28
Table 12: Mapping to REST Type Element parts	30

1. Scope

The charging architecture document [CHRG_AD] describes two different interfaces between the Charging Enabler User and the Charging Enabler: Offline charging interface (CH-1) and online charging interface (CH-2).

The scope of this document is to provide the technical specification of the CH-1 interface.

This document defines:

- The offline charging models, the logical messages, and messages types on the CH-1 interface.
- The OMA Charging Data Elements used in the logical messages with their descriptions.
- The flow of information exchanged between the Charging Enabler User and the Charging Enabler through time in different scenarios.
- Bindings of OMA CH-1 logical messages to a specific protocol (i.e. IETF Diameter accounting application [RFC3588], the SOAP protocol binding of Parlay X Web Services Payment API as specified in [TS29.199-6] or with the HTTP protocol binding as specified in the RESTful Network API for Payment [REST NetAPI Payment]) and its protocol messages.

2. References

2.1 Normative References

[CHRG_AD] "Charging Architecture", Open Mobile AllianceTM. OMA-AD-Charging-V1_1,

URL: http://www.openmobilealliance.org/

[CHRG DDS] "Charging Data", Open Mobile AllianceTM. OMA-DDS-Charging_Data-V1_0,

URL: http://www.openmobilealliance.org/

[CHRG_ONLINE] "OMA Online Charging Interface", Open Mobile AllianceTM. OMA-TS-Charging_Online-

V1_1, URL: http://www.openmobilealliance.org/

[IOPPROC] "OMA Interoperability Policy and Process", Version 1.11, Open Mobile AllianceTM, OMA-

ORG-IOP_Process-V1_11, URL: http://www.openmobilealliance.org/

[REST NetAPI Pay

ment]

"RESTful Network API for Payment", Version 1.0, Open Mobile AllianceTM, OMA-TS-REST_

NetAPI_Payment-V1_0, URL: http://www.openmobilealliance.org/

[RFC2119] "Key words for use in RFCs to Indicate Requirement Levels", S. Bradner, March 1997,

URL: http://www.ietf.org/rfc/rfc2119.txt

[RFC3588] "Diameter Base Protocol", P. Calhoun, J. Loughney, E. Guttman, G. Zorn, J. Arkko. September

2003, URL: http://www.ietf.org/rfc/rfc3588.txt

[RFC4005] "Diameter Network Access Server Application", P. Calhoun, G. Zorn, D. Spence, D. Mitton.

August 2005, URL: http://www.ietf.org/rfc/rfc4005.txt

[RFC4006] "Diameter Credit-Control Application", H. Hakala, L. Mattila, J-P. Koskinen, M. Stura, J.

Loughney. August 2005, URL: http://www.ietf.org/rfc/rfc4006.txt

[TS29.140] "Multimedia Messaging Service (MMS); MM10 Interface based on Diameter Protocol", 3GPP

TS29.140, URL: http://www.3gpp.org

[TS29.199-6] "Open Service Access (OSA); Parlay X Web Services; Part 6: Payment", 3GPP TS29.199-6,

URL: http://www.3gpp.org

[TS29.214] "Policy and Charging Control over Rx Reference Point", 3GPP TS29.214, URL:

http://www.3gpp.org

[TS32.299] "Telecommunication management; Charging management; Diameter Charging Applications",

3GPP TS32.299, URL: http://www.3gpp.org

2.2 Informative References

[OMA-DICT] "Dictionary for OMA Specifications", Version 2.9, Open Mobile AllianceTM, OMA-ORG-

Dictionary-V2_9,

URL: http://www.openmobilealliance.org/

3. Terminology and Conventions

3.1 Conventions

The key words "MUST", "MUST NOT", "REQUIRED", "SHALL", "SHALL NOT", "SHOULD", "SHOULD NOT", "RECOMMENDED", "MAY", and "OPTIONAL" in this document are to be interpreted as described in [RFC2119].

All sections and appendixes, except "Scope" and "Introduction", are normative, unless they are explicitly indicated to be informative.

3.2 Definitions

For the purposes of this document, the definitions given in [OMA-DICT] apply if they are not stated below.

CH-1 Offline Charging Interface
CH-2 Online Charging Interface

Charging Correlation See [OMA-DICT]
Charging Data Element See [OMA-DICT]

Charging Enabler A set of functions that enable other OMA enablers, applications, or other resources to charge service users.

Charging Event See [OMA-DICT]

Charging Request The charging information carried from the Charging Enabler User to the Charging Enabler in one

interaction, typically mapped on to a protocol message or a part of it.

Correlation See Charging Correlation.

Resource Any component, enabler, function or application that can send, receive, and process requests.

3.3 Abbreviations

3GPP 3rd Generation Partnership Project

ACA Accounting Answer
ACR Accounting Request

API Application Programming Interface

AVP Attribute Value Pair

CHRG Charging

HTTP HyperText Transfer Protocol

DDS Data Definition Specification

OMA Open Mobile Alliance

REST REpresentational State Transfer

RFC Request for Comments

SCR Static Conformance Requirements

SI Service Information
TS Technical Specification

4. Introduction

Offline charging is a process where charging information for resource usage is generated concurrently with usage of that resource. The charging information generated for offline charging does not have a real time effect on the service rendered nor does it affect service control.

The charging information is passed through a combination of logical charging functions that comprise the OMA Charging Enabler.

As a result of this process, charging information MAY be generated and transferred to a billing service provider e.g. for the purpose of subscriber billing, statistics etc and/or inter-operator settlement. A billing domain typically comprises post-processing systems such as the operator's billing system or billing mediation device.

The combination of the logical charging functions can be implemented by one or more physical entities.

5. Messages on CH-1

The offline charging interface supports two charging models, an Event-based charging model and a session-based charging model. In the Event-based charging model, the Charging Enabler User reports each service usage to the Charging Enabler with a single Charging Request. In the Session-based charging model, the Charging Enabler User sends several Charging Requests related to the same service usage to the Charging Enabler.

The messages in the offline charging interface are either requests or responses. Depending on the charging model, a request message reports either a one-time event (Event-based model), or a step in a series of events that correspond to a session (Session-based model). These result in four different types of request messages: EventRequest for the Event-based model, and StartRequest, InterimRequest, and StopRequest for the Session-based model (Figure 1). The type of the offline charging request is indicated by the value in OMA Charging Data Element "Request Type".

Each request message is acknowledged by a response message, in which the value for the OMA Charging Data Element "Request Type" SHALL be the same as in the corresponding request message. The outcome of the request is indicated with a result code that SHALL be included in the corresponding response. The resulting hierarchy of messages on the CH-1 interface is illustrated in Figure 1 below.

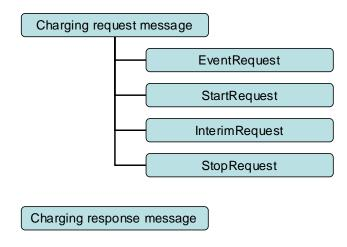


Figure 1: Messages

The request and response messages and their respective data elements are further described in Chapter 6.

The two offline charging models are described in more detail in Chapter 7. One set of flows describes the Event-based charging model, and another set describes the Session-based charging model.

6. Message Descriptions

6.1 Charging Request Message

The following table describes the data elements for the charging request message. Different request messages MAY carry different specific values in certain data elements. These specific values are described for each request type in clauses 6.1.1-5.

The "Category" column indicates whether the element is mandatory or optional.

The "Level" column allows the reader to clearly identify the hierarchy of data elements. Let's take the example of a data element "A" (level n) followed by data elements "B" and "C" (both being on level n+1). This means that element A comprises of element B and element C.

Level	OMA Charging Data Element	Category	Description
1	Request Type	Mandatory	This data element indicates the type of the Charging Request message.
1	Event Timestamp	Optional	This data element records the time at which the reported event occurred.
1	Service Context Id	Mandatory	This data element contains a value to identify the service/enabler specification in the context of which the charging events are interpreted. Data elements such as Service Identifier, Service Specific Units, contain service specific values that are defined within a particular service context identified in this data element.
	Info	rmation related to OM	A service usage
1	Application Server Id	Optional	This data element can be used to identify the application server providing the service and/or generating the charging information.
1	Application Session Id	Optional	This data element can be used to identify the application-level session to which the charging information relates. Note that the Session Id data element identifies the charging session between a charging enabler user and a charging enabler.
1	Delivery Status	Optional	This data element can be used to carry information related to the success status of service delivery.
1	Subscription Id	Optional	This data element identifies the end user's subscription
2	Subscription Type	Mandatory	This data element identifies which type of identifier is carried by the subscription-Id e.g.: email, MSISDN, IMSI, SIP URI
2	Subscription Data	Mandatory	This data element identifies the end user.
1	Correlation Id	Optional	This data element contains information to correlate offline charging requests generated by different service components of the application.
1	Time	Optional	This data element indicates the length of the used time in seconds.

Level	OMA Charging Data Element	Category	Description
1	Money	Optional	This data element specifies the monetary amount in the given currency. The Currency Code data element SHALL be included when this data element is included.
2	Unit Value	Mandatory	This data element describes a value for instance a monetary value. It consists of Value Digits and Exponent.
3	Value Digits	Mandatory	This data element contains the significant digits of a Unit Value without any decimal point.
3	Exponent	Optional	This data element contains the 10-x exponent that SHALL be applied to the Value Digits.
2	Currency Code	Optional	This data element specifies which currency is used in a monetary value described by the Money data element.
1	Input Octets	Optional	This data element contains the number of used octets that can be/have been received from the end user.
1	Output Octets	Optional	This data element contains the number of used octets that can be/have been sent to the end user.
1	Service Specific Units	Optional	This data element specifies the number of service- specific units (e.g., number of events, points) in a selected service. The service specific units always refer to the service identified in the Service Identifier data element
1	Service Identifier	Optional	This data element contains the identifier of a specific service within the given service context, e.g, operation type.
1	Service Key	Optional	This data element can be used to identify the particular service item delivered.
1	User Equipment Info	Optional	This data element indicates the identity and capability of the terminal the end-user is using.
2	User Equipment Info Type	Mandatory	User Equipment Info Type defines the type of user equipment information contained in User Equipment Info Value, e.g. IMEI or MAC.
2	User Equipment Info Value	Mandatory	This data element contains the identity of the user equipment.
1	Message Body	Optional	This grouped data element contains information related to content exchanged in a message.
2	Content Type	Mandatory	This data element identifies the type of content, for example using MIME types.
2	Content Length	Mandatory	This data element identifies the length of content.
2	Content Disposition	Optional	This data element indicates how the message body or a message body part is to be interpreted (e.g. session, render),
2	Originator	Optional	This data element indicates the originating party of the message body.
1	Participant Group	Optional	This grouped data element contains information on a participant to a service-level session.
2	Called Party Address	Optional	This data element identifies an individual participant to a service-level session.
1	Role of Node	Optional	This data element can be used to identify the role of the node generating the charging event in the service event, e.g. sending, receiving, controlling and participating.

Level	OMA Charging Data Element	Category	Description
1	Role of User	Optional	This data element can be used to identify the role of the user which the charging event relates to in the service event, e.g. session owner or participant.
1	Application Service Type	Optional	This data element can be used to differentiate between the different roles of a node within service events, e.g. the sending and receiving roles of participating and controlling functions.
1	Number Of Participants	Optional	This data element can be used to indicate the number of parties involved in the service event, e.g. participating a session.
1	Calling Party Address	Optional	This data element can be used to identify the party initiating the service event, e.g. the sender of a message. The initiating party is usually indicated in the Subscription Id data element in its role as the charged party. However, the charged party may also be some other party while the actual initiating party still needs to be identified.
1	Called Party Address	Optional	This data element can be used to identify the receiving party of a communication or the party that is the target of an operation (other than the initiator).
1	Group Name	Optional	This data element can be used to indicate the identifier of a group related to the event, e.g. a pre-defined distribution group in a messaging service.
1	Application Charging Identifier	Optional	This data element holds an identifier that enables the correlation of various records pertaining to the same session.
1	Inter-Operator Id	Optional	The IOI identifies both originating and terminating networks involved in a session/transaction.
2	Originating IOI	Optional	Identifies the originating network.
2	Terminating IOI	Optional	Identifies the terminating network.
1	Transit IOI List	Optional	The list of IOI identifiers for transit.
1	NNI Information	Optional	The NNI identifies the interconnection.
2	Session Direction	Optional	This data element indicates whether the NNI is used for an inbound or outbound service request on the control plane
2	NNI Type	Optional	This data element indicates whether the type of used NNI is non-roaming, roaming with loopback routing, or roaming without loopback routing.
2	Relationship Mode	Optional	This data element indicates whether the other functional entity (contact point of the neighbouring network) is regarded as part of the same trust domain.
2	Neighbour Node Address	Optional	This data element holds the control plane IP address of the neighbouring network contact point that handles the service request in case of interconnection and roaming.
1	Access Network Information	Optional	This data element can be used to carry information related to the access network used if available.
1	Total Number of Messages Sent	Optional	This data element can be used to indicate the number of individual messages sent by the user. However, the number does not necessarily correspond to the number of message actually delivered.
1	Total Number of Messages Exploded	Optional	This data element can be used to indicate the total number of messages exploded by the IM server.

Level	OMA Charging Data Element	Category	Description
1	Number of Messages Successfully Sent	Optional	This data element indicates the number of individual messages sent by the user that were successfully delivered to at least one recipient.
1	Number of Messages Successfully Exploded	Optional	This data element can be used to indicate the total number of messages exploded by the IM server that were successfully delivered.
1	SIP Method	Optional	This data element can be used to identify the SIP Method triggering the charging event.
1	Expires	Optional	The Expires data element indicates the relative time after which the SIP message expires.
1	Cause Code	Optional	This data element can be used to indicate the returned SIP status code for the service request.
1	Time Stamps	Optional	This data element can be used to carry timestamps of a service delivery operation.
2	SIP Request Timestamp	Optional	This data element can be used to carry a timestamp related to the start of a service delivery operation.
2	SIP Request Timestamp Fraction	Optional	This data element holds the miliseconds fraction in relation to SIP Request Timestamp.
2	SIP Response Timestamp	Optional	This data element can be used to carry a timestamp related to the end of a service delivery operation.
2	SIP Response Timestamp Fraction	Optional	This data element holds the miliseconds fraction in relation to SIP Response Timestamp.
1	Content ID	Optional	This data element will be used as identifier sets by the Content Provider, and unique within the DCD Service Provider's domain.
1	Content provider ID	Optional	This data element will be used as the globally unique identity of the content provider within the DCD Server Domain.

Table 1: Charging Request message

6.1.1 Event-based, and Session-based message descriptions

As implied earlier in Chapter 5, in the Event–based charging model, an EventRequest is generated for a one-time event, i.e. it is not a step in a series of events that correspond to a session. Thus, the Charging Enabler User utilizes EventRequest to report each service usage to the Charging Enabler with a single charging request, independent from any other charging request (see the flow in Section 7.1).

In contrast, in the Session-based charging model, a session consists of several events that are related with each other: StartRequest, InterimRequest and StopRequest are used when the Charging Enabler User is aware that the interaction with the Charging Enabler spans over a period of time, or consists of a predictable series of events. In the Session-based charging model a charging request always consists of one StartRequest, one StopRequest, and zero or more InterimRequests inbetween (see the flow in Section 7.2).

6.1.2 EventRequest

The EventRequest is used in the Event-based charging model to describe a single, disctinct event.

The message structure for the EventRequest is inherited from the Charging Request message description. For data elements, where specific values exist, these are listed in Table 2 below.

OMA Charging Data Element	Values
Request Type	EVENT_RECORD
Request Number	0

Table 2: EventRequest

6.1.3 StartRequest

The StartRequest message is used in the Session-based charging model to record an event that indicates the start of a charging session. The StartRequest is the first message in a charging session.

The message structure for the StartRequest is inherited from the Charging Request message description. For data elements, where specific values exist, these are listed in Table 3 below.

OMA Charging Data Element	Values
Request Type	START_RECORD
Request Number	0

Table 3: StartRequest

6.1.4 InterimRequest

The InterimRequest is used in the Session-based charging model to record an event that is not the first or last event in a charging session. It MAY be sent on regular intervals or based on other triggers defined for the service. There MAY be multiple interim requests for the same ongoing session.

The message structure for the InterimRequest is inherited from the Charging Request message description. For data elements, where specific values exist, these are listed in Table 4 below.

OMA Charging Data Element	Values
Request Type	INTERIM_RECORD
Request Number	n>0

Table 4: InterimRequest

6.1.5 StopRequest

The StopRequest is used in the Session-based charging model to record an event that indicates the end of an ongoing charging session, i.e. an event that indicates that it is the last event in that charging session.

The message structure for the StopRequest is inherited from the Charging Request message description. For data elements, where specific values exist, these are listed in Table 5 below.

OMA Charging Data Element	Values
Request Type	STOP_RECORD
Request Number	n+1 (n = last InterimRequest)

Table 5: StopRequest

6.2 Charging Response Message

The Charging Response message is the acknowledgement message to one of the Charging Request messages described above. The type of the corresponding Charging Request message is indicated by the value of the OMA Charging Data Element "Request Type".

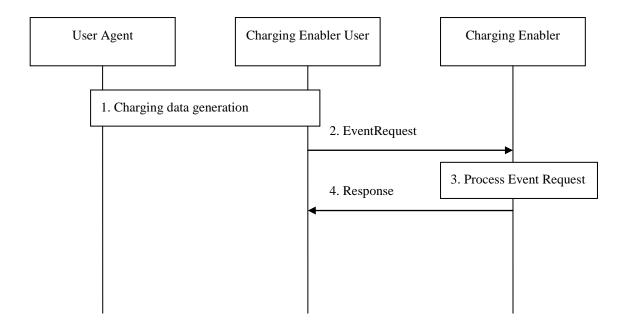
The following table defines the data elements for a Charging Response message.

Level	OMA Charging Data Element	Category	Description
1	Result Code	Mandatory	This data element indicates the result of a particular
			request.
1	Request Type	Mandatory	This data element indicates the type of the
			corresponding Charging request message.
1	Event Timestamp	Optional	This data element records the time at which the
			reported event occurred.

Table 6: Charging Response message

7. Flows

7.1 Event-based Charging Model

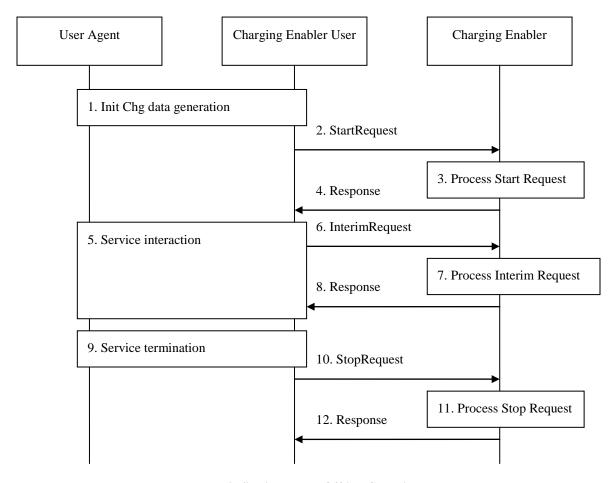


Flow 1: Event-based Offline Charging

The above flow depicts the Event-based charging model and the generation of the EventRequest message and a response to it. Here, each message sent by the Charging Enabler User towards the Charging Enabler is self contained, meaning that it contains enough information for the Charging Enabler to record a charge.

- 1. "Charging Data generation": The user invokes a service that is supported by the Charging Enabler User, and charging data is generated.
- 2. **"EventRequest"**: As a result of the service usage, the Charging Enabler User invokes the CH-1 interface and calls the Charging Enabler.
- 3. "Process Event Request": The Charging Enabler processes, and records the event
- 4. "Response": The Charging Enabler answers the Charging Enabler User with a generated offline charging response.

7.2 Session-based Charging Model



Flow 2: Session-based Offline Charging

This is a possible flow for Session-based Offline Charging. In addition to the Event-based Offline Charging in Section 7.1, in this flow the Charging Enabler User MAY send a sequence of partial information which is then aggregated by the Charging Enabler into a final charge.

- 1. "Init Chg data generation": the user invokes a service that is supported by the Charging Enabler User.
- 2. "StartRequest": The Charging Enabler User invokes CH-1, and sends in the initial StartRequest a request indicating to start a logical session that is associated with the service interaction. The StartRequest charging request message MAY also convey information describing the service and identifying the subscriber.
- 3. "Process Start request": The Charging Enabler starts the charging session, and records the event.
- 4. "Response": The Charging Enabler responds with "received and recorded" or with information about failure.
- 5. "Service Interaction": The subscriber is using the service.
- 6. "InterimRequest": As the service usage proceeds, the Charging Enabler User sends the charging information it has collected so far using the CH-1 interface due to either intermediate timer expiry or charging condition changes recognized at the Charging Enabler User. The periodicity MAY be conveyed in a data element coming from the Charging Enabler. This message MAY occur zero or more times.

- 7. "Process Interim request": The Charging Enabler processes and records the event.
- 8. "Response": The Charging Enabler responds with "received and recorded" or with information about failure.
- 9. "Service Termination": The subscriber decides to terminate the service.
- 10. "**StopRequest**": The Charging Enabler User sends final charging information to the Charging Enabler. This message implies that the session opened by the initial StartRequest SHALL be closed.
- 11. "Process Stop request": The Charging Enabler records the event and closes the session.
- 12. "Response": The Charging Enabler responds with "received and recorded" or with information about failure.

8. Bindings of OMA CH-1 Interface to Protocols

This chapter describes the mapping of the OMA Charging Data Elements described in Chapter 6 to the actual protocol(s) utilized on the CH-1 interface.

8.1 Binding to Diameter

8.1.1 Basic Principles

The CH-1 interface is based on the re-use of the basic functionality of Diameter Accounting, as defined by the Diameter Base Protocol in IETF [RFC3588]. Any mandatory element of the RFC SHALL be supported.

The Charging Enabler User maps to the Diameter Client in the sense that it is the entity monitoring the service usage, generating charging data, and sending the charging requests to the Diameter Server. The client SHALL implement the accounting state machine as described in [RFC3588]. The Charging Enabler maps to the Diameter Server in the sense that it is the entity receiving and acknowledging the charging requests, and storing the charging records. The server SHALL implement the accounting state machine "SERVER, STATELESS ACCOUNTING" as specified in [RFC3588], i.e. there is no order in which the server expects to receive the accounting information.

In the definition of the Diameter Commands, the AVPs that are specified in the referenced specifications but not used by the OMA Charging Enabler are marked with strikethrough in grey, e.g. [Acet Multi-Session Id]. If such parameters are present, they will not constitute an error. The bracket conventions and the asterisk (*) below SHALL be used as described in [RFC3588].

8.1.2 Diameter Commands used on CH-1

On the CH-1 interface requests are sent from the Charging Enabler User to the Charging Enabler and responses are sent from the Charging Enabler to the Charging Enabler User. The Accounting Request (ACR) commands are used to communicate Event-based and Session-based requests. The Accounting Answer (ACA) commands are used to communicate Event-based and Session-based responses.

The following additional Diameter Base messages as specified in [RFC3588] SHALL also be supported by the Charging Enabler:

- Capability-Exchange-Answer (CEA);
- Device-Watchdog-Request (DWR) and Device-Watchdog-Answer (DWA);
- Disconnect-Peer-Request (DPR) and Disconnect-Peer-Answer (DPA);

and by the Charging Enabler User:

- Capability-Exchange-Request (CER);
- Device-Watchdog-Request (DWR) and Device-Watchdog-Answer (DWA);
- Disconnect-Peer-Request (DPR) and Disconnect-Peer-Answer (DPA).

8.1.2.1 Accounting Request Command

The ACR command is sent from the Charging Enabler User to the Charging Enabler in order to send charging information for the requested resource usage. This command is used for both Event-based and Session-based requests. The distinction is made accordingly to the value carried in the Accounting-Record-Type AVP: EVENT_RECORD (value 1) for an Event-based request, START_RECORD (value 2), INTERIM_RECORD (value 3) and STOP_RECORD (value 4) for a Session-based request.

The message format is the following:

```
<ACR> ::= < Diameter Header: 271, REQ, PXY >
          < Session-Id >
            Origin-Host }
            Origin-Realm }
            Destination-Realm }
            Accounting-Record-Type
          { Accounting-Record-Number }
          [ Acct-Application-Id ]
          [ Vendor Specific Application Id ]
          [ User-Name ]
          [ Accounting Sub Session Id ]
          [ Acct Session Id ]
          [ Acct-Multi-Session-Id ]
          [ Acct-Interim-Interval ]
          [ Accounting Realtime Required ]
          [ Origin-State-Id ]
          [ Event-Timestamp ]
         [ Proxy-Info ]
        * [ Route-Record ]
          [ Service-Context-Id ]
          [ Service-Information ]
        * [ AVP ]
```

8.1.2.2 Accounting Answer Command

The ACA command is sent from the Charging Enabler to the Charging Enabler User in response to an ACR command and is used in order to acknowledge the reception of the charging data. This command is used for both Event-based and Session-based responses. The distinction is made accordingly to the value carried in the Accounting-Record-Type AVP. The value of this AVP will be the same one contained in the same AVP of the corresponding request.

The message format is the following:

```
<ACA> ::= < Diameter Header: 271, PXY >
          < Session-Id >
           Result-Code
            Origin-Host }
            Origin-Realm }
            Accounting-Record-Type }
          { Accounting-Record-Number }
          [ Acct-Application-Id ]
          [ Vendor Specific Application Id ]
          [ User-Name ]
          [ Accounting Sub Session Id ]
          [ Acct-Session-Id ]
          [ Acct-Multi-Session-Id ]
          [ Error-Reporting-Host ]
          [ Acct-Interim-Interval ]
          [ Accounting Realtime Required ]
          [ Origin-State-Id ]
          [ Event-Timestamp ]
         [ Proxy-Info ]
```

8.1.3 Mapping of OMA Charging Data Elements to AVPs

The following table describes the mapping of the OMA Charging Data Elements to the Diameter AVPs, which are re-used from [RFC3588], [RFC4005], [RFC4006] or [TS32.299]. Mapping of OMA Charging Data Elements to AVPs defined by OMA can be found from [CHRG_DDS].

Access Network Information Input Octets Output Octets Accounting-Input-Octets Accounting-Input-Octets Accounting-Record-Number Request Number Request Type Acct-Session-Time Application Server Id Application Service Type Application-Service-Type Application Service Type Application-Service-Type Application Service Type Application-Service-Type Contentlange Content Service-Specific-Units Called Party Address Called-Party-Address Called-Party-Address Calling-Party-Address Calling-Party-Address Calling-Party-Address Cause-Code Content Disposition Content ID Content-Disposition Content-Ing-Departy-Address Content-Ing-Departy-Address Content-Ing-Departy-Code Content-Ing-Departy-Code Content-Type Content-Type Content-Type Content-Type Content-Type Content-Type Content-Type Currency-Code Delivery Status Delivery-Status Delivery-Status Delivery-Status Event-Timestamp Expires Expired Expired Expired Expire	OMA Charging Data Element	Diameter AVP
Input Octets Output Octets Accounting-Input-Octets Accounting-Quiput-Octets Request Number Accounting-Record-Number Acquest Type Accounting-Record-Number Accuser-Input-Octets Accounting-Record-Number Acquest Type Accounting-Record-Number Acct-Session-Time Application Service Type Application-Service-Type Application Service Type Application Session Id Application-Session-Id Correlation Id Billing-Information Correlation Id Money CC-Money Service Specific Units CC-Service-Specific-Units Called Party Address Calling-Party-Address Calling-Party-Address Calling-Party-Address Calling-Party-Address Calling-Party-Address Calling-Party-Address Calling-Party-Address Cause-Code Content Disposition Content-Length Content-Length Content-Length Content-Length Content-Length Content-Type Cortent-Type Currency-Code Delivery Status Delivery-Status Event Timestamp Expires Expires Expires Expires Exponent Exponent Application Charging Identifier Inter-Operator Id Inter-Operator-Identifier Inter-Operator Id Message Body Message-Body Neighbour-Node-Address NNI Information NNI Type NNI-Type Number of Messages Successfully Exploded Number of Messages Successfully Sent Number of Messages Successfully Sent Number of Messages Successfully Sent Number of Participants Number-of-Participants Originatior Originatior Originatior Participant Group Participant-Group Group-Name Relationship Mode Result-Code Role of Node Role of User Po-C-User-Role		
Output Octets Request Number Request Type Accounting-Record-Number Request Type Accounting-Record-Type Time Act-Session-Time Application Server Id Application Service Type Application Service Type Application Session Id Correlation Id Billing-Information Money CC-Money Service Specific Units CC-Service-Specific-Units Called Party Address Called Party Address Calling Party Address Calling Party Address Caluse-Code Content Disposition Content ID Content ID Content ID Content-ID Content Length Content-Provider-ID Content Type Currency-Code Delivery Status Delivery-Status Event Timestamp Expires Expires Exponent Application Charging Identifier Inter-Operator Id Message Body Neighbour-Node Address NNI Information NNI Type Number of Messages Successfully Sent Number of Messages Successfully Sent Origination Originator Participants Originator Participants Originator Participant Group Group Name Relationship Mode Result-Code Role of User Po-C-User-Role Role of User		
Request Number Request Type Accounting-Record-Type Accounting-Record-Type Accounting-Record-Type Application Server Id Application Service Type Application Service Type Application Session Id Application-Session-Id Application Session Id Application-Session-Id Correlation Id Billing-Information Money CC-Money Service Specific Units CC-Service-Specific-Units Called Party Address Called Party Address Called Party Address Calling Party Address Cause-Code Content Disposition Content Disposition Content Length Content-Length Content-Length Content-Type Content-Type Currency Code Delivery Status Delivery-Status Event Timestamp Expires Exponent Application Charging Identifier Inter-Operator Id Message Body Neighbour Node Address NNI Information NNI-Type Number of Messages Successfully Exploded Number of Messages Successfully Sent Code Number of Messages Successfully Sent Group Ame Relationship Mode Relationship Mode Result-Code Role of Node Role of User Role of User Roc-User-Role Role of User Roc-User-Role Role of User Record-Type Accounting-Record-Type Accounting-Record-Type Accurring-Record-Type Application-Service-Identifier Inter-Operator-Identifier Inter-Operator-Identifier Number-of-Messages-Successfully-Exploded Role of Node Role of Node Role of Node Result-Code Role of Node Role of Oc-Server-Role Role of User	-	
Request Type Time Acct-Session-Time Application Server Id Application Service Type Application Service Type Application-Service-Type Application-Service-Type Application-Service-Type Application-Session-Id Correlation Id Billing-Information Money CC-Money Service Specific Units CC-Service-Specific-Units Called Party Address Called-Party-Address Calling-Party-Address Calling-Party-Address Cause-Code Content Disposition Content-ID Content-ID Content Length Content-ID Content-Type Content-Type Currency Code Delivery Status Event Timestamp Expires Exponent Application Charging Identifier Inter-Operator Id Message Body Neighbour Node Address NNI Information NNI-Information NNI-Type Number of Messages Successfully Exploded Number of Messages Successfully Servicipant Code Role of Node Relationship Mode Relationship Mode Relationship Mode Relationship Mode Relationship Mode Relation For-Ver-Role Role of User Role of User Role of User Role of User Result-Code Role of Olser Role of User Result-Code Role of Olser Role of User Result-Code Role of Olser		
Time Acct-Session-Time Application Server Id Application-Server-Id Application Service Type Application-Service-Type Application Session Id Application-Session-Id Correlation Id Billing-Information Money CC-Money Service Specific Units CC-Service-Specific-Units Called Party Address Called Party Address Calling Party Address Calling Party Address Calling Party Address Calling-Party-Address Cause-Code Content Disposition Content ID Content-ID Content ID Content ID Content Provider ID Content Type Content-Type Currency Code Delivery Status Event Timestamp Expires Exponent Application Charging Identifier Inter-Operator Id Message Body Neighbour Node Address Neighbour-Node-Address NNI Information NNI Type NNI Information NNI Type Number of Messages Successfully Exploded Number of Messages Successfully Sent Number of Participants Originator Poc-Gorel Fool Code Relationship Mode Relationship Mode Result-Code Role of Node Role of Node Role of Node Role of User Role Application-Service-Type Application-Service-Type Application-Service-Type Application-Service-Type Application-Service-Type Application-Service-Type Called-Party-Address Nounber-of-Messages-Successfully-Exploded Role of Node Role of Node Role of Node Role of Node Role of Osc-Server-Role Role of User	-	
Application Service Type Application Session Id Application-Session-Id Application Session Id Application-Session-Id Billing-Information CC-Money CC-Money Service Specific Units CC-Service-Specific-Units Called Party Address Called-Party-Address Calling Party-Address Calling Party-Address Calling Party-Address Cause-Code Content Disposition Content ID Content-ID Content ID Content Forwider ID Content-Length Content-Length Content-Type Content-Type Content-Type Content-Type Corrency-Code Delivery Status Event Timestamp Expires Expires Exponent Application Charging Identifier Inter-Operator Id Message Body Neighbour Node Address NNI Information NNI Type Number of Messages Successfully Sent Number of Messages Successfully Sent Number of Participants Originating IOI Originator Participant Group Group Name Relationship Mode Result-Code Role of Node Role of User Poc-User-Role	Time	
Application Service Type Application Session Id Application-Session-Id Application Session Id Application-Session-Id Billing-Information CC-Money CC-Money Service Specific Units CC-Service-Specific-Units Called Party Address Called-Party-Address Calling Party-Address Calling Party-Address Calling Party-Address Cause-Code Content Disposition Content ID Content-ID Content ID Content Forwider ID Content-Length Content-Length Content-Type Content-Type Content-Type Content-Type Corrency-Code Delivery Status Event Timestamp Expires Expires Exponent Application Charging Identifier Inter-Operator Id Message Body Neighbour Node Address NNI Information NNI Type Number of Messages Successfully Sent Number of Messages Successfully Sent Number of Participants Originating IOI Originator Participant Group Group Name Relationship Mode Result-Code Role of Node Role of User Poc-User-Role	Application Server Id	Application-Server-Id
Application Session Id Correlation Id Billing-Information Money CC-Money Service Specific Units Called Party Address Called-Party Address Calling-Party Address Calling-Party Address Cause Code Content Disposition Content-ID Content-ID Content-Length Content-ID Content-Type Content-Type Corrency Code Delivery Status Event Timestamp Expires Exponent Application Charging Identifier Inter-Operator Id Message Body Neighbour Node Address NNI Information NNI Type Number of Messages Successfully Sent Number of participants Originator Originator Group Name Relationship Mode Result code Role of Node Role of Node Role of Node Role of Viser Party-Address Calling-Party-Address Calling-Party-Address Calling-Party-Address Calling-Party-Address Called-Party-Address Called Party-Address Calle		
Correlation Id Money CC-Money Service Specific Units CC-Service-Specific-Units Called Party Address Calling-Party Address Calling-Party Address Calling-Party-Address Cause-Code Content Disposition Content ID Content-ID Content-Length Content-Length Content-Type Content-Type Content-Type Cortent-Type Currency-Code Delivery-Status Event-Timestamp Expires Expires Exponent Application Charging Identifier Inter-Operator Id Message Body Neighbour Node Address NNI Information NNI Type Number of Messages Successfully Sent Number of Participants Originator Participant Group Group Name Relationship Mode Result code Role of Vser Role CC-Service-Specific-Units CC-Service-Specific-Units CC-Service-Specific-Units CC-Service-Specific-Units CC-Service-Specific-Units CC-Service-Specific-Units Called-Party-Address Calling-Party-Address Calling-Party-Address Calling-Party-Address Calling-Party-Address Called-Party-Address Called-Party-Address Called-Party-Address Called-Party-Address Called-Party-Address Called-Party-Address Called-Party-Address Called-Party-Address Calling-Party-Address Calling-Party-Address Calling-Party-Address Called-Party-Address Called-Party-Address Called-Party-Address Called-Party-Address Calling-Party-Address Called-Party-Address Called-Party-Address Namber-of-Participants Originator	**	
Money CC-Money Service Specific Units CC-Service-Specific-Units Called Party Address Calling Party Address Calling Party Address Cause Code Content Disposition Content ID Content Length Content Type Content Type Currency Code Delivery Status Event Timestamp Expires Exponent Application Charging Identifier Inter-Operator Id Message Body Neighbour Node Address NNI Information NNI Type Number of Messages Successfully Sent Number of Participants Originating IO Originator Participant Group Group Name Relationship Mode Relationship Mode Relationship Mode Relationship Mode Relationship Mode Relation Shi Cause-Code Called-Party-Address C	* *	
Service Specific Units Called Party Address Called Party Address Calling Party Address Calling Party Address Cause Code Content Disposition Content ID Content Length Content Provider ID Content Type Currency Code Delivery Status Event Timestamp Expires Exponent Application Charging Identifier Inter-Operator Id Message Body Neighbour Node Address NNI Information NNI Type Number of Messages Successfully Event Mumber of participants Originating IO Originator Grup Name Relationship Mode Result-Code Role of Viser Rode Role of Viser Rode Role of User Rode Called-Party-Address Called-Party-Address Called-Party-Address Called-Party-Address Called-Party-Address Called-Party-Address Called-Party-Address Called-Party-Address Called-Party-Address Calling-Party-Address Content-Disposition Content-ID Content-ID Content-ID Content-ID Content-ID Content-ID Content-ID Content-ID Content-Partus Exponent Exponent Content-Partus Exponent Exponen		
Called Party Address Calling Party Address Calling Party Address Cause Code Content Disposition Content ID Content Length Content provider ID Content Type Currency Code Cevent Timestamp Event Timestamp Expires Exponent Application Charging Identifier Inter-Operator Id Message Body Neighbour Node Address NNI Information NNI Type Number of Messages Successfully Exploded Number of participants Originating IOI Originator Participant Group Group Name Relationship Mode Relationship Mode Relation Shi Content Participants Cause-Code Cause-Code Cause-Code Cause-Code Cause-Code Cause-Code Cause-Code Cause-Code Content-ID Content ID Content -ID Content-Length Content-Provider-ID Content-Type Content-Type Content-Type Content-Type Currency-Code C	•	
Calling Party Address Cause Code Cause Code Content Disposition Content ID Content Length Content provider ID Content Type Currency Code Centent Timestamp Centent Timestamp Centent Timestamp Centent Timestamp Centent Timestamp Event Timestamp Expires Exponent Application Charging Identifier Inter-Operator Id Message Body Neighbour Node Address NNI Information NNI Type Number of Messages Successfully Exploded Number of participants Originating IOI Originator Participant Group Group Name Relationship Mode Result code Role of User Rontent Disposition Content-Disposition Content-Disposition Content-Disposition Content-ID Content-ID Content-ID Content-ID Content-ID Content-ID Content-ID Content-ID Content-Disposition Content-ID Content-ID Content-ID Content-ID Content-Disposition Content-ID Content-Disposition Content-ID Content-Disposition Content-ID Content-ID Content-Disposition Content-ID Content-ID Content-ID Content-ID Content-ID Content-ID Content-Disposition Content-ID Con		
Cause Code Content Disposition Content ID Content Length Content Length Content provider ID Content Type Content Type Content Type Corrency Code Delivery Status Event Timestamp Expires Exponent Application Charging Identifier Inter-Operator Id Message Body Neighbour Node Address NNI Information NNI Type Number of Messages Successfully Sent Number of participants Originating IOI Originator Participant Group Group Name Relationship Mode Result code Role of Node Role Orment-Disposition Content-Disposition Content-ID Content-Disposition Content-ID Content-Provider-ID Content-Pro	*	·
Content Disposition Content ID Content Length Content Length Content provider ID Content Type Content Type Corrency-Code Delivery Status Event Timestamp Expires Expires Exponent Application Charging Identifier Inter-Operator Id Message Body Neighbour Node Address NNI Information NNI-Type Number of Messages Successfully Sent Number of Participants Originating IOI Originator Participant Group Group Name Relationship Mode Result code Role of Node Role Content-Disposition Content-ID Content-Length Content-Length Content-JD Content-Length Content-JD Content-Jpe Content-Type Content-Type Content-Type Lendar-Type Content-Type Content-Type Content-Type Lendar-Type Content-Type Content-Type Lendar-Type Content-Type Content-Type Content-Type Lendar-Type Lendar-Timestamp Expires Expir		
Content ID Content Length Content Length Content provider ID Content Type Content Type Currency Code Delivery Status Event Timestamp Expires Expires Exponent Application Charging Identifier Inter-Operator Id Message Body Neighbour Node Address NNI Information NNI Type Number of Messages Successfully Exploded Number of participants Originating IOI Originator Participant Group Group Name Relationship Mode Relationship Mode Relation Shi Content-Length Content-Length Content-Type Currency-Code Result-Code Poc-Server-Role Role of User Content-Type Content-Type Content-Type Content-Type Content-Type Content-Type Content-Type Content-Tope Currency-Code Currency-Code Content-Type Content-Type Content-Type Content-Type Currency-Code Currency-Code Content-Type Currency-Code Content-Type Currency-Code Content-Type Content-Type Currency-Code Currency-Code Content-Type Currency-Code Code Content-Type Currency-Code Content-Type Currency-Code Content-Timestamp Content-Timestamp Content-Timestamp Content-Timestamp Currency-Code Content-Timestamp Currency-Code Content-Timestamp Currency-Code Content-Timestamp Currency-Code Currency-Code Content-Timestamp Currency-Code Content-Timestamp Currency-Code Currency-Code Currency-Code Currency-Code Currency-Code Currency-Cod		
Content Length Content provider ID Content Type Content Type Currency-Code Delivery Status Event Timestamp Expires Exponent Application Charging Identifier Inter-Operator-Identifier Inter-Operator Id Message Body Neighbour Node Address NNI Information NNI Type Number of Messages Successfully Exploded Number of participants Originating IOI Originator Participant Group Group Name Relationship Mode Relation Status Currency-Code Content-Type Content-Type Content-Type Content-Type Content-Type Lurrency-Code Lurency-Code Lurency		
Content provider ID Content Type Content Type Currency Code Delivery Status Event Timestamp Expires Exponent Application Charging Identifier Inter-Operator Id Message Body Neighbour Node Address NNI Information NNI-Type Number of Messages Successfully Exploded Number of participants Originating IOI Originator Participant Group Group Name Relationship Mode Result code Role of Node Role Of User Currency-Code Cortent-Timestamp Event-Timestamp Explored Explored Currency-Code Currency-Currency Currency-Code Currency-Currency Currency-Currency Currency-Currency Currency-Currency Currency-Currency Currency-Currency Currency-Currency Currency		
Content Type Currency Code Currency-Code Delivery Status Delivery-Status Event Timestamp Expires Exponent Application Charging Identifier Inter-Operator Id Message Body Neighbour Node Address NNI Information NNI-Type Number of Messages Successfully Exploded Number of participants Originating IOI Originator Participant Group Group Name Relationship Mode Result code Role of Node Result code Role of User Revent-Timestamp Expressed Currency-Code Revent-Type Currency-Code Revent-Type Currency-Code Revent-Type Revent-Timestamp Event-Timestamp Event-Timestamp Event-Timestamp Expires Expire	_	
Currency Code Delivery Status Delivery-Status Event Timestamp Expires Exponent Application Charging Identifier Inter-Operator Id Message Body Neighbour Node Address NNI Information NNI Type Number of Messages Successfully Exploded Number of Messages Successfully Sent Number of participants Originating IOI Originator Participant Group Group Name Relationship Mode Result Code Role of Node Role of Node Result Code Role of Node Result Code Role of User Responent Expires Expires Expires Expires Exponent Imer-Cyerator Id Inter-Operator-Identifier IMS-Charging-Identifier Inter-Operator-Identifier IMS-Charging-Identifier Inter-Operator-Identifier Inter-Operator-Identifier Inter-Operator-Identifier Inter-Operator-Identifier Inter-Operator-Identifier	*	-
Delivery Status Event Timestamp Expires Exponent Application Charging Identifier Inter-Operator Id Message Body Neighbour Node Address NNI Information NNI Type Number of Messages Successfully Exploded Number of Messages Successfully Sent Number of participants Originating IOI Originator Participant Group Group Name Relationship Mode Result code Role of Node Role of Node Role of Node Role of User Expires Ex		
Event Timestamp Expires Exponent Application Charging Identifier Inter-Operator Id Message Body Neighbour Node Address NNI Information NNI-Information NNI-Type Number of Messages Successfully Exploded Number of Messages Successfully Sent Number of participants Originating IOI Originator Participant Group Group Name Relationship Mode Result code Role of Node Role of Node Role of Node Relationship Mode Relationship Mode Relation Shore Rapponent Expires Expires Expires Expires Expires Expires Expires Exponent Ims-Charging-Identifier Inter-Operator-Identifier	<u> </u>	·
Expires Exponent Exponent Exponent Exponent Exponent Exponent Exponent Exponent IMS-Charging-Identifier Inter-Operator Id Inter-Operator-Identifier Message Body Message-Body Neighbour Node Address NNI Information NNI-Information NNI-Type Number of Messages Successfully Exploded Number of Messages Successfully Exploded Number of participants Number-of-Messages-Successfully-Sent Number of participants Originating IOI Originator Participant Group Group Name Relationship Mode Result code Role of Node Role of User Exponent Exponent IMS-Charging-Identifier IMS-Charging-Identifier IMS-Charging-Identifier IMS-Charging-Identifier IMS-Charging-Identifier IMS-Charging-Identifier IMS-Charging-Identifier Inter-Operator-Identifier IMS-Charging-Identifier Inter-Operator-Identifier Inter-Operator-Identifier IMS-Charging-Identifier IMS-Charging-Identifier Inter-Operator-Identifier IMS-Charging-Identifier IMS-Charging-Identifier Inter-Operator-Identifier Inter-Operator-Identifie	-	
Exponent Application Charging Identifier Inter-Operator Id Message Body Message-Body Neighbour Node Address NNI Information NNI-Information NNI-Type Number of Messages Successfully Exploded Number of Messages Successfully Sent Number of participants Originating IOI Originator Participant Group Group Name Relationship Mode Result-Code Role of Node Role of Node Result-Code Role of User Inter-Operator Identifier IMS-Charging-Identifier IMS-Charging-Identifier IMS-Charging-Identifier IMS-Charging-Identifier IMS-Charging-Identifier IMS-Charging-Identifier Inter-Operator-Identifier Inter-O	1	1
Application Charging Identifier Inter-Operator Id Inter-Operator-Identifier Message Body Neighbour Node Address NNI Information NNI Information NNI-Information NNI-Type Number of Messages Successfully Exploded Number of Messages Successfully Sent Number of participants Originating IOI Originator Participant Group Group Name Relationship Mode Result code Role of Node Role of User Resages Inter-Operator-Identifier IMS-Charging-Identifier IMS-Charging-Identifier IMS-Charging-Identifier IMS-Charging-Identifier Inter-Operator-Identifier		
Inter-Operator Id Message Body Neighbour Node Address Neighbour-Node-Address NNI Information NNI-Information NNI-Type Number of Messages Successfully Exploded Number of Messages Successfully Sent Number of participants Originating IOI Originator Participant Group Group Name Relationship Mode Result code Role of Node Role of User Neighbour-Node-Address NumI-Information NNI-Information NNI-Information NNI-Information NNI-Information NNI-Information Number-of-Messages-Successfully-Exploded Number-of-Messages-Successfully-Sent Originating-IOI Originating-IOI Originator Participant-Group Relationship-Mode Result-Code Role of Node PoC-Server-Role		_
Message Body Neighbour Node Address NI Information NII Information NII Type Number of Messages Successfully Exploded Number of Messages Successfully Sent Number of participants Originating IOI Originator Participant Group Group Name Relationship Mode Result code Role of Node Role of User Neighbour-Node-Address NINI-Information NIVI-Information NIVIIII-Information NIVIII-Informa		
Neighbour Node Address NNI Information NNI Type Number of Messages Successfully Exploded Number of Messages Successfully Sent Number of participants Originating IOI Originator Participant Group Group Name Relationship Mode Result code Role of Node Role of User NNI-Information Number-of-Messages-Successfully Number-of-Participants Originator Partici		*
NNI Information NNI Type Number of Messages Successfully Exploded Number of Messages Successfully Exploded Number of Messages Successfully Sent Number of participants Number-of-Messages-Successfully-Sent Number of participants Originating IOI Originator Participant Group Group Name Relationship Mode Result code Result code Role of Node Role of User NNI-Information Number-of-Messages-Successfully-Exploded Number-of-Messages-Successfully-Sent Oumber-of-Messages-Successfully-Sent Number-of-Messages-Successfully-Exploded Number-of-Messages-Successfully		
NNI Type Number of Messages Successfully Exploded Number of Messages Successfully Number of Messages Successfully Sent Number of participants Number-of-Messages-Successfully-Sent Number of participants Originating IOI Originator Originator Participant Group Group Name Relationship Mode Result code Role of Node Role of User NNI-Type Number-of-Messages-Successfully-Exploded Number-of-Messages-Successfully-Sent Outperson Number-of-Messages-Successfully-Exploded Number-of-Participants Number-of-Messages-Successfully-Exploded Nu		
Number of Messages Successfully Exploded Number of Messages Successfully Sent Number of Participants Originating IOI Originator Participant Group Group Name Relationship Mode Result code Role of Node Role of User Number-of-Messages-Successfully-Sent Number-of-Messages-Successfully-Sent Originator Number-of-Messages-Successfully-Sent Outper-of-Messages-Successfully-Sent Number-of-Messages-Successfully-Exploded Number-of-Messages-S		
Sent Number of participants Number-of-Participants Originating IOI Originator Originator Participant Group Group Name Relationship Mode Result code Role of Node Role of User Number-of-Participants Originator Participant-Group Participant-Group Relationship-Mode Relationship-Mode Result-Code Role of Node PoC-Server-Role PoC-User-Role	Number of Messages Successfully Exploded	**
Originating IOI Originator Originator Participant Group Group Name Relationship Mode Result code Role of Node Role of User Originating-IOI Originator Participant-Group Participant-Group Participant-Group Participant-Group Participant-Group PoC-Group-Name Relationship-Mode Result-Code Role of Node PoC-Server-Role PoC-User-Role	Number of Messages Successfully Sent	Number-of-Messages-Successfully-Sent
Originator Participant Group Group Name Relationship Mode Result code Role of Node Role of User Participant-Group Participant-Group Relationship-Mode Relationship-Mode Result-Code Role Of User PoC-Server-Role	Number of participants	Number-of-Participants
Participant Group Group Name PoC-Group-Name Relationship Mode Result code Role of Node Role of User Participant-Group Participant-Group PoC-Group-Name Relationship-Mode Relationship-Mode Result-Code Role of Node PoC-Server-Role PoC-User-Role	Originating IOI	Originating-IOI
Group Name PoC-Group-Name Relationship Mode Relationship-Mode Result code Result-Code Role of Node PoC-Server-Role Role of User PoC-User-Role	Originator	Originator
Relationship Mode Result code Result code Role of Node Role of User Role Of User Role of User Relationship-Mode Result-Code Result-Code PoC-Server-Role	Participant Group	Participant-Group
Result code Result-Code Role of Node PoC-Server-Role Role of User PoC-User-Role	Group Name	PoC-Group-Name
Role of Node PoC-Server-Role Role of User PoC-User-Role	Relationship Mode	Relationship-Mode
Role of User PoC-User-Role	Result code	Result-Code
	Role of Node	PoC-Server-Role
Service Context Id Service-Context-Id	Role of User	PoC-User-Role
	Service Context Id	Service-Context-Id

OMA Charging Data Element	Diameter AVP
Service Identifier	Service-Identifier
Service Key	Service-Key
SIP Method	SIP-Method
SIP Request Timestamp	SIP-Request-Timestamp
SIP Request Timestamp Fraction	SIP-Request-Timestamp-Fraction
SIP Response Timestamp	SIP-Response-Timestamp
SIP Response Timestamp Fraction	SIP-Response-Timestamp-Fraction
Subscription Id	Subscription-Id
Subscription Data	Subscription-Id-Data
Subscription Type	Subscription-Id-Type
Terminating IOI	Terminating-IOI
Time Stamps	Time-Stamps
Total Number of Messages Exploded	Total-Number-of-Messages-Exploded
Total Number of Messages Sent	Total-Number-of-Messages-Sent
Transit IOI List	Transit-IOI-List
Unit Value	Unit-Value
User Equipment Info	User-Equipment-Info
User Equipment Info Type	User-Equipment-Info-Type
User Equipment Info Value	User-Equipment-Info-Value
Value Digits	Value-Digits

Table 7: Mapping to Diameter AVPs

8.1.4 Summary of AVPs used on CH-1

The following table lists the Diameter AVPs specifically re-used by OMA for the Offline Charging interface (CH-1).

The table contains the following information:

- AVP Name: The name used in Diameter.
- AVP Code: The AVP Code used in the Diameter AVP Header.
- Used in ACR: Indicates if it is mandatory, optional or not used in the ACR command.
- Used in ACA: Indicates if it is mandatory, optional or not used in the ACA command.
- Used in SI: Indicates if it is mandatory, optional or not used in the Service Information parameter.
- AVP Defined: A reference to where this AVP is defined.
- Value Type: The Diameter format of the AVP data as defined in Basic or Derived AVP Data Format.
- AVP Flag Rules: The rules for how the AVP Flags in the AVP Header may be set.
- May Encr.: Indicates if the AVP may be encrypted or not.

	AVP		Used in		AVP	Value		AVP F	lag Rules	S	Mav
AVP Name	Code	ACR	ACA	SI	Defined Defined	Type	Must	May	Should Not	Must Not	Encr.
Access-Network-Charging-Identifier-Value	503	1	ı	О	[TS29.214]	OctetString	V,M	P	-	-	Y

	4 3 7 D		Used in		A T/D	¥7-1		AVP F	lag Rules	S	N
AVP Name	AVP Code	ACR	ACA	SI	AVP Defined	Value Type	Must	May	Should Not	Must Not	May Encr.
Accounting-Input-Octets	363	-	-	О	[RFC4005]	Unsigned64	M	P	-	V	Y
Accounting-Output-Octets	364	-	-	О	[RFC4005]	Unsigned64	M	P	-	V	Y
Accounting-Record-Number	485	M	M	-	[RFC3588]	Unsigned32	M	P	-	V	Y
Accounting-Record-Type	480	M	M	-	[RFC3588]	Enumerated	M	P	-	V	Y
Acct-Application-Id	259	О	О	-	[RFC3588]	Unsigned32	M	P	-	V	N
Acct-Interim-Interval	85	О	О	-	[RFC3588]	Unsigned32	M	P	-	V	Y
Acct-Session-Time	46	-	-	О	[RFC4005]	Unsigned32	M	P	-	V	Y
Application–Server–Id	2101	-	-	О	[CHRG_DDS]	UTF8String	V,M	P	-	-	Y
Application–Service–Type	2102	-	-	О	[CHRG_DDS]	Enumerated	V,M	P	-	-	Y
Application–Session–Id	2103	-	-	О	[CHRG_DDS]	Unsigned32	V,M	P	-	-	Y
Billing-Information	1115	-	-	О	[TS29.140]	UTF8String	V,M	P	-	-	Y
Called–Party–Address	832	-	-	О	[TS32.299]	UTF8String	V,M	P	-	-	N
Calling-Party-Address	831	-	-	О	[TS32.299]	UTF8String	V,M	P	-	-	N
Cause-Code	861	-	-	О	[TS32.299]	Integer32	V,M	P	-	-	N
CC-Money	413	-	-	О	[RFC4006]	Grouped	M	P	-	V	Y
CC-Service-Specific-Units	417	-	-	0	[RFC4006]	Unsigned64	M	P	-	V	Y
Content-Disposition	828	-	-	0	[TS32.299]	UTF8String	V,M	P	-	-	N
Content-ID	2116	-	-	О	[CHRG_DDS]	UTF8String	V,M	P	-	-	Y
Content-Length	827	-	-	О	[TS32.299]	Unsigned32	V,M	P	-	-	N
Content-provider-ID	2117	-	-	О	[CHRG_DDS]	UTF8String	V,M	P	-	-	Y
Content-Type	826	-	-	О	[TS32.299]	UTF8String	V,M	P	-	-	N
Currency-Code	425	-	-	0	[RFC4006]	Unsigned32	М	Р	-	V	Υ
Destination-Realm	283	M	-	-	[RFC3588]	DiamIdent	M	P	-	V	N
Delivery-Status	2104	-	-	О	[CHRG_DDS]	UTF8String	V,M	P	-	-	Y
Error-Reporting-Host	294	-	О	-	[RFC3588]	DiamIdent	-	P	-	V,M	N
Event-Timestamp	55	О	О	-	[RFC3588]	Time	M	P	-	V	N
Expires	888	-	-	О	[TS32.299]	Unsigned32	V,M	P	-	-	N
Exponent	429	-	-	О	[RFC4006]	Integer32	M	P	-	V	Y
IMS–Charging–Identifier	841	-	-	О	[TS32.299]	UTF8String	V,M	P	-	-	N
Inter–Operator–Identifier	838	-	-	О	[TS32.299]	Grouped	V,M	P	-	-	N
Message–Body	889	-	-	О	[TS32.299]	Grouped	V,M	P	-	-	N
Neighbour-Node-Address	2705	-	-	О	[TS32.299]	Address	V,M	P			N
NNI-Information	2703	-	-	О	[TS32.299]	Grouped	V,M	P	-	-	N
NNI-Type	2704	-	-	О	[TS32.299]	Enumerated	V,M	P			N
Number-of-Messages- Successfully-Exploded	2111	-	-	О	[CHRG_DDS]	Unsigned32	V,M	P	-	-	N
Number-of-Messages- Successfully-Sent	2112	-	-	О	[CHRG_DDS]	Unsigned32	V,M	P	-	-	N
Number-of-Participants	885	-	-	О	[TS32.299]	Unsigned32	V,M	P	_		N
Originating IOI	839	-	-	0	[TS32.299]	UTF8String	V,M	P	-	-	N
Origin-Host	264	M	M	-	[RFC3588]	DiamIdent	M	P	_	V	N
Origin-Realm	296	M	M	_	[RFC3588]	DiamIdent	M	P	_	V	N
Origin-State-Id	278	0	0	-	[RFC3588]	Unsigned32	M	P	-	V	N
Originator Originator	864	_	-	0	[TS32.299]	UTF8String	V,M	P	<u> </u>		N
Participant–Group	1260	_	_	0	[TS32.299]	Grouped	V,M	P	_	_	N

	4 T/D		Used in		4 X/D	¥7-1		AVP F	lag Rules	S	N/
AVP Name	AVP Code	ACR	ACA	SI	AVP Defined	Value Type	Must	May	Should Not	Must Not	May Encr.
PoC-Group-Name	859	-	-	О	[TS32.299]	UTF8String	V,M	P	-	-	N
PoC-Server-Role	883	-	-	О	[TS32.299]	Enumerated	V,M	P	-	-	Y
PoC-User-Role	1252	-	-	О	[TS32.299]	Grouped	V,M	P	-	-	Y
Proxy-Info	284	О	О	-	[RFC3588]	Grouped	M	-	-	P,V	N
Proxy-Host	280	M	M	-	[RFC3588]	DiamIdent	M	-	-	P,V	N
Proxy-State	33	M	M	-	[RFC3588]	OctetString	M	-	-	P,V	N
Relationship-Mode	2706	-	-	О	[TS32.299]	Enumerated	V,M	Р			N
Result-Code	268	-	M	-	[RFC3588]	Unsigned32	M	P	-	V	N
Route-Record	282	О	-	-	[RFC3588]	DiamIdent	M	-	-	P,V	N
Service-Context-Id	461	О	-	-	[RFC4006]	UTF8String	M	P	-	V	Y
Service-Generic-Information	1256	-	-	0	[TS32.299]	Grouped	V,M	P	-	-	Y
Service-Identifier	439	-	-	0	[RFC4006]	UTF8String	M	P	-	V	Y
Service-Information	873	О	-	-	[TS32.299]	Grouped	V,M	P	-	-	N
Service-Key	1114	-	-	О	[TS29.140]	UTF8String	V,M	-	-	-	Y
Session-Direction	2707	-	-	О	[TS32.299]	Enumerated	V,M	P	-	-	N
Session-Id	263	M	M	-	[RFC3588]	UTF8String	M	P	-	V	Y
SIP-Method	824	-	-	О	[TS32.299]	UTF8String	V,M	P	-	-	N
SIP–Request–Timestamp	834	-	-	О	[TS32.299]	Time	V,M	P	-	-	N
SIP-Request-Timestamp- Fraction	2301	-	-	0	[TS32.299]	Unsigned32	V,M	P	-	-	N
SIP-Response-Timestamp	835	-	-	0	[TS32.299]	Time	V,M	P	-	-	N
SIP-Response-Timestamp- Fraction	2302	-	-	О	[TS32.299]	Unsigned32	V,M	P	-	-	N
Subscription-Id	443	-	-	О	[RFC4006]	Grouped	M	P	-	V	Y
Subscription-Id-Data	444	-	-	M	[RFC4006]	UTF8String	M	P	-	V	Y
Subscription-Id-Type	450	-	-	M	[RFC4006]	Enumerated	M	P	-	V	Y
Terminating–IOI	295	-	-	О	[RFC3588]	Enumerated	V,M	P	-	-	N
Time-Stamps	833	-	-	О	[TS32.299]	Grouped	V,M	P	-	-	N
Total–Number–Of– Messages–Exploded	2113	-	-	О	[CHRG_DDS]	Unsigned32	V,M	P	-	-	Y
Total–Number–Of– Messages–Sent	2114	-	-	0	[CHRG_DDS]	Unsigned32	V,M	P	-	-	Y
Transit-IOI-List	2701	-	-	О	[TS32.299]	UTF8String	V,M	P	-	-	N
Unit-Value	445	-	-	M	[RFC4006]	Grouped	M	P	-	V	Y
User-Equipment-Info	458	-	-	О	[RFC4006]	Grouped	-	P,M	-	V	Y
User-Equipment-Info-Type	459	-	-	M	[RFC4006]	Enumerated	-	P,M	-	V	Y
User-Equipment-Info-Value	460	-	-	M	[RFC4006]	OctetString	-	P,M	-	V	Y
User-Name	1	О	О	-	[RFC3588]	UTF8String	M	P	-	V	Y
Value-Digits	447	-	-	M	[RFC4006]	Integer64	M	P	-	V	Y

Table 8: Summary of Diameter AVPs used on CH-1

For the usage of Service-Context-ID AVP and Service-Information AVP please refer to the [CHRG_ONLINE]. Since the application uses Acct-Application-ID, the AVP SHALL contain the value of 3 as defined in [RFC3588].

8.2 Binding to Payment API

This section specifies how the OMA CH-1 interface MAY be exposed as a Web Service compliant with either the SOAP protocol binding of Parlay X Web Services Payment API as specified in [TS29.199-6] or with the HTTP protocol binding as specified in the RESTful Network API for Payment [REST NetAPI Payment].

This mapping covers only part of the Charging Enabler's functionality.

8.2.1 Binding to Web Services SOAP Payment API used on CH-1

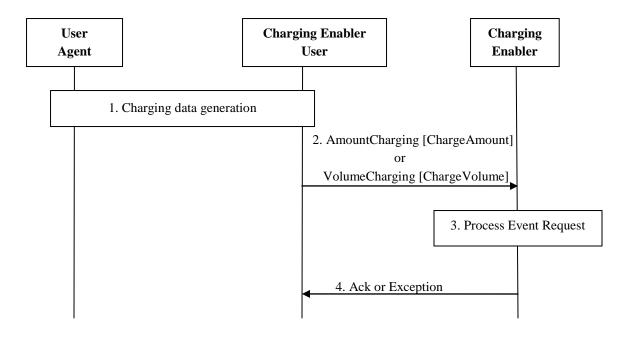
8.2.1.1 Interfaces and Operations

Charging Enabler Message Type	Payment API Interface/Operation
Event Request	 When decentralized rating is used: Interface: AmountCharging Operation: ChargeAmount Inclusion of service information except for 'description', 'currency', 'amount' and 'code' is not supported When centralized rating is used: Interface: VolumeCharging Operation: ChargeVolume Rating parameters and other service information may be included in the "parameters" part
Start Request Interim Request Stop Request	Sessions for offline charging are not supported. Instead, the functionality specified in Section 7.2 can be fulfilled by using Event-based Charging.

Table 9: Summary of Web Service Interfaces and Operations used on CH-1

8.2.1.2 Binding-specific Flows

The flow diagram below clarifies the mapping of the Event-based Charging model defined in Section 7.1 to the Web Services and Operations used with the Parlay X binding.



Flow 3: Event-based Offline Charging with Parlay X binding

The steps of the Event-based Charging flow in the case of Parlay X binding are the following:

- 1. "Charging data generation": The user invokes a service that is supported by the Charging Enabler User, and charging data is generated.
- 2. The Charging Enabler User sends an Event Request using either Interface: AmountCharging, Operation: ChargeAmount or Interface: VolumeCharging, Operation: ChargeVolume to the Charging Enabler.
- 3. "Process Event Request": The Charging Enabler processes, and records the event
- 4. "Ack or Exception": The Charging Enabler answers the Charging Enabler User with either an empty message (Charge Amount Response or Charge Volume Response) or with an exception.

8.2.1.3 Mapping of OMA Charging Data Elements to Message Parts

The following table lists the OMA Charging Data Elements defined in this specification and the mapping of these elements to message parts in the Payment API messages.

As a general rule, any additional OMA Charging Data Elements created to convey charging information and listed in [CHRG_DDS] SHALL be mapped to the "parameters" part in the Payment API messages and SHALL use a parameter name derived from the name of the corresponding OMA Charging Data Element by removing spaces and starting all words with a capital letter except for the first word, for example Service Key -> serviceKey.

OMA Charging Data Element	Payment API Part Name
Correlation Id	parameters:correlationId
Currency Code	charge:currency(Note 1)
Event Timestamp	parameters:eventTimestamp
Exponent	charge:amount(Note 1)

ameters:inputOctets rge:amount ameters:outputOctets OT USED icated by using different Interfaces of the ob Service
ameters:outputOctets T USED icated by using different Interfaces of the b Service
T USED icated by using different Interfaces of the b Service
icated by using different Interfaces of the
b Service
icated with exceptions
ameters:service
ameters:operation
ameters:serviceKey
ume; additionally parameters:unit MAY icate the unit of measure used, ameters:service and parameters:operation ALL carry the necessary information on the vice context needed to interpret the service cific units
UserIdentifier
UserIdentifier
UserIdentifier
ume; additionally parameters:unit SHALL icate a time unit
rge:amount(Note 1)
T USED
ameters:userEquipmentInfoType
ameters:userEquipmentInfoValue
rge:amount(Note 1)

Note 1: Only used for "Amount Charging"

Table 10: Mapping to Web Services message parts

8.2.2 Binding to RESTful http Payment API used on CH-1

8.2.2.1 Operations and Resources used on CH-1

Note: The common part of the resource URL is http://{serverRoot}/{apiVersion}/payment/{endUserId}/transactions

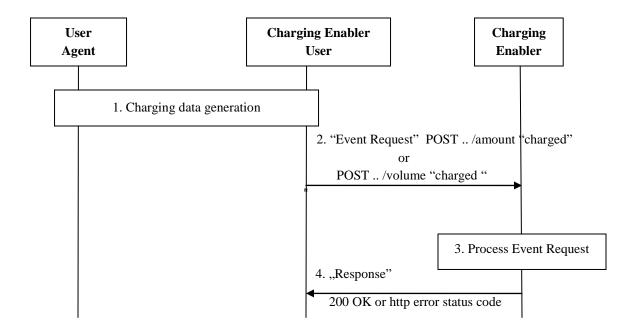
Charging Enabler Message Type	Payment API Operation/Resource
Event Request	When decentralized rating is used:
	 http method: POST TransactionOperationStatus: "Charged" Resource URL:/amount Inclusion of service information except for 'description', 'currency', 'amount' and 'code' is not supported

	 When centralized rating is used: http method: POST TransactionOperationStatus: "Charged" Resource URL:/volume Rating parameters and other service information may be included in the "ratingParameter" part
Start Request Interim Request	Sessions for offline charging are not supported. Instead, the functionality specified in Section 7.2 can be fulfilled by using
Stop Request	Event-based Charging.

Table 11: Summary of REST Operations and Resources used on CH-1

8.2.2.2 Binding-specific Flows

The flow diagram below clarifies the mapping of the Event-based Charging model defined in Section 7.1 to the REST Operations and Resources used with the REST HTTP binding.



Flow 4: Event-based Offline Charging with REST binding

The steps of the Event-based Charging flow in the case of REST binding are the following:

- 1. "Charging data generation": The user invokes a service that is supported by the Charging Enabler User, and charging data is generated.
- 2. The Charging Enabler User sends an "Event Request" using http POST to either

resource: http://{serverRoot}/{apiVersion}/payment/{endUserId}/transactions/amount

or

resource: http://{serverRoot}/{apiVersion}/payment/{endUserId}/transactions/volume

with TransactionOperationStatus set to "charged" to the Charging Enabler.

- 3. "Process Event Request": The Charging Enabler processes and records the event.
- 4. "**Response**": The Charging Enabler answers the Charging Enabler User with either HTTP 200 OK or with http error status code and optionally an exception in the body.

8.2.2.3 Mapping of OMA Charging Data Elements to Message Parts

The following table lists the OMA Charging Data Elements defined in this specification and the mapping of these elements to message parts in the Payment API transactions.

As a general rule, any additional OMA Charging Data Elements created to convey charging information and listed in [CHRG_DDS] SHALL be mapped to the "ratingParameter" part in the Payment API transactions and SHALL use a parameter name derived from the name of the corresponding OMA Charging Data Element by removing spaces and starting all words with a capital letter except for the first word, for example Service Key -> serviceKey.

OMA Charging Data Element	REST Type Element
Correlation Id	ratingParameter:correlationId
Currency Code	charge:currency (Note 1)
Event Timestamp	ratingParameter:eventTimestamp
Exponent	charge:amount (Note 1)
Input Octets	ratingParameter:inputOctets
Money	charge:amount (Note 1)
Output Octets	ratingParameter:outputOctets
Request Number	NOT USED
Request Type	Indicated by using different resources and TransactionOperationStatus parameter
Result Code	Indicated with http error status codes and optionally exceptions in the response body
Service Context Id	ratingParameter:service
Service Identifier	ratingParameter:operation
Service Key	ratingParameter:serviceKey
Service Specific Units	volume; additionally ratingParameter:unit MAY indicate the unit of measure used, ratingParameter:service and ratingParameter:operation SHALL carry the necessary information on the service context needed to interpret the service specific units
Subscription Id	endUserId
Subscription Data	endUserId
Subscription Type	endUserId
Time	volume; additionally ratingParameter:unit SHALL indicate a time unit
Unit Value	charge:amount (Note 1)

OMA Charging Data Element	REST Type Element
User Equipment Info	NOT USED
User Equipment Info Type	ratingParameter:userEquipmentInfoType
User Equipment Info Value	ratingParameter:userEquipmentInfoValue
Value Digits	charge:amount (Note 1)

Note 1: Only used for "AmountCharging", i.e. resource URL: .../amount.

Table 12: Mapping to REST Type Element parts

Appendix A. Change History

A.1 Approved Version History

Reference	Date	Description
OMA-TS-Charging_Offline-V1_1-20121009-	09 Oct 2012	Status changed to Approved by TP
A		TP ref# OMA-TP-2012-0363R01-INP_Charging_V1.1_for_Final_Approval

Appendix B. Static Conformance Requirements

(Normative)

The notation used in this appendix is specified in [IOPPROC].

B.1 SCR for the Diameter based Charging Enabler User

B.1.1 Generic SCR

Item	Function	Reference	Status	Requirement
Offline-C-001	Implement the client-	[RFC 3588]	О	Offline-C-002
	side state machine for			AND
	the Diameter protocol binding			Offline-C-004
Offline-C-002	Support of Event Charging	Section 7.1	О	Offline-Event-C-001
Offline-C-003	Support of Session Charging	Section 7.2	О	Offline-Session-C-001
Offline-C-004	Error handling is dealt	[RFC 3588]	О	
	with as specified for the	Section.7		
	Diameter protocol			
	binding			

B.1.2 SCR for Event-based Charging

Item	Function	Reference	Status	Requirement
Offline-Event-C-001	Support an Event	Section 6.1.2	О	
	Request.			

B.1.3 SCR for Session-based Charging

Item	Function	Reference	Status	Requirement
Offline-Session-C-001	Support a Start Request	Section 6.1.3	О	Offline-Session-C-003
Offline-Session-C-002	Support an Interim Request	Section 6.1.4	О	
Offline-Session-C-003	Support a Stop Request	Section 6.1.5	О	

B.2 SCR for the Diameter based Charging Enabler

B.2.1 Generic SCR

Item	Function	Reference	Status	Requirement
Offline-S-001	Implement the server- side state machine for at least one of the Diameter protocol bindings Implement the accounting state machine "SERVER, STATELESS ACCOUNTING"	[RFC 3588]	O	Offline-S-002 AND Offline-S-003 AND Offline-S-004
Offline-S-002	Support of Event-based	Section 7.1	O	Offline-Event-S-001

Item	Function	Reference	Status	Requirement
	Charging			
Offline-S-003	Support of Session-based Charging	Section 7.2	О	Offline-Session-S-001
Offline-S-004	Error handling is dealt with as specified for the Diameter protocol binding	[RFC 3588] Section.7	O	

B.2.2 SCR for Event-based Charging

Item	Function	Reference	Status	Requirement
Offline-Event-S-001	Support a response to an	Section 6.2	O	
	Event Request			

B.2.3 SCR for Session-based Charging

Item	Function	Reference	Status	Requirement
Offline-Session-S-001	Support a response to a Start Request	Section 6.2	О	Offline-Session-S-002 AND Offline-Session-S-003
Offline-Session-S-002	Support a response to an Interim Request	Section 6.2	0	
Offline-Session-S-003	Support a response to a Stop Request	Section 6.2	О	

B.3 SCR for Charging Enabler based on Parlay X Payment API

Item	Function	Reference	Status	Requirement
Offline-SOAP-S-001	Support of SOAP protocol binding of Charging Enabler	[TS 29.199-6]	0	Offline-SOAP-S-002
Offline-SOAP-S-002	Support of Event-based Charging	Section 7.1	О	

B.4 SCR for Charging Enabler based on RESTful Payment API

Item	Function	Reference	Status	Requirement
Offline-HTTP-S-001	Support of HTTP protocol binding of Charging Enabler	[REST_NetAP I_Payment]	О	Offline-HTTP-S-002
Offline-HTTP-S-002	Support of Event-based Charging	Section 7.1	О	