

Security Common Functions Requirements Approved Version 1.1 – 31 Jul 2012

Open Mobile Alliance OMA-RD-SEC_CF-V1_1-20120731-A Use of this document is subject to all of the terms and conditions of the Use Agreement located at <u>http://www.openmobilealliance.org/UseAgreement.html</u>.

Unless this document is clearly designated as an approved specification, this document is a work in process, is not an approved Open Mobile AllianceTM specification, and is subject to revision or removal without notice.

You may use this document or any part of the document for internal or educational purposes only, provided you do not modify, edit or take out of context the information in this document in any manner. Information contained in this document may be used, at your sole risk, for any purposes. You may not use this document in any other manner without the prior written permission of the Open Mobile Alliance. The Open Mobile Alliance authorizes you to copy this document, provided that you retain all copyright and other proprietary notices contained in the original materials on any copies of the materials and that you comply strictly with these terms. This copyright permission does not constitute an endorsement of the products or services. The Open Mobile Alliance assumes no responsibility for errors or omissions in this document.

Each Open Mobile Alliance member has agreed to use reasonable endeavours to inform the Open Mobile Alliance in a timely manner of Essential IPR as it becomes aware that the Essential IPR is related to the prepared or published specification. However, the members do not have an obligation to conduct IPR searches. The declared Essential IPR is publicly available to members and non-members of the Open Mobile Alliance and may be found on the "OMA IPR Declarations" list at http://www.openmobilealliance.org/ipr.html. The Open Mobile Alliance has not conducted an independent IPR review of this document and the information contained herein, and makes no representations or warranties regarding third party IPR, including without limitation patents, copyrights or trade secret rights. This document may contain inventions for which you must obtain licenses from third parties before making, using or selling the inventions. Defined terms above are set forth in the schedule to the Open Mobile Alliance Application Form.

NO REPRESENTATIONS OR WARRANTIES (WHETHER EXPRESS OR IMPLIED) ARE MADE BY THE OPEN MOBILE ALLIANCE OR ANY OPEN MOBILE ALLIANCE MEMBER OR ITS AFFILIATES REGARDING ANY OF THE IPR'S REPRESENTED ON THE "OMA IPR DECLARATIONS" LIST, INCLUDING, BUT NOT LIMITED TO THE ACCURACY, COMPLETENESS, VALIDITY OR RELEVANCE OF THE INFORMATION OR WHETHER OR NOT SUCH RIGHTS ARE ESSENTIAL OR NON-ESSENTIAL.

THE OPEN MOBILE ALLIANCE IS NOT LIABLE FOR AND HEREBY DISCLAIMS ANY DIRECT, INDIRECT, PUNITIVE, SPECIAL, INCIDENTAL, CONSEQUENTIAL, OR EXEMPLARY DAMAGES ARISING OUT OF OR IN CONNECTION WITH THE USE OF DOCUMENTS AND THE INFORMATION CONTAINED IN THE DOCUMENTS.

© 2012 Open Mobile Alliance Ltd. All Rights Reserved. Used with the permission of the Open Mobile Alliance Ltd. under the terms set forth above.

Contents

2.1NORMATIVE REFERENCES	1.	SCO	PE (INFORMATIVE)	6
2.2 INFORMATIVE REFERENCES. .7 3. TERMINOLOGY AND CONVENTIONS .8 3.1 CONVENTIONS. .8 3.2 DEFINITIONS. .8 3.3 ABBREVIATIONS .8 3.4 INTRODUCTION (INFORMATIVE). .10 4. INTRODUCTION (INFORMATIVE). .12 5. SECURITY COMMON FUNCTIONS RELEASE DESCRIPTION (INFORMATIVE). .12 5.1 VERSION 1.0 .12 6.1 REQUIREMENTS (NORMATIVE). .13 6.1.1 Security .13 6.1.2 Charging .15 6.1.3 Administration and Configuration .16 6.1.4 Usability .16 6.1.5 Interoperability .16 6.1.6 Privacy .16 6.1.7 Oversat I.SYSTEM REQUIREMENTS .16 6.1.8 Usability .16 6.1.9 Privacy .16 6.1.4 Usability .16 6.1.5 Privacy .16 6.1.6 Privacy .16 7.1	2.	REF	ERENCES	7
2.2 INFORMATIVE REFERENCES. .7 3. TERMINOLOGY AND CONVENTIONS .8 3.1 CONVENTIONS. .8 3.2 DEFINITIONS. .8 3.3 ABBREVIATIONS .8 3.4 INTRODUCTION (INFORMATIVE). .10 4. INTRODUCTION (INFORMATIVE). .12 5. SECURITY COMMON FUNCTIONS RELEASE DESCRIPTION (INFORMATIVE). .12 5.1 VERSION 1.0 .12 6.1 REQUIREMENTS (NORMATIVE). .13 6.1.1 Security .13 6.1.2 Charging .15 6.1.3 Administration and Configuration .16 6.1.4 Usability .16 6.1.5 Interoperability .16 6.1.6 Privacy .16 6.1.7 Oversat I.SYSTEM REQUIREMENTS .16 6.1.8 Usability .16 6.1.9 Privacy .16 6.1.4 Usability .16 6.1.5 Privacy .16 6.1.6 Privacy .16 7.1	2.	1	NORMATIVE REFERENCES	7
3. TERMINOLOGY AND CONVENTIONS 8 3.1 CONVENTIONS 8 3.2 DEFINITIONS 8 3.3 ABBERVIATIONS 10 4. INTRODUCTION (INFORMATIVE) 11 5. SECURITY COMMON FUNCTIONS RELEASE DESCRIPTION (INFORMATIVE) 12 5.1 VERSION 1.0 12 5.2 VERSION 1.1 12 6. REQUIREMENTS (NORMATIVE) 13 6.1.1 HIGH-LEVEL FUNCTIONAL REQUIREMENTS 13 6.1.2 Charging 15 6.1.3 Ecurity 16 6.1.4 Usability 16 6.1.5 Interoperability 16 6.1.6 Privacy 16 6.1.7 Administration and Configuration 16 6.1.6 Privacy 16 6.1.7 Interoperability 16 6.1.8 Interoperability 16 6.1.9 Interoperability 16 6.1.1 APROVED VERSION 1.1 HISTORY 17 A.1 APPROVED VERSION 1.1 HISTORY 17 A.2 DEART/CANDEATE VERSION 1.1 HISTORY 18 B.1.1 Short Description 18 B.1.2 Market benefits 18 B.1.2 Market benefits 19 B.3.3 Pre-con				
3.1 CONVENTIONS	2			
3.2 DEFINITIONS. 8 3.3 ABBREVIATIONS. 10 4. INTRODUCTION (INFORMATIVE). 11 5. SECURITY COMMON FUNCTIONS RELEASE DESCRIPTION (INFORMATIVE). 12 5.1 VERSION 1.0 12 5.2 VERSION 1.1 12 6.1 HIGH-LEVEL FUNCTIONAL REQUIREMENTS 13 6.1.1 Security 13 6.1.2 Charging 15 6.1.3 Administration and Configuration 16 6.1.4 Usability. 16 6.1.5 Interoperability. 16 6.1.6 OVERALL SYSTEM REQUIREMENTS 16 6.1.7 OVERALL SYSTEM REQUIREMENTS 16 6.1.8 Usability. 16 6.1.4 Usability. 16 6.1.5 Interoperability. 16 6.1.6 Privacy. 17 A.1 APPENDIX A. CHANGE HISTORY 17 A.2 DRAFT/CANDIDATE VERSION I.1 HISTORY 17 A.2 DRAFT/CANDIDATE VERSION I.1 HISTORY 18 B.1.1 PMARED SE				
3.3 ABBREVIATIONS 10 4. INTRODUCTION (INFORMATIVE) 11 5. SECURITY COMMON FUNCTIONS RELEASE DESCRIPTION (INFORMATIVE) 12 5.1 VERSION 1.0 12 5.2 VERSION 1.0 12 6. REQUIREMENTS (NORMATIVE) 13 6.1 HIGH-LEVEL FUNCTIONAL REQUIREMENTS 13 6.1.1 Sceurity 13 6.1.2 Charging 15 6.1.3 Administration and Configuration 16 6.1.4 Usability 16 6.1.5 Interoperability 16 6.1.6 OVERALL SYSTEM REQUIREMENTS 16 6.2 OVERALL SYSTEM REQUIREMENTS 16 6.2 OVERALL SYSTEM REQUIREMENTS 16 A.1 APPROVED VERSION 1.0 HISTORY 17 A.2 DARPIC/CANDIDAE VERSION 1.1 HISTORY ERROR! BOOKMARK NOT DEFNED. APPENDIX A. CHANCE HISTORY (INFORMATIVE) 17 A.1 APREV VER SECURITY 18 B.1 PUSTIC/CANDIDAE VERSION 1.1 HISTORY ERROR! BOOKMARK NOT DEFNED. APPENDIX B. USE C				
4. INTRODUCTION (INFORMATIVE) 11 5. SECURITY COMMON FUNCTIONS RELEASE DESCRIPTION (INFORMATIVE) 12 5.1 VERSION 1.0 12 5.2 VERSION 1.1 12 6. REQUIREMENTS (NORMATIVE) 13 6.1 HIGH-LEVEL FUNCTIONAL REQUIREMENTS 13 6.1.1 Security 13 6.1.2 Charging 15 6.1.3 Administration and Configuration 16 6.1.4 Usability 16 6.1.5 Interoperability 16 6.1.6 Privacy 16 6.1.7 OVERALL SYSTEM REQUIREMENTS 16 6.1.6 Privacy 16 6.1.7 DARFT/CANDIDATE VERSION 1.0 HISTORY 17 A.1 APPROVED VERSION 1.0 HISTORY 17 A.2 DRAFT/CANDIDATE VERSION 1.1 HISTORY 17 A.2 DRAFT/CANDIDATE VERSION 1.1 HISTORY 18 B.1 PUSH ENABLER SECURITY 18 B.1.2 Market benefits 18 B.1.2 Market benefits 18 B.2.1				
5. SECURITY COMMON FUNCTIONS RELEASE DESCRIPTION (INFORMATIVE) 12 5.1 VERSION 1.0 12 5.2 VERSION 1.1 12 6. REQUIREMENTS (NORMATIVE) 13 6.1 HIGH-LEVEL FUNCTIONAL REQUIREMENTS 13 6.1.1 Sccurity 13 6.1.2 Charging 15 6.1.3 Administration and Configuration 16 6.1.4 Usability 16 6.1.5 Interoperability 16 6.1.6 Privacy 16 6.2 OVERALL SYSTEM REQUIREMENTS 16 6.2 OVERALL SYSTEM REQUIREMENTS 16 6.2 OVERALL SYSTEM REQUIREMENTS 16 7.4.1 APPROVED VERSION 1.0 HISTORY 17 A.1 APPROVED VERSION 1.0 HISTORY 17 A.1 APPROVED VERSION 1.1 HISTORY 18 B.1 PUSH ENABLER SECURITY 18 B.1.1 Short Description 18 B.1.2 OPENID FOR WEB SERVICES 18 B.2.1 Short Description 18 B.2.2 Market benefits 19 B.3.3 SHARED KEV BASED SECURITY ESTABLISHMENT 19 B.3.4 Post-conditions 20 B.3.5 Normal Flow 20 B.3.6 Alternative Flow				
5.1 VERSION 1.0 12 5.2 VERSION 1.1 12 6. REQUIREMENTS (NORMATIVE) 13 6.1 HIGH-LEVEL FUNCTIONAL REQUIREMENTS 13 6.1.1 Security 13 6.1.2 Charging 15 6.1.3 Administration and Configuration 16 6.1.4 Usability 16 6.1.5 Interoperability 16 6.1.6 Privacy 16 6.1.7 Privacy 16 6.1.8 Interoperability 16 6.1.4 Usability 16 6.2 OVERALL SYSTEM REQUIREMENTS 16 APPENDIX A. CHANGE HISTORY (INFORMATIVE) 17 A.1 APPROVED VERSION 1.0 HISTORY 17 A.2 DRAFT/CANDIDATE VERSION 1.1 HISTORY 17 A.2 DRAFT/CANDIDATE VERSION 1.1 HISTORY 18 B.1 PUSH ENABLER SECURITY 18 B.1.1 Short Description 18 B.2 OPENID FOR WER SERVICES 18 B.2.1 Short Description 18 <td>4.</td> <td>INTE</td> <td>RODUCTION (INFORMATIVE)</td> <td></td>	4.	INTE	RODUCTION (INFORMATIVE)	
5.1 VERSION 1.0 12 5.2 VERSION 1.1 12 6. REQUIREMENTS (NORMATIVE) 13 6.1 HIGH-LEVEL FUNCTIONAL REQUIREMENTS 13 6.1.1 Security 13 6.1.2 Charging 15 6.1.3 Administration and Configuration 16 6.1.4 Usability 16 6.1.5 Interoperability 16 6.1.6 Privacy 16 6.1.7 Privacy 16 6.1.8 Interoperability 16 6.1.4 Usability 16 6.2 OVERALL SYSTEM REQUIREMENTS 16 APPENDIX A. CHANGE HISTORY (INFORMATIVE) 17 A.1 APPROVED VERSION 1.0 HISTORY 17 A.2 DRAFT/CANDIDATE VERSION 1.1 HISTORY 17 A.2 DRAFT/CANDIDATE VERSION 1.1 HISTORY 18 B.1 PUSH ENABLER SECURITY 18 B.1.1 Short Description 18 B.2 OPENID FOR WER SERVICES 18 B.2.1 Short Description 18 <td>5.</td> <td>SEC</td> <td>URITY COMMON FUNCTIONS RELEASE DESCRIPTION (INFORMATIVE)</td> <td></td>	5.	SEC	URITY COMMON FUNCTIONS RELEASE DESCRIPTION (INFORMATIVE)	
5.2 VERSION 1.1 12 6. REQUIREMENTS (NORMATIVE) 13 6.1 HIGH-LEVEL FUNCTIONAL REQUIREMENTS 13 6.1.1 Security 13 6.1.2 Charging 15 6.1.3 Administration and Configuration 16 6.1.4 Usability 16 6.1.5 Interoperability 16 6.1.6 Privacy 16 6.1.7 OVERALL SYSTEM REQUIREMENTS 16 6.1.6 Privacy 16 6.1.7 OVERALL SYSTEM REQUIREMENTS 16 6.1.6 Privacy 16 6.1.7 OVERALL SYSTEM REQUIREMENTS 16 APPENDIX A. CHANGE HISTORY (INFORMATIVE) 17 A.1 APPROVED VERSION 1.0 HISTORY 17 A.2 DRAFT/CANDIDATE VERSION 1.1 HISTORY 17 A.2 DRAFT/CANDIDATE VERSION 1.1 HISTORY 18 B.1 PUSH ENABLER SECURITY 18 B.1.1 Short Description 18 B.2 OPENID FOR WEB SERVICES 18 B.2.1 Short Description <td>5</td> <td></td> <td></td> <td></td>	5			
6. REQUIREMENTS (NORMATIVE) 13 6.1 High-Level FUNCTIONAL REQUIREMENTS 13 6.1.1 Security 13 6.1.2 Charging 15 6.1.3 Administration and Configuration 16 6.1.4 Usability 16 6.1.5 Interoperability. 16 6.1.6 Privacy 16 6.1.7 Interoperability. 16 6.1.6 Privacy 16 6.1.7 Interoperability. 16 6.1.6 Privacy 16 6.2 OVERALL SYSTEM REQUIREMENTS 16 APPENDIX A. CHANGE HISTORY 17 A.1 APROVED VERSION 1.0 HISTORY 17 A.2 DRAFT/CANDIDATE VERSION 1.1 HISTORY 17 A.2 DRAFT/CANDIDATE VERSION 1.1 HISTORY 18 B.1.1 Shot Description 18 B.1.2 Market benefits 18 B.1.1 Shot Description 18 B.2.2 Market benefits 19 B.3.1 Shot Description 18				
6.1 High-Level FUNCTIONAL REQUIREMENTS 13 6.1.1 Security 13 6.1.2 Charging 15 6.1.3 Administration and Configuration 16 6.1.4 Usability 16 6.1.5 Interoperability 16 6.1.6 Privacy 16 6.1.6 Privacy 16 6.1.7 Interoperability 16 6.1.6 Privacy 16 6.2 OVERALL SYSTEM REQUIREMENTS 16 APPENDIX A. CHANGE HISTORY (INFORMATIVE) 17 A.1 APPROVED VERSION 1.0 HISTORY 17 A.2 DRAFT/CANDIATE VERSION 1.1 HISTORY ERROR! BOOKMARK NOT DEFINED APPENDIX B. USE CASES (INFORMATIVE) 18 B.1 PUSH ENABLER SECURITY 18 B.1.1 Short Description 18 B.2.1 Market benefits 18 B.2.2 Market benefits 19 B.3.1 Short Description 18 B.2.2 Market benefits 20 B.3.3 Short Description				
6.1.1 Security 13 6.1.2 Charging 15 6.1.3 Administration and Configuration 16 6.1.4 Usability 16 6.1.5 Interoperability 16 6.1.6 Privacy 16 6.1.7 Privacy 16 6.1.8 Privacy 16 6.2 OVERALL SYSTEM REQUIREMENTS 16 6.2 OVERALL SYSTEM REQUIREMENTS 16 APPENDIX A. CHANGE HISTORY (INFORMATIVE) 17 A.1 APPROVED VERSION 1.0 HISTORY 17 A.2 DRAFT/CANDIDATE VERSION 1.1 HISTORY ERROR! BOOKMARK NOT DEFINED APPENDIX B. USE CASES (INFORMATIVE) 18 B.1 PUSH ENABLER SECURITY 18 B.1 Short Description 18 B.1.1 Short Description 18 B.2.2 Market benefits 19 B.3 Stared Description 18 B.2.1 Short Description 19 B.3.1 Short Description 19 B.3.1 Short Description		-		
6.1.2 Charging. 15 6.1.3 Administration and Configuration 16 6.1.4 Usability. 16 6.1.5 Interoperability. 16 6.1.6 Privacy. 16 6.1.6 Privacy. 16 6.2 OVERALL SYSTEM REQUIREMENTS. 16 APPENDIX A. CHANGE HISTORY (INFORMATIVE). 17 A.1 APPROVED VERSION 1.0 HISTORY 17 A.2 DRAFT/CANDIDATE VERSION 1.1 HISTORY ERROR! BOOKMARK NOT DEFINED. APPENDIX B. USE CASES (INFORMATIVE) 18 B.1 PUSH EXABLER SECURITY 18 B.1.1 Short Description 18 B.1.2 Market benefits 18 B.2.1 Short Description 18 B.2.2 Market benefits 19 B.3 SHARED KEY BASED SECURITY ESTABLISHMENT 19 B.3.1 Short Description 19 B.3.2 Actors 200 B.3.3 Pre-conditions 20 B.3.4 Post-conditions 20 B.3.7 Operatio	6.		i i i i i i i i i i i i i i i i i i i	
6.1.3 Administration and Configuration 16 6.1.4 Usability 16 6.1.5 Interoperability 16 6.1.6 Privacy 16 6.1.6 Privacy 16 6.1.7 Interoperability 16 6.1.6 Privacy 16 6.2 OVERALL SYSTEM REQUIREMENTS 16 APPENDIX A. CHANGE HISTORY (INFORMATIVE) 17 A.1 APPROVED VERSION 1.0 HISTORY 17 A.2 DRAFT/CANDIDATE VERSION 1.1 HISTORY ERROR! BOOKMARK NOT DEFINED. APPENDIX B. USE CASES (INFORMATIVE) 18 B.1 PUSH ENABLER SECURITY 18 B.1.1 Short Description 18 B.1.2 Market benefits 18 B.2.1 Short Description 18 B.2.2 Market benefits 19 B.3.1 Short Description 18 B.2.2 Market benefits 19 B.3.3 Short Description 18 B.2.4 Actors 20 B.3.3 Pre-conditions 20 <td></td> <td></td> <td></td> <td></td>				
6.1.4 Usability 16 6.1.5 Interoperability 16 6.1.6 Privacy 16 6.2 OVERALL SYSTEM REQUIREMENTS 16 6.4 OVERALL SYSTEM REQUIREMENTS 16 6.2 OVERALL SYSTEM REQUIREMENTS 16 APPENDIX A. CHANGE HISTORY (INFORMATIVE) 17 A.1 APPROVED VERSION 1.0 HISTORY 17 A.2 DRAFT/CANDIDATE VERSION 1.1 HISTORY ERROR! BOOKMARK NOT DEFINED. APPENDIX B. USE CASES (INFORMATIVE) 18 B.1 Post ENABLER SECURITY 18 B.1.1 Short Description 18 B.2 OPENID FOR WEB SERVICES 18 B.2.1 Short Description 18 B.2.2 Market benefits 19 B.3.1 Short Description 18 B.2.2 Market benefits 19 B.3.1 Short Description 19 B.3.1 Short Description 19 B.3.3 Pre-conditions 20 B.3.4 Post-conditions 20 B.3.5 N				
6.1.5 Interoperability 16 6.1.6 Privacy 16 6.2 OVERALL SYSTEM REQUIREMENTS 16 APPENDIX A. CHANGE HISTORY (INFORMATIVE) 17 A.1 APPROVED VERSION 1.0 HISTORY 17 A.2 DRAFT/CANDIDATE VERSION 1.1 HISTORY 17 A.2 DRAFT/CANDIDATE VERSION 1.1 HISTORY 18 B.1 PUSH ENABLER SECURITY 18 B.1 PUSH ENABLER SECURITY 18 B.1.1 Short Description 18 B.2.0 OPENID FOR WEB SERVICES 18 B.2.1 Short Description 18 B.2.2 Market benefits 19 B.3 Shared Key BASED SECURITY ESTABLISHMENT 19 B.3 Short Description 19 B.3.1 Short Description 19 B.3.2 Actors 20 B.3.3 Pre-conditions 20 B.3.4 Post-conditions 20 B.3.5 Normal Flow 20 B.3.6 Alternative Flow 20 B.3.7 Operational and Quality o				
6.1.6 Privacy 16 6.2 OVERALL SYSTEM REQUIREMENTS 16 APPENDIX A. CHANGE HISTORY (INFORMATIVE) 17 A.1 APPROVED VERSION 1.0 HISTORY 17 A.2 DRAFT/CANDIDATE VERSION 1.1 HISTORY 18 B.1. Short Description 18 B.1.1 Short Description 18 B.2.1 Market benefits 18 B.2.1 Short Description 18 B.2.2 Market benefits 19 B.3.3 SHARED KEY BASED SECURITY ESTABLISHMENT 19 B.3.4 Post-conditions 20 B.3.5 Normal Flow 20 B.3.6 Alternative Flow 20 B.3.7 Operational and Quality of Experience Requirements 21 B.4 PREFORMING AUTH				
6.2 OVERALL SYSTEM REQUIREMENTS 16 APPENDIX A. CHANGE HISTORY (INFORMATIVE) 17 A.1 APPROVED VERSION 1.0 HISTORY 17 A.2 DRAFT/CANDIDATE VERSION 1.1 HISTORY ERROR! BOOKMARK NOT DEFINED. APPENDIX B. USE CASES (INFORMATIVE) 18 B.1 PUSH ENABLER SECURITY 18 B.1.1 Short Description 18 B.1.2 Market benefits 18 B.2.1 Short Description 18 B.2.2 Market benefits 19 B.3.1 Short Description 20 B.3.3 Pre-conditions 20 B.3.4 Post-conditions 20 B.3.5 Normal Flow 20 B.3.6 Alternative Flow 20 B.3.7 Operational and Quality of Experience Requirements 21 B.4 PERFORMING AUTHENTICATION USING AN AUTHENTICATION PROXY <t< td=""><td></td><td></td><td></td><td></td></t<>				
APPENDIX A. CHANGE HISTORY (INFORMATIVE) 17 A.1 APPROVED VERSION 1.0 HISTORY 17 A.2 DRAFT/CANDIDATE VERSION 1.1 HISTORY ERROR! BOOKMARK NOT DEFINED. APPENDIX B. USE CASES (INFORMATIVE) 18 B.1 PUSH ENABLER SECURITY 18 B.1.1 Short Description 18 B.1.2 Market benefits 18 B.2.1 Short Description 18 B.2.1 Short Description 18 B.2.2 Market benefits 19 B.3.1 Short Description 19 B.3.1 Short Description 19 B.3.2 Actors 20 B.3.3 Pre-conditions 20 B.3.4 Post-conditions 20 B.3.5 Normal Flow 20 B.3.6 Alternative Flow 20 B.3.7 Operational and Quality of Experience Requirements 21 B.4.1 Short Description 21 B.4.2 Actors 21 B.4.3 Pre-conditions 20 B.3.4 Post-cond	6			
A.1 APPROVED VERSION 1.0 HISTORY 17 A.2 DRAFT/CANDIDATE VERSION 1.1 HISTORY ERROR! BOOKMARK NOT DEFINED. APPENDIX B. USE CASES (INFORMATIVE) 18 B.1 PUSH ENABLER SECURITY 18 B.1.1 Short Description 18 B.1.2 Market benefits 18 B.2.1 Short Description 18 B.2.1 Short Description 18 B.2.2 Market benefits 19 B.3.3 Short Description 19 B.3.1 Short Description 19 B.3.2 Actors 20 B.3.3 Pre-conditions 20 B.3.4 Post-conditions 20 B.3.5 Normal Flow 20 B.3.6 Alternative Flow 20 B.3.7 Operational and Quality of Experience Requirements 21 B.4 PERFORMING AUTHENTICATION USING AN AUTHENTICATION PROXY 21 B.4.1 Short Description 21 B.4.2 Actors 21 B.4.3 Pre-conditions 22 B.4.4				
A.2 DRAFT/CANDIDATE VERSION 1.1 HISTORY ERROR! BOOKMARK NOT DEFINED. APPENDIX B. USE CASES (INFORMATIVE) 18 B.1 PUSH ENABLER SECURITY 18 B.1.1 Short Description 18 B.1.2 Market benefits 18 B.2.0 OPENID FOR WEB SERVICES 18 B.2.1 Short Description 18 B.2.2 Market benefits 19 B.3.3 SHARED KEY BASED SECURITY ESTABLISHMENT 19 B.3.1 Short Description 19 B.3.2 Actors 20 B.3.3 Pre-conditions 20 B.3.4 Post-conditions 20 B.3.5 Normal Flow 20 B.3.6 Alternative Flow 20 B.3.7 Operational and Quality of Experience Requirements 21 B.4.1 Short Description 21 B.4.2 Actors 21 B.4.3 Pre-conditions 21 B.4.4 Post-conditions 21 B.4.5 Normal Flow 22 B.4.6 Alternative Flo	APP			
APPENDIX B.USE CASES (INFORMATIVE)18B.1PUSH ENABLER SECURITY18B.1.1Short Description18B.1.2Market benefits18B.2OPENID FOR WEB SERVICES18B.2.1Short Description18B.2.2Market benefits19B.3SHARED KEY BASED SECURITY ESTABLISHMENT19B.3.1Short Description19B.3.2Actors20B.3.3Pre-conditions20B.3.4Post-conditions20B.3.5Normal Flow20B.3.7Operational and Quality of Experience Requirements21B.4.1Short Description21B.4.2Actors21B.4.3Pre-conditions22B.4.4Post-conditions22B.4.5Normal Flow22B.4.6Alternative Flow22B.4.6Alternative Flow22B.4.7Operational and Quality of Experience Requirements22B.4.6Alternative Flow22B.4.6Alternative Flow22B.4.7Operational and Quality of Experience Requirements22B.4.6Alternative Flow22B.4.7Operational and Quality of Experience Requirements22B.4.6Alternative Flow22B.4.7Operational and Quality of Experience Requirements22B.4.7Operational and Quality of Experience Requirements22B.4.7Operational and Quality of Experie	Α			
B.1PUSH ENABLER SECURITY18B.1.1Short Description18B.1.2Market benefits18B.1.2Market benefits18B.2OPENID FOR WEB SERVICES.18B.2.1Short Description18B.2.2Market benefits19B.3SHARED KEY BASED SECURITY ESTABLISHMENT19B.3.1Short Description19B.3.2Actors20B.3.3Pre-conditions20B.3.4Post-conditions20B.3.5Normal Flow20B.3.6Alternative Flow20B.3.7Operational and Quality of Experience Requirements21B.4.1Short Description21B.4.2Actors21B.4.3Pre-conditions22B.4.4Post-conditions22B.4.5Normal Flow22B.4.6Alternative Flow22B.4.7Operational and Quality of Experience Requirements22B.4.7Operational and Quality of Experience Requirements22B.4.7Operational and Quality of Experience Requirements22	Α	.2]	DRAFT/CANDIDATE VERSION 1.1 HISTORYERROR! BOOKMARK NOT D	EFINED.
B.1.1 Short Description 18 B.1.2 Market benefits 18 B.2 OPENID FOR WEB SERVICES 18 B.2.1 Short Description 18 B.2.2 Market benefits 19 B.3 SHARED KEY BASED SECURITY ESTABLISHMENT 19 B.3.1 Short Description 19 B.3.2 Actors 20 B.3.3 Pre-conditions 20 B.3.4 Post-conditions 20 B.3.5 Normal Flow 20 B.3.6 Alternative Flow 20 B.3.7 Operational and Quality of Experience Requirements 20 B.3.7 Operational and Quality of Experience Requirements 21 B.4 PERFORMING AUTHENTICATION USING AN AUTHENTICATION PROXY 21 B.4.1 Short Description 21 B.4.2 Actors 22 B.4.4 Post-conditions 22 B.4.4 Post-conditions 22 B.4.5 Normal Flow 22 B.4.6 Alternative Flow 22 B.4.7 Operat	APP	END	IX B. USE CASES (INFORMATIVE)	
B.1.1 Short Description 18 B.1.2 Market benefits 18 B.2 OPENID FOR WEB SERVICES 18 B.2.1 Short Description 18 B.2.2 Market benefits 19 B.3 SHARED KEY BASED SECURITY ESTABLISHMENT 19 B.3.1 Short Description 19 B.3.2 Actors 20 B.3.3 Pre-conditions 20 B.3.4 Post-conditions 20 B.3.5 Normal Flow 20 B.3.6 Alternative Flow 20 B.3.7 Operational and Quality of Experience Requirements 20 B.3.7 Operational and Quality of Experience Requirements 21 B.4 PERFORMING AUTHENTICATION USING AN AUTHENTICATION PROXY 21 B.4.1 Short Description 21 B.4.2 Actors 22 B.4.4 Post-conditions 22 B.4.4 Post-conditions 22 B.4.5 Normal Flow 22 B.4.6 Alternative Flow 22 B.4.7 Operat	B	.1	PUSH ENABLER SECURITY	
B.1.2Market benefits18B.2OPENID FOR WEB SERVICES18B.2.1Short Description18B.2.2Market benefits19B.3SHARED KEY BASED SECURITY ESTABLISHMENT19B.3.1Short Description19B.3.2Actors20B.3.3Pre-conditions20B.3.4Post-conditions20B.3.5Normal Flow20B.3.6Alternative Flow20B.3.7Operational and Quality of Experience Requirements21B.4PERFORMING AUTHENTICATION USING AN AUTHENTICATION PROXY21B.4.1Short Description21B.4.2Actors21B.4.3Pre-conditions22B.4.4Post-conditions22B.4.5Normal Flow22B.4.6Alternative Flow22B.4.7Operational and Quality of Experience Requirements22B.4.7Operational and Quality of Experience Requirements22B.4.7Operational and Quality of Experience Requirements22B.4.7Operational and Quality of Experience Requirements22	_			
B.2.1Short Description18B.2.2Market benefits19B.3SHARED KEY BASED SECURITY ESTABLISHMENT19B.3.1Short Description19B.3.2Actors20B.3.3Pre-conditions20B.3.4Post-conditions20B.3.5Normal Flow20B.3.6Alternative Flow20B.3.7Operational and Quality of Experience Requirements21B.4PERFORMING AUTHENTICATION USING AN AUTHENTICATION PROXY21B.4.1Short Description21B.4.2Actors21B.4.3Pre-conditions22B.4.4Post-conditions22B.4.5Normal Flow22B.4.4Post-conditions22B.4.5Normal Flow22B.4.6Alternative Flow22B.4.6Alternative Flow22B.4.7Operational and Quality of Experience Requirements22B.4.7Operational and Quality of Experience Requirements22		B.1.2		
B.2.2Market benefits19B.3SHARED KEY BASED SECURITY ESTABLISHMENT19B.3.1Short Description19B.3.2Actors20B.3.3Pre-conditions20B.3.4Post-conditions20B.3.5Normal Flow20B.3.6Alternative Flow20B.3.7Operational and Quality of Experience Requirements21B.4PERFORMING AUTHENTICATION USING AN AUTHENTICATION PROXY21B.4.1Short Description21B.4.2Actors21B.4.3Pre-conditions22B.4.4Post-conditions22B.4.5Normal Flow22B.4.6Alternative Flow22B.4.7Operational and Quality of Experience Requirements22B.4.7Operational and Quality of Experience Requirements22B.4.7Operational and Quality of Experience Requirements22	B	.2	OPENID FOR WEB SERVICES	
B.3SHARED KEY BASED SECURITY ESTABLISHMENT19B.3.1Short Description19B.3.2Actors20B.3.3Pre-conditions20B.3.4Post-conditions20B.3.5Normal Flow20B.3.6Alternative Flow20B.3.7Operational and Quality of Experience Requirements21B.4PERFORMING AUTHENTICATION USING AN AUTHENTICATION PROXY21B.4.1Short Description21B.4.2Actors21B.4.3Pre-conditions22B.4.4Post-conditions22B.4.5Normal Flow22B.4.6Alternative Flow22B.4.7Operational and Quality of Experience Requirements22B.4.7Operational and Quality of Experience Requirements22				
B.3.1Short Description19B.3.2Actors20B.3.3Pre-conditions20B.3.4Post-conditions20B.3.5Normal Flow20B.3.6Alternative Flow20B.3.7Operational and Quality of Experience Requirements21B.4PERFORMING AUTHENTICATION USING AN AUTHENTICATION PROXY21B.4.1Short Description21B.4.2Actors21B.4.3Pre-conditions22B.4.4Post-conditions22B.4.5Normal Flow22B.4.6Alternative Flow22B.4.7Operational and Quality of Experience Requirements22				
B.3.2Actors20B.3.3Pre-conditions20B.3.4Post-conditions20B.3.5Normal Flow20B.3.6Alternative Flow20B.3.7Operational and Quality of Experience Requirements21B.4PERFORMING AUTHENTICATION USING AN AUTHENTICATION PROXY21B.4.1Short Description21B.4.2Actors21B.4.3Pre-conditions22B.4.4Post-conditions22B.4.5Normal Flow22B.4.6Alternative Flow22B.4.7Operational and Quality of Experience Requirements22	B			
B.3.3Pre-conditions20B.3.4Post-conditions20B.3.5Normal Flow20B.3.6Alternative Flow20B.3.7Operational and Quality of Experience Requirements21B.4PERFORMING AUTHENTICATION USING AN AUTHENTICATION PROXY21B.4.1Short Description21B.4.2Actors21B.4.3Pre-conditions22B.4.4Post-conditions22B.4.5Normal Flow22B.4.6Alternative Flow22B.4.7Operational and Quality of Experience Requirements22			1	
B.3.4Post-conditions.20B.3.5Normal Flow20B.3.6Alternative Flow20B.3.7Operational and Quality of Experience Requirements.21B.4PERFORMING AUTHENTICATION USING AN AUTHENTICATION PROXY21B.4.1Short Description21B.4.2Actors.21B.4.3Pre-conditions22B.4.4Post-conditions22B.4.5Normal Flow22B.4.6Alternative Flow22B.4.7Operational and Quality of Experience Requirements22				
B.3.5Normal Flow20B.3.6Alternative Flow20B.3.7Operational and Quality of Experience Requirements21B.4PERFORMING AUTHENTICATION USING AN AUTHENTICATION PROXY21B.4.1Short Description21B.4.2Actors21B.4.3Pre-conditions22B.4.4Post-conditions22B.4.5Normal Flow22B.4.6Alternative Flow22B.4.7Operational and Quality of Experience Requirements22				
B.3.6Alternative Flow20B.3.7Operational and Quality of Experience Requirements21B.4PERFORMING AUTHENTICATION USING AN AUTHENTICATION PROXY21B.4.1Short Description21B.4.2Actors21B.4.3Pre-conditions22B.4.4Post-conditions22B.4.5Normal Flow22B.4.6Alternative Flow22B.4.7Operational and Quality of Experience Requirements22				
B.3.7Operational and Quality of Experience Requirements21B.4PERFORMING AUTHENTICATION USING AN AUTHENTICATION PROXY21B.4.1Short Description21B.4.2Actors21B.4.3Pre-conditions22B.4.4Post-conditions22B.4.5Normal Flow22B.4.6Alternative Flow22B.4.7Operational and Quality of Experience Requirements22				
B.4PERFORMING AUTHENTICATION USING AN AUTHENTICATION PROXY21B.4.1Short Description21B.4.2Actors21B.4.3Pre-conditions22B.4.4Post-conditions22B.4.5Normal Flow22B.4.6Alternative Flow22B.4.7Operational and Quality of Experience Requirements22				
B.4.1Short Description21B.4.2Actors21B.4.3Pre-conditions22B.4.4Post-conditions22B.4.5Normal Flow22B.4.6Alternative Flow22B.4.7Operational and Quality of Experience Requirements22	р			
B.4.2Actors.21B.4.3Pre-conditions22B.4.4Post-conditions.22B.4.5Normal Flow	D			
B.4.3Pre-conditions22B.4.4Post-conditions22B.4.5Normal Flow22B.4.6Alternative Flow22B.4.7Operational and Quality of Experience Requirements22				
B.4.4Post-conditions.22B.4.5Normal Flow				
B.4.5Normal Flow22B.4.6Alternative Flow22B.4.7Operational and Quality of Experience Requirements22				
B.4.6Alternative Flow22B.4.7Operational and Quality of Experience Requirements22				
B.4.7 Operational and Quality of Experience Requirements				
		B.4.7		
	B	.5 (

B.5.1	Short Description	
B.5.2	Actors	
B.5.3	Pre-conditions	
B.5.4	Post-conditions	
B.5.5	Normal Flow	
B.5.6	Alternative Flow	
B.5.7	Operational and Quality of Experience Requirements	
B.6 DIS	STRIBUTED ENABLER	
B.6.1	Short Description	
B.6.2	Actors	
B.6.3	Pre-conditions	
B.6.4	Post-conditions	
B.6.5	Normal Flow	
B.6.6	Alternative Flow	
B.6.7	Operational and Quality of Experience Requirements	
B.7 NE	TWORK INITATED ENABLER ACCESS	
B.7.1	Short Description	
B.7.2	Actors	
B.7.3	Pre-conditions	
B.7.4	Post-conditions	
B.7.5	Normal Flow	
B.7.6	Alternative Flow	
B.7.7	Operational and Quality of Experience Requirements	
B.8 PR	OVISIONING OF SECURITY PARAMETERS	
B.8.1	Short Description	
B.8.2	Actors	
B.8.3	Pre-conditions	
B.8.4	Post-conditions	
B.8.5	Normal Flow	
B.8.6	Alternative Flow	
B.8.7	Operational and Quality of Experience Requirements	
B.9 P R	OVISIONING OF KEYS	
B.9.1	Short Description	
B.9.2	Actors	
B.9.3	Pre-conditions	
B.9.4	Post-conditions	
B.9.5	Normal Flow	
B.9.6	Alternative Flow	
B.9.7	Operational and Quality of Experience Requirements	

Figures

Figure 1: Secure access to OMA enabler using shared key based key management
Figure 2: Access to Enablers via Authentication Proxy
Figure 3: Use of certificates to establish TLS connection
Figure 4. Distributed enabler accessed in Visited Network
Figure 5: Network initiated connection between MT and Enabler
Figure 6: Provisioning of security parameters
Figure 7: Provisioning of security parameters

Tables

Table 1: High-Level Functional Requirements	13
Table 2: High-Level Functional Requirements – Security Items	13
Table 3: High-Level Functional Requirements – Authentication Items	14
Table 4: High-Level Functional Requirements – Authorization Items	14
Table 5: High-Level Functional Requirements – Data Integrity Items	14
Table 6: High-Level Functional Requirements – Confidentiality Items	15
Table 7: High-Level Functional Requirements – Key Management Items	15

1. Scope

(Informative)

This document defines use cases and requirements for OMA Security Common Functions (SEC_CF) 1.1. It describes a set of enhanced or new functional requirements for the enabler Security Common Functions to support OMA enablers.

In order to maintain backward compatibility, this requirement document also contains use cases and requirements in prior release SEC_CF 1.0.

2. References

2.1 Normative References

[OMA SEC_CF v1.0] "OMA Application Layer Security Common Functions V1.0", Open Mobile AllianceTM, OMA-ERP-SEC_CF-V1_0-20080902-A.zip, <u>URL:http://www.openmobilealliance.org/</u>

[RFC2119]"Key words for use in RFCs to Indicate Requirement Levels", S. Bradner, March
1997, URL:http://www.ietf.org/rfc/rfc2119.txt

2.2 Informative References

[GBA]	3GPP TS 33.220 "3rd Generation Partnership Project; Technical Specification Group Services and System Aspects; Generic Authentication Architecture (GAA); Generic bootstrapping architecture "
	URL: http://www.3gpp.org/ftp/Specs/html-info/33220.htm
[HTTP/1.1]	"Hypertext Transfer Protocol HTTP/1.1", IETF RFC 2616, June 1999
	URL: http://www.ietf.org/rfc/rfc2616.txt
[HTTP Digest]	"HTTP Authentication: Basic and Digest Access Authentication", IETF RFC 2617, June 1999
	URL: http://www.ietf.org/rfc/rfc2617
[OMADICT]	"Dictionary for OMA Specifications", Version 2.8, Open Mobile Alliance [™] , OMA-ORG-Dictionary-V2_8, <u>URL:http://www.openmobilealliance.org/</u>
[OpenIDAuthentication2.0]	"OpenID Authentication 2.0"
	URL: <u>http://openid.net/specs/openid-provider-authentication-policy-extension-</u> <u>1_0.html#OpenIDAuthentication2.0</u>
[PSK-TLS]	"Pre-Shared Key Ciphersuites for Transport Layer Security (TLS)", IETF RFC 4279, December 2005
	URL: http://www.ietf.org/rfc/rfc4279
[TLS]	"Transport Layer Security (TLS) Version 1.0", T. Dierks, E. Rescorla, IETF RFC 2246, Jan 1999, URL:
	http://www.ietf.org/rfc/rfc2246.txt

3. Terminology and Conventions

3.1 Conventions

The key words "MUST", "MUST NOT", "REQUIRED", "SHALL", "SHALL NOT", "SHOULD", "SHOULD NOT", "RECOMMENDED", "MAY", and "OPTIONAL" in this document are to be interpreted as described in [RFC2119].

All sections and appendixes, except "Scope" and "Introduction", are normative, unless they are explicitly indicated to be informative.

3.2 Definitions

Anonymity	Anonymity provides protection of the identity of a party, against both eavesdroppers and peers
	Identity Protection against Eavesdroppers : An attacker (eavesdropper) should not be able to link the communication exchanged by one party to the real identity of the party.
	Identity Protection against Peer : The peer in a communication should not be able to link the communication exchanged by one party to the real identity of the party, but rather to an unlinked pseudonym or private identifier.
Authentication	Authentication is the process of verifying an identity (distinguishing identifier) claimed by or for a system entity, which may be a peer in a communication or the source of some data. This assured Identity may be well known (a real name, telephone number, mailing address, phone number, social security number, IP- or email address) or it can be an unlinkable identifier (like a pseudonym). The verification is achieved presenting authentication information (credentials) that corroborates the binding between the entity and the identifier. Authentication is usually divided into entity and message (or data) authentication. The main difference between the two is that message authentication provides no timeliness guarantee (the authenticated message may be old), while entity authentication implies actual communication with an associated verifier during execution of the current run of the protocol. Authentication is usually unilateral ("Alice authenticates Bob"). Mutual Authentication refers to Authentication in both directions.
Authorization	Authorization is a right or a permission that is granted to a system entity to access a system
(by a Trusted Third Party)	resource. An "authorization process" is a procedure for granting such rights. In some protocols, a Trusted Third Party introduces one principal to another one, and assures to the first one that the second one is trusted and authorized to access the service or function.
Data Confidentiality	Data Confidentiality is the property that a particular data item or information (usually sent or received as part of the content of a "secured" message, or else constructed on the basis of exchanged data) is not made available or disclosed to unauthorized individuals, entities, or processes, and remains unknown to the intruder. We choose the convention that the secrecy of a session key generated during a key agreement is not considered here but in Goal "Key authentication" above. Also the secrecy of a long-term key used within a protocol is not part considered as a secrecy goal of the protocol.
Data Integrity	 Data Integrity is a security service that protects against unauthorized changes to data, including both intentional change or destruction and accidental change or loss, by ensuring that changes to data are detectable. A data integrity service can only detect a change and report it to an appropriate system entity; changes cannot be prevented unless the system is perfect (error-free) and no malicious user has access. However, a system that offers data integrity service might also attempt to correct and recover from changes. Relationship between data integrity service and authentication services: Although data integrity service is defined separately from data origin authentication services depend, by definition, on companion data integrity services. Data origin authentication service provides verification that the identity of the original source of a received data unit is as claimed; there can be no such verification if the data unit has been altered. Peer entity authentication service

	provides verification that the identity of a peer entity in a current association is as claimed; there can be no such verification if the claimed identity has been altered.
Denial-of-Service (DoS)	Denial of Service attacks target the valuable resources that are needed to provide services. A typical denial of service attack results in the excessive usage of a particular resource by a malicious entity in order to make that resource unusable for the rest of the legitimate users of the service. Below are few examples of DoS attack types:
	DoS on memory allocation,
	DoS on computational power, and
	Overloading attacks on third parties: This is inducing one or several hosts to send large amounts of packets to a victim.
Entity authentication (Peer Entity Authentication)	Entity authentication is assuring one party, through presentation of evidence and/or credentials of the identity of a second party involved in a protocol, and that the second has actually participated during execution of the current run of the protocol. Usually this is done by presenting a piece of data that could only have been generated by the second party in question (as a response to a challenge, for instance). Thus, usually entity authentication implies that some data can be unequivocally traced back to a certain entity, which implies Data Origin Authentication.
Identity Module	A fixed or removable module keeping identity information and credentials, i.e. a SIM/USIM/ISIM or UIM/RUIM
Key Agreement	An authenticated key agreement protocol has as goal the secure distribution of keys, and in particular most often session keys.
Message authentication (Data Origin Authentication)	The protocol must provide means to ensure confidence that a received message or piece of data has been created by a certain party at some (typically unspecified) time in the past, and that this data has not been corrupted or tampered with, but without giving uniqueness or timeliness guarantees. The confidence that data has been created by a certain party, but without the assurance that it has not been modified, is of no interest for us. Thus Message authentication implies integrity. Only very few Internet protocols offer Data Origin Authentication without providing Entity Authentication (IPsec AH or PKI Signatures would be examples).
Privacy	Privacy is the right of an entity (normally a person), acting in its own behalf, to determine the degree to which it will interact with its environment, including the degree to which the entity is willing to share information about itself with others. (See: anonymity.) In particular, privacy is the right of individuals to control or influence what information related to them may be collected and stored and by whom and to whom that information may be disclosed.
Public-key cryptography	Public-key cryptography (also called asymmetric cryptography) is based on using a pair of two different keys (a public and a private key. A public key is called "public" because it is generally available to everybody and may be used either to encrypt messages intended for the owner of the corresponding private key or to verify the signature of that owner. Corresponding to the public key is a private key, typically known only to one principal. The private key is used to decrypt the message. Because it is uniquely bound to an individual a private key can also be used for a digital signature on a message. But often, for security reasons, different keys and different algorithms are used for decryption and digital signatures. In order to use a public key, the entity using it has to know which principal is bound to the public key. This binding is usually accomplished by a certificate, typically a record asserting such binding, containing an indicator of timeliness and signed by a well-known trusted third party.
Replay Protection	In a replay attack, the attacker captures one or several messages plays them back to the party which originally received them. The attacker does not need to be able to understand the messages. A protocol provides Replay protection if it offers means to ensure confidence that a received message has not been recorded and played back by an adversary". More precisely, replay protection is assuring one party that an authenticated message is not old. Depending on the context, this could have different meanings:
	that the message was generated during this session, or
	that the message was generated during a known recent time window, or
	that the message has not been accepted before.

© 2012 Open Mobile Alliance Ltd. All Rights Reserved. Used with the permission of the Open Mobile Alliance Ltd. under the terms as stated in this document. Error! Reference source not found.

Symmetric-key cryptography S

Symmetric-key cryptography (also called secret-key cryptography) relies on the same key for both encryption and decryption.

3.3 Abbreviations

CPM	Converged IP Messaging
DTLS	Datagram Transport Layer Security
GBA	Generic Bootstrapping Architecture
МО	Management Object
OMA	Open Mobile Alliance
PSK-TLS	Pre-Shared Key Ciphersuites for Transport Layer Security
SA	Security Association
SEC_CF	SECurity Common Functions
SIP	Session Initiation Protocol
ТСР	Transmission Control Protocol
TLS	Transport Layer Security
UDP	User Datagram Protocol

4. Introduction

(Informative)

Currently OMA SEC_CF can provide security functionalities (e.g., authentication, confidentiality, data integrity, key management) for OMA Enablers. OMA SEC CF 1.0 [OMA SEC_CF v1.0] works for OMA Enablers that are based on a Client-Server operational model and operate over TCP as the transport protocol. However, some OMA enablers operate over UDP as the transport protocol (e.g., CPM), and some enablers over SIP (e.g., LOCSIP). Therefore, SEC_CF v1.1 will introduce support for UDP, SIP, and Push services in order to support more OMA enablers.

The objective of this document is to collect corresponding use cases to develop a set of enhanced or new functional requirements for the Security Common Functions.

5. Security Common Functions release description (Informative)

The Security Common Functions (SEC_CF) Enabler describes a common way to implement security functions for OMA Enablers. These functions shall not be specific to any particular application.

5.1 Version 1.0

OMA SEC_CF 1.0 Enabler supports for the following functionality.

- Support for OMA Enablers that are based on a Client-Server operational model
- Support for OMA Enablers over TCP protocol
- GBA Profile
- TLS/PSK-TLS Profile
- SEC-CERT Management Object (MO)

5.2 Version 1.1

OMA SEC_CF 1.1 Enabler supports for the following additional functionality

- Support for OMA Push services
- Support for OMA Enablers over SIP protocol
- Support for OMA Enablers over UDP protocol
- Support for Delegated Authentication for Web Services

6. Requirements

(Normative)

6.1 High-Level Functional Requirements

Label	Description	Release
SEC_CF-HLF- 001	The SEC_CF enabler SHALL support at least SIP, TCP, UDP, HTTP transports.	SEC_CF 1.1
SEC_CF-HLF- 002	The SEC_CF enabler SHALL support Push and Pull Services.	SEC_CF 1.1
SEC_CF-HLF- 003	The SEC_CF enabler SHOULD support GBA functionality.	SEC_CF 1.1

Table 1: High-Level Functional Requirements

6.1.1 Security

Label	Description	Release
SEC_CF-SEC-001	Any secret data needed to perform the SEC_CF MUST be stored	SEC_CF
	such that no unauthorized entity can get access to this data.	1.0
SEC_CF-SEC-002	Any secret data needed to perform the SEC_CF MUST be	SEC_CF
	transmitted such that no unauthorized entity can access this data.	1.0
SEC_CF-SEC-003	It MUST be possible for authorized entities to modify secret data in	SEC_CF
	a secure way.	1.0
SEC_CF-SEC-004	For the push services, SEC_CF SHALL establish a Security	SEC_CF
	Association (SA) from the Server to the Client.	1.1

Table 2: High-Level Functional Requirements – Security Items

6.1.1.1 Authentication

Label	Description	Release
SEC_CF-AUTH- 001	The SEC_CF MUST be able to provide authentication of the client (requestor) to the responder that makes use of the SEC_CF. Authentication credentials presented by the requestor MUST be communicated to the resource that makes use of the SEC_CF enabler. Mechanisms to communicate these authenticated identities MUST be defined in the SEC_CF specifications.	SEC_CF 1.0
SEC_CF-AUTH- 001 a	The SEC_CF MAY be able to provide authentication of the end-user to the resource that makes use of the SEC_CF, e.g. by entering a PIN code, by using biometrics if applicable or a username/password	Future
SEC_CF-AUTH- 002	The SEC_CF MUST be able to provide authentication of the resource that makes use of the SEC_CF to the requesting client. Authenticated identities presented by the resource MUST be communicated to the requesting client. Mechanisms to communicate these authentication credentials MUST be defined in the SEC_CF specifications.	SEC_CF 1.0
SEC_CF- AUTH- 002 a	It MUST be possible for Authentication (server to client, client to server, or mutual) to be performed via an authentication proxy	SEC_CF 1.0
SEC_CF- AUTH- 002 b	It MUST be possible for authentication to be performed directly between a client and the resource that makes use of the SEC_CF without an authentication proxy.	SEC_CF 1.1

SEC_CF- AUTH- 002 c	In case that the enabler is distributed between the home network and visited network(s), the SEC_CF MUST be able to provide authentication of the servers (representing the resource) in the visited network to the requesting client. This may be done via a server in the home network assuming a secure connection between the servers is present.	SEC_CF 1.0
SEC_CF- AUTH- 003	The SEC_CF MUST be able to provide data origin authentication. This means, it MUST be possible to ensure confidence that a received message or piece of data has been created by a certain party, and that this data has not been corrupted or tampered with.	SEC_CF 1.0
SEC_CF- AUTH- 004	The SEC_CF MUST be able to provide replay protection to ensure confidence that a received message has not been recorded and played back.	Future
SEC_CF- AUTH- 005	The SEC_CF MUST be able to authenticate the source of the broadcast or streaming.	Future
SEC_CF- AUTH- 006	The SEC_CF MAY allow the user to authenticate himself to the client, e.g. by entering a PIN code or by using biometrics if applicable.	Future
SEC_CF-AUTH- 007	For the push services, SEC_CF SHALL provide authentication of the Server to the Client.	SEC_CF 1.1

Table 3: High-Level Functional Requirements – Authentication Items

6.1.1.2 Authorization

Label	Description	Release

Table 4: High-Level Functional Requirements – Authorization Items

6.1.1.3 Data Integrity

Label	Description	Release
SEC_CF-INTE- 001	The SEC_CF MUST be able to provide data integrity, i.e. protection against accidental or intentional changes to the data, by ensuring that changes to the data are detectable. The ability of data integrity must be provided for any data transmissions between any resources in either home or visited networks.	
SEC_CF-INTE- 002	For the push services, SEC_CF SHALL provide data integrity for security parameters pushed from the Server to the Client to establish Security Association (SA).	
SEC_CF-INTE- 003	For the push services, SEC_CF MAY provide data integrity for user data pushed from the Server to the Client. SE	

Table 5: High-Level Functional Requirements – Data Integrity Items

6.1.1.4 Confidentiality

Label	Description	Release
SEC_CF-CONF- 001	The SEC_CF MUST be able to provide data confidentiality that ensures that <i>transmitted</i> information is not made available or disclosed to unauthorised individuals, entities, or processes. The ability of data confidentiality must be provided for any data 	
SEC_CF-CONF- 002	For the push services, SEC_CF SHALL provide data confidentiality for security parameters pushed from the Server to the Client to establish Security Association (SA).	SEC_CF 1.1
SEC_CF-CONF- 003	For the push services, SEC_CF SHALL provide data confidentialitySfor user data pushed from the Server to the Client.1	

Table 6: High-Level Functional Requirements – Confidentiality Items

6.1.1.5 Key Management

Label	Description	Release
SEC_CF-KEM- 001	The SEC_CF MUST be able to provide a secure means of key agreement prior to key usage. This ability is needed with respect to authentication keys as well as with respect to (temporary) encryption	SEC_CF 1.0
	keys and keys needed for data integrity. Affected entities are any resources in either home or visited networks.	

 Table 7: High-Level Functional Requirements – Key Management Items

6.1.1.6 Delegated Authentication for Web Services

Label	Description	Release	
SEC_CF- DELAUTH-001	To support OMA enablers using Web Services, the SEC_CF Enabler SHOULD support a delegated authentication model where the application delegates authentication to a trusted party (e.g., using OpenID, OAuth, or SAML).	pport a delegated authentication model where the elegates authentication to a trusted party (e.g., using1.1	
SEC_CF- DELAUTH-002	The SEC_CF Enabler MAY provide data integrity between the UserSEAgent and the trusted party.1.1		
SEC_CF- DELAUTH-003	The SEC_CF Enabler SHOULD provide data confidentiality between the User Agent and the trusted party.		
SEC_CF- DELAUTH-004	The SEC_CF Enabler MAY provide pre-shared secret keys for integrity protection between the User Agent and the trusted party.SEC_ 1.1		
SEC_CF- DELAUTH-005	The SEC_CF Enabler SHOULD provide pre-shared secret keys for confidentiality protection between the User Agent and the trusted party.		

Table 8: High-Level Functional Requirements – Delegated Authentication

6.1.2 Charging

Label	Description	Release

Table 9: High-Level Functional Requirements – Charging Items

6.1.3 Administration and Configuration

Label	Description	Release
SEC_CF-ADM-	It MUST be possible to provide initial keys to the requesters and	SEC_CF
001	resources.	1.0
SEC_CF-ADM-	It MUST be possible to change security algorithms in the servers and	SEC_CF
002	clients in a secure manner.	1.0

Table 10: High-Level Functional Requirements – Administration and Configuration Items

6.1.4 Usability

Label	Description Release	
SEC_CF-USAB- 001	SEC_CF SHALL provide security in such a way that it introduces minimal complexity, if any, to the End Users of the enabler or service that SEC_CF supports.SEC_C 1.1	
SEC_CF-USAB- 002	The functionality of SEC_CF SHALL be designed so that it is as easily adoptable, by other OMA enablers, and with as little need for customisation as possible.	SEC_CF 1.1

Table 11: High-Level Functional Requirements – Usability Items

6.1.5 Interoperability

Label	Description	Release

Table 12: High-Level Functional Requirements – Interoperability Items

6.1.6 Privacy

Label	Description	Release

 Table 13: High-Level Functional Requirements – Privacy Items

6.2 Overall System Requirements

Label	Description	Release

Table 14: High-Level System Requirements

Appendix A. Change History

(Informative)

A.1 Approved Version 1.0 History

Reference	Date	Description
OMA-RD-SEC_CF-V1_0-20080902-A	02 Sep 2008	Initial document to address the basic starting point
		Ref TP Doc# OMA-TP-2008-0321-
		INP_SEC_CF_V1_0_ERP_for_Final_Approval
OMA-RD-SEC_CF-V1_1_20120731-A	31 Jul 2012	Status changed to Approved by TP
		Ref TP Doc# OMA-TP-2012-0291-INP_SEC_CF_V1_1_for_Final_Approval

Appendix B. Use Cases

(Informative)

Editor Note: Two new use cases "Push Enabler Security" and "OpenID for Web Services" are added in Clause B.1 and B.2 respectively. The rest are old use cases copied and pasted from SEC_CF1.0 without any changes (i.e., keeping them as the same format as in the old RD template).

B.1 Push Enabler Security

The push application, such as push email and mobile advertising, wishes to communicate content to a client (representing a user) of a mobile terminal. The application, acting as a push initiator, will use push enabler to initiate the communication of an event to the user. Such push services are susceptible to all kinds of DoS and replay attacks. So the client has to get help by the Enabler to verify authenticity of the push initiator. Moreover, the client also gets help by the Enabler to decrypt a confidentiality protected (encrypted) push content (e.g., emails).

B.1.1 Short Description

A user subscribes push service (e.g., push email) from a service provider.

According to the rules made by the user for the push service, the push application will communicate the encrypted content to a client (representing the user). At the same time, some materials required for establishing the secure communication channel might also be pushed to the client.

When receiving the push content, the client will authenticate the push initiator. If the authentication is successful, the client will decrypt the push content. Otherwise, the client will discard this push content.

B.1.2 Market benefits

User will only receive the push content they subscribed. And the sensitive push content will not be disclosed to others. Therefore, unsolicited message/content will be prevented. DoS and replay attacks will be mitigated.

B.2 OpenID for Web Services

OpenID is an authentication service for exchanging identity information between endpoints using a digital identifier (e.g., OpenID URL). OpenID eliminates the need for multiple usernames across different websites, simplifying online experience. So, a user can access all websites securely after he/she logins in OpenID service.

OpenID Authentication uses only standard HTTP(S) requests and responses, so it does not require any special capabilities of the User-Agent or other client software.

In order to enable operators to serve as identity providers leveraging their existing infrastructures (e.g., UICC applications and HSS) and to introduce strong authentication to web services, it is necessary to integrate OpenID with the subscriber authentication mechanisms (e.g., IMS AKA, UMTS AKA, EPS AKA, etc.) used in networks.

B.2.1 Short Description

The following terms are defined in [OpenIDAuthentication2.0]:

Identifier: An Identifier is either a "http" or "https" URI, or an XRI.

User-Agent: The end user's Web browser which implements HTTP/1.1 [RFC2616].

Relying Party (RP): A Web application that wants proof that the end user controls an Identifier, e.g., AOL, Facebook, Paypal, France Telecom, Google, Microsoft, Telecom Italia, etc.

OpenID Provider (OP): An OpenID Authentication server on which a Relying Party relies for an assertion that the end user controls an Identifier, e.g., AOL, Yahoo!, Verisign.

OP Identifier: An Identifier for an OpenID Provider.

Short description of a user accessing web services as below:

The User-Agent delegating a user enters an Identifier in OP (OpenID Provider) when he/she logs onto RP (Relying Party). RP performs discovery based on the identifier provided to identify OP. It then communicates with OP to establish an association and obtain. the shared secret (i.e., the signing key to be used by the OP). RP redirects the User-Agent for authentication. Mutual authentication between the User-Agent and OP runs. After successful authentication, OP redirects the User-Agent back to RP with a signed assertion. RP verifies the assertion and, upon successful verification, grants the User-Agent access to certain resources.

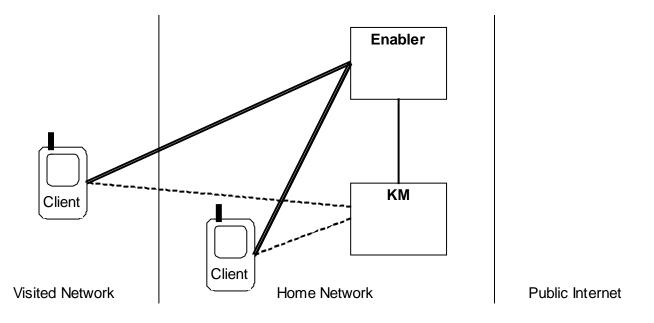
B.2.2 Market benefits

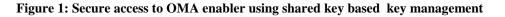
Integration of OpenID and the subscriber authentication mechanisms used in mobile networks can extend strong authentication to Web Services and allow operators to become identity providers.

B.3 Shared Key based Security Establishment

B.3.1 Short Description

A client in a Mobile Terminal establishes a secure connection to an enabler in its home network where the mobile terminal has pre-established credentials. Credentials and their use for the establishment of the secure connection are based on a shared key mechanism such as the Generic Bootstrapping Architecture [GBA]. The connection is either protected with PSK-TLS [PSK-TLS], using a shared key for mutual authentication of the endpoints or TLS 1.0 [TLS] with server certificates for server authentication and a shared key HTTP Digest [HTTP DIGEST] for client authentication.





B.3.2 Actors

We have the following actors in this use case

- The end-user represented by the client in the Mobile Terminal (MT).
- The home network operator. The home network operator runs
 - The enabler function that performs the authentication e.g. in a GBA context is a Network Application Function (NAF)
 - The Key Manager, which performs key generation, management and distribution e.g. in a GBA context is the Bootstrapping Server Function (BSF).
- Possibly a visited network operator. The operator of the visited network is passive and only provides connectivity between the visited and the home network.

B.3.2.1 Actor Specific Issues

The MT and the home operator have to support a common shared key based mechanism such as GBA functionality.

B.3.2.2 Actor Specific Benefits

It is essential for users as well as home network operators that users can be offered secure access to services in the their home networks.

B.3.3 Pre-conditions

The MT can establish TCP connections to the Key Manager and the Enabler. In 3GPP networks, roaming terminals usually have their point of presence in their home networks, which would guarantee that both the Enabler and the Key Manager could be reached from the MT. However, it is sufficient that the MT can directly address the Key Manager and the Enabler and establish a TCP connection. This could always be achieved, even with NAT(P)s in the path, if the Key Manager and the Enabler interfaces had public IP addresses.

Here, it is of course assumed that the Enabler is allowed to use the enabler's key management/authentication functionality. We only note that operators most likely will set up policies governing which enablers that implement the authentication functionality.

B.3.4 Post-conditions

A TLS protected connection between the MT and the enabler exists. The end points have been mutually authenticated.

B.3.5 Normal Flow

The MT connects to the Key Manager (e.g.BSF) to retrieve a shared key (e.g. GBA key). The MT then connects to the Enabler and initiates a PSK TLS session, indicating that the key to be used is the retrieved the shared key. The Enabler connects (securely) to the Key Manager and retrieves the indicated shared key together with end-user identity information (anonymous use may be allowed). The shared key is then used in PSK-TLS to establish the payload data protection.

B.3.6 Alternative Flow

The MT connects to the Key Manager (e.g. BSF) to retrieve a shared key. The MT then connects to the Enabler and initiates a TLS session. The Enabler authenticates itself with a server certificate and requests client authentication with HTTP digest using the agreed/established shared key. The client should validate that the certificate of the Enabler. The Enabler connects (securely) to the Key Manager and retrieves the indicated Enabler (NAF) specific key to be used in the HTTP digest authentication.

B.3.7 Operational and Quality of Experience Requirements

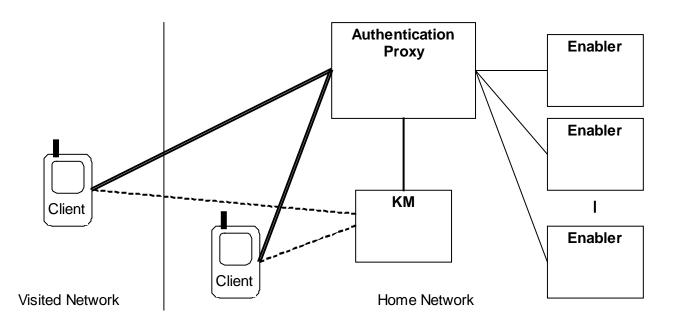
The establishment of the secure connection should be automatic and invisible to the end-user.

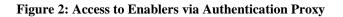
B.4 Performing Authentication Using an Authentication Proxy

B.4.1 Short Description

The home operator runs several Enablers that are accessible via HTTP. The home operator uses a common Authentication Proxy (AP) for mutual authentication between enablers and clients. The protected connection between MT and Enabler is terminated in the AP.

A client in a MT establishes a secure connection to the AP in its home network. Credentials and their use for the establishment of the secure connection are based on a shared key management mechanism. The connection is either protected with PSK-TLS [PSK-TLS], using a shared key for mutual authentication of the endpoints or TLS 1.0 with server certificates for server authentication and a shared key HTTP Digest for client authentication.





B.4.2 Actors

We have the following actors in this use case

- The end-user represented by the client in the MT.
- The home network operator. The home network operator runs
 - The Application Proxy
 - The Key Manager

- Operators of enablers. Usually it is the home network operator that will run the enablers but it is also possible to have 3rd party enablers.
- Possibly a visited network operator. The operator of the visited network is passive and only provides connectivity between the visited and the home network.

B.4.2.1 Actor Specific Issues

The MT and the home operator have to support a shared key based key management mechanism.

B.4.2.2 Actor Specific Benefits

It is essential for users as well as home network operators that users can be offered secure access to services in the their home networks. The use of an Authentication Proxy can offload Enablers authentication tasks.

B.4.3 Pre-conditions

The MT can establish TCP connections to the Key Manager and the AP. In 3GPP networks, roaming terminals usually have their point of presence in their home networks, which would guarantee that both the Enabler and the Key Manager could be reached from the MT. However, it is sufficient that the MT can directly address the Key Manager and the AP and establish a TCP connection. This could always be achieved, even with NAT(P)s in the path, if the Key Manager and the Enabler interfaces had public IP addresses.

Here, it is of course assumed that the AP is allowed to use the shared key management functionality. We only note that operators most likely will set up policies governing which enablers that may be allowed to use the shared key management.

Trusted channels between the AP and the Enablers exist.

B.4.4 Post-conditions

A TLS protected connection between the MT and the enabler exists. The end points have been mutually authenticated. The Enablers have information about the identity of the end-user, if required.

B.4.5 Normal Flow

The MT connects to the Key Manager to retrieve a shared key. The MT then connects to the Enabler. This connection is passed via the AP. The MT initiates a PSK-TLS session, indicating that the key to be used is the retrieved the shared key. The AP connects (securely) to the Key Manager and retrieves the indicated shared key together with end-user identity information (anonymous use may be allowed). The shared key is then used in PSK-TLS to establish payload data protection between the MT and the AP. The AP proxies the traffic from the MT to the intended Enabler together with the user identity information.

B.4.6 Alternative Flow

The MT connects to the Key Manager to retrieve a shared key. The MT then connects to the Enabler. This connection is passed via the AP. The MT initiates a TLS session. The Enabler authenticates itself with a server certificate and requests client authentication with HTTP Digest with the agreed/established shared key. The client should validate that the server certificate. The AP connects (securely) to the Key Manager and retrieves the indicated Enabler specific key to be used in the HTTP digest authentication. The AP performs user authentication and proxies the traffic from the MT to the intended Enabler together with user identity information.

B.4.7 Operational and Quality of Experience Requirements

The establishment of the secure connection should be automatic and invisible to the end-user.

B.5 Certificate based end-user authentication (Optional)

B.5.1 Short Description

A client in a MT establishes a secure connection to an Enabler. Certificates are used as credentials to establish a TLS connection between the MT and the Enabler.

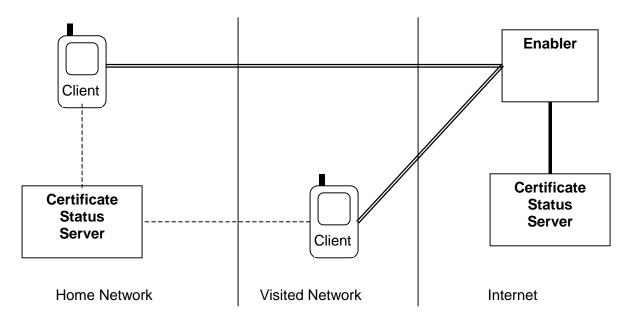


Figure 3: Use of certificates to establish TLS connection

B.5.2 Actors

We have the following actors in this use case

- The end-user represented by the client in the MT.
- The home network operator
- Enabler operator
- Certificate status server operators

B.5.2.1 Actor Specific Issues

The Certificate Authorities involved issuing client and server certificates have to provide a Certificate Status Service.

B.5.2.2 Actor Specific Benefits

It is essential for users as well as enabler operators that users can be offered secure access to services.

B.5.3 Pre-conditions

Client and Enabler certificates are pre provisioned.

The MT has access to a Certifiate Status Server for validation of Enabler certificates. Likewise the Enabler must have access to a Certifiate Status Server for validation of client certificates.

B.5.4 Post-conditions

A TLS protected connection between the MT and the enabler exists. The end points have been mutually authenticated.

B.5.5 Normal Flow

The MT connects to the Enabler and triggers a TLS set-up. Client and Enabler (server) certificates are used for mutual authentication.

B.5.6 Alternative Flow

Void

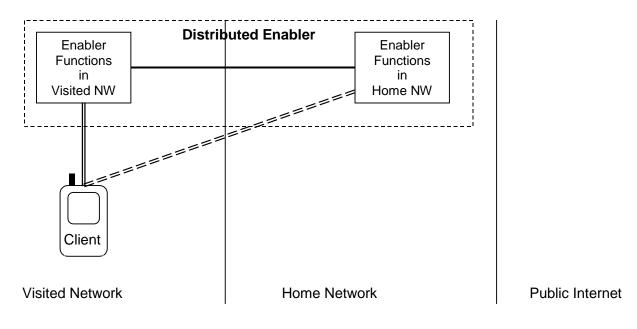
B.5.7 Operational and Quality of Experience Requirements

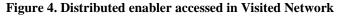
The establishment of the secure connection should be automatic and invisible to the end-user.

B.6 Distributed Enabler

B.6.1 Short Description

An enabler is distributed over cooperating parts in different operator domains (one example of such an enabler is Location). The client needs to establish a secure connection to the Enabler function in the visited network. The Enabler function in the home network facilitates the setup of a secure connection between the MT and the Enabler function in the visited network.





B.6.2 Actors

We have the following actors in this use case

• The end-user represented by the client in the MT.

- The home network operator running the Enabler function in the home network.
- The visited network operator running the Enabler function in the visited network.

B.6.2.1 Actor Specific Issues

B.6.2.2 Actor Specific Benefits

It is essential for users as well as visited network operators that users can be offered secure access to distributed enabler functions located in visited networks.

B.6.3 Pre-conditions

The Enabler functions in different operator domains have secure channels for inter domain communications. The MT can establish a secure connection to the Enabler function in the home network.

B.6.4 Post-conditions

A TLS protected connection between the MT and the Enabler function in the the visited network exists. The end points have been mutually authenticated. The Enabler function in the visited network has information about the identity of the end-user, if required.

B.6.5 Normal Flow

The MT connects securely to the Enbaler function in its home network. How this secure connection is achieved is out of scope in this use case; it could be by use of GBA based key management, preprovisioned secret keys or use of certificates. The Client indicates that it wants to connect to the Enabler function in the visited network. The enabler function in the home network verifies that the visited network enabler function is trusted and generates a key to be used for the setup of a PSK-TLS protected connection between the MT and the Enabler in the visited network. This key and its identity are sent to the MT and to the Enabler in the visited network might also obtain information about the end-user identity or other information to authorize its use, if required. Then the MT establishes the PSK-TLS protected connection in the visited network.

B.6.6 Alternative Flow

B.6.7 Operational and Quality of Experience Requirements

The establishment of the secure connection should be automatic and invisible to the end-user.

B.7 Network initated enabler access.

B.7.1 Short Description

A service in the network needs access to an enabler function involving the MT. The enabler in the network then initiates that the terminal connects to it by sending a a PUSH message to the MT. The MT connects to the enabler in the home network for verification of the request. Network initiation of services is susceptible to all kind of DoS and replay attacks. Thus the MT has to get help by the Enabler to verify that authencity of the initiation request.

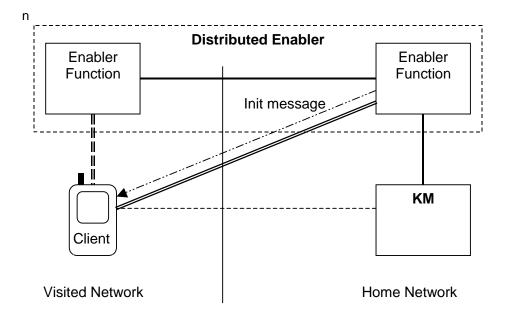


Figure 5: Network initiated connection between MT and Enabler.

B.7.2 Actors

We have the following actors in this use case

- The end-user represented by the client in the MT.
- The home network operator. The home network operator runs
 - The the Enabler or the Enabler function in the home network if the enbaler is distributed over domains
- Possibly a n operator running the visited network part of a distributed Enabler

B.7.2.1 Actor Specific Issues

B.7.2.2 Actor Specific Benefits

It is essential for users as well as the operator(s) of an Enabler that there is a way to offer a secure and protected network initiated use of the Enabler.

B.7.3 Pre-conditions

The MT can establish a secure connection to the Enabler function in the home network. The Enabler functions in different operator domains have secure channels for inter domain communications.

B.7.4 Post-conditions

The Client in the MT has been assured (by the home network part of the Enabler, that the PUSH message initiating use of the Enabler is valid.

B.7.5 Normal Flow

The MT receives a PUSH message requesting initiation of a connection to one Enabler function (in the home or the visited network). The MT then connects over a secure channel to the Enabler function in the home network to have the request verified. The Enabler function in the home network indicates that the request is valid (or invalid) and the actual use of the enabler services proceeds.

B.7.6 Alternative Flow

B.7.7 Operational and Quality of Experience Requirements

The verification of the validity of the PUSH message initiating the use of the service should be automatic and invisible to the end-user.

B.8 Provisioning of security parameters.

B.8.1 Short Description

An Enabler may need to control that a client only can establish connections to or accept connections from trusted entities. Such security controls can be used to prevent the client from being tricked into connecting to fraudulent nodes acting as legitimate enabler entities. The security parameters are usually in the form of white-lists of trusted URL's/URI's for the Enabler, authorized initiators of message exchanges, etc.

This use case is only concerned with the use of device management functionality to achieve the distribution and management of security parameters.

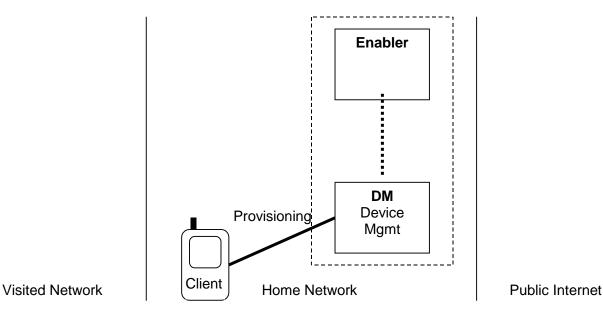


Figure 6: Provisioning of security parameters.

B.8.2 Actors

We have the following actors in this use case

- The end-user represented by the client in the MT.
- The home network operator. The home network operator runs
 - The Enabler
 - The device management system as a stand alone functionality or as part of the Enabler

B.8.2.1 Actor Specific Issues

The provisioning of security parameters is based on device management and thus the MT and the Enabler / home network operator has to support a device management system.

B.8.2.2 Actor Specific Benefits

It is essential for users as well as the operator(s) of an Enabler that there is a secure way to provision the security parameters required for secure use of the Enabler.

B.8.3 Pre-conditions

The device management system (MT and Enabler / home network operator) is enabled and configured with adequate security settings. Managed objects for handling of the security parameters are defined.

B.8.4 Post-conditions

The Enablers managed objects for security parameters in the MT have been populated with data obtained from the Enabler / home network operator.

B.8.5 Normal Flow

The device management system in the Enabler / home network operator establishes a secure device management session with the MT. The device management system writes the Enablers security parameters into the relevant Managed Objects in the MT.

Whenever the Enabler functionality in the MT is invoked, the client in the MT reads the security parameters from the device management system and applies them in its local security control activities.

B.8.6 Alternative Flow

The device management client in the MT "bootstraps" the security parameters for the Enabler from the Identity Module into its tree of managed objects.

Whenever the Enabler functionality in the MT is invoked, the client in the MT reads the security parameters from the device management system and applies them in its local security control activities.

B.8.7 Operational and Quality of Experience Requirements

The provisioning of security parameters should be automatic and invisible to the end-user.

B.9 Provisioning of keys.

B.9.1 Short Description

An Enabler requires that a secure connection can be established between clients and the enabler. The secret keys needed to establish such a secure connection are provisioned by the Enabler / home network operator. Naming of keys needs to be specified to be compliant with existing key management schemes. This use case is only concerned with issues of how secret keys can be provisioned to MTs (and clients).

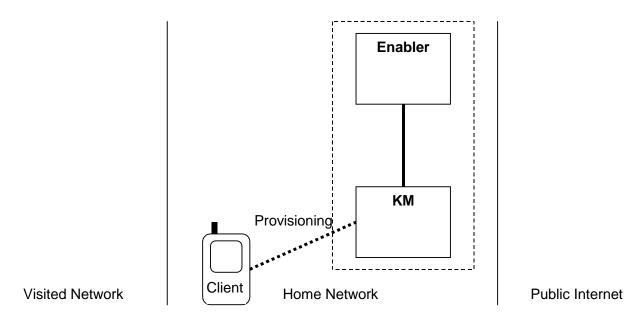


Figure 7: Provisioning of security parameters.

B.9.2 Actors

We have the following actors in this use case

- The end-user represented by the client in the MT.
- The home network operator. The home network operator runs
 - The Enabler
 - The Key Manager

B.9.2.1 Actor Specific Issues

The provisioning of keys to the MT from the KM may be proprietary and be defined by the home operator, the network or the Enabler. There has to be secure storage for the keys in the MT or in the Identity Module.

B.9.2.2 Actor Specific Benefits

It is essential for users as well as the operator(s) of an Enabler that there is a secure way to provision the keys required for secure use of the Enabler.

B.9.3 Pre-conditions

The MT and/or the Identity Module are enabled and configured to receive the keys to be used by the enabler.

B.9.4 Post-conditions

The MT has securely stored the keys used by the Enabler.

B.9.5 Normal Flow

The MT/client specific keys used by the Enabler are retrieved from the KM. These keys together with their key identifiers are installed in the MT and/or the IM. When the Enabler service is initiated, the MT uses the installed keys to establish a secure connection to the Enabler. The Enabler requests the corresponding keys from the Key Manager. The set up of the secure connection continues.

B.9.6 Alternative Flow

B.9.7 Operational and Quality of Experience Requirements

The provisioning of secret keys security parameters should be automatic and invisible to the end-user.